

## What's New with RDi V9.6

Eric Simpson
Rational Developer for i - Developer, Release and Install lead
esimpson@ca.ibm.com







# Agenda

- Why RDi
- What's New in 9.6 November 2017
  - Eclipse
  - IBM i tooling
  - Code Coverage
  - ACS Integration
  - Modernization Tools, Java Edition
- Feedback and direction setting



# **RDi currency**

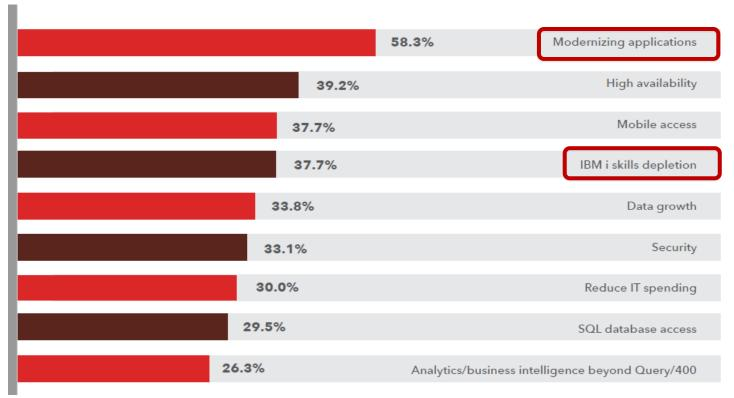
Which is most recent version actively used in your shop?

- Green screen only (1970-1990)
- 2. CODE/400 (1990-2000)
- 3. WDSc (2000-2009)
- 4. RD Power 7.x or 8x (2010-2012)
- 5. RDi 9.0.x (2013)
- 6. RDi 9.1.x (2014)
- 7. RDi 9.5-9.5.0.3 (2015 Sep)
- 8. RDi 9.5.1-9.5.1.2 (2016 Sep)
- 9. RDi 9.6 (2017 Nov)





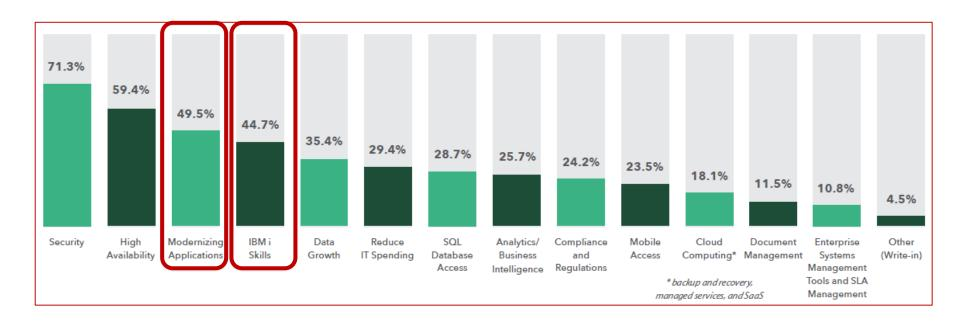
### **Top Concerns for IBM i IT – Help Systems Survey 2016**







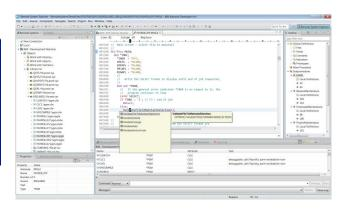
### **Top Concerns for IBM i IT – Help Systems Survey 2017**







### **Modern RPG – Constant Transformation**















- Modern coding style
  - Easier to code and maintain
  - Easier for new programmers
- But older code still works
- Easily express business logic

Continual Investment and Innovation

- Free-form H. F. D and C statements
- Removal of 8-80 column limit
- Sort and search data structure arrays
- Sort ascending or descending
- %SCANRPL built-in function
- Support for ALIAS names in files and data structures
- Relaxed rules for data structure I/O
- Faster return values with RTNPARM
- %PARMNUM built-in function
- Optional prototypes
- Implicit CCSID conversion for parameters
- Teraspace storage model
- CCSIDCVT keyword to notify about conversion errors
- Encrypted listing debug view

### 7.2

- CCSID support for alphanumeric data
- Alphanumeric subfields in external data structures can have the same CCSID as the field in the file
- Implicit CCSID conversion for concatenation
- Option to open database files without CCSID conversion
- /SET and /RESTORE directives to temporarily change the default CCSID or date/time format
- More control for %SUBDT
- 0 and 12 fractional seconds for timestamps

### 7.3

- New and enhanced builtin functions to improve string processing
- Use ALIAS names for all externally-described files Relaxed rules for data structures for I/O operations
- Enhancements related to null-capable fields
- Usability enhancements for generated PCML
- Maximum number of parameters for a bound call increased to 16.382
- Nested data structures without LIKEDS
- New %MAX/%MIN BIFs
- ALIGN(\*FULL) extends DS length to match alignment
- %PROC return external proc name
- Complex names for %ELEM/@SIZE/DEALLOC/ RESET
- PCML 7.0 support

Supported in RDi 9.5.1.2

Supported in RDi 9.6

All of these features are NOT supported by SEU!





```
ctl-opt bnddir('ACCRCV');
     dcl-f custfile usage(*update);
     dcl-ds custDs;
     dcl-f report printer;
     read custfile custDs;
     dow not %eof;
        if dueDate > %date(); // overdue?
           sendOverdueNotice ();
           write reportFmt;
           exec sql insert :name, :duedate into
                  mylib/myfile;
        endif;
        read custfile custDs;
     enddo:
     inlr = '1';
     dcl-proc sendOverdueNotice;
         /copy invoices
        sendInvoice (custDs : IS_OVERDUE);
      end-proc:
© 2016, 2017 IBM Corporation
```

# Vefinitia







### Development tools....



```
PI Session A - [24 x 80]
 Columns . . . : 6 76
          * Porgram: ORDENTR
         * This program allows a user to enter and confirm an order. It sends
             a print request to a batch job via a data queue. The program only handles District 1 and Warehouse '0001'.
         * Don was here
              04 - F4=Prompt
                        F5=Refresh F9=Retrieve F10=Cursor F11=Toggle
 F3=Exit F4=Prompt
                         F17=Repeat change
                                                      F24=More keys
                                            (C) COPYRIGHT IBM CORP. 1981, 2005.
```

Tried and True, Yes but also SLOW, OLD, No new features Don't let SEU hold you back!

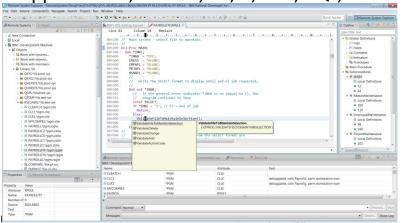
http://ibmsystemsmag.com/blogs/idevelop/april-2017/seu-was-holding-me-back/





# Rational Developer for i

- Modern, Eclipse-based, development tools for IBM i
- Visual editors, outline views, content assist, hover/hyperlink, integrated language help
- Integrated file management, search, edit, compile/build, debug capabilities
- Analysis tools (application diagram, call hierarchies, type hierarchies)
- · Easily debug batch, interactive, and Web applications with a common visual debugger
- Analyze code coverage of tests
- Visual DDS design tools: Screen and Report Designer
- Supports RPG, COBOL, CL, C, C++, SQL, DDS





Use the Right Tool for the Job!



### Rational Developer for i RoadMap

- · Tightly integrated Edit/Compile/Debug
- Program Understanding
- Code Coverage Analysis
- Extensible by ISVs
- Extensible by open source

### **Value Proposition**

Continual Investment and Innovation

- 9.5 ■Fully Free
- RPG no column restrictions
- Integrated 5250 emulator ■ILE RPG
- indentation action
- Update Notifier
- ■Eclipse 4.4.2
- ■10 RFEs ■52 fixes
- 7 RFEs 46 fixes 9.1.1

9.1.0

Code

Coverage

Search/Filter

outline view

browse

■ F1 help on

Quick open for

RPG opcode/

kevword/ BIF

within ILE RPG

- Configuration backup and distribution
- Code Coverage for interactive iobs
- Mark occurrences of all RPG declarations in editor
- ■8 RFEs 57 fixes

- - content assist Improved indentation support ■21 fixes

■Better context-

sensitive help and

- 9.5.0.3
- Language support for IBM i 7.3 ■Windows 10
- support ■Launch Run SQL
- Scripts from SQLRPGLE
- Launch Printer Output from RSE
- Show block nesting, also shows which procedure/ subroutine
- ■Push to Client saves custom perspectives
- ■Enhance language sensitive help for embedded SQL in RPG ■31 fixes

### 9.5.1.1

9.5.1

Mac Support

Synchronize

Eclipse projects

■ RPGLE outline

Full O-Spec

■ Full I-Spec

unreferenced

CLLE and DDS

parameter info in

Svntax error

content assist

ACS supports

Visual Explain

Integrated

■ 18 RFEs

■19 fixes

4 features

annotations

More

support

support

■Filter out

Comment

shortcuts for

Kerberos

Support

with IFS

- RPG Refactoring -Rename Variables
  - Default to Browse preference
- Kerberos fixes ■ 7 RFEs
- 19 fixes
- 9.5.1.2 Nested Data
- Structures in **RPGLE** ■ %MAX/%MIN
- BIFs ALIGN(\*FULL)
- Support for \*LIKE DEFINE
- Trim leading spaces on line join Alt-J
- 4 RFEs
- 28 fixes

### 9.6 Compare/Merge members

- Error Annotations
- ILE RPG Rich Hover
- ILE RPG Unused Var Warning
- ILE RPG kev behaviour updates
- iProiect improvements
- ACS 1.1.7.1 and additional actions
- IBM i command line code
- coverage tool %PROC BIF
- WAS 9 Eclipse 4.6.3
- 12 RFEs
- 40 fixes

### system support ■8 RFEs ■ 36 fixes

© 2016, 2017 IBM Corporation

8.5.1

■ Live II F RPG

outline view

Studio included

IBM Data

- 64-bit operation
- 9.0.0.1 ■ 11 fixes

9.0.0

Hover/Hyperlink

Content Assist

to RPG

Improved

support

■ 9 RFEs

39 fixes

definitions

Improved CL

- 9.0.1 Free-form ILE **RPG**
- Improved syntax highlighting

declarations

- Improved visualization of block nesting
- 4 RFEs
- 49 fixes





# Where to get RDi

- Trial Nov 16 <a href="https://www.ibm.com/developerworks/downloads/r/rdi/">https://www.ibm.com/developerworks/downloads/r/rdi/</a>
  - Web Install (for manual web install you need Installation Manager 1.8.7 minimum)
  - Product zips download
- Passport Advantage Nov 16
  - Product zips and activation kits
- Entitled Software Site (ESS) Nov 21
  - Product zips and activation kits
- To install Rational Developer for i at the latest level on multiple developer machines, see <a href="http://www-01.ibm.com/support/docview.wss?uid=swg21668005">http://www-01.ibm.com/support/docview.wss?uid=swg21668005</a>





### **Editions**

- Based on Eclipse 4.6.3
- For 9.6, the editions available are:
  - RPG and COBOL Tools
  - Modernization Tools, Java Edition
- No Modernization Tools, EGL Edition for 9.6
- All editions currently bundle in IBM Data Studio 4.1.2
  - Not updated for Eclipse 4.6 so do not shell share \*\*high priority issue\*\*



# **RDi 9.6 Platform support**

- Added Mac OS 10.12
  - Dropped Mac OS 10.11.



### • Linux

Dropped several versions.

<ul><li>Supported:</li></ul>	Red Hat (RHEL)	7	64-bit
	Ubuntu	16.04 LTS	64-bit

- Windows
  - Dropped 32-bit Win 7. Dropped Win 8. Likely to drop 32-bit JDK.
  - Supported:

Windows	os	JDK
7	64-bit	32,64
8.1	64-bit	32,64
10	64-bit	32,64
Server 2016	64-bit	32,64





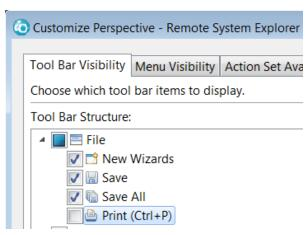
### **9.6** Eclipse 4.6.3

 Editor Close Tabs to the left/right

```
    PAYROLLEGE PROCLE № 1
IBM i RSE Getting Started

★ *EMPTY4.RPGLE
                                                          Close
   Line 25
                  Column 14
                                Replace
                                                         Close Others
          ....+....1....+....2....+....3....+...
                                                                                     . . 7
                                                          Close Tabs to the Left
  000100 **FREE
  000101 ctl-opt Dftactgrp(*no);
                                                         Close Tabs to the Right
                                                          Close All
                PROGRAM NAME - Payroll
  000200
                DESCRIPTION - Time reporting master file maintenance using
  000300
                                externally described workstation processing.
                INDICATORS USED
```

- Print toolbar button now hidden by default
  - Customize Perspective to add it back to the toolbar







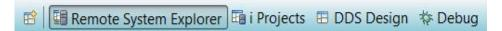
# **9.6** Eclipse 4.6.3

To save space in the toolbar, the perspective switcher has been changed to show only the icons of perspectives by default. You can show the text again via the context menu.

New default:



Old default:

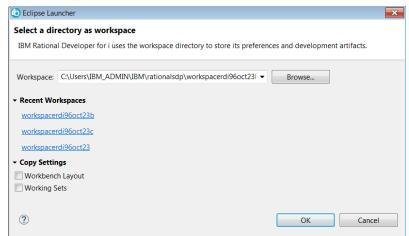


### Settings Transfers

When you switch your workspace you can select settings than will be transferred to the new workspace. These settings are supplied by the org.eclipse.ui.preferenceTransfer extension.

The SDK supplies transfers for:

- · Workspace Layout: Opened views, their size, and selected perspectives.
- · Working Sets: The user defined working sets.



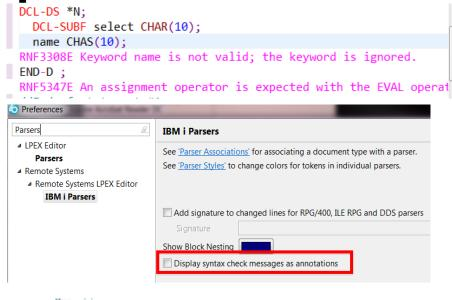




# 9.5.1 Syntax Errors as Annotations

- Syntax checker errors used to be shown a pink lines inserted into the source
- Now you can choose to show them as annotations instead
- The annotations are specific to the column range and move with the tokens in error

```
DCL-DS *N;
DCL-SUBF select CHAR(10);
name CHAS(10);
DCL SUBF Eddpoor CHAR(25)
```



```
Hover

DCL-DS *N;
DCL-SUBF select CHAR(10);

RNF3308E Keyword name is not valid; the keyword is ignored.

DCL-SUBF address CHAR(25):
```

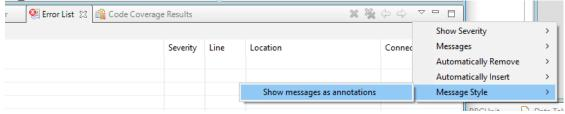




# 9.6 Compiler/Verifier Errors as Annotations

 This was requested as RFE82757 because the error location is out of date after line addition/deletions

To configure use the Error List view menu



 The hover will show you the all the errors and give you a link to get the language help

```
dcl-pr functionB liked×(ds1);
end-pr;
dcl-ds ds1 qualifie
ds2 likeds(ds2);
end-ds:

Data Structo
Reserved
Reser
```

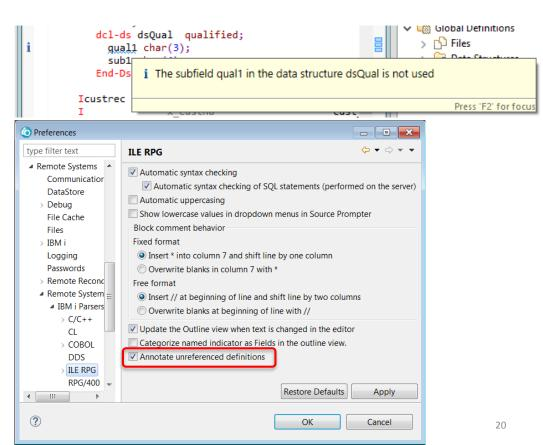




### 9.6 Unused ILE RPG variables are annotated

 If a declaration is never used, an informational annotation is given

 This behaviour can be configured on or off







# 9.6 Rich ILE RPG hover showing all contributing definitions

Variables may have non-obvious relationships with external definitions

The hover will show all contributing definitions with resolved

externals





# 9.6 Rich ILE RPG hover – parent data structures

Show relationship with parent data structures

```
dcl-ds ds1 qualified;
  nested likeds(ds2);
End-Ds;
dcl-ds ds2;
  subfield int(5);
End-Ds;
ds1.nested.subfield = 'abc';
                subfield: Integer (5,0)
                Contained by:
                 dcl-ds ds1 QUALIFIED:
                  dcl-ds nested LIKEDS(ds2);
                                Press 'F2' for focus
```





### 9.6 Comments now shown in hover

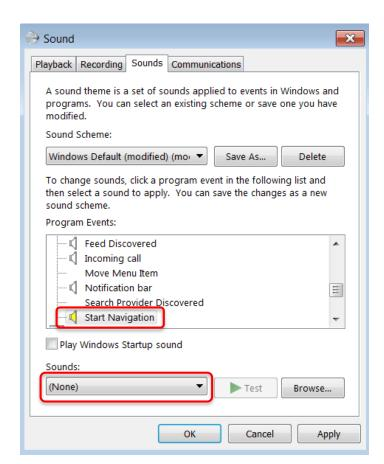
```
The following statements perform
     two functions. First they determine the type of maintenance
       requested and branche to the appropriate subroutine and secondly
       they determine if the maintenance code entered is invalid.
  Select;
    When ACODE = 'A';
      ValidateAdd();
    When ACO
      Valida ValidateAdd
    When ACO
                The following code verifies the add request.
      Valida
                Input:
    Other:
                 ACREC is the recorded state of the employee
      Displa
                  'A' means added
  EndS1:
                 'D' means deleted
End-Proc:
                 *IN50 indicates the record is not found
     The fol
                Output:
     Input:
                 If an error occurs, the EMESS field contains the appropriate message
                                                                            Press 'F2' for focus
```





### 9.6 Sound effect with hover

- On Windows, sound effect might occur with displaying the hover information
- To turn off the 'click', go to
   Control Panel > Sound > Sounds (tab)
   > Windows Explorer > Start
   Navigation, and set to None

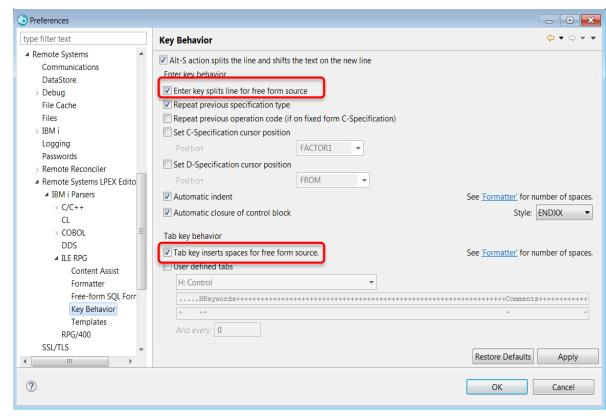






### ILE RPG Key behaviour preference page

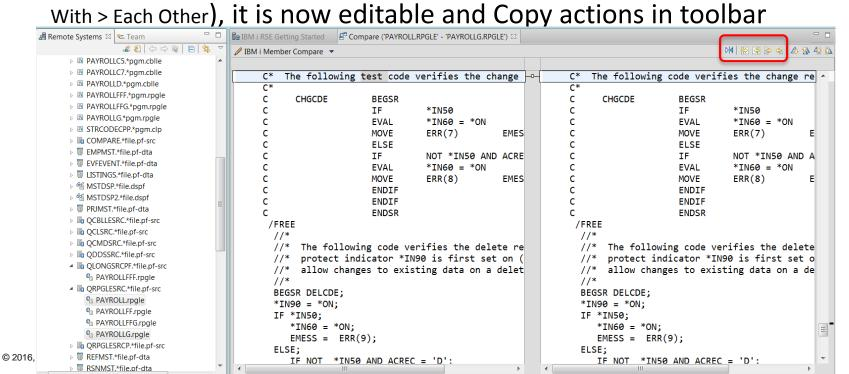
- Consolidate key behavior preferences
- Add Enter key splits line for free form source
- Add Tab key inserts spaces for free form source





### Compare/Merge of members with sequence numbers

• When comparing two members from Remote Systems view (compare

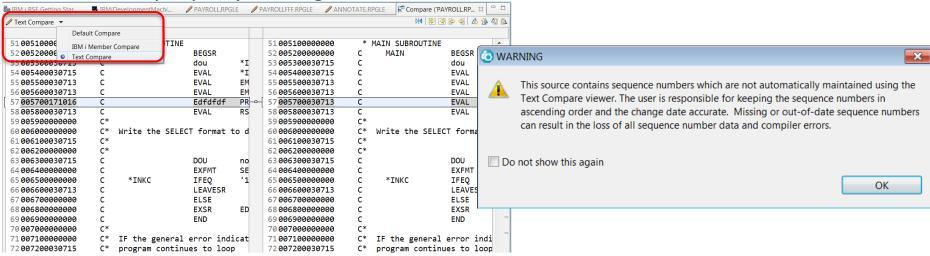






### Compare/Merge of members with sequence numbers

- With 'IBM i Member Compare' sequence numbers and date info are hidden and properly handled
- With 'Text Compare' sequence numbers and date info are shown and YOU
  have to properly manage them

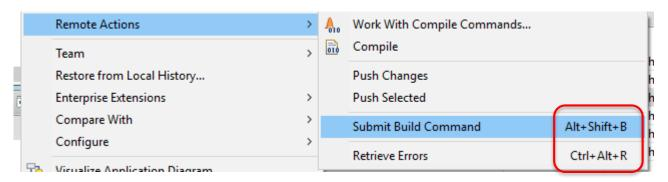






# i Project Build and Retrieve Errors shortcuts

- Can now build and get error feedback without leaving the editor or keyboard
- Alt-Shift-B builds the project
- Ctrl-Alt-R retrieves the errors into the editor

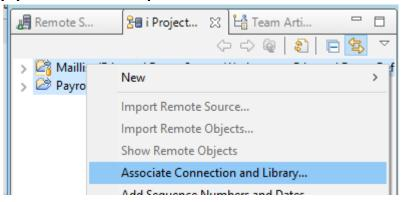


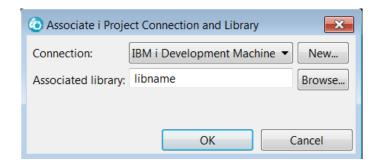




# Set associated connection and library on multiple i Projects at once

 If you are extracting many projects from source control, you can now set the associated library/connection in one shot as the action supports multiple selection

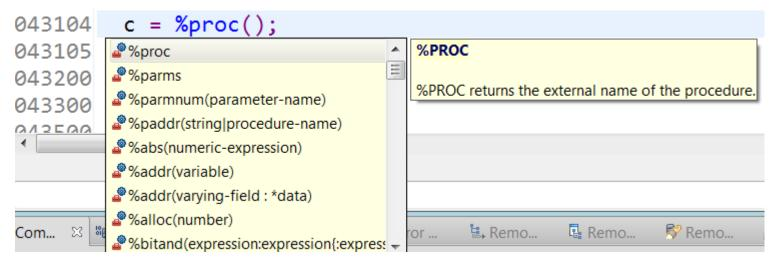






### **%PROC** Built-in function

%PROC Built-in function supported in editor





### **Command Line Code Coverage**

- Code coverage added to RDi in 9.1 and updated in 9.5 with significant performance boost. Covers batch, interactive, SEP.
- PTFs are now available for RDS with command-line Code Coverage tool
- Use RDi to view the results
- Enables you to include code coverage runs in your builds
- Freely available with RDS option 60 on the IBM I

IBM i	MRM	MRI
V7R3	PTF 5770WDS SI65229	2924 PTF 5770WDS SI64655
V7R2	PTF 5770WDS SI65228	2924 PTF 5770WDS SI64544

• Full details: https://www.ibm.com/developerworks/community/files/app#/file/d54ac305-6ca0-4ba8-9552-e61f6c88331b





# Requirements on job environment

- Programs and service programs for instrumentation must be compiled with one of the following debug options:
  - DBGVIEW(\*SOURCE)
  - DBGVIEW(\*LIST)
  - DBGVIEW(\*ALL)
- Headless code coverage tools are located under the QDEVTOOLS library
  - Add it to the library list: ADDLIBLE QDEVTOOLS
- Main command: QDEVTOOLS/CODECOV



# **Code Coverage Mandatory Parameters**

- Two parameters are mandatory:
  - Command to run: The full command line that will run in code coverage instrumentation mode
    - Use CALL command for running a program, specify program parameters using the PARM parameter:
      - CALL LIBNAME/PGMNAME PARM(...)
    - Also support customized user command:
      - MYCOMMAND MYPARM (...)
    - Command length restriction: 6000
  - At least one entry in the MODULES list
    - Include at least one program or service program for code coverage instrumentation
    - Does not have to be the main program



# **Code Coverage Output options**

- Two parameters to control output options:
  - Output directory and Output stream file
  - They cannot be specified at the same time
  - Error message is issued if they are specified at the same time:
    - Parameters OUTDIR and OUTSTMF cannot be used at the same time
- Output directory:
  - Code coverage result file is saved to this directory.
  - Use generated name for code coverage result file
    - Generated result name format:
      - ProgramName\_TimeStamp.cczip
  - The default output directory is \*CURRENT.
- Output stream file:
  - Fully qualified IFS file name for code coverage result file
  - If the base name does not have extension
    - Extension .cczip is appended to the base name
  - If the base name has an extension, it must be .cczip, otherwise an error is issued:
    - The extension for the result name ... is not .cczip.



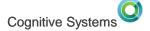
# Viewing code coverage results on RDi

- Steps to view code coverage results in RDi:
  - Create a local or IFS directory and store all the \*.cczip files there
  - Open the Code Coverage Results view using the following steps, if this view is not opened yet:
    - From the main menu, select Windows > Show View > Other...
    - Select Code Coverage > Code Coverage Results, and click OK
  - Right click inside Code Coverage Results view and select "Add Result Location..."
  - Click the "Local File System..." or "Remote Systems" button, browse to select the directory you created at step #1 that contains all the \*.cczip files, click OK
  - You should see a new result location in the Code Coverage Results view
  - Expand this result location, and you will see all the results
  - Double click on a result
  - A "File Level Code Coverage Results" report is opened in the editor area
  - Expand each of the source files in the File Report to reveal the procedures under it
  - Double click on a procedure in the File Report
  - An editor session is opened for the source file and the pointer is positioned to the selected procedure
  - Now you can look at the code coverage annotation to see which lines are hit or not hit



# Why ACS and which ACS

- ACS is being invested in heavily by IBM and will continue to see enhancements.
  - The emulator is best of breed
  - Lots of SQL tooling, from building/executing queries to detailed performance analysis
  - It installs and runs anywhere (using Java)
- RDi will launch the version of ACS you already have installed if it is recent enough and you have access to all its other functions
   (it is free from http://www-03.ibm.com/systems/power/software/i/access/solutions.html)
- If ACS is not installed, RDi will launch a copy shipped with RDi. As of RDi 9.6, the bundled version of ACS is 1.1.7.1

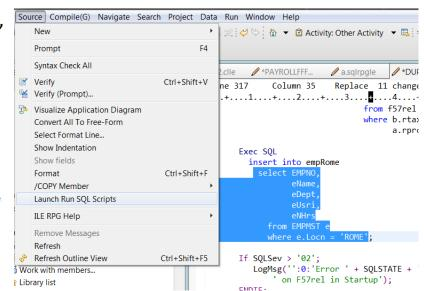




# 9.5.0.3 Run SQL queries from the selection in your

# editor

- Access Client Solutions (<u>ACS</u>) now has Run SQL Support. RDi provides tight integration with it.
- Select the SQLRPGLE source in the editor
- From the Source menu
  - 'Launch Run SQL Scripts'



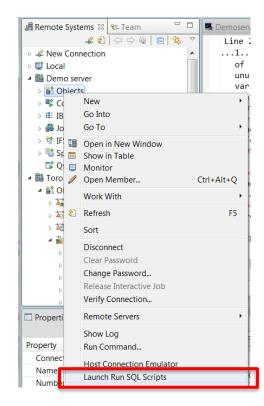




# 9.5.1 Run SQL Scripts can be launched at any

time

As of 9.5.1 the RSS can be launched from the Objects Subsystem and is not restricted to SQLRPGLE members

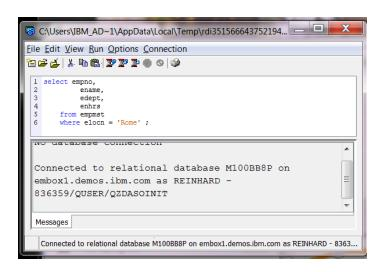






# 9.5.0.3 Run SQL queries from the selection in your editor

- Launches the ACS Run SQL Statements
- Connects to the database on the system that the member was on
- Some editing my be required to replace RPG variables with literals, etc.





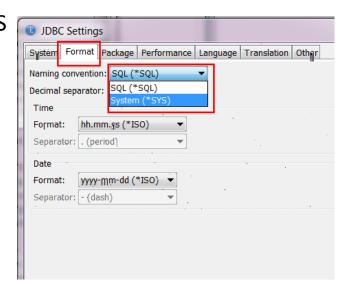
# 9.5.0.3 Run SQL queries from the selection in your editor

- However RSS does not set up the same LIBL as in RSE
- You can do this using one of the following commands:

```
cl:chglibl lib1 lib2 lib3;
cl:call setmylibl;
set schema prodlib;
```

You also should then set the naming to \*SYS



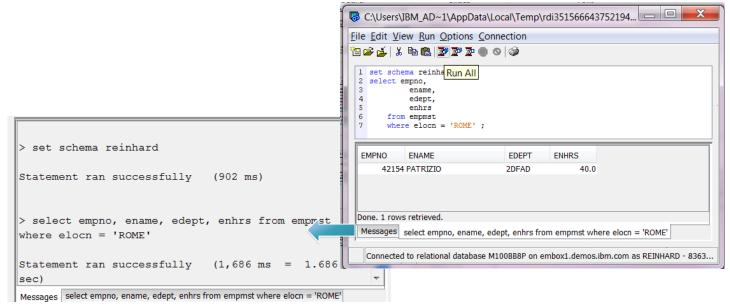






# 9.5.0.3 Select Run All and see the results

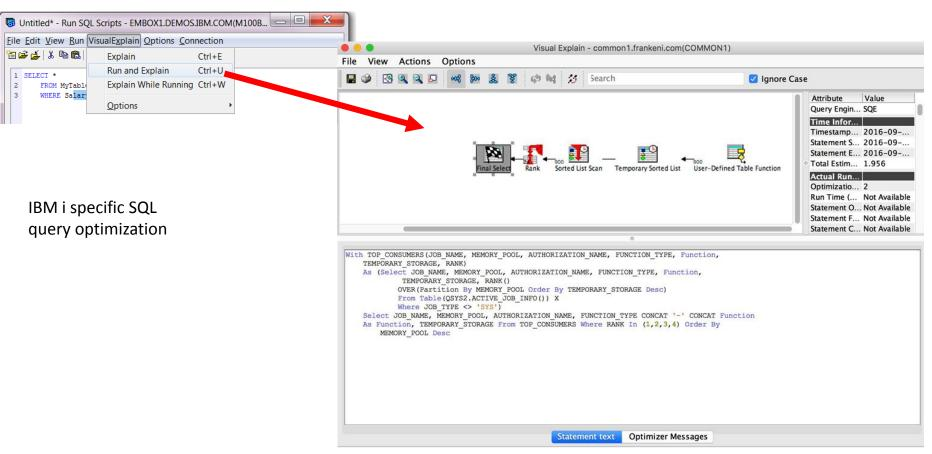
- Select Run All either from the toolbar or menu
- The results are shown in a tab on the bottom
- The Messages tab shows the log of commands and results



# 9.5.1 Visual Explain through ACS



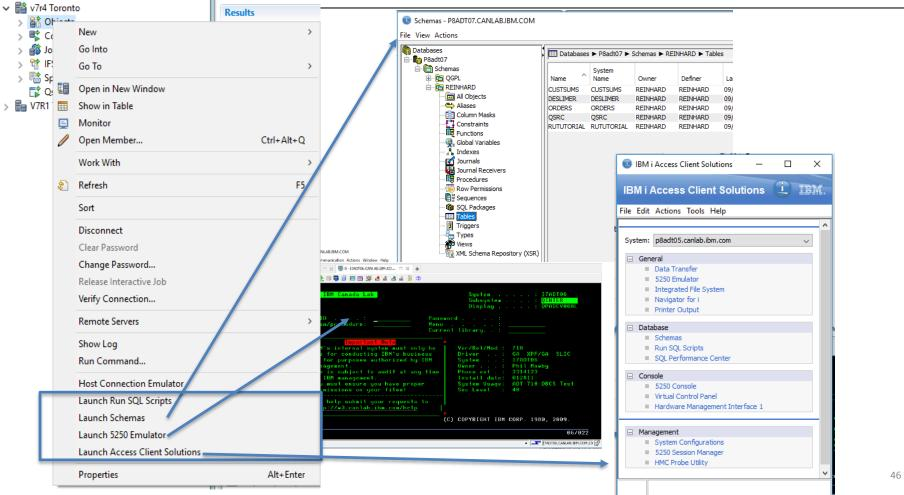





# 9.6 More ACS launch menus











# 9.6 Improvements to new ACS shipped with RDi 9.6

- July 2017 Version 1.1.7.1
  - General enhancements:
    - Option to disable end users from accepting "trusted" signers (RFE 99153)
    - Option to enable SSL by default (RFE 100725)
    - Enable "Check for updates" from command line (RFE 96516)
    - Provide better error details (RFE 99599, RFE 105977)
  - Enhancements to 5250 Emulation:
    - Screen History Archiving
    - Toolbar buttons for launching Navigator for i, Schemas, and SQL Performance Center
  - Enhancements to Printer Output:
    - Combine date/time into single column with most current entry displayed first (RFE 93655)
    - Date/Time filter (RFE 99212)
    - Filter Reset button (RFE 104310)
  - Enhancements to Data Transfer:
    - Automatically truncate extra columns during upload (RFE 106407)





## 9.6 ACS 1.1.7.1 enhancement contd

- Enhancements to Schemas:
  - Added Health Center
  - Additional filters for object folders
  - Action for checking permissions
  - Added View Entries to Journals
- Enhancements to Run SQL Scripts:
  - Added SQL Performance Monitor
  - Added headings to text type output (RFE 91120)
- Enhancements to SQL Performance Center:
  - Added Import SQL performance data
  - Support for adding SQL Performance Monitors, Plan Cache Snapshots, SQL Plan Cache Event Monitors
  - Properties for SQL Performance Monitors, Plan Cache Snapshots, and SQL Plan Cache Event Monitors
- Enhancements to Visual Explain:
  - Added icon Help text
- Several fixes

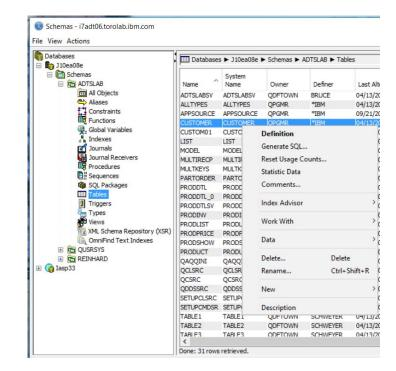




# 9.5.1.2 Improvements to new ACS shipped with RDi 9.5.1.2

## **List of ACS enhancements**

- March 2017 Version 1.1.7.0
- Many actions on database objects
- Such as:
  - Manage definitions
  - Generate SQL
  - Work with properties
  - Object rename
  - Create new database object
  - Show object references
  - Index advisor (raw and condensed)
  - Explain SQL
  - Table data actions

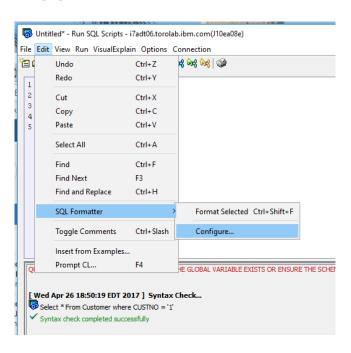






# 9.5.1.2 Improvements to new ACS shipped with RDi 9.5.1.2

- Enhancements to Run SQL Scripts
  - Added CL Prompter
  - Added upload results
  - Improved formatting
  - Enhanced SQL highlighting
  - Many new 'Insert from Examples' (built using SQL Services)
- January 2017 Version 1.1.6.2
- Enhancements to Printer Output filter:
  - multiple output queues
  - User-Specified Data

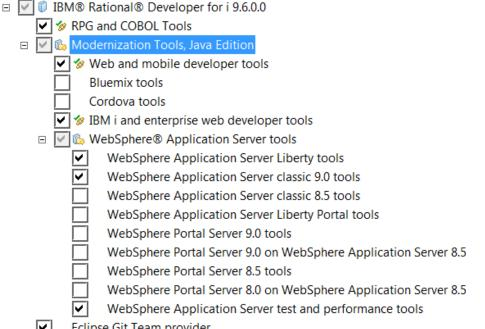






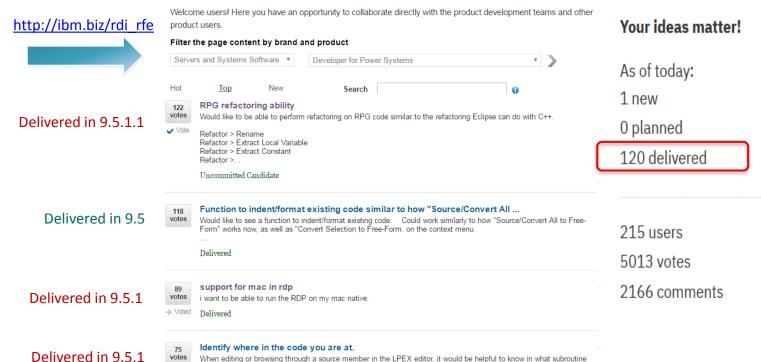
# Modernization Tools, Java Edition

- Added WAS 9 tools, dropped WAS 7/8 tools
- Using Rational Application Developer 9.6.1 components









or procedure you are at. This would eliminate the need to find BEGSR Previous. Slm...

Delivered

### Delivered in 9.0.1



### Live Update of Content Assist

In RDP 8.5, we received live outline refresh, which is great. However for me, I always associated the outline with content assist. Except the content assist does not have visibility of the live outl...





### Delivered in 9.5.0.3



### Integration of iIBM i Access database functions into RD Power

While bringing back the Database perspective was a step in the right direction, the IBM i Access database functions are much more complete, especially Visual Explain.

I'd like to see the IBM i Access

Delivered



### Add preference to default all opens to be browse only.

I want all my opens from features that allow a choice to default to browse unless I choose other wise on that open selection.

✓ Vote

Uncommitted Candidate

### Delivered in 8.5.1

Delivered in 9.5.1.1



### Update outline view constantly

The outline view should be constantly updated with the new information from the editor when the user changed the source code in the LPEX editor. At the moment the user has to click the refresh button...

Delivered

### Delivered in 9.5.1.2



### Trim Leading Spaces when joining lines (alt-J)

Being able to join lines with alt-J is very nice. It would be preferable if the join would trim off leading spaces of what is being joined and possibly add a single space so the join doesn't but up d...

✓ Vote

Uncommitted Candidate



### From a SQLxxxLE source, a "SQL prompter" on SQL lines

votes From a SQLxxxLE source, a "SQL prompter" on SQL lines as we can have in SEU with the F4 function key

✓ Vot

Uncommitted Candidate

### Delivered in 9.5.1



### Filter Outline by Referenced/Unref

Provide a means to filter fields/procedures/prototypes/etc by whether or not the module uses them.

Delivered





### Automatic Content assist should be available as a preference

In the early days of WDSC content assist was automatic as it is with most other tools based on Eclipse. That capability was removed and we now have to use Crtl/Space to activate. This makes sense for ...

© 2016, 2017 IBM Corporation Delivered



### RDi Fix List - RFEs delivered

http://ibm.biz/rdi\_fix\_list shows RFEs and APARs delivered by

## release/fixpack

- 18 RFEs in RDi 9.5.1
- 7 RFEs in RDi 9.5.1.1
- 5 RFEs in RDi 9.5.1.2
- 12 RFEs in RDi 9.6

	Support for ILE RPG %PROC built-in function. For more information, see the documentation in: https://www.ibm.com
	/support/knowledgecenter/SSAE4W_9.6.0/com.ibm.etools.iseries.ilerpg.ref.doc/topics/bbproc.htm
RFE70905	Compare Doesn't Merge from RSE. The Compare tool in RSE now enables the merge features when comparing remote IBM
	members. Previously, this was only available when comparing local members in i Projects or when comparing local i Project
	members with their corresponding remote members in Remote Reconciler. In addition, differences like sequence numbers
	can now be properly displayed using the Text Compare option in the Compare tool and will allow you to better synchronize
	and merge conflicts, for example, when using eGit tools. NOTE: If multiple compare editors are open for the same source
	members edit mode will be disabled.
RFE82757	Error list does not position to correct source line if any source lines have been added or deleted. Error List messages are
	now displayed as annotations in the editor instead of inserted as pink inline message text. Double clicking on verify or
	compile errors in the Error List view, will open the source member, insert the messages as annotations, highlight the code in
	error and allow you to hover over the code and click on a link to get the second level message help. If you prefer to go back
	to the style where messages are inserted as text in the source, select the View Menu -> Message Style -> Show messages a
	annotations (drop down arrow icon on the right hand side of the Error List view). Note: Syntax check errors are also set to
	display messages as annotations by default. To turn this off, go to Window -> Preferences, then select Remote Systems >
	Remote Systems LPEX Editor > IBM i Parsers. Uncheck 'Display syntax check messages as annotations'. Issue: Annotations
	cannot be properly displayed for some DDS compile messages and should be turned off for this case. This is a known issue
	and will be corrected. For more information, see the documentation in:https://www.ibm.com/support/knowledgecenter
	/SSAE4W_9.6.0/com.ibm.etools.iseries.rse.doc/topics/t_error_message_style.html
RFE36974	Change behaviour of TAB-key for /free lines. The Tab key will now insert spaces into free form ILE RPG source lines when
	pressed. Shift+Tab will outdent the free form line. If you select one or more free form lines and press Tab or Shift+Tab it wil
	increase or decrease the indent respectively. To change the number of spaces used, go to Window -> Preferences, then
	select Remote Systems > Remote Systems LPEX Editor > IBM i Parsers -> ILE RPG -> Formatter. Set the value in 'Number of
	spaces to indent by! If you prefer to go back to the behavior where Tab and Shift+Tab behave the same way on free form
	lines as fixed form lines, go to Window -> Preferences, then select Remote Systems > Remote Systems LPEX Editor > IBM i
	Parsers -> ILE RPG -> Key Behavior. Uncheck 'Tab key inserts spaces for free form source.' Note: The 'Key Behavior'
	preference now includes all Key behavior settings previously found in the parent ILE RPG preference. Two new settings were added: 'Tab key inserts spaces for free form source,' for RFE36974 and 'Enter key splits line for free form source,' for
	RFE25265.
RFE25265	LPEX Editor behavior when enter pressed/delete pressed. The Enter key will now split the line when Enter is pressed on fre
	form ILE RPG source lines. The delete key has not been enabled to join lines, so Alt+J should still be used to join lines.
	RFE25265 has been partially implemented and will remain open. If you prefer to go back to the original behavior for the
	Enter key, go to Window -> Preferences, then select Remote Systems > Remote Systems LPEX Editor > IBM i Parsers -> ILE
	RPG -> Key Behavior. Uncheck 'Enter key splits line for free form source' Note: The 'Key Behavior' preference now includes
	all Key behavior settings previously found in the parent ILE RPG preference. Two new settings were added: 'Tab key inserts
	spaces for free form source! for RFE36974 and 'Enter key splits line for free form source! for RFE25265.
RFE74270	Show contextual warning about unused local variables. Warning annotations are now displayed in the editor for any
	unreferenced definitions. To turn this off, go to Window -> Preferences, then select Remote System LPEX Editor > IBM i
	Parsers > ILE RPG. Uncheck "Annotate unreferenced definitions". For more information, see the documentation in:
	https://www.ibm.com/support/knowledgecenter/SSAE4W_9.6.0/com.ibm.etools.iseries.rse.doc/topics/tannot_unref.html
RFE103832	Recognize fields renamed in RPG I-specs in RDi live outline. ILE RPG Fields that are renamed by externally-described
	I-Specs are now fully supported.
RFE104305	RDi search should include PF38-SRC as well as PF-SRC
RFE89682	ILE RPG Display Parameters When Hovering Over External Procedure Calls
RFE77545	Trim Leading Spaces when joining lines (alt-J). Note: This now supports CL in addition to RPG.
RFE40701	Shortcut in Iprojects for Remote Actions - Push Selected, Compile Commands. i Project short cut key Alt+Shift+B can now
	be used to launch a project build and Ctrl+Alt+R can be used from within the editor to retrieve errors from the last project
	build
RFE26939	ILE RPG Named indicator should appear in the Fields section of the Outline view
RFE85666	IBM i command line tools for code coverage. PTFs are now available for IBM i 7.2 and 7.3 for RDS option 60 that provide





# **Future Product Goals**

- Make RDi the most compelling development tool for the IBM i
- Make it seamless for SEU/PDM users to upgrade
- Attract young development talent to platform
- Improve the effectiveness of IBM i developers
  - Software Engineering Refactoring/Automated Test/Code Coverage



# Conclusion

- RPG is evolving rapidly and RDi is keeping pace (SEU is not)
- Free-form RPG and RDi solves skill-depletion
- Goal to make green screen developers more comfortable and productive
- Lot's of goodies in RDi 9.6 worth upgrading
- Organization effectiveness enhanced through software best practices
- We are prioritizing investment according to your feedback via RFE

With RDi, IBM i programming is cool and productive!





### Resources

- Rational Developer for i 9.6
  - -<u>http://ibm.biz/rdi\_product</u> purchase, what's new
  - -http://ibm.biz/rdi\_product\_evolution is this an update, technical details
  - -<u>http://ibm.biz/rdi\_fix\_list</u>- list of all enhancements and fixes by release
  - -<u>http://ibm.biz/rdi\_install</u> options for enterprise installation
  - -<u>http://ibm.biz/rdi\_roi</u> personalized business case generator
  - -<u>http://ibm.biz/rdi\_wiki\_self\_learning</u> lots of online learning resources
  - -http://ibm.biz/rdi\_documents documentation and notices
- How to stay in touch
  - -https://ibm.biz/rdi\_hub community, blog, announcements, wiki, links, resources
  - -https://ibm.biz/wdsci-l very active discussion group
  - -<u>http://ibm.biz/rdi\_rfe</u> request for enhancements
  - <u>LUG requirements</u>
  - -<u>COMMON</u>

