

IBM i ILE C/C++ Runtime Library Functions

7.1

SC41-5607-04



IBM

IBM i ILE C/C++ Runtime Library Functions

7.1

SC41-5607-04

Note efore using this information a ppendix B, "Notices," on pag	nd the product it supports, be sure to read the informa e 571.	tion in

otherwise indicated in new editions. This version does not run on all reduced instruction set computer (RISC) models nor does it run on CISC models.

© Copyright IBM Corporation 1999, 2010. US Government Users Restricted Rights – Use, duplication or disclosure restricted by GSA ADP Schedule Contract with IBM Corp.

Contents

Tables ix	Time Manipulation 24
	Type Conversion
About ILE C/C++ Runtime Library	Conversion
Functions (SC41-5607) xi	Record Input/Output 26
TATION 11	Stream Input/Output
Who should read this book xi	Handling Argument Lists
A note about examples xi	Pseudorandom Numbers
Prerequisite and related information xi	Dynamic Memory Management 31
How to send your comments xii	Memory Objects
	Environment Interaction
Summary of Changes xiii	String Operations
	Character Testing
Part 1. Runtime Library Functions 1	Multibyte Character Testing
•	Character Case Mapping
Chapter 1. Include Files 3	Multibyte Character Manipulation
	Data Areas
<assert.h></assert.h>	Message Catalogs
<pre><ctype.h></ctype.h></pre>	Regular Expression
<pre><decimal.h></decimal.h></pre>	abort() — Stop a Program
<pre><errno.h></errno.h></pre>	abs() — Calculate Integer Absolute Value 37
<float.h></float.h>	acos() — Calculate Arccosine
<inttypes.h></inttypes.h>	asctime() — Convert Time to Character String 39
 <a <="" href="line" td=""><td>asctime_r() — Convert Time to Character String</td>	asctime_r() — Convert Time to Character String
<pre></pre> , 7	(Restartable)
clocale.h>	asin() — Calculate Arcsine
<math.h></math.h>	assert() — Verify Condition
<mallocinfo.h></mallocinfo.h>	atan() – atan2() — Calculate Arctangent 44
<monetary.h></monetary.h>	atexit() — Record Program Ending Function 45
<nl_types.h></nl_types.h>	atof() — Convert Character String to Float 46
<pre><pre><pre><pre><pre><pre><pre><pre></pre></pre></pre></pre></pre></pre></pre></pre>	atoi() — Convert Character String to Integer 48
<pre><pointer.h></pointer.h></pre>	atol() — atoll() — Convert Character String to Long or Long Long Integer
<regex.h></regex.h>	Bessel Functions
<setjmp.h></setjmp.h>	bsearch() — Search Arrays
<signal.h></signal.h>	btowc() — Convert Single Byte to Wide Character 53
<stdarg.h></stdarg.h>	_C_Get_Ssn_Handle() — Handle to C Session 55
<stddef.h></stddef.h>	calloc() — Reserve and Initialize Storage
<stdint.h></stdint.h>	catclose() — Close Message Catalog
<stdio.h></stdio.h>	catgets() — Retrieve a Message from a Message
<stdlib.h></stdlib.h>	Catalog
<string.h></string.h>	catopen() — Open Message Catalog 59
<strings.h></strings.h>	ceil() — Find Integer >=Argument 61
<time.h></time.h>	clearerr() — Reset Error Indicators 62
<wchar.h></wchar.h>	clock() — Determine Processor Time
<wctype.h></wctype.h>	cos() — Calculate Cosine
<xxcvt.h></xxcvt.h>	cosh() — Calculate Hyperbolic Cosine 65
<xxdtaa.h></xxdtaa.h>	_C_Quickpool_Debug() — Modify Quick Pool
<xxenv.h></xxenv.h>	I Memory Manager Characteristics 66
<xxfdbk.h></xxfdbk.h>	_C_Quickpool_Init() — Initialize Quick Pool
Machine Interface (MI) Include Files 20	Memory Manager
	_C_Quickpool_Report() — Generate Quick Pool
Chapter 2. Library Functions 21	Memory Manager Report
The C/C++ Library	ctime() — Convert Time to Character String 71
Error Handling 21	ctime64() — Convert Time to Character String 73
Searching and Sorting	ctime_r() — Convert Time to Character String
Mathematical	(Restartable)

ctime64_r() — Convert Time to Character String		hypot() — Calculate Hypotenuse	167
(Restartable)	76	isalnum() - isxdigit() — Test Integer Value	168
_C_TS_malloc_debug() — Determine amount of		isascii() — Test for Character Representable as	
teraspace memory used (with optional dumps and		ASCII Value	170
verification)	77	isblank() — Test for Blank or Tab Character	171
_C_TS_malloc_info() — Determine amount of		iswalnum() to iswxdigit() — Test Wide Integer	
teraspace memory used		Value	172
difftime() — Compute Time Difference	82	iswctype() — Test for Character Property	
difftime64() — Compute Time Difference		_itoa - Convert Integer to String	
div() — Calculate Quotient and Remainder		labs() — llabs() — Calculate Absolute Value of	
erf() – erfc() — Calculate Error Functions		Long and Long Long Integer	176
exit() — End Program		ldexp() — Multiply by a Power of Two	
exp() — Calculate Exponential Function		ldiv() — lldiv() — Perform Long and Long Long	
fabs() — Calculate Floating-Point Absolute Value		Division	178
fclose() — Close Stream	91	localeconv() — Retrieve Information from the	
fdopen() — Associates Stream With File Descriptor		Environment	180
feof() — Test End-of-File Indicator		localtime() — Convert Time	184
ferror() — Test for Read/Write Errors		localtime64() — Convert Time	
fflush() — Write Buffer to File		localtime_r() — Convert Time (Restartable)	
fgetc() — Read a Character		localtime64_r() — Convert Time (Restartable)	
		log() — Calculate Natural Logarithm	
fgetpos() — Get File Position		log10() — Calculate Base 10 Logarithm	
fgets() — Read a String			
fgetwc() — Read Wide Character from Stream		_ltoa - Convert Long Integer to String	
fgetws() — Read Wide-Character String from		longjmp() — Restore Stack Environment	
Stream		malloc() — Reserve Storage Block	194
fileno() — Determine File Handle		mblen() — Determine Length of a Multibyte	100
floor() —Find Integer <= Argument		Character	196
fmod() — Calculate Floating-Point Remainder		mbrlen() — Determine Length of a Multibyte	100
fopen() — Open Files	109	Character (Restartable)	198
fprintf() — Write Formatted Data to a Stream		mbrtowc() — Convert a Multibyte Character to a	
fputc() — Write Character	118	Wide Character (Restartable)	
_fputchar - Write Character	120	,	204
fputs() — Write String		mbsrtowcs() — Convert a Multibyte String to a	
fputwc() — Write Wide Character		Wide Character String (Restartable)	205
fputws() — Write Wide-Character String		mbstowcs() — Convert a Multibyte String to a	
fread() — Read Items			206
free() — Release Storage Blocks	128	mbtowc() — Convert Multibyte Character to a	
freopen() — Redirect Open Files		Wide Character	
frexp() — Separate Floating-Point Value		memchr() — Search Buffer	
fscanf() — Read Formatted Data	132	memcmp() — Compare Buffers	212
fseek() — $fseeko()$ — $Reposition File Position file$	133	$memcpy() — Copy \ Bytes $	213
fsetpos() — Set File Position	136	memicmp() - Compare Bytes	214
ftell() — ftello() — Get Current Position	137	memmove() — Copy Bytes	216
fwide() — Determine Stream Orientation	139	memset() — Set Bytes to Value	217
fwprintf() — Format Data as Wide Characters and		mktime() — Convert Local Time	
Write to a Stream		mktime64() — Convert Local Time	
fwrite() — Write Items		modf() — Separate Floating-Point Value	
fwscanf() — Read Data from Stream Using Wide		nextafter() — nextafterl()— nexttoward() —	
Character		nexttowardl() — Calculate the Next Representable	
gamma() — Gamma Function		Floating-Point Value	222
_gcvt - Convert Floating-Point to String		nl_langinfo() —Retrieve Locale Information	
getc() – getchar() — Read a Character		perror() — Print Error Message	
getenv() — Search for Environment Variables		pow() — Compute Power	
_GetExcData() — Get Exception Data		printf() — Print Formatted Characters	
gets() — Read a Line		putc() – putchar() — Write a Character	
getwc() — Read Wide Character from Stream		putenv() — Change/Add Environment Variables	239
getwchar() — Get Wide Character from stdain		puts() — Write a String	
gmtime() — Convert Time		=	241
gmtime64() — Convert Time		putwchar() — Write Wide Character to stdout	
gmtime_r() — Convert Time (Restartable)		qsort() — Sort Array	
gmtime_1() — Convert Time (Restartable)		OXXCHGDA() — Change Data Area	

QXXDTOP() — Convert Double to Packed Decimal	247	setvbuf() — Control Buffering	343
QXXDTOZ() —Convert Double to Zoned Decimal	248	signal() — Handle Interrupt Signals	
QXXITOP() — Convert Integer to Packed Decimal	249	sin() — Calculate Sine	
QXXITOZ() — Convert Integer to Zoned Decimal	249	sinh() — Calculate Hyperbolic Sine	
QXXPTOD() — Convert Packed Decimal to Double	250	snprintf() — Print Formatted Data to Buffer	
QXXPTOI() — Convert Packed Decimal to Integer	251	sprintf() — Print Formatted Data to Buffer	
QXXRTVDA() — Retrieve Data Area		sqrt() — Calculate Square Root	
QXXZTOD() — Convert Zoned Decimal to Double		srand() — Set Seed for rand() Function	
QXXZTOI() — Convert Zoned Decimal to Integer	254	sscanf() — Read Data	
raise() — Send Signal		strcasecmp() — Compare Strings without Case	001
rand(), rand_r() — Generate Random Number		Sensitivity	356
		strcat() — Concatenate Strings	
_Racquire() — Acquire a Program Device			
_Rclose() — Close a File		strchr() — Search for Character	
_Rcommit() — Commit Current Record		strcmp() — Compare Strings	339
_Rdelete() — Delete a Record		strcmpi() - Compare Strings Without Case	0.4
_Rdevatr() — Get Device Attributes		Sensitivity	
v 0	263	strcoll() — Compare Strings	
regcomp() — Compile Regular Expression	266	strcpy() — Copy Strings	
regerror() — Return Error Message for Regular		1 🗸	364
Expression		strdup - Duplicate String	
regexec() — Execute Compiled Regular Expression		v	366
regfree() — Free Memory for Regular Expression		strfmon() — Convert Monetary Value to String	
remove() — Delete File	273	strftime() — Convert Date/Time to String	369
rename() — Rename File	274	stricmp() - Compare Strings without Case	
rewind() — Adjust Current File Position	275	Sensitivity	373
_Rfeod() — Force the End-of-Data	277	strlen() — Determine String Length	374
_Rfeov() — Force the End-of-File	278	strncasecmp() — Compare Strings without Case	
_Rformat() — Set the Record Format Name		Sensitivity	375
_Rindara() — Set Separate Indicator Area		strncat() — Concatenate Strings	
_Riofbk() — Obtain I/O Feedback Information		strncmp() — Compare Strings	
_Rlocate() — Position a Record		strncpy() — Copy Strings	
_Ropen() — Open a Record File for I/O Operations		strnicmp - Compare Substrings Without Case	
_Ropnfbk() — Obtain Open Feedback Information		Sensitivity	381
_Rpgmdev() — Set Default Program Device		strnset - Set Characters in String	
_Rreadd() — Read a Record by Relative Record	273	strpbrk() — Find Characters in String	
Number	20/	strptime()— Convert String to Date/Time	
_Rreadf() — Read the First Record		strrchr() — Locate Last Occurrence of Character in	J0 -
_Rreadindv() — Read from an Invited Device			200
		String	300
_Rreadk() — Read a Record by Key		strspn() —Find Offset of First Non-matching	200
_Rreadl() — Read the Last Record		Character	
_Rreadn() — Read the Next Record	305		390
_Rreadnc() — Read the Next Changed Record in a	207	strtod() — strtof() — strtold — Convert Character	201
Subfile		String to Double, Float, and Long Double	391
_Rreadp() — Read the Previous Record		strtod32() — strtod64() — strtod128() — Convert	
_Rreads() — Read the Same Record		Character String to Decimal Floating-Point	
_Rrelease() — Release a Program Device		strtok() — Tokenize String	
_Rrlslck() — Release a Record Lock	315	strtok_r() — Tokenize String (Restartable)	398
_Rrollbck() — Roll Back Commitment Control		strtol() — strtoll() — Convert Character String to	
Changes	316	Long and Long Long Integer	399
_Rupdate() — Update a Record	318	strtoul() — strtoull() — Convert Character String to	
_Rupfb() — Provide Information on Last I/O		Unsigned Long and Unsigned Long Long Integer .	401
Operation	319	strxfrm() — Transform String	
_Rwrite() — Write the Next Record		swprintf() — Format and Write Wide Characters to	
_Rwrited() — Write a Record Directly		Buffer	404
_Rwriterd() — Write and Read a Record		swscanf() — Read Wide Character Data	
_Rwrread() — Write and Read a Record (separate		system() — Execute a Command	
buffers)	327	tan() — Calculate Tangent	
scanf() — Read Data		tanh() — Calculate Hyperbolic Tangent	
setbuf() — Control Buffering		time() — Determine Current Time	
setjmp() — Preserve Environment		time64() — Determine Current Time	
setJocale() — Set Locale		tmpfile() — Create Temporary File	
σ_{CHOCHIE}	JJ0	unpine() — Create remporary rile	$\tau \iota \iota \iota$

tmpnam() — Produce Temporary File Name	413	wcstod() — Convert Wide-Character String to	
toascii() — Convert Character to Character		Double	475
Representable by ASCII	414	wcstod32() — wcstod64() — wcstod128()— Convert	
tolower() – toupper() — Convert Character Case	415		477
	416	wcstok() — Tokenize Wide-Character String 4	479
towlower() -towupper() — Convert Wide		wcstol() — wcstoll() — Convert Wide Character	
	417	String to Long and Long Long Integer 4	480
_ultoa - Convert Unsigned Long Integer to String	418	wcstombs() — Convert Wide-Character String to	
ungetc() — Push Character onto Input Stream		Multibyte String	487
ungetwc() — Push Wide Character onto Input	117	wcstoul() — wcstoull() — Convert Wide Character	102
Stream	421	String to Unsigned Long and Unsigned Long Long	
va_arg() - va_end() - va_start() — Access Function	121	Integer	48F
Arguments	122	wcswcs() — Locate Wide-Character Substring 4	
vfprintf() — Print Argument Data to Stream		wcswidth() — Determine the Display Width of a	107
vfscanf() — Read Formatted Data		Wide Character String	189
	120	O	489
vfwprintf() — Format Argument Data as Wide	127		40: 49(
Characters and Write to a Stream		· · · · · · · · · · · · · · · · · · ·	±9(
vfwscanf() — Read Formatted Wide Character Data		wctomb() — Convert Wide Character to Multibyte	401
vprintf() — Print Argument Data		Character	
vscanf() — Read Formatted Data			492
vsnprintf() — Print Argument Data to Buffer		wctype() — Get Handle for Character Property	10
vsprintf() — Print Argument Data to Buffer			494
vsscanf() — Read Formatted Data	436	wcwidth() — Determine the Display Width of a	40
vswprintf() — Format and Write Wide Characters		Wide Character	
to Buffer	438	wfopen() —Open Files	197
vswscanf() — Read Formatted Wide Character		wmemchr() —Locate Wide Character in	
Data	440	Wide-Character Buffer	
wwprintf() — Format Argument Data as Wide		1 🗸	498
Characters and Print		wmemcpy() —Copy Wide-Character Buffer 4	499
wwscanf() — Read Formatted Wide Character Data	444	V 1 7	500
wcrtomb() — Convert a Wide Character to a		wmemset() — Set Wide Character Buffer to a Value 5	5 01
Multibyte Character (Restartable)	445	wprintf() — Format Data as Wide Characters and	
wcscat() — Concatenate Wide-Character Strings	450	Print	502
wcschr() — Search for Wide Character	451	wscanf() — Read Data Using Wide-Character	
wcscmp() — Compare Wide-Character Strings	452	Format String	503
wcscoll() —Language Collation String Comparison	454		
wcscpy() — Copy Wide-Character Strings		Chapter 3. Runtime Considerations 56	07
wcscspn() — Find Offset of First Wide-Character		errno Macros	
Match	456	errno Values for Integrated File System Enabled C	<i>J</i> 01
wcsftime() — Convert to Formatted Date and Time	457	Stream I/O	508
_wcsicmp() — Compare Wide Character Strings		Record Input and Output Error Macro to Exception	700
without Case Sensitivity	459	Mapping	51(
wcslen() — Calculate Length of Wide-Character		Signal Handling Action Definitions	510 511
String	460	Signal to i5/OS Exception Mapping 5	
wcslocaleconv() — Retrieve Wide Locale		Cancel Handler Reason Codes	
Information	461		
wcsncat() — Concatenate Wide-Character Strings	462	Exception Classes	
wcsncmp() — Compare Wide-Character Strings	463	Data Type Compatibility	
wcsncpy() — Copy Wide-Character Strings		Runtime Character Set	
_wcsnicmp() — Compare Wide Character Strings	100	Understanding CCSIDs and Locales	
without Case Sensitivity	466	CCSIDs of Characters and Character Strings 5	
wcspbrk() — Locate Wide Characters in String		Wide Characters	
wcsptime()— Convert Wide Character String to	107	Asynchronous Signal Model	
Date/Time	168	Unicode Support	
wcsrchr() — Locate Last Occurrence of Wide	400	Reasons to Use Unicode Support	
	470	Pseudo-CCSID Neutrality	
Character in String	4/0	Unicode from Other ILE Languages 5	
wcsrtombs() — Convert Wide Character String to	472	Standard Files	
Multibyte String (Restartable)	4/2	Considerations	
wcsspn() — Find Offset of First Non-matching	470	Default File CCSID	
Wide Character		Newline Character	
wcsstr() — Locate Wide-Character Substring	4/4	Conversion Errors	536

l	Heap Memory	ILE C Library Extensions to C Library Functions
l	Heap Memory Overview 536	Table
l	Heap Memory Manager 537	
l	Default Memory Manager 538	Appendix B. Notices 571
l	Quick Pool Memory Manager 541	Programming interface information 572
l	Debug Memory Manager 544	Trademarks
l	Environment Variables 547	indentalis
l	Diagnosing C2M1211/C2M1212 Message	Bibliography 575
I	Problems	Dibilography
	Appendix A. Library Functions and	Index
	Appendix A. Library Functions and	
	Extensions 553	
	Standard C Library Functions Table, By Name 553	

Tables

1.	Grouping Example		21.	ILE C Data Type Compatibility with ILE RPG	517
2.	Monetary Formatting Example 182		22.	ILE C Data Type Compatibility with ILE	
3.	Monetary Fields			COBOL	. 518
4.	Values of Precision		23.	ILE C Data Type Compatibility with ILE CL	519
5.	Errno Values		24.	ILE C Data Type Compatibility with OPM	
6.	Return values of strcasecmp()			,	. 519
7.	Flags		25.	ILE C Data Type Compatibility with OPM	
8.	Conversion Characters			COBOL/400	. 520
9.	Return values of strncasecmp() 375		26.	ILE C Data Type Compatibility with CL	521
10.	Return values ofwcsicmp() 459		27.	Arguments Passed From a Command Line	
11.	Return values of _wcsicmp() 467				. 522
12.	errno Macros 507		28.	CL Constants Passed from a Compiled CL	
13.	errno Values for Integrated File System			Program to an ILE C Program	. 522
	Enabled C Stream I/O 508		29.	CL Variables Passed from a Compiled CL	
14.	Record Input and Output Error Macro to			Program to an ILE C Program	
	Exception Mapping 510		30.	Invariant Characters	. 523
15.	Handling Action Definitions for Signal Values 511		31.	Variant Characters in Different CCSIDs	523
16.	Default Actions for Signal Values 512		32.	Environment Variable to Indicate which	
17.	Signal to i5/OS Exception Mapping 513	ı		Memory Manager to Use	. 547
18.	Determining Canceled Invocation Reason	ı	33.	Default Memory Manager Options	
	Codes	ı	34.	Quick Pool Memory Manager Options	547
19.	Common Reason Code for Cancelling	ı	35.	Debug Memory Manager Options	
	Invocations		36.	Standard C Library Functions	
20.	Exception Classes 515		37.	ILE C Library Extensions	. 567

About ILE C/C++ Runtime Library Functions (SC41-5607)

This book provides reference information about:

- Include files
- · Runtime functions
- · Runtime considerations

Use this book as a reference when you write Integrated Language Environment® (ILE) C and C++ applications.

This book does not describe how to program in the C or C++ programming languages, nor does it explain the concepts of ILE. Companion publications for this reference are:

- C/C++ Legacy Class Libraries Reference, SC09-7652-00
- ILE Concepts, SC41-5606-09
- ILE C/C++ for AS/400 MI Library Reference, SC09-2418-00
- Standard C/C++ Library Reference, SC09-4949-01
- IBM Rational Development Studio for i: ILE C/C++ Compiler Reference, SC09-4816-05
- IBM Rational Development Studio for i: ILE C/C++ Language Reference, SC09-7852-02
- IBM Rational Development Studio for i: ILE C/C++ Programmer's Guide, SC09-2712-07

For other prerequisite and related information, see "Prerequisite and related information" and the "Bibliography" on page 575.

Who should read this book

This book is intended for programmers who are familiar with the C/C++ programming language and who want to write or maintain ILE C/C++ applications. You must have experience in using applicable IBM[®] i menus, displays, or control language (CL) commands. You also need knowledge of Integrated Language Environment as explained in the *ILE Concepts* manual.

A note about examples

The examples in this book that illustrate the use of library functions are written in a simple style. The examples do not demonstrate all possible uses of C/C++ language constructs. Some examples are only code fragments and do not compile without additional code. The examples all assume that the C locale is used.

All complete runnable examples for library functions and machine interface instructions are in library QCPPLE, in source file QACSRC. Each example name is the same as the function name or instruction name. For example, the source code for the example illustrating the use of the <code>_Rcommit()</code> function in this book is in library QCPPLE, file QACSRC, member RCOMMIT. The QSYSINC library must be installed.

Prerequisite and related information

Use the IBM i Information Center as your starting point for IBM i technical information.

You can access the information center from the following web site:

http://www.ibm.com/systems/i/infocenter/

The IBM i Information Center contains new and updated system information such as software installation, Linux, WebSphere[®], Java[™], high availability, database, logical partitions, CL commands, and system application programming interfaces (APIs). In addition, it provides advisors and finders to assist in planning, troubleshooting, and configuring your system hardware and software.

With every new hardware order, you receive the System i Access for Windows DVD, SK3T-4098. This DVD provides for the installation for IBM i Access for Windows licensed program. IBM i Access Family offers client and server capabilities for connecting PCs to IBM i models.

For other related information, see the "Bibliography" on page 575.

How to send your comments

Your feedback is important in helping to provide the most accurate and high-quality information. If you have any comments about this book or any other System i® documentation, fill out the readers' comment form at the back of this book.

- If you prefer to send comments by mail, use the readers' comment form with the address that is printed on the back. If you are mailing a readers' comment form from a country or region other than the United States, you can give the form to the local IBM branch office or IBM representative for postage-paid mailing.
- If you prefer to send comments by FAX, use either of the following numbers:
 - United States, Canada, and Puerto Rico: 1-800-937-3430
 - Other countries or regions: 1-507-253-5192
- If you prefer to send comments electronically, use one of these e-mail addresses:
 - Comments on books:
 - RCHCLERK@us.ibm.com
 - Comments on the IBM i Information Center:

RCHINFOC@us.ibm.com

Be sure to include the following:

- The name of the book or IBM i Information Center topic.
- The publication number of a book.
- The page number or topic of a book to which your comment applies.

Summary of Changes

Here are the changes to this information for this edition.

- New section on heap memory added. See "Heap Memory" on page 536.
- Updates to the following function documentation;
- calloc() (See "calloc() Reserve and Initialize Storage" on page 55.)
- _C_Quickpool_Debug() (See"_C_Quickpool_Debug() Modify Quick Pool Memory Manager
 Characteristics" on page 66.)
- _C_Quickpool_Init() (See"_C_Quickpool_Init() Initialize Quick Pool Memory Manager" on page
 68.)
- _C_Quickpool_Report() (See "_C_Quickpool_Report() Generate Quick Pool Memory Manager
 Report" on page 70.)
- _ _C_TS_malloc_debug() (See"_C_TS_malloc_debug() Determine amount of teraspace memory used
 (with optional dumps and verification)" on page 77.)
- _ _C_TS_malloc_info() (See"_C_TS_malloc_info() Determine amount of teraspace memory used" on page 79.)
- free() (See "free() Release Storage Blocks" on page 128.)
- malloc() (See "malloc() Reserve Storage Block" on page 194.)
- Rclose() (See "_Rclose() Close a File" on page 257.)
- realloc() (See "realloc() Change Reserved Storage Block Size" on page 263.)
- regcomp() (See "regcomp() Compile Regular Expression" on page 266.)
- Rreadd() (See "_Rreadd() Read a Record by Relative Record Number" on page 294.)
- Rreadf() (See"_Rreadf() Read the First Record" on page 296.)
- Rreadk() (See"_Rreadk() Read a Record by Key" on page 301.)
- Rreadl() (See"_Rreadl() Read the Last Record" on page 304.)
- Rreadn() (See"_Rreadn() Read the Next Record" on page 305.)
- Rreadp() (See"_Rreadp() Read the Previous Record" on page 309.)
- Rreads() (See"_Rreads() Read the Same Record" on page 311.)
- strtok() (See "strtok() Tokenize String" on page 397.)

Part 1. Runtime Library Functions

Chapter 1. Include Files

The include files that are provided with the runtime library contain macro and constant definitions, type definitions, and function declarations. Some functions require definitions and declarations from include files to work properly. The inclusion of files is optional, as long as the necessary statements from the files are coded directly into the source.

This section describes each include file, explains its contents, and lists the functions that are declared in the file.

The QSYSINC (system openness includes) library must be installed on your i5/OS operating system. QSYSINC contains include files useful for C/C++ users, such as system API, Dynamic Screen Manager (DSM), and ILE header files. The QSYSINC library contains header files that include the prototypes and templates for the machine interface (MI) built-ins and the ILE C/C++ MI functions. See the ILE C/C++ for AS/400 MI Library Reference for more information about these header files.

<assert.h>

The <assert.h> include file defines the assert macro. You must include assert.h when you use assert.

The definition of assert is in an #ifndef preprocessor block. If you have not defined the identifier NDEBUG through a #define directive or on the compilation command, the assert macro tests the assertion expression. If the assertion is false, the system prints a message to stderr, and raises an abort signal for the program. The system also does a Dump Job (DMPJOB) OUTPUT(*PRINT) when the assertion is false.

If NDEBUG is defined, assert is defined to do nothing. You can suppress program assertions by defining NDEBUG.

<ctype.h>

The <ctype.h> include file defines functions that are used in character classification. The functions that are defined in <ctype.h> are:

isascii¹	isblank ²	isgraph	ispunct	toascii ¹
isalnum	iscntrl	islower	isspace	tolower
isalpha	isdigit	isprint	isupper	toupper
			tinihyzi	

Note: ¹ These functions are not available when LOCALETYPE(*CLD) is specified on the compilation command.

Note: ² This function is applicable to C++ only.

<decimal.h>

The <decimal.h> include file contains definitions of constants that specify the ranges of the packed decimal type and its attributes. The <decimal.h> file must be included with a #include directive in your source code if you use the keywords decimal, digitsof, or precisionof.

<errno.h>

The <errno.h> include file defines macros that are set to the errno variable. The <errno.h> include file defines macros for values that are used for error reporting in the C library functions and defines the macro errno. An integer value can be assigned to errno, and its value can be tested during run time. See "Checking the Errno Value" in the IBM Rational Development Studio for i: ILE C/C++ Programmer's Guide for information about displaying the current errno value.

Note: To test the value of errno after library function calls, set it to 0 before the call because its value may not be reset during the call.

<except.h>

The <except.h> include file declares types and macros that are used in ILE C exception handling.

The definition of _INTRPT_Hndlr_Parms_T is:

```
typedef Packed struct {
  unsigned int
                  Block_Size;
                  Tgt_Flags;
  _INVFLAGS_T
  char
                  reserved[8];
  INVPTR
                  Target;
  INVPTR
                  Source;
  SPCPTR
                  Com_Area;
                  Compare Data[32];
 char
                  Msg Id[7];
  char
  char
                  reserved1;
  INTRPT Mask_T Mask;
  unsigned int
                  Msg Ref Key;
  unsigned short Exception Id;
  unsigned short Compare Data Len;
                  Signal Class;
 char
                  Priority;
 char
  short
                  Severity;
  char
                  reserved3[4];
  int
                  Msg Data Len;
                  Mch_Dep_Data[10];
  char
                  Tgt_Inv_Type;
  char
  SUSPENDPTR
                  Tgt Suspend;
                  Ex Data[48];
} _INTRPT_Hndlr_Parms_T;
```

Element

Description

Block_Size

The size of the parameter block passed to the exception handler.

Tgt_Flags

Contains flags that are used by the system.

reserved

An eight byte reserved field.

Target An invocation pointer to the call stack entry that enabled the exception handler.

Source

An invocation pointer to the call stack entry that caused the exception. If that call stack entry no longer exists, then this is a pointer to the call stack entry where control resumes when the exception is handled.

Com_Area

A pointer to the communications area variable specified as the second parameter on the #pragma exception_handler. If a communication area was not specified, this value is NULL.

Compare_Data

The compare data consists of 4 bytes of message prefix, for example CPF, MCH, followed by 28 bytes which are taken from the message data of the related message. In the case where the message data is greater than 28 these are the first 28 bytes. For MCH messages, these are the first 28 bytes of the exception related data that is returned by the system (substitution text).

Msg_Id

A message identifier, for example CPF123D. *STATUS message types are not updated in this field.

reserved1

A 1 byte pad.

Mask This is an 8-byte exception mask, identifying the type of the exception that occurred, for example a decimal data error. The possible types are shown in Table 20 on page 515.

Msg_Ref_Key

A key used to uniquely identify the message.

Exception_Id

Binary value of the exception id, for example, 0x123D. To display value, use conversion specifier %x as information is stored in hex value.

Compare_Data_Len

The length of the compare data.

Signal_Class

Internal signal class.

Priority

The handler priority.

Severity

The message severity.

reserved3

A 4-byte reserved field.

Msg_Data_Len

The length of available message data.

Mch_Dep_Data

Machine-dependent data.

Tgt_Inv_Type

Invocation type. Macros are defined in <mimchobs.h>.

Tgt_Suspend

Suspend pointer of the target.

Ex_Data

The first 48 bytes of exception data.

```
The definition of _CNL_Hndlr_Parms_T is:
```

Element

Description

Block_Size

The size of the parameter block passed to the cancel handler.

Inv_Flags

Contains flags that are used by the system.

reserved

An eight byte reserved field.

Invocation

An invocation pointer to the invocation that is being cancelled.

Com_Area

A pointer to the handler communications area defined by the cancel handler.

Mask A 4 byte value indicating the cancel reason.

The following built-ins are defined in <except.h>:

Built-in

Description

__EXBDY

The purpose of the __EXBDY built-in or _EXBDY macro is to act as a boundary for exception-sensitive operations. An exception-sensitive operation is one that may signal an exception. An EXBDY enables programmers to selectively suppress optimizations that do code motion. For example, a divide is an exception-sensitive operation because it can signal a divide-by-zero. An execution path containing both an EXBDY and a divide will perform the two in the same order with or without optimization. For example:

```
b = exp1;
c = exp2;
...
_EXBDY();
a = b/c;
```

VBDY

The purpose of a __VBDY built-in or _VBDY macro is to ensure the home storage locations are current for variables that are potentially used on exception paths. This ensures the visibility of the current values of variables in exception handlers. A VBDY enables programmers to selectively suppress optimizations, such as redundant store elimination and forward store motion to enforce sequential consistency of variable updates. In the following example, the VBDYs ensure that state is in it's home storage location before each block of code that may signal an exception. A VBDY is often used in combination with an EXBDY to ensure that earlier assignments to state variables really update home storage locations and that later exception sensitive operations are not moved before these assignments.

```
state = 1;
_VBDY();
/* Do stuff that may signal an exception. */
state = 2;
_VBDY();
/* More stuff that may signal an exception. */
state = 3;
_VBDY();
```

For more information about built-ins, see the ILE C/C++ for AS/400 MI Library Reference.

<float.h>

The <float.h> include file defines constants that specify the ranges of binary floating-point data types. For example, the maximum number of digits for objects of type double or the minimum exponent for objects of type float. In addition, if the macro variable STDC WANT DEC FP is defined, the include file also defines constants that specify ranges of decimal floating-point data types. For example, the maximum number of digits for objects of type Decimal 64 or the minimum exponent for objects of type Decimal32.

<inttypes.h>

The <inttypes.h> include file includes <stdint.h> and extends it with additional facilities.

The following macros are defined for format specifiers. These macros are defined for C programs. They are defined for C++ only when __STDC_FORMAT_MACROS is defined before <inttypes.h> is included.

PRId8	PRIo8	PRIx8	SCnd16	SCnuLEAST16
PRId16	PRIo16	PRIx16	SCnd32	SCnuLEAST32
PRId32	PRIo32	PRIx32	SCnd64	SCnuLEAST64
PRId64	PRIo64	PRIx64	SCndFAST16	SCnuMAX
PRIdFAST8	PRIoFAST8	PRIxFAST8	SCndFAST32	SCnx16
PRIdFAST16	PRIoFAST16	PRIxFAST16	SCndFAST64	SCnx32
PRIdFAST32	PRIoFAST32	PRIxFAST32	SCndLEAST16	SCnx64
PRIdFAST64	PRIoFAST64	PRIxFAST64	SCndLEAST32	SCnxFAST16
PRIdLEAST8	PRIOLEAST8	PRIxLEAST8	SCndLEAST64	SCnxFAST32
PRIdLEAST16	PRIOLEAST16	PRIxLEAST16	SCndMAX	SCnxFAST64
PRIdLEAST32	PRIOLEAST32	PRIxLEAST32	SCNo16	SCnxLEAST16
PRIdLEAST64	PRIOLEAST64	PRIxLEAST64	SCNo32	SCnxLEAST32
PRIdMAX	PRIoMAX	PRIxMAX	SCNo64	SCnxLEAST64
PRIi8	PRIu8	PRIX8	SCNoFAST16	SCnxMAX
PRIi16	PRIu16	PRIX16	SCNoFAST32	
PRIi32	PRIu32	PRIX32	SCNoFAST64	
PRIi64	PRIu64	PRIX64	SCNoLEAST16	
PRIiFAST8	PRIuFAST8	PRIXFAST8	SCNoLEAST32	
PRIiFAST16	PRIuFAST16	PRIXFAST16	SCNoLEAST64	
PRIiFAST32	PRIuFAST32	PRIXFAST32	SCNoMAX	
PRIiFAST64	PRIuFAST64	PRIXFAST64	SCNu16	
PRIiLEAST8	PRIuLEAST8	PRIXLEAST8	SCNu32	
PRIiLEAST16	PRIuLEAST16	PRIXLEAST16	SCNu64	
PRIiLEAST32	PRIuLEAST32	PRIXLEAST32	SCNuFAST16	
PRIiLEAST64	PRIuLEAST64	PRIXLEAST64	SCNuFAST32	
PRIiMAX	PRIuMAX	PRIXMAX	SCNuFAST64	

<langinfo.h>

The <langinfo.h> include file contains the declarations and definitions that are used by nl langinfo.

limits.h>

The inits.h> include file defines constants that specify the ranges of integer and character data types. For example, the maximum value for an object of type char.

<locale.h>

The <locale.h> include file declares the setlocale(), localeconv(), and wcslocaleconv() library functions. These functions are useful for changing the C locale when you are creating applications for international markets.

The <locale.h> include file also declares the type struct lconv and the following macro definitions:

NULL	LC_ALL	LC_C	LC_C_FRANCE
LC_C_GERMANY	LC_C_ITALY	LC_C_SPAIN	LC_C_UK
LC_C_USA	LC_COLLATE	LC_CTYPE	LC_MESSAGES
LC_MONETARY	LC_NUMERIC	LC_TIME	LC_TOD
LC_UCS2_ALL	LC_UCS2_COLLATE	LC_UCS2_CTYPE	LC_UNI_ALL
LC_UNI_COLLATE	LC_UNI_CTYPE	LC_UNI_TIME	LC_UNI_NUMERIC
LC_UNI_MESSAGES	LC_UNI_MONITARY	LC_UNI_TOD	

<math.h>

The <math.h> include file declares all the floating-point math functions:

acos	cosh	frexp	nextafter	sqrt
asin	erf	gamma	nextafterl	tan
atan	erfc	hypot	nexttoward	tanh
atan2	exp	ldexp	nexttowardl	
Bessel	fabs	log	pow	
ceil	floor	log10	sin	
cos	fmod	modf	sinh	

Notes:

- 1. The Bessel functions are a group of functions named j0, j1, jn, y0, y1, and yn.
- 2. Floating-point numbers are only guaranteed 15 significant digits. This can greatly affect expected results if multiple floating-point numbers are used in a calculation.

<math.h> defines the macro HUGE VAL, which expands to a positive double expression, and possibly to infinity on systems that support infinity.

For all mathematical functions, a domain error occurs when an input argument is outside the range of values that are allowed for that function. In the event of a domain error, errno is set to the value of EDOM.

A range error occurs if the result of the function cannot be represented in a double value. If the magnitude of the result is too large (overflow), the function returns the positive or negative value of the macro HUGE_VAL, and sets errno to ERANGE. If the result is too small (underflow), the function returns zero.

<mallocinfo.h>

Include file with _C_TS_malloc_info and _C_TS_malloc_debug.

<monetary.h>

The <monetary.h> header file contains declarations and definitions that are related to the output of monetary quantities. The following monetary functions are defined: strfmon() and wcsfmon(). The strfmon() function is not available when LOCALETYPE(*CLD) is specified on the compilation command. The wcsfmon() function is available only when LOCALETYPE(*LOCALEUTF) is specified on the compilation command.

<nl_types.h>

The <nl_types.h> header file contains catalog definitions and the following catalog functions: catclose(), catgets(), and catopen(). These definitions are not available when either LOCALETYPE(*CLD) or SYSIFCOPT(*NOIFSIO) is specified on the compilation command.

<pointer.h>

The <pointer.h> include file contains typedefs and pragma directives for the i5/OS pointer types: space pointer, open pointer, invocation pointer, label pointer, system pointer, and suspend pointer. The typedefs _ANYPTR and _SPCPTRCN are also defined in <pointer.h>.

<recio.h>

_Racquire

_Rdevatr

_Rindara

_Ropnfbk

The <recio.h> include file defines the types and macros, and prototypes functions for all the ILE C record input and output (I/O) operations.

_Rcommit

_Rfeov

_Rlocate

_Rreadd

The following functions are defined in <recio.h>:

_Rclose

_Rfeod

_Riofbk

_Rpgmdev

_Kreadindv	_Kreauk	_Kreaui	_kreaun
_Rreadnc	_Rreadp	_Rreads	_Rrelease
_Rrlslck	_Rrollbck	_Rupdate	_Rupfb
_Rwrite	_Rwrited	_Rwriterd	_Rwrread
The following positi	oning macros are defined in	recio.h:	
END	END_FRC	FIRST	KEY_EQ
KEY_GE	KEY_GT	KEY_LE	KEY_LT
KEY_NEXTEQ	KEY_NEXTUNQ	KEY_PREVEQ	KEY_PREVUNQ
KEY_LAST	KEY_NEXT	NO_POSITION	PREVIOUS
PRIOR	RRN_EQ	START	START_FRC
LAST	NEXT		
The following macro	os are defined in recio.h:		
DATA_ONLY	_DFT	NO_LOCK	NULL_KEY_MAP
The following direct	ional macros are defined in r	recio.h:	
READ NEXT	READ PREV		

_Rdelete

_Rformat

_Ropen

_Rreadf

The following functions and macros support locate or move mode:

_Rreadd	_Rreadf	_Rreadindv	_Rreadk
_Rreadl	_Rreadn	_Rreadnc	_Rreadp
_Rreads	_Rupdate	_Rwrite	_Rwrited
_Rwriterd	_Rwrread		

Any of the record I/O functions that include a buffer parameter may work in move mode or locate mode. In move mode, data is moved between the user-supplied buffer and the system buffer. In locate mode, the user must access the data in the system buffer. Pointers to the system buffers are exposed in the _RFILE structure. To specify that locate mode is being used, the buffer parameter of the record I/O function is coded as NULL.

A number of the functions include a size parameter. For move mode, this is the number of data bytes that are copied between the user-supplied buffer and the system buffer. All of the record I/O functions work with one record at a time regardless of the size that is specified. The size of this record is defined by the file description. It may not be equal to the size parameter that is specified by the user on the call to the record I/O functions. The amount of data that is moved between buffers is equal to the record length of the current record format or specified minimum size, whichever is smaller. The size parameter is ignored for locate mode.

The following types are defined in recio.h:

Information for controlling opened record I/O operations

```
typedef Packed struct {
                                   reserved1[16];
  volatile void *const *const in buf;
  volatile void *const *const out buf;
                                   reserved2[48];
  RIOFB T
                                  riofb;
                                  reserved3[32];
  char
  const unsigned int
                               buf length;
                                  reserved4[28];
 volatile char *const in_null_map;
volatile char *const out_null_map
volatile char *const null_key_map
                                  out_null_map;
                                  null_key_map;
  char
                                  reserved5[48];
  const int
                                  min length;
                                   null_map_len;
  short
                                   null key map len;
  short
                                   reserved6[8];
  char
} RFILE;
```

Element Description

	•
in_null_map	Specifies which fields are to be considered NULL when you read from a database file.
out_null_map	Specifies which fields are to be considered NULL when you write to a database file.
null_key_map	Specifies which fields contain NULL if you are reading a database by key.
null_map_len	Specifies the lengths of the in_null_map and out_null_map.
null_key_map_len	Specifies the length of the null_key_map.

Record I/O Feedback Information

```
typedef struct {
 unsigned char
                   *key;
 Sys Struct T
                   *sysparm;
```

```
unsigned long
                   rrn;
 long
                    num bytes;
  short
                    blk count;
                   blk_filled_by;
  char
  int
                   dup key
                               :1;
  int
                    icf locate :1;
  int
                    reserved1 :6;
                    reserved2[20];
  char
}_RIOFB_T;
```

Element Description

key If you are processing a file using a keyed sequence access path, this field

contains a pointer to the key value of the record successfully positioned

to, read or written.

sysparm This field is a pointer to the major and minor return code for ICF, display,

and printer files.

rrn This field contains the relative record number of the record that was

successfully positioned to, read or written.

num_bytes This field contains the number of bytes that are read or are written.

blk_count This field contains the number of records that remain in the block. If the

file is open for input, blkrcd=y is specified, and a read function is called, this field will be updated with the number of records remaining in the

block.

blk_filled_by This field indicates the operation that filled the block. If the file is open

for input, blkrcd=y is specified, and a read function is called. This field will be set to the __READ_NEXT macro if the _Rreadn function filled the block or to the __READ_PREV macro if the _Rreadp function filled the

block.

System-Specific Information

Major and Minor Return Codes

```
typedef struct {
    char major_rc[2];
    char minor_rc[2];
} _Maj_Min_rc_T;
```

The following macros are defined in recio.h:

_FILENAME_MAX Expands to an integral constant expression that is the size of a character

array large enough to hold the longest file name. This is the same as the

stream I/O macro.

_ROPEN_MAX Expands to an integral constant expression that is the maximum number

of files that can be opened simultaneously.

The following null field macros are defined in recio.h:

Element

Description

_CLEAR_NULL_MAP(file, type)

Clears the null output field map that indicates that there are no null fields in the record to be written to file. type is a typedef that corresponds to the null field map for the current record

_CLEAR_UPDATE_NULL_MAP(file, type)

Clears the null input field map that indicates that no null fields are in the record to be written to file. type is a typedef that corresponds to the null field map for the current record format.

_QRY_NULL_MAP(file, type)

Returns the number of fields that are null in the previously read record. type is a typedef that corresponds to the null field map for the current record format.

_CLEAR_NULL_KEY_MAP(file, type)

Clears the null key field map so that it indicates no null key fields in the record to be written to file. type is a typedef that corresponds to the null key field map for the current record format.

_SET_NULL_MAP_FIELD(file, type, field)

Sets the specified field in the output null field map so that *field* is considered NULL when the record is written to file.

_SET_UPDATE_NULL_MAP_FIELD(file, type, field)

Sets the specified field in the input null field map so that field is considered null when the record is written to file. type is a typedef that corresponds to the null key field map for the record format.

_QRY_NULL_MAP_FIELD(file, type, field)

Returns 1 if the specified field in the null input field map indicates that the field is to be considered null in the previously read record. If field is not null, it returns zero. type is a typedef that corresponds to the NULL key field map for the current record format.

_SET_NULL_KEY_MAP_FIELD(file, type, field)

Sets the specified field map that indicates that the field will be considered null when the record is read from file. type is a typedef that corresponds to the null key field map for the current record format.

_QRY_NULL_KEY_MAP(file, type)

Returns the number of fields that are null in the key of the previously read record. type is a typedef that corresponds to the null field map for the current record format.

_QRY_NULL_KEY_MAP_FIELD(file, type, field)

Returns 1 if the specified field in the null key field map indicates that field is to be considered null in the previously read record. If field is not null, it returns zero. type is a typedef that corresponds to the null key field map for the current record format.

<regex.h>

The <regex.h> include file defines the following regular expression functions:

regcomp() regerror() regexec() regfree()

The <regex.h> include file also declares the regmatch_t type, the regex_t type, which is capable of storing a compiled regular expression, and the following macros:

Values of the *cflags* parameter of the regcomp() function:

REG_BASIC **REG_EXTENDED** REG_ICASE **REG NEWLINE** REG_NOSUB

Values of the *eflags* parameter of the regexec() function:

REG_NOTBOL REG_NOTEOL

Values of the *errcode* parameter of the regerror() function:

REG_NOMATCH

REG_BADPAT

REG_ECOLLATE

REG_ECTYPE

REG_EESCAPE

REG ESUBREG

REG_EBRACK

REG EPAREN

REG_EBRACE

REG_BADBR

REG_ERANGE

REG_ESPACE

REG_BADRPT

REG_ECHAR

REG_EBOL

REG EEOL

REG ECOMP

REG_EEXEC

REG LAST

These declarations and definitions are not available when LOCALETYPE(*CLD) is specified on the compilation command.

<setjmp.h>

The <setjmp.h> include file declares the setjmp() function and longjmp() function. It also defines a buffer type, jmp buf, that the setjmp() and longjmp() functions use to save and restore the program state.

<signal.h>

The <signal.h> include file defines the values for signals and declares the signal() and raise() functions.

The <signal.h> include file also defines the following macros:

SIGABRT	SIG_ERR	SIGILL	SIGOTHER	SIGUSR1
SIGALL	SIGFPE	SIGINT	SIGSEGV	SIGUSR2
SIG DFL	SIG IGN	SIGIO	SIGTERM	

<signal.h> also declares the function _GetExcData, an i5/OS extension to the C standard library.

<stdarg.h>

The <stdarg.h> include file defines macros that allow you access to arguments in functions with variable-length argument lists: va_arg(), va_start(), and va_end(). The <stdarg.h> include file also defines the type va list.

<stddef.h>

The <stddef.h> include file declares the commonly used pointers, variables, and types as listed below:

ptrdiff_t

typedef for the type of the difference of two pointers

size_t typedef for the type of the value that is returned by sizeof

wchar_t

typedef for a wide character constant.

The <stddef.h> include file also defines the macros NULL and offsetof. NULL is a pointer that is guaranteed not to point to a data object. The offsetof macro expands to the number of bytes between a structure member and the start of the structure. The offsetof macro has the form:

```
offsetof(structure_type, member)
```

The <stddef.h> include file also declares the extern variable _EXCP_MSGID, an i5/OS extension to C.

<stdint.h>

The <stdint.h> include file declares sets of integer types that have specified widths and defines corresponding sets of macros. It also defines macros that specify limits of integer types corresponding to the types defined in other standard include files.

The following exact-width integer types are defined:

int8_t	int32_t	uint8_t	uint32_t
int16_t	int64_t	uint16_t	uint64_t

The following minimum-width integer types are defined:

int_least8_t	int_least32_t	uint_least8_t	uint_least32_t
int_least16_t	int_least64_t	uint_least16_t	uint_least64_t

The following fastest minimum-width integer types are defined:

The following greatest-width integer types are defined:

```
intmax_t
uintmax t
```

The following macros are defined for limits of exact-width integer types (See note 1 on page 15):

INT8_MAX	INT16_MIN	INT64_MAX	UINT16_MAX
INT8_MIN	INT32_MAX	INT64_MIN	UINT32_MAX
INT16_MAX	INT32_MIN	UINT8_MAX	UINT64_MAX

The following macros are defined for limits of minimum-width integer types (See note 1):

INT_LEAST8_MAX	INT_LEAST16_MIN	INT_LEAST64_MIN	UINT_LEAST16_MAX
INT_LEAST8_MIN	INT_LEAST32_MAX	INT_LEAST64_MIN	UINT_LEAST32_MAX
INT LEAST16 MAX	INT LEAST32 MIN	UINT LEAST8 MAX	UINT LEAST64 MAX

The following macros are defined for limits of fastest minimum-width integer types (See note 1):

INT_FAST8_MAX	INT_FAST16_MIN	INT_FAST64_MIN	UINT_FAST16_MAX
INT_FAST8_MIN	INT_FAST32_MAX	INT_FAST64_MIN	UINT_FAST32_MAX
INT_FAST16_MAX	INT_FAST32_MIN	UINT_FAST8_MAX	UINT_FAST64_MAX

The following macros are defined for limits of greatest-width integer types (See note 1):

INTMAX MIN ${\tt INTMAX_MAX}$ UINTMAX MAX

The following macros are defined for limits for other integer types (See note 1):

PTRDIFF MAX	SIG ATOMIC MIN	WCHAR MIN
PTRDIFF_MIN	SIZE_MAX	WINT_MAX
SIG_ATOMIC_MAX	WCHAR_MAX	WINT_MIN

The following macros are defined for minimum-width integer constant expressions (See note 2):

INT8_C	INT32_C	UINT8_C	UINT32_C
INT16_C	INT64_C	UINT16_C	UINT64_C

The following macros are defined for greatest-width integer constant expressions (See note 2):

INTMAX C UINTMAX_C

Notes:

- 1. These macros are defined for C programs. They are defined for C++ only when __STDC_LIMIT_MACROS is defined before <stdint.h> is included.
- 2. These macros are defined for C programs. They are defined for C++ only when __STDC_CONSTANT_MACROS is defined before <stdint.h> is included.

<stdio.h>

The <stdio.h> include file defines constants, macros, and types, and declares stream input and output functions. The stream I/O functions are:

C Get Ssn Handle	fprintf	fwrite	remove	vfscanf
clearerr	fputc	fwscanf ¹	rename	vfwprintf ¹
fclose	fputchar	getc	rewind	$vfwscanf^1$
fdopen ²	fputs	getchar	scanf	vprintf
feof	fputwc1	gets	setbuf	vscanf
ferror	fputws1	getwc ¹	setvbuf	vsscanf
fflush	fread	getwchar ¹	snprintf	vsnprintf
fgetc	freopen	perror	sprintf	vsprintf
fgetpos	fscanf	printf	sscanf	vwprintf ¹
fgets	fseek	putc	tmpfile	$vwscanf^1$
fgetwc ¹	fsetpos	putchar	tmpnam	wfopen ²
fgetws ¹	ftell	puts	ungetc	wprintf 1
fileno ²	fwide ¹	putwc ¹	ungetwc 1	wscanf ¹
fopen	fwprintf ¹	putwchar ¹	vfprintf	

Note: ¹ These functions are not available when either LOCALETYPE(*CLD) or SYSIFCOPT(*NOIFSIO) is specified on the compilation command.

Note: ² These functions are available when SYSIFCOPT(*IFSIO) is specified on the compilation command.

The <stdio.h> include file also defines the macros that are listed below. You can use these constants in your programs, but you should not alter their values.

BUFSIZ Specifies the buffer size that the setbuf library function will use when you are allocating buffers for stream I/O. This value establishes the size of system-allocated buffers and is used with setbuf.

EOF The value that is returned by an I/O function when the end of the file (or in some cases, an error) is found.

FOPEN MAX

The number of files that can be opened simultaneously.

FILENAME_MAX

The longest file name that is supported. If there is no reasonable limit, FILENAME_MAX will be the recommended size.

L_tmpnam

The size of the longest temporary name that can be generated by the tmpnam function.

TMP MAX

The minimum number of unique file names that can be generated by the tmpnam function.

NULL A pointer guaranteed not to point to a data object.

The FILE structure type is defined in <stdio.h>. Stream I/O functions use a pointer to the FILE type to get access to a given stream. The system uses the information in the FILE structure to maintain the stream.

When integrated file system is enabled with a compilation parameter SYSIFCOPT(*IFSIO), ifs.h is included into <stdio.h>.

The C standard streams stdin, stdout, and stderr are also defined in <stdio.h>.

The macros SEEK_CUR, SEEK_END, and SEEK_SET expand to integral constant expressions and can be used as the third argument to fseek().

The macros _IOFBF, _IOLBF, and _IONBF expand to integral constant expressions with distinct values suitable for use as the third argument to the setvbuf function.

The type fpos_t is defined in <stdio.h> for use with fgetpos() and fsetpos().

See "<stddef.h>" on page 14 for more information about NULL.

<stdlib.h>

The <stdlib.h> include file declares the following functions:

abort	_C_Quickpool_Report	ldiv	realloc	strtoul
abs	div	lldiv	srand	strtoull
atexit	exit	malloc	strtod	system
atof	free	mblen	strtod32	_ultoa¹
atoi	${\sf _gcvt}^1$	mbstowcs	strtod64	wcstombs
atol	getenv	mbtowc	strtod128	wctomb
bsearch	_itoa¹	putenv	strtof	
calloc	_ltoa¹	qsort	strtol	
_C_Quickpool_Debug	labs	rand	strtold	
_C_Quickpool_Init	llabs	rand_r	strtoll	

Note: ¹ These functions are applicable to C++ only.

The <stdlib.h> include file also contains definitions for the following macros:

NULL The NULL pointer value.

EXIT_SUCCESS

Expands to 0; used by the atexit function.

EXIT_FAILURE

Expands to 8; used by the atexit function.

RAND MAX

Expands to an integer that represents the largest number that the rand function can return.

MB_CUR_MAX

Expands to an integral expression to represent the maximum number of bytes in a multibyte character for the current locale.

For more information about NULL and the types size_t and wchar_t, see "<stddef.h>" on page 14.

<string.h>

The <string.h> include file declares the string manipulation functions:

memchr	strcat	strcspn	strncmp	$strset^1$
memcmp	strchr	$strdup^1$	strncpy	strspn
memcpy	strcmp	strerror	$strnicmp^1$	strstr
$memicmp^1$	$strcmpi^1$	$stricmp^1$	$strnset^1$	strtok
memmove	strcoll	strlen	strpbrk	strtok_r
memset	strcpy	strncat	strrchr	strxfrm

Note: ¹ These functions are available for C++ programs. They are available for C only when the program defines the __cplusplus__strings__ macro.

The <string.h> include file also defines the macro NULL, and the type size t.

For more information about NULL and the type size t, see "<stddef.h>" on page 14.

<strings.h>

Contains the functions strcasecmp and strncasecmp.

<time.h>

The <time.h> include file declares the time and date functions:

asctime	ctime_r	gmtime64	localtime_r	$strptime^1$
asctime_r	ctime64_r	gmtime_r	localtime64_r	time
clock	difftime	gmtime64_r	mktime	time64
ctime	difftime64	localtime	mktime64	
ctime64	gmtime	localtime64	strftime	

Note: 1 These functions are not available when LOCALETYPE(*CLD) is specified on the compilation command.

The <time.h> include file also provides:

- A structure tm that contains the components of a calendar time. See "gmtime() Convert Time" on page 160 for a list of the tm structure members.
- A macro CLOCKS_PER_SEC equal to the number per second of the value that is returned by the clock function.
- Types clock t, time t, time64 t, and size t.
- The NULL pointer value.

For more information about NULL and the type size t, see "<stddef.h>" on page 14.

<wchar.h>

The <wchar.h> header file contains declarations and definitions that are related to the manipulation of wide character strings. Any functions which deal with files are accessible if SYSIFCOPT(*IFSIO) is specified.

$btowc^1$	${\sf mbsrtowcs}^1$	wcscmp	wcsrchr	WCSWCS
fgetwc ²	putwc²	$wcscoll^1$	$wcsrtombs^1$	$wcswidth^1$
fgetws ²	putwchar²	wcscpy	wcsspn	wcsxfrm¹
fputwc ²	$swprintf^1$	wcscspn	wcsstr	$wctob^1$
fputws ²	swscanf ²	$wcsftime^1$	$wcstod^1$	$wcwidth^1$
fwide ²	ungetwc²	wcsicmp ¹	wcstod32¹	wmemchr
fwprintf ²	vfwprintf ²	wcslen	wcstod64¹	wmemcmp
fwscanf ²	${\sf vswscanf}^1$	wcsncat	$wcstod128^1$	wmemcpy
getwc²	${\sf vswprintf}^1$	wcsncmp	wcstok	wmemmove
getwchar ²	vwprintf ²	wcsncpy	wcstol ¹	wmemset
mbrlen¹	$wcrtomb^1$	wcsnicmp ¹	wcstoll ¹	wprintf ²
mbrtowc ¹	wcscat	wcspbrk	wcstoul ¹	wscanf ²
mbsinit ¹	wcschr	wcsptime ³	wcstoull ¹	

Note: ¹ These functions are not available when LOCALETYPE(*CLD) is specified on the compilation command.

Note: ² These functions are available only when SYSIFCOPT(*IFSIO) and LOCALETYPE(*LOCALE) are specified on the compilation command.

Note: ³ These functions are available only when LOCALETYPE(*LOCALEUTF) is specified on the compilation command.

<wchar.h> also defines the macro NULL and the types size t and wchar t.

For more information about NULL and the types size_t and wchar_t, see "<stddef.h>" on page 14.

<wctype.h>

The <wctype.h> header file declares the following wide character functions:

iswalnum	iswgraph	iswspace	towlower	wctrans
iswalpha	iswlower	iswupper	towupper	
iswcntrl	iswprint	iswxdigit	towctrans	
iswdigit	iswpunct	iswctype	wctype	

The <wctype.h> header file also contains declarations and definitions for wide character classification. These declarations and definitions are not available when LOCALETYPE(*CLD) is specified on the compilation command.

<xxcvt.h>

The <xxcvt.h> include file contains the declarations that are used by the QXXDTOP, QXXDTOZ, QXXITOP, QXXITOZ, QXXPTOI, QXXPTOD, QXXZTOD, and QXXZTOI conversion functions.

<xxdtaa.h>

The <xxdtaa.h> include file contains the declarations for the data area interface functions QXXCHGDA, QXXRTVDA, and the type _DTAA_NAME_T.

```
The definition of _DTAA_NAME_T is:
typedef struct _DTAA_NAME_T {
        char dtaa_name[10];
        char dtaa_lib[10];
} DTAA NAME T;
```

<xxenv.h>

The <xxenv.h> include file contains the declarations for the QPXXCALL and QPXXDLTE EPM environment handling program. ILE procedures cannot be called from this interface.

```
The definition of _ENVPGM_T is:
typedef struct _ENVPGM_T {
    char pgmname[10];
    char pgmlib[10];
} ENVPGM T;
```

<xxfdbk.h>

The <xxfdbk.h> include file contains the declarations that are used by the i5/OS feedback areas. To retrieve information from feedback areas, see "_Riofbk() — Obtain I/O Feedback Information" on page 283 and "_Ropnfbk() — Obtain Open Feedback Information" on page 292.

The following is an example of a type that is defined in the <xxfdbk.h> include file:

```
typedef _Packed struct _XXIOFB T {
                file_dep_fb_offset;
    short
    int
                write count;
    int
                read_count;
                write_read_count;
    int
    int
                other io count;
    char
                reserved1;
                cur operation;
    char
    char
                rec format[10];
    char
                dev class[2];
```

```
char
                 dev_name[10];
                 last_io_rec_len;
    int
                 reserved2[8\overline{0}];
    char
                 num_recs_retrieved;
    short
    short
                 last_io_rec_len2;
    char
                 reserved3[2];
                 cur_blk_count;
    int
                 reserved4[8];
    char
} _XXIOFB_T;
```

For further information about the open feedback areas, see the Files and file systems category in the Information Center.

Machine Interface (MI) Include Files

See the ILE C/C++ for AS/400 MI Library Reference for a description of the MI header files.

Chapter 2. Library Functions

This chapter describes the standard C/C++ library functions and the ILE C/C++ extensions to the library functions, except for the ILE C/C++ MI functions. See the ILE C/C++ for AS/400 MI Library Reference for more information about the MI functions.

Each library function that is listed in this section contains:

- A format description that shows the include file that declares the function.
- The data type that is returned by the function.
- The required data types of the arguments to the function.

This example shows the format of the log() function:

```
#include <math.h>
double log(double x);
```

The example shows that:

- you must include the file math.h in the program.
- the log() function returns type double.
- the log() function requires an argument x of type double.

Examples throughout the section illustrate the use of library functions and are not necessarily complete.

This chapter lists the library functions in alphabetic order. If you are unsure of the function you want to use, see the summary of the library functions in "The C/C++ Library."

Note: All functions are considered threadsafe unless noted otherwise.

The C/C++ Library

This chapter summarizes the available C/C++ library functions and their location in this book. It also briefly describes what the function does. Each library function is listed according to the type of function it performs.

Error Handling

Function	Header File	Page	Description
assert()	assert.h	43	Prints diagnostic messages.
atexit()	stdlib.h	45	Registers a function to be executed at program end.
clearerr()	stdio.h	62	Resets error indicators.
feof()	stdio.h	95	Tests end-of-file indicator for stream input.
ferror()	stdio.h	95	Tests the error indicator for a specified stream.
_GetExcData()	signal.h	153	Retrieves information about an exception from within a C signal handler. This function is not defined when SYSIFCOPT(*SYNCSIGNAL) is specified on the compilation command.

Function	Header File	Page	Description
perror()	stdio.h	226	Prints an error message to stderr.
raise()	signal.h	254	Initiates a signal.
signal()	signal.h	345	Allows handling of an interrupt signal from the operating system.
strerror()	string.h	366	Retrieves pointer to system error message.

Searching and Sorting

Function	Header File	Page	Description
bsearch()	stdlib.h	51	Performs a binary search of a sorted array.
qsort()	stdlib.h	244	Performs a quick sort on an array of elements.

Mathematical

Function	Header File	Page	Description
abs()	stdlib.h	37	Calculates the absolute value of an integer.
ceil()	math.h	61	Calculates the double value representing the smallest integer that is greater than or equal to a number.
div()	stdlib.h	86	Calculates the quotient and remainder of an integer.
erf()	math.h	87	Calculates the error function.
erfc()	math.h	87	Calculates the error function for large numbers.
exp()	math.h	89	Calculates an exponential function.
fabs()	math.h	90	Calculates the absolute value of a floating-point number.
floor()	math.h	107	Calculates the double value representing the largest integer that is less than or equal to a number.
fmod()	math.h	108	Calculates the floating-point remainder of one argument divided by another.
frexp()	math.h	131	Separates a floating-point number into its mantissa and exponent.
gamma()	math.h	149	Calculates the gamma function.
hypot()	math.h	167	Calculates the hypotenuse.
labs()	stdlib.h	176	Calculates the absolute value of a long integer.
llabs()	stdlib.h	176	Calculates the absolute value of a long long integer.
ldexp()	math.h	177	Multiplies a floating-point number by an integral power of 2.
ldiv()	stdlib.h	178	Calculates the quotient and remainder of a long integer.

Function	Header File	Page	Description
lldiv()	stdlib.h	178	Calculates the quotient and remainder of a long long integer.
log()	math.h	190	Calculates natural logarithm.
log10()	math.h	190	Calculates base 10 logarithm.
modf()	math.h	221	Calculates the signed fractional portion of the argument.
nextafter()	math.h	222	Calculates the next representable floating-point value.
nextafterl()	math.h	222	Calculates the next representable floating-point value.
nexttoward()	math.h	222	Calculates the next representable floating-point value.
nexttoward1()	math.h	222	Calculates the next representable floating-point value.
pow()	math.h	227	Calculates the value of an argument raised to a power.
sqrt()	math.h	352	Calculates the square root of a number.

Trigonometric Functions

Function	Header File	Page	Description
acos()	math.h	38	Calculates the arc cosine.
asin()	math.h	42	Calculates the arc sine.
atan()	math.h	44	Calculates the arc tangent.
atan2()	math.h	44	Calculates the arc tangent.
cos()	math.h	64	Calculates the cosine.
cosh()	math.h	65	Calculates the hyperbolic cosine.
sin()	math.h	347	Calculates the sine.
sinh()	math.h	348	Calculates the hyperbolic sine.
tan()	math.h	408	Calculates the tangent.
tanh()	math.h	409	Calculates the hyperbolic tangent.

Bessel Functions

Function	Header File	Page	Description
j0()	math.h	50	0 order differential equation of the first kind.
j1()	math.h	50	1st order differential equation of the first kind.
jn()	math.h	50	<i>n</i> th order differential equation of the first kind.
y0()	math.h	50	0 order differential equation of the second kind.
y1()	math.h	50	1st order differential equation of the second kind.

Function	Header File	Page	Description
yn()	math.h	50	<i>n</i> th order differential equation of the second kind.

Time Manipulation

Function	Header File	Page	Description
asctime()	time.h	39	Converts time stored as a structure to a character string in storage.
asctime_r()	time.h	41	Converts time stored as a structure to a character string in storage. (Restartable version of asctime())
clock()	time.h	63	Determines processor time.
ctime()	time.h	71	Converts time stored as a long value to a character string.
ctime64()	time.h	73	Converts time stored as a long long value to a character string.
ctime_r()	time.h	74	Converts time stored as a long value to a character string. (Restartable version of ctime())
ctime64_r()	time.h	76	Converts time stored as a long long value to a character string. (Restartable version of ctime64())
difftime()	time.h	82	Calculates the difference between two times.
difftime64()	time.h	84	Calculates the difference between two times.
gmtime()	time.h	160	Converts time to Coordinated Universal Time structure.
gmtime_r()	time.h	164	Converts time to Coordinated Universal Time structure. (Restartable version of gmtime())
gmtime64()	time.h	162	Converts time to Coordinated Universal Time structure.
gmtime64_r()	time.h	166	Converts time to Coordinated Universal Time structure. (Restartable version of gmtime64())
localtime()	time.h	184	Converts time to local time.
localtime64()	time.h	186	Converts time to local time.
localtime_r()	time.h	187	Converts time to local time. (Restartable version of localtime())
localtime64_r()	time.h	188	Converts time to local time. (Restartable version of localtime64())
mktime()	time.h	217	Converts local time into calendar time.
mktime64()	time.h	219	Converts local time into calendar time.
time()	time.h	410	Returns the time in seconds.
time64()	time.h	411	Returns the time in seconds.
			•

Type Conversion

Function	Header File	Page	Description
atof()	stdlib.h	46	Converts a character string to a floating-point value.
atoi()	stdlib.h	48	Converts a character string to an integer.
atol()	stdlib.h	49	Converts a character string to a long integer.
atoll()	stdlib.h	49	Converts a character string to a long integer.
_gcvt()	stdlib.h	150	Converts a floating-point value to a string.
_itoa()	stdlib.h	175	Converts an integer to a string.
_ltoa()	stdlib.h	191	Converts a long integer to a string.
strtod()	stdlib.h	391	Converts a character string to a double-precision binary floating-point value.
strtod32()	stblib.h	394	Converts a character string to a single-precision decimal floating-point value.
strtod64()	stblib.h	394	Converts a character string to a double-precision decimal floating-point value.
strtod128()	stblib.h	394	Converts a character string to a quad-precision decimal floating-point value.
strtof()	stblib.h	391	Converts a character string to a binary floating-point value.
strtol()	stdlib.h	399	Converts a character string to a long integer.
strtold()	stdlib.h	391	Converts a character string to a double-precision binary floating-point value.
strtoll()	stdlib.h	399	Converts a character string to a long long integer.
strtoul()	stdlib.h	401	Converts a string to an unsigned long integer.
strtoull()	stdlib.h	401	Converts a string to an unsigned long long integer.
toascii()	ctype.h	414	Converts a character to the corresponding ASCII value.
_ultoa()	stdlib.h	418	Converts an unsigned long integer to a string.
wcstod()	wchar.h	475	Converts a wide-character string to a double-precision binary floating-point value.
wcstod32()	wchar.h	477	Converts a wide-character string to a single-precision decimal floating-point value.
wcstod64()	wchar.h	477	Converts a wide-character string to a double-precision decimal floating-point value.
wcstod128()	wchar.h	477	Converts a wide-character string to a quad-precision decimal floating-point value.
wcstol()	wchar.h	480	Converts a wide-character string to a long integer.
wcstoll()	wchar.h	480	Converts a wide-character string to a long long integer.
wcstoul()	wchar.h	485	Converts a wide-character string to an unsigned long integer.
wcstoull()	wchar.h	485	Converts a wide-character string to an unsigned long long integer.

Conversion

Function	Header File	Page	Description
QXXDTOP()	xxcvt.h	247	Converts a floating-point value to a packed decimal value.
QXXDTOZ()	xxcvt.h	248	Converts a floating-point value to a zoned decimal value.
QXXITOP()	xxcvt.h	249	Converts an integer value to a packed decimal value.
QXXITOZ()	xxcvt.h	249	Converts an integer value to a zoned decimal value.
QXXPTOD()	xxcvt.h	250	Converts a packed decimal value to a floating-point value.
QXXPTOI()	xxcvt.h	251	Converts a packed decimal value to an integer value.
QXXZTOD()	xxcvt.h	253	Converts a zoned decimal value to a floating-point value.
QXXZTOI()	xxcvt.h	254	Converts a zoned decimal value to an integer value.

Record Input/Output

Function	Header File	Page	Description
_Racquire()	recio.h	256	Prepares a device for record I/O operations.
_Rclose()	recio.h	257	Closes a file that is opened for record I/O operations.
_Rcommit()	recio.h	258	Completes the current transaction, and establishes a new commitment boundary.
_Rdelete()	recio.h	260	Deletes the currently locked record.
_Rdevatr()	recio.h xxfdbk.h	262	Returns a pointer to a copy of the device attributes feedback area for the file reference by fp and the device pgmdev.
_Rfeod()	recio.h	277	Forces an end-of-file condition for the file referenced by fp.
_Rfeov()	recio.h	278	Forces an end-of-volume condition for tapes.
_Rformat()	recio.h	279	Sets the record format to fmt for the file referenced by fp.
_Rindara()	recio.h	281	Sets up the separate indicator area to be used for subsequent record I/O operations.
_Riofbk()	recio.h xxfdbk.h	283	Returns a pointer to a copy of the I/O feedback area for the file referenced by fp.
_Rlocate()	recio.h	285	Positions to the record in the files associated with fp and specified by the key, klen_rrn and opt parameters.
_Ropen()	recio.h	288	Opens a file for record I/O operations.
_Ropnfbk()	recio.h xxfdbk.h	292	Returns a pointer to a copy of the open feedback area for the file referenced by fp.

Function	Header File	Page	Description
_Rpgmdev()	recio.h	293	Sets the default program device.
_Rreadd()	recio.h	294	Reads a record by relative record number.
_Rreadf()	recio.h	296	Reads the first record.
_Rreadindv()	recio.h	298	Reads data from an invited device.
_Rreadk()	recio.h	301	Reads a record by key.
_Rreadl()	recio.h	304	Reads the last record.
_Rreadn()	recio.h	305	Reads the next record.
_Rreadnc()	recio.h	307	Reads the next changed record in the subfile.
_Rreadp()	recio.h	309	Reads the previous record.
_Rreads()	recio.h	311	Reads the same record.
_Rrelease()	recio.h	313	Makes the specified device ineligible for record I/O operations.
_Rrlslck()	recio.h	315	Releases the currently locked record.
_Rrollbck()	recio.h	316	Reestablishes the last commitment boundary as the current commitment boundary.
_Rupdate()	recio.h	318	Writes to the record that is currently locked for update.
_Rupfb()	recio.h	319	Updates the feedback structure with information about the last record I/O operation.
_Rwrite()	recio.h	321	Writes a record to the end of the file.
_Rwrited()	recio.h	323	Writes a record by relative record number. It will only write over deleted records.
_Rwriterd()	recio.h	326	Writes and reads a record.
_Rwrread()	recio.h	327	Functions as _Rwriterd(), except separate buffers can be specified for input and output data.

Stream Input/Output

Formatted Input/Output

Function	Header File	Page	Description
fprintf()	stdio.h	116	Formats and prints characters to the output stream.
fscanf()	stdio.h	132	Reads data from a stream into locations given by arguments.
fwprintf()	stdio.h	142	Formats data as wide characters, and writes to a stream.
fwscanf()	stdio.h	146	Reads wide data from stream into locations given by arguments.
printf()	stdio.h	228	Formats and prints characters to stdout.
scanf()	stdio.h	329	Reads data from stdin into locations given by arguments.
snprintf()	stdio.h	349	Same as sprintf, except that the snprintf() function will stop after n characters have been written to a buffer.

Function	Header File	Page	Description
sprintf()	stdio.h	351	Formats and writes characters to a buffer.
sscanf()	stdio.h	354	Reads data from a buffer into locations given by arguments.
<pre>swprintf()</pre>	wchar.h	404	Formats and writes wide characters to buffer.
swscanf()	wchar.h	406	Reads wide data from a buffer into locations given by arguments.
vfprintf()	stdio.h stdarg.h	424	Formats and prints characters to the output stream using a variable number of arguments.
vfscanf()	stdarg.h stdio.h	426	Reads data from a specified stream into locations given by a variable number of arguments.
vfwprintf()	stdio.h stdarg.h	427	Formats argument data as wide characters and writes to a stream using a variable number of arguments.
vfwscanf()	stdarg.h stdio.h	429	Reads wide data from a specified stream into locations given by a variable number of arguments.
vprintf()	stdarg.h stdio.h	431	Formats and writes characters to stdout using a variable number of arguments.
vscanf()	stdarg.h stdio.h	432	Reads data from stdin into locations given by a variable number of arguments.
vsnprintf()	stdio.h stdarg.h	434	Same as vsprintf, except that the vsnprintf function will stop after n characters have been written to a buffer.
vsprintf()	stdarg.h stdio.h	435	Formats and writes characters to a buffer using a variable number of arguments.
vsscanf()	stdarg.h stdio.h	436	Reads data from a buffer into locations given by a variable number of arguments.
vswprintf()	wchar.h stdarg.h	438	Formats and writes wide characters to buffer using a variable number of arguments.
vswscanf()	stdarg.h wchar.h	440	Reads wide data from a buffer into locations given by a variable number of arguments.
vwprintf()	wchar.h stdarg.h	442	Formats and writes wide characters to stdout using a variable number of arguments.
vwscanf()	stdarg.h stdio.h	444	Reads wide data from stdin into locations given by a variable number of arguments.
wprintf()	stdio.h	502	Formats and writes wide characters to stdout
wscanf()	stdio.h	503	Reads wide data from stdin into locations given by arguments.

Character and String Input/Output

Function	Header File	Page	Description
fgetc()	stdio.h	98	Reads a character from a specified input stream.
fgets()	stdio.h	101	Reads a string from a specified input stream.
fgetwc()	stdio.h	102	Reads a wide character from a specified stream.
fgetws()	stdio.h	104	Reads a wide-character string from a specified stream.
fputc()	stdio.h	118	Prints a character to a specified output stream.
_fputchar()	stdio.h	120	Writes a character to stdout.
fputs()	stdio.h	121	Prints a string to a specified output stream.
fputwc()	stdio.h	122	Writes a wide character to a specified stream.
fputws()	stdio.h	124	Writes a wide-character string to a specified stream.
getc()	stdio.h	151	Reads a character from a specified input stream.
getchar()	stdio.h	151	Reads a character from stdin.
gets()	stdio.h	155	Reads a line from stdin.
getwc()	stdio.h	156	Reads a wide character from a specified stream.
getwchar()	stdio.h	158	Gets a wide character from stdin.
putc()	stdio.h	238	Prints a character to a specified output stream.
putchar()	stdio.h	238	Prints a character to stdout.
puts()	stdio.h	240	Prints a string to stdout.
putwc()	stdio.h	241	Writes a wide character to a specified stream.
putwchar()	stdio.h	243	Writes a wide character to stdout.
ungetc()	stdio.h	419	Pushes a character back onto a specified input stream.
ungetwc()	stdio.h	421	Pushes a wide character back onto a specified input stream.

Direct Input/Output

Function	Header File	Page	Description
fread()	stdio.h	126	Reads items from a specified input stream.
fwrite()	stdio.h	145	Writes items to a specified output stream.

File Positioning

Function	Header File	Page	Description
fgetpos()	stdio.h	99	Gets the current position of the file pointer.
fseek()	stdio.h	133	Moves the file pointer to a new location.
fseeko()	stdio.h	133	Same as fseek().
fsetpos()	stdio.h	136	Moves the file pointer to a new location.
ftell()	stdio.h	137	Gets the current position of the file pointer.

Function	Header File	Page	Description
ftello()	stdio.h	137	Same as ftell().
rewind()	stdio.h	275	Repositions the file pointer to the beginning of the file.

File Access

Function	Header File	Page	Description
fclose()	stdio.h	91	Closes a specified stream.
fdopen()	stdio.h	92	Associates an input or output stream with a file.
fflush()	stdio.h	96	Causes the system to write the contents of a buffer to a file.
fopen()	stdio.h	109	Opens a specified stream.
freopen()	stdio.h	130	Closes a file and reassigns a stream.
fwide()	stdio.h	139	Determines stream orientation.
setbuf()	stdio.h	335	Allows control of buffering.
setvbuf()	stdio.h	343	Controls buffering and buffer size for a specified stream.
wfopen()	stdio.h	497	Opens a specified stream, accepting file name and mode as wide characters.

File Operations

Function	Header File	Page	Description
fileno()	stdio.h	106	Determines the file handle.
remove()	stdio.h	273	Deletes a specified file.
rename()	stdio.h	274	Renames a specified file.
tmpfile()	stdio.h	413	Creates a temporary file and returns a pointer to that file.
tmpnam()	stdio.h	413	Produces a temporary file name.

Handling Argument Lists

Function	Header File	Page	Description
va_arg()	stdarg.h	422	Allows access to variable number of function arguments.
va_end()	stdarg.h	422	Allows access to variable number of function arguments.
va_start()	stdarg.h	422	Allows access to variable number of function arguments.

Pseudorandom Numbers

Function	Header File	Page	Description
rand(), rand_r()	stdlib.h	255	Returns a pseudorandom integer. (rand_r() is the restartable version of rand().)
srand()	stdlib.h	353	Sets the starting point for pseudorandom numbers.

Dynamic Memory Management

Function	Header File	Page	Description
calloc()	stdlib.h	55	Reserves storage space for an array and initializes the values of all elements to 0.
_C_Quickpool_Debug()	stdlib.h	66	Modifies Quick Pool memory manager characteristics.
_C_Quickpool_Init()	stdlib.h	68	Initializes the use of the Quick Pool memory manager algorithm.
_C_Quickpool_Report()	stdlib.h	70	Generates a spooled file that contains a snapshot of the memory used by the Quick Pool memory manager algorithm in the current activation group.
_C_TS_malloc_debug()	mallocinfo.h	77	Returns the same information as _C_TS_malloc_info, plus produces a spool file of detailed information about the memory structure used by malloc functions when compiled with teraspace.
_C_TS_malloc_info()	mallocinfo.h	79	Returns the current memory usage information.
free()	stdlib.h	128	Frees storage blocks.
malloc()	stdlib.h	194	Reserves storage blocks.
realloc()	stdlib.h	263	Changes storage size allocated for an object.

Memory Objects

Function	Header File	Page	Description
memchr()	string.h	211	Searches a buffer for the first occurrence of a given character.
memcmp()	string.h	212	Compares two buffers.
memcpy()	string.h	213	Copies a buffer.
memicmp()	string.h	214	Compare two buffers without regard to case.
memmove()	string.h	216	Moves a buffer.
memset()	string.h	217	Sets a buffer to a given value.
wmemchr()	wchar.h	497	Locates a wide character in a wide-character buffer.
wmemcmp()	wchar.h	498	Compares two wide-character buffers.
wmemcpy()	wchar.h	499	Copies a wide-character buffer.
wmemmove()	wchar.h	500	Moves a wide-character buffer.

Function	Header File	Page	Description
wmemset()	wchar.h	501	Sets a wide-character buffer to a given value.

Environment Interaction

Function	Header File	Page	Description
abort()	stdlib.h	36	Ends a program abnormally.
_C_Get_Ssn_Handle()	stdio.h	55	Returns a handle to the C session for use with DSM APIs.
exit()	stdlib.h	88	Ends the program normally if called in the initial thread.
getenv()	stdlib.h	153	Searches environment variables for a specified variable.
localeconv()	locale.h	180	Formats numeric quantities in struct lconv according to the current locale.
longjmp()	setjmp.h	192	Restores a stack environment.
nl_langinfo()	langinfo.h	223	Retrieves information from the current locale.
putenv()	stdlib.h	239	Sets the value of an environment variable by altering an existing variable or creating a new one.
setjmp()	setjmp.h	337	Saves a stack environment.
setlocale()	locale.h	338	Changes or queries locale.
system()	stdlib.h	407	Passes a string to the operating system's command interpreter.
wcslocaleconv()	locale.h	461	Formats numeric quantities in struct wcslconv according to the current locale.

String Operations

Function	Header File	Page	Description
strcasecmp()	strings.h	356	Compares strings without case sensitivity.
strcat()	string.h	357	Concatenates two strings.
strchr()	string.h	358	Locates the first occurrence of a specified character in a string.
strcmp()	string.h	359	Compares the value of two strings.
strcmpi()	string.h	361	Compares the value of two strings without regard to case.
strcoll()	string.h	362	Compares the locale-defined value of two strings.
strcpy()	string.h	363	Copies one string into another.
strcspn()	string.h	364	Finds the length of the first substring in a string of characters not in a second string.
strdup()	string.h	365	Duplicates a string.

Function	Header File	Page	Description
strfmon()	string.h	367	Converts monetary value to string.
strftime()	time.h	369	Converts date and time to a formatted string.
stricmp()	string.h	373	Compares the value of two strings without regard to case.
strlen()	string.h	374	Calculates the length of a string.
strncasecmp()	strings.h	375	Compares strings without case sensitivity.
strncat()	string.h	376	Adds a specified length of one string to another string.
strncmp()	string.h	378	Compares two strings up to a specified length.
strncpy()	string.h	379	Copies a specified length of one string into another.
strnicmp()	string.h	381	Compares the value of two substrings without regard to case.
strnset()	string.h	382	Sets character in a string.
strpbrk()	string.h	383	Locates specified characters in a string.
strptime()	time.h	384	Converts string to formatted time.
strrchr()	string.h	388	Locates the last occurrence of a character within a string.
strspn()	string.h	389	Locates the first character in a string that is not part of specified set of characters.
strstr()	string.h	390	Locates the first occurrence of a string in another string.
strtok()	string.h	397	Locates a specified token in a string.
strtok_r()	string.h	398	Locates a specified token in a string. (Restartable version of strtok()).
strxfrm()	string.h	403	Transforms strings according to locale.
wcsftime()	wchar.h	457	Converts to formatted date and time.
wcsptime()	wchar.h	468	Converts string to formatted time.
wcsstr()	wchar.h	474	Locates a wide-character substring.
wcstok()	wchar.h	479	Tokenizes a wide-character string.

Character Testing

Function	Header File	Page	Description
isalnum()	ctype.h	168	Tests for alphanumeric characters.
isalpha()	ctype.h	168	Tests for alphabetic characters.
isascii()	ctype.h	170	Tests for ASCII values.
isblank()	ctype.h	171	Tests for blank or tab characters.
iscntrl()	ctype.h	168	Tests for control characters.
isdigit()	ctype.h	168	Tests for decimal digits.
isgraph()	ctype.h	168	Tests for printable characters excluding the space.
islower()	ctype.h	168	Tests for lowercase letters.

Function	Header File	Page	Description
isprint()	ctype.h	168	Tests for printable characters including the space.
ispunct()	ctype.h	168	Tests for punctuation characters as defined in the locale.
isspace()	ctype.h	168	Tests for white-space characters.
isupper()	ctype.h	168	Tests for uppercase letters.
isxdigit()	ctype.h	168	Tests for wide hexadecimal digits 0 through 9, a through f, or A through F.

Multibyte Character Testing

Function	Header File	Page	Description
iswalnum()	wctype.h	172	Tests for wide alphanumeric characters.
iswalpha()	wctype.h	172	Tests for wide alphabetic characters.
iswcntrl()	wctype.h	172	Tests for wide control characters.
iswctype()	wctype.h	174	Tests for character property.
iswdigit()	wctype.h	172	Tests for wide decimal digits.
iswgraph()	wctype.h	172	Tests for wide printing characters excluding the space.
iswlower()	wctype.h	172	Tests for wide lowercase letters.
iswprint()	wctype.h	172	Tests for wide printing characters.
iswpunct()	wctype.h	172	Tests for wide punctuation characters as defined in the locale.
iswspace()	wctype.h	172	Tests for wide whitespace characters.
iswupper()	wctype.h	172	Tests for wide uppercase letters.
iswxdigit()	wctype.h	172	Tests for wide hexadecimal digits 0 through 9, a through f, or A through F.

Character Case Mapping

Function	Header File	Page	Description
tolower()	ctype.h	415	Converts a character to lowercase.
toupper()	ctype.h	415	Converts a character to uppercase.
towlower()	ctype.h	417	Converts a wide character to lowercase.
towupper()	ctype.h	417	Converts a wide character to uppercase.

Multibyte Character Manipulation

Function	Header File	Page	Description
btowc()	stdio.h wchar.h	53	Converts a single byte to a wide character.
mblen()	stdlib.h	196	Determines the length of a multibyte character.

Function	Header File	Page	Description
mbrlen()	stdlib.h	198	Determines the length of a multibyte character. (Restartable version of mblen())
mbrtowc()	stdlib.h	200	Converts a multibyte character to a wide character. (Restartable version of mbtowc())
mbsinit()	stdlib.h	204	Tests state object for initial state.
mbsrtowcs()	stdlib.h	205	Converts a multibyte string to a wide character string. (Restartable version of mbstowcs())
mbstowcs()	stdlib.h	206	Converts a multibyte string to a wide character string.
mbtowc()	stdlib.h	210	Converts multibyte characters to a wide character.
towctrans()	wctype.h	416	Translates wide character.
wcrtomb()	stdlib.h	445	Converts a wide character to a multibyte character. (Restartable version of wctomb()).
wcscat()	wchar.h	450	Concatenates wide character strings.
wcschr()	wchar.h	451	Searches a wide character string for a wide character.
wcscmp()	wchar.h	452	Compares two wide character strings.
wcscoll()	wchar.h	454	Compares the locale-defined value of two wide-character strings.
wcscpy()	wchar.h	455	Copies a wide character string.
wcscspn()	wchar.h	456	Searches a wide character string for characters.
wcsicmp()	wchar.h	459	Compares two wide character strings without regard to case.
wcslen()	wchar.h	460	Finds length of a wide character string.
wcsncat()	wchar.h	462	Concatenates a wide character string segment.
wcsncmp()	wchar.h	463	Compares wide character string segments.
wcsncpy()	wchar.h	465	Copies wide character string segments.
wcsnicmp()	wchar.h	466	Compares two wide character substrings without regard to case.
wcspbrk()	wchar.h	467	Locates wide characters in string.
wcsrchr()	wchar.h	470	Locates wide character in string.
wcsrtombs()	stdlib.h	472	Converts a wide character string to a multibyte character string. (Restartable version of wcstombs()).
wcsspn()	wchar.h	473	Finds offset of first nonmatching wide character.
wcstombs()	stdlib.h	482	Converts a wide character string to a multibyte character string.
wcswcs()	wchar.h	487	Locates a wide character string in another wide character string.
wcswidth()	wchar.h	488	Determines the display width of a wide character string.
wcsxfrm()	wchar.h	489	Transforms wide-character strings according to locale.

Function	Header File	Page	Description
wctob()	stdlib.h	490	Converts a wide character to a single byte.
wctomb()	stdlib.h	491	Converts a wide character to multibyte characters.
wctrans()	wctype.h	492	Gets a handle for character mapping.
wctype()	wchar.h	494	Obtains a handle for character property classification.
wcwidth()	wchar.h	496	Determines the display width of a wide character.

Data Areas

Function	Header File	Page	Description
QXXCHGDA()	xxdtaa.h	246	Changes the data area.
QXXRTVDA()	xxdtaa.h	251	Retrieves a copy of the data area specified by dtaname.

Message Catalogs

Function	Header File	Page	Description
catclose()	nl_types.h	57	Closes a message catalog.
catgets()	nl_types.h	58	Reads a message from an opened message catalog.
catopen()	nl_types.h	59	Opens a message catalog.

Regular Expression

Function	Header File	Page	Description
regcomp()	regex.h	266	Compiles a regular expression.
regerror()	regex.h	268	Returns error message for regular expression.
regexec()	regex.h	270	Executes a compiled regular expression.
regfree()	regex.h	272	Frees memory for regular expression.

abort() — Stop a Program

Format

#include <stdlib.h> void abort(void);

Language Level: ANSI

Threadsafe: Yes.

Description

The abort() function causes an abnormal end of the program and returns control to the host environment. Like the exit() function, the abort() function deletes buffers and closes open files before ending the program.

Calls to the abort() function raise the SIGABRT signal. The abort() function will not result in the ending of the program if SIGABRT is caught by a signal handler, and the signal handler does not return.

Note: When compiled with SYSIFCOPT(*ASYNCSIGNAL), the abort() function cannot be called in a signal handler.

Return Value

There is no return value.

Example that uses abort()

This example tests for successful opening of the file myfile. If an error occurs, an error message is printed, and the program ends with a call to the abort () function.

```
#include <stdio.h>
#include <stdlib.h>

int main(void)
{
    FILE *stream;
    if ((stream = fopen("mylib/myfile", "r")) == NULL)
      {
         perror("Could not open data file");
         abort();
    }
}
```

Related Information

- "exit() End Program" on page 88
- "signal() Handle Interrupt Signals" on page 345
- "<stdlib.h>" on page 17
- See the signal () API in the APIs topic in the i5/OS Information Center.

abs() — Calculate Integer Absolute Value

Format

```
#include <stdlib.h>
int abs(int n);
```

Language Level: ANSI

Threadsafe: Yes.

Description

The abs() function returns the absolute value of an integer argument n.

Return Value

There is no error return value. The result is undefined when the absolute value of the argument cannot be represented as an integer. The value of the minimum allowable integer is defined by INT_MIN in the include file.

Example that uses abs()

```
This example calculates the absolute value of an integer x and assigns it to y.
#include <stdlib.h>
#include <stdio.h>
```

```
int main(void)
  int x = -4, y;
  y = abs(x);
  printf("The absolute value of x is d.\n", y;
   /****************** Output ****************
        The absolute value of x is 4.
  }
```

Related Information

- "fabs() Calculate Floating-Point Absolute Value" on page 90
- "labs() llabs() Calculate Absolute Value of Long and Long Long Integer" on page 176
- ""on page 7
- "<stdlib.h>" on page 17

acos() — Calculate Arccosine

Format

```
#include <math.h>
double acos (double x);
```

Language Level: ANSI

Threadsafe: Yes.

Description

The acos() function calculates the arccosine of x, expressed in radians, in the range 0 to Π .

Return Value

The acos() function returns the arccosine of x. The value of x must be between -1 and 1 inclusive. If x is less than -1 or greater than 1, acos () sets errno to EDOM and returns 0.

Example that uses acos()

This example prompts for a value for x. It prints an error message if x is greater than 1 or less than -1; otherwise, it assigns the arccosine of x to y.

```
#include <stdio.h>
#include <stdlib.h>
#include <math.h>
#define MAX 1.0
#define MIN -1.0
int main(void)
 double x, y;
```

```
printf( "Enter x\n" );
    scanf( "%lf", &x );

/* Output error if not in range */
    if ( x > MAX )
        printf( "Error: %lf too large for acos\n", x );
    else if ( x < MIN )
        printf( "Error: %lf too small for acos\n", x );
    else {
        y = acos( x );
        printf( "acos( %lf ) = %lf\n", x, y );
    }
}

/****** Expected output if 0.4 is entered: ********
Enter x
acos( 0.400000 ) = 1.159279
*/</pre>
```

Related Information

- "asin() Calculate Arcsine" on page 42
- "atan() atan2() Calculate Arctangent" on page 44
- "cos() Calculate Cosine" on page 64
- "cosh() Calculate Hyperbolic Cosine" on page 65
- "sin() Calculate Sine" on page 347
- "sinh() Calculate Hyperbolic Sine" on page 348
- "tan() Calculate Tangent" on page 408
- "tanh() Calculate Hyperbolic Tangent" on page 409
- "<math.h>" on page 8

asctime() — Convert Time to Character String

Format

```
#include <time.h>
char *asctime(const struct tm *time);
```

Language Level: ANSI

Threadsafe: No. Use asctime_r() instead.

Description

The asctime() function converts time, stored as a structure pointed to by *time*, to a character string. You can obtain the *time* value from a call to the gmtime(), gmtime64(), localtime(), or localtime64() function.

The string result that asctime() produces contains exactly 26 characters and has the format:

```
"%.3s %.3s%3d %.2d:%.2d:%.2d %d\n"
```

The following are examples of the string returned:

```
Sat Jul 16 02:03:55 1994\n\0 or Sat Jul 16 2:03:55 1994\n\0
```

The asctime() function uses a 24-hour-clock format. The days are abbreviated to: Sun, Mon, Tue, Wed, Thu, Fri, and Sat. The months are abbreviated to: Jan, Feb, Mar, Apr, May, Jun, Jul, Aug, Sep, Oct, Nov,

and Dec. All fields have constant width. Dates with only one digit are preceded either with a zero or a blank space. The new-line character (\n) and the null character (\0) occupy the last two positions of the string.

The time and date functions begin at 00:00:00 Universal Time, January 1, 1970.

Return Value

The asctime() function returns a pointer to the resulting character string. If the function is unsuccessful, it returns NULL.

Note: The asctime(), ctime() functions, and other time functions can use a common, statically allocated buffer to hold the return string. Each call to one of these functions might destroy the result of the previous call. The asctime_r(), ctime_r(), gmtime_r(), and localtime_r() functions do not use a common, statically allocated buffer to hold the return string. These functions can be used in place of the asctime(), ctime(), gmtime(), and localtime() functions if reentrancy is desired.

Example that uses asctime()

This example polls the system clock and prints a message that gives the current time.

```
#include <time.h>
#include <stdio.h>
int main(void)
   struct tm *newtime;
   time t ltime;
/* Get the time in seconds */
   time(&ltime);
/* Convert it to the structure tm */
   newtime = localtime(&ltime);
       /* Print the local time as a string */
   printf("The current date and time are %s",
            asctime(newtime));
}
/****** Output should be similar to: *********
The current date and time are Fri Sep 16 13:29:51 1994
*/
```

Related Information

- "asctime_r() Convert Time to Character String (Restartable)" on page 41
- "ctime() Convert Time to Character String" on page 71
- "ctime64() Convert Time to Character String" on page 73
- "ctime64_r() Convert Time to Character String (Restartable)" on page 76
- "ctime_r() Convert Time to Character String (Restartable)" on page 74
- "gmtime() Convert Time" on page 160
- "gmtime64() Convert Time" on page 162
- "gmtime64_r() Convert Time (Restartable)" on page 166
- "gmtime_r() Convert Time (Restartable)" on page 164
- "localtime() Convert Time" on page 184
- "localtime64() Convert Time" on page 186
- "localtime64_r() Convert Time (Restartable)" on page 188
- "localtime_r() Convert Time (Restartable)" on page 187

- "mktime() Convert Local Time" on page 217
- "mktime64() Convert Local Time" on page 219
- "strftime() Convert Date/Time to String" on page 369
- "time() Determine Current Time" on page 410
- "printf() Print Formatted Characters" on page 228
- "setlocale() Set Locale" on page 338
- "time64() Determine Current Time" on page 411
- "<time.h>" on page 18

asctime_r() — Convert Time to Character String (Restartable)

Format

```
#include <time.h>
char *asctime_r(const struct tm *tm, char *buf);
```

Language Level: XPG4

Threadsafe: Yes.

Description

This function is the restartable version of the asctime() function.

The asctime_r() function converts time, stored as a structure pointed to by tm, to a character string. You can obtain the tm value from a call to $gmtime_r()$, $gmtime64_r()$, $localtime_r()$, or $localtime64_r()$.

The string result that asctime_r() produces contains exactly 26 characters and has the format:

```
"%.3s %.3s%3d %.2d:%.2d:%.2d %d\n"
```

The following are examples of the string returned:

```
Sat Jul 16 02:03:55 1994\n\0 or Sat Jul 16 2:03:55 1994\n\0
```

The asctime_r() function uses a 24-hour-clock format. The days are abbreviated to: Sun, Mon, Tue, Wed, Thu, Fri, and Sat. The months are abbreviated to: Jan, Feb, Mar, Apr, May, Jun, Jul, Aug, Sep, Oct, Nov, and Dec. All fields have constant width. Dates with only one digit are preceded either with a zero or a blank space. The new-line character (\n) and the null character (\0) occupy the last two positions of the string.

The time and date functions begin at 00:00:00 Universal Time, January 1, 1970.

Return Value

The asctime_r() function returns a pointer to the resulting character string. If the function is unsuccessful, it returns NULL.

Example that uses asctime r()

This example polls the system clock and prints a message giving the current time.

```
#include <time.h>
#include <stdio.h>
int main(void)
{
```

Related Information

- "asctime() Convert Time to Character String" on page 39
- "ctime() Convert Time to Character String" on page 71
- "ctime64() Convert Time to Character String" on page 73
- "ctime64_r() Convert Time to Character String (Restartable)" on page 76
- "ctime_r() Convert Time to Character String (Restartable)" on page 74
- "gmtime() Convert Time" on page 160
- "gmtime64() Convert Time" on page 162
- "gmtime64_r() Convert Time (Restartable)" on page 166
- "gmtime_r() Convert Time (Restartable)" on page 164
- "localtime() Convert Time" on page 184
- "localtime64() Convert Time" on page 186
- "localtime64_r() Convert Time (Restartable)" on page 188
- "localtime_r() Convert Time (Restartable)" on page 187
- "mktime() Convert Local Time" on page 217
- "mktime64() Convert Local Time" on page 219
- "strftime() Convert Date/Time to String" on page 369
- "time() Determine Current Time" on page 410
- "printf() Print Formatted Characters" on page 228
- "<time.h>" on page 18

asin() — Calculate Arcsine

Format

```
#include <math.h>
double asin(double x);
```

Language Level: ANSI

Threadsafe: Yes.

Description

The asin() function calculates the arcsine of x, in the range $-\pi/2$ to $\pi/2$ radians.

Return Value

The asin() function returns the arcsine of x. The value of x must be between -1 and 1. If x is less than -1 or greater than 1, the asin() function sets error to EDOM, and returns a value of 0.

Example that uses asin()

This example prompts for a value for x. It prints an error message if x is greater than 1 or less than -1; otherwise, it assigns the arcsine of x to y.

```
#include <stdio.h>
#include <stdlib.h>
#include <math.h>
#define MAX 1.0
#define MIN -1.0
int main(void)
 double x, y;
 printf( "Enter x\n" );
 scanf( "%1f", &x );
 /* Output error if not in range */
 if (x > MAX)
   printf( "Error: %lf too large for asin\n", x );
 else if (x < MIN)
   printf( "Error: %lf too small for asin\n", x );
 else
   y = asin(x);
   printf( "asin( %lf ) = %lf\n", x, y );
/****** Output should be similar to **********
asin(0.200000) = 0.201358
*/
```

Related Information

- "acos() Calculate Arccosine" on page 38
- "atan() atan2() Calculate Arctangent" on page 44
- "cos() Calculate Cosine" on page 64
- "cosh() Calculate Hyperbolic Cosine" on page 65
- "sin() Calculate Sine" on page 347
- "sinh() Calculate Hyperbolic Sine" on page 348
- "tan() Calculate Tangent" on page 408
- "tanh() Calculate Hyperbolic Tangent" on page 409
- "<math.h>" on page 8

assert() — Verify Condition

Format

```
#include <assert.h>
void assert(int expression);
```

Language Level: ANSI

Threadsafe: No.

Description

The assert() function prints a diagnostic message to stderr and aborts the program if expression is false (zero). The diagnostic message has the format:

```
Assertion failed: expression, file filename, line line-number.
```

The assert() function takes no action if the *expression* is true (nonzero).

Use the assert() function to identify program logic errors. Choose an expression that holds true only if the program is operating as you intend. After you have debugged the program, you can use the special no-debug identifier NDEBUG to remove the assert () calls from the program. If you define NDEBUG to any value with a #define directive, the C preprocessor expands all assert calls to void expressions. If you use NDEBUG, you must define it before you include <assert.h> in the program.

Return Value

There is no return value.

Note: The assert() function is defined as a macro. Do not use the #undef directive with assert().

Example that uses assert()

In this example, the assert() function tests string for a null string and an empty string, and verifies that *length* is positive before processing these arguments.

```
#include <stdio.h>
#include <assert.h>
void analyze (char *, int);
int main(void)
  char *string = "ABC";
  int length = 3;
  analyze(string, length);
  printf("The string %s is not null or empty, "
         "and has length %d \n", string, length);
}
void analyze(char *string, int length)
  assert(string != NULL);
                            /* cannot be NULL */
  assert(*string != '\0'); /* cannot be empty */
  assert(length > 0);
                             /* must be positive */
/****** Output should be similar to *********
The string ABC is not null or empty, and has length 3
```

Related Information

- "abort() Stop a Program" on page 36
- "<assert.h>" on page 3

atan() - atan2() - Calculate Arctangent

Format

```
#include <math.h>
double atan(double x);
double atan2(double y, double x);
```

Language Level: ANSI

Threadsafe: Yes.

Description

The atan() and atan2() functions calculate the arctangent of x and y/x, respectively.

Return Value

The atan() function returns a value in the range $-\pi/2$ to $\pi/2$ radians. The atan2() function returns a value in the range $-\pi$ to π radians. If both arguments of the atan2() function are zero, the function sets errno to EDOM, and returns a value of 0.

Example that uses atan()

This example calculates arctangents using the atan() and atan2() functions.

Related Information

- "acos() Calculate Arccosine" on page 38
- "asin() Calculate Arcsine" on page 42
- "cos() Calculate Cosine" on page 64
- "cosh() Calculate Hyperbolic Cosine" on page 65
- "sin() Calculate Sine" on page 347
- "sinh() Calculate Hyperbolic Sine" on page 348
- "tan() Calculate Tangent" on page 408
- "tanh() Calculate Hyperbolic Tangent" on page 409
- "<math.h>" on page 8

atexit() — Record Program Ending Function

Format

```
#include <stdlib.h>
int atexit(void (*func)(void));
```

Language Level: ANSI

Threadsafe: Yes.

Description

The atexit() function records the function, pointed to by func, that the system calls at normal program end. For portability, you should use the atexit() function to register a maximum of 32 functions. The functions are processed in a last-in, first-out order. The atexit() function cannot be called from the OPM default activation group. Most functions can be used with the atexit function; however, if the exit function is used the atexit function will fail.

Return Value

The atexit() function returns 0 if it is successful, and nonzero if it fails.

Example that uses atexit()

```
This example uses the atexit() function to call goodbye() at program end.
#include <stdlib.h>
#include <stdio.h>
int main(void)
  void goodbye(void);
  int rc;
  rc = atexit(goodbye);
   if (rc != 0)
     perror("Error in atexit");
  exit(0);
}
void goodbye(void)
   /* This function is called at normal program end */
  printf("The function goodbye was called at program end\n");
/****** Output should be similar to: *********
The function goodbye was called at program end
```

Related Information

- "exit() End Program" on page 88
- "signal() Handle Interrupt Signals" on page 345
- "<stdlib.h>" on page 17

atof() — Convert Character String to Float

Format

```
#include <stdlib.h>
double atof(const char *string);
```

Language Level: ANSI

Threadsafe: Yes.

Locale Sensitive: The behavior of this function might be affected by the LC_CTYPE and LC_NUMERIC categories of the current locale. For more information, see "Understanding CCSIDs and Locales" on page 524.

Description

The atof() function converts a character string to a double-precision floating-point value.

The input *string* is a sequence of characters that can be interpreted as a numeric value of the specified return type. The function stops reading the input string at the first character that it cannot recognize as part of a number. This character can be the null character that ends the string.

The atof() function expects a *string* in the following form:



The white space consists of the same characters for which the isspace() function is true, such as spaces and tabs. The atof() function ignores leading white-space characters.

For the atof() function, *digits* is one or more decimal digits; if no digits appear before the decimal point, at least one digit must appear after the decimal point. The decimal digits can precede an exponent, introduced by the letter e or E. The exponent is a decimal integer, which might be signed.

The atof() function will not fail if a character other than a digit follows an E or if e is read in as an exponent. For example, 100elf will be converted to the floating-point value 100.0. The accuracy is up to 17 significant character digits.

Return Value

The atof() function returns a double value that is produced by interpreting the input characters as a number. The return value is 0 if the function cannot convert the input to a value of that type. In case of overflow, the function sets errno to ERANGE and returns the value -HUGE VAL or +HUGE VAL.

Example that uses atof()

This example shows how to convert numbers that are stored as strings to numeric values.

```
#include <stdlib.h>
#include <stdlib.h>
#include <stdio.h>

int main(void)
{
    double x;
    char *s;
    s = " -2309.12E-15";
    x = atof(s);    /* x = -2309.12E-15 */
    printf("x = %.4e\n",x);
}
```

```
/******************* Output should be similar to: ***********
x = -2.3091e-12
*/
```

Related Information

- "atoi() Convert Character String to Integer"
- "atol() atoll() Convert Character String to Long or Long Long Integer" on page 49
- "strtol() strtoll() Convert Character String to Long and Long Long Integer" on page 399
- "strtod() strtof() strtold Convert Character String to Double, Float, and Long Double" on page 391
- "strtod32() strtod64() strtod128() Convert Character String to Decimal Floating-Point" on page 394
- "<stdlib.h>" on page 17

atoi() — Convert Character String to Integer

Format

#include <stdlib.h>
int atoi(const char *string);

Language Level: ANSI

Threadsafe: Yes.

Locale Sensitive: The behavior of this function might be affected by the LC_CTYPE category of the current locale. For more information, see "Understanding CCSIDs and Locales" on page 524.

Description

The atoi() function converts a character string to an integer value. The input *string* is a sequence of characters that can be interpreted as a numeric value of the specified return type. The function stops reading the input string at the first character that it cannot recognize as part of a number. This character can be the null character that ends the string.

The atoi() function does not recognize decimal points or exponents. The string argument for this function has the form:



where *whitespace* consists of the same characters for which the isspace() function is true, such as spaces and tabs. The atoi() function ignores leading white-space characters. The value *digits* represents one or more decimal digits.

Return Value

The atoi() function returns an int value that is produced by interpreting the input characters as a number. The return value is 0 if the function cannot convert the input to a value of that type. The return value is undefined in the case of an overflow.

Example that uses atoi()

This example shows how to convert numbers that are stored as strings to numeric values.

Related Information

- "atof() Convert Character String to Float" on page 46
- "atol() atoll() Convert Character String to Long or Long Long Integer"
- "strtod() strtof() strtold Convert Character String to Double, Float, and Long Double" on page 391
- "strtod32() strtod64() strtod128() Convert Character String to Decimal Floating-Point" on page 394
- "strtol() strtoll() Convert Character String to Long and Long Long Integer" on page 399
- "<stdlib.h>" on page 17

atol() — atoll() — Convert Character String to Long or Long Long Integer

```
Format (atol())
#include <stdlib.h>
long int atol(const char *string);

Format (atoll())
#include <stdlib.h>
long long int atoll(const char *string);
```

Language Level: ANSI

Threadsafe: Yes.

Locale Sensitive: The behavior of these functions might be affected by the LC_CTYPE category of the current locale. For more information, see "Understanding CCSIDs and Locales" on page 524.

Description

The atol() function converts a character string to a long value. The atoll() function converts a character string to a long long value.

The input *string* is a sequence of characters that can be interpreted as a numeric value of the specified return type. The function stops reading the input string at the first character that it cannot recognize as part of a number. This character can be the null character that ends the string.

The atol() and atoll() functions do not recognize decimal points or exponents. The *string* argument for this function has the form:



where *whitespace* consists of the same characters for which the isspace() function is true, such as spaces and tabs. The atol() and atoll() functions ignore leading white-space characters. The value *digits* represents one or more decimal digits.

Return Value

The atol() and atoll() functions return a long or a long long value that is produced by interpreting the input characters as a number. The return value is 0L if the function cannot convert the input to a value of that type. The return value is undefined in case of overflow.

Example that uses atol()

This example shows how to convert numbers that are stored as strings to numeric values.

Related Information

- "atof() Convert Character String to Float" on page 46
- "atoi() Convert Character String to Integer" on page 48
- "strtod() strtof() strtold Convert Character String to Double, Float, and Long Double" on page 391
- "strtod32() strtod64() strtod128() Convert Character String to Decimal Floating-Point" on page 394
- "strtol() strtoll() Convert Character String to Long and Long Long Integer" on page 399
- "<stdlib.h>" on page 17

Bessel Functions

Format

```
#include <math.h>
double j0(double x);
double j1(double x);
```

```
double jn(int n, double x);
double y0(double x);
double y1(double x);
double yn(int n, double x);
```

Language Level: ILE C Extension

Threadsafe: Yes.

Description

Bessel functions solve certain types of differential equations. The j0(), j1(), and jn() functions are Bessel functions of the first kind for orders 0, 1, and n, respectively. The y0(), y1(), and yn() functions are Bessel functions of the second kind for orders 0, 1, and n, respectively.

The argument x must be positive. The argument n should be greater than or equal to zero. If n is less than zero, it will be a negative exponent.

Return Value

For j0(), j1(), v0(), or v1(), if the absolute value of v is too large, the function sets error to ERANGE, and returns 0. For v0(), v1(), or v1(), if v is negative, the function sets error to EDOM and returns the value -HUGE_VAL. For v0(), v1(), or v1(), if v causes overflow, the function sets error to ERANGE and returns the value -HUGE_VAL.

Example that uses Bessel Functions

This example computes y to be the order 0 Bessel function of the first kind for x. It also computes z to be the order 3 Bessel function of the second kind for x.

```
#include <math.h>
#include <stdio.h>
int main(void)
   double x, y, z;
   x = 4.27;
  y = j0(x);
                /* y = -0.3660 is the order 0 bessel */
                /* function of the first kind for x */
                /* z = -0.0875 is the order 3 bessel */
                /* function of the second kind for x */
   printf("y = %1f\n", y);
   printf("z = %1f\n", z);
/******* Output should be similar to: *********
y = -0.366022
z = -0.087482
```

Related Information

- "erf() erfc() Calculate Error Functions" on page 87
- "gamma() Gamma Function" on page 149
- "<math.h>" on page 8

bsearch() — Search Arrays

Format

```
#include <stdlib.h>
void *bsearch(const void *key, const void *base,
              size t num, size t size,
              int (*compare)(const void *key, const void *element));
```

Language Level: ANSI

Threadsafe: Yes.

Description

The bsearch() function performs a binary search of an array of num elements, each of size bytes. The array must be sorted in ascending order by the function pointed to by compare. The base is a pointer to the base of the array to search, and *key* is the value being sought.

The compare argument is a pointer to a function you must supply that compares two items and returns a value specifying their relationship. The first item in the argument list of the compare() function is the pointer to the value of the item that is being searched for. The second item in the argument list of the compare() function is a pointer to the array *element* being compared with the *key*. The compare() function must compare the key value with the array element and then return one of the following values:

Value	Meaning
Less than 0	key less than element
0	key identical to element
Greater than 0	key greater than element

Return Value

The bsearch() function returns a pointer to key in the array to which base points. If two keys are equal, the element that key will point to is unspecified. If the bsearch() function cannot find the key, it returns NULL.

Example that uses bsearch()

This example performs a binary search on the argy array of pointers to the program parameters and finds the position of the argument PATH. It first removes the program name from argy, and then sorts the array alphabetically before calling bsearch(). The compare1() and compare2() functions compare the values pointed to by *arg1* and *arg2* and return the result to the bsearch() function.

```
#include <stdlib.h>
#include <stdio.h>
#include <string.h>
int compare1(const void *, const void *);
int compare2(const void *, const void *);
main(int argc, char *argv[])
                        /* This program performs a binary
                        /* search on the argv array of pointers
  char **result;
  char *key = "PATH";
                        /* to the program parameters. It first */
                         /* removes the program name from argv
  int i;
                                                                  */
                         /* then sorts the array alphabetically
                         /* before calling bsearch.
  argv++;
 argc--:
  qsort((char *)argv, argc, sizeof(char *), compare1);
  result = (char**)bsearch(&key, (char *)argv, argc, sizeof(char *), compare2);
  if (result != NULL) {
```

```
printf("result =<%s>\n",*result);
 else printf("result is null\n");
        /*This function compares the values pointed to by arg1 */
        /*and arg2 and returns the result to qsort. arg1 and */
        /*arg2 are both pointers to elements of the argv array. */
int compare1(const void *arg1, const void *arg2)
   return (strcmp(*(char **)arg1, *(char **)arg2));
        /*This function compares the values pointed to by arg1 */
        /*and arg2 and returns the result to bsearch
        /*arg1 is a pointer to the key value, arg2 points to
        /*the element of argv that is being compared to the key */
int compare2(const void *arg1, const void *arg2)
   return (strcmp(*(char **)arg1, *(char **)arg2));
/****************** Output should be similar to: *********
result = <PATH>
******* When the input on the i5/0S command line is ******
CALL BSEARCH PARM(WHERE IS PATH IN THIS PHRASE'?')
```

Related Information

- "qsort() Sort Array" on page 244
- "<stdlib.h>" on page 17

btowc() — Convert Single Byte to Wide Character

Format

```
#include <stdio.h>
#include <wchar.h>
wint t btowc(int c);
```

Language Level: ANSI

Threadsafe: Yes.

Locale Sensitive: The behavior of this function might be affected by the LC_CTYPE category of the current locale. The behavior might also be affected by the LC_UNI_CTYPE category of the current locale if LOCALETYPE(*LOCALEUCS2) or LOCALETYPE(*LOCALEUTF) is specified on the compilation command. This function is not available when LOCALETYPE(*CLD) is specified on the compilation command. For more information, see "Understanding CCSIDs and Locales" on page 524.

Wide Character Function: See "Wide Characters" on page 527 for more information.

Description

The btowc() function converts the single byte value c to the wide-character representation of c. If c does not constitute a valid (1-byte) multibyte character in the initial shift state, the btowc() function returns WEOF.

Return Value

The btowc() function returns WEOF if c has the value EOF, or if (unsigned char) c does not constitute a valid (1-byte) multibyte character in the initial shift state. Otherwise, it returns the wide-character representation of that character.

If a conversion error occurs, errno might be set to ECONVERT.

Example that uses btowc()

```
This example scans various types of data.
```

```
#include <stdio.h>
#include <stdlib.h>
#include <wchar.h>
#include <local.h>
#define UPPER LIMIT
                  0xFF
int main(void)
  int wc;
  int ch;
  if (NULL == setlocale(LC ALL, "/QSYS.LIB/EN US.LOCALE")) {
     printf("Locale could not be loaded\n");
     exit(1);
  for (ch = 0; ch <= UPPER LIMIT; ++ch) {
     wc = btowc(ch);
     if (wc==WEOF)
       printf("%#04x is not a one-byte multibyte character\n", ch);
       printf("%#04x has wide character representation: %#06x\n", ch, wc);
  }
 wc = btowc(EOF);
  if (wc==WEOF) {
     printf("The character is EOF.\n", ch);
  } else {
     printf("EOF has wide character representation: %#06x\n", wc);
  return 0;
 If the locale is bound to SBCS, the output should be similar to:
     0000 has wide character representation: 000000
     0x01 has wide character representation: 0x0001
     Oxfe has wide character representation: 0x00fe
     Oxff has wide character representation: 0x00ff
     The character is EOF.
```

Related Information

- "mblen() Determine Length of a Multibyte Character" on page 196
- "mbtowc() Convert Multibyte Character to a Wide Character" on page 210
- "mbrtowc() Convert a Multibyte Character to a Wide Character (Restartable)" on page 200

- "mbsrtowcs() Convert a Multibyte String to a Wide Character String (Restartable)" on page 205
- "setlocale() Set Locale" on page 338
- "wcrtomb() Convert a Wide Character to a Multibyte Character (Restartable)" on page 445
- "wcsrtombs() Convert Wide Character String to Multibyte String (Restartable)" on page 472
- "<stdio.h>" on page 16
- "<wchar.h>" on page 18

_C_Get_Ssn_Handle() — Handle to C Session

Format

#include <stdio.h>
_SSN_HANDLE_T _C_Get_Ssn_Handle (void)

Language Level: ILE C Extension

Threadsafe: Yes.

Description

Returns a handle to the C session for use with Dynamic Screen Manager (DSM) APIs.

Return Value

The _C_Get_Ssn_Handle() function returns a handle to the C session. If an error occurs, _SSN_HANDLE_T is set to zero. See the APIs topic in the Information Center for more information about using the _C_Get_Ssn_Handle() function with DSM APIs.

calloc() — Reserve and Initialize Storage

Format

#include <stdlib.h>
void *calloc(size_t num, size_t size);

Language Level: ANSI

Threadsafe: Yes.

Description

The calloc() function reserves storage space for an array of *num* elements, each of length *size* bytes. The calloc() function then gives all the bits of each element an initial value of 0.

Return Value

The calloc() function returns a pointer to the reserved space. The storage space to which the return value points is suitably aligned for storage of any type of object. To get a pointer to a type, use a type cast on the return value. The return value is NULL if there is not enough storage, or if *num* or *size* is 0.

Notes:

1. All heap storage is associated with the activation group of the calling routine. As such, storage should be allocated and deallocated within the same activation group. You cannot allocate heap storage within one activation group and deallocate that storage from a different activation group. For more information about activation groups, see the *ILE Concepts* manual.

- 2. To use teraspace storage instead of single-level store storage without changing the C source code, specify the TERASPACE(*YES *TSIFC) parameter on the compiler command. This maps the calloc() library function to _C_TS_calloc(), its teraspace storage counterpart. The maximum amount of teraspace storage that can be allocated by each call to _C_TS_calloc() is 2GB 224, or 2147483424 bytes.
- For more information about teraspace storage, see the *ILE Concepts* manual.
- 3. If the Quick Pool memory manager has been enabled in the current activation group, then the storage is retrieved using Quick Pool memory manager. See"_C_Quickpool_Init() Initialize Quick Pool Memory Manager" on page 68 for more information.

Example that uses calloc()

This example prompts for the number of array entries required, and then reserves enough space in storage for the entries. If calloc() is successful, the example prints out each entry; otherwise, it prints out an error.

```
#include <stdio.h>
#include <stdlib.h>
int main(void)
 long * array;
                                          /* start of the array
  */
                                         /* index variable
 long * index;
 int
                                          /* index variable
        i;
  */
                                          /* number of entries of the array
 int num;
 printf( "Enter the size of the array\n" );
 scanf( "%i", &num);
                                           /* allocate num entries */
  if ( (index = array = (long *) calloc( num, sizeof( long ))) != NULL )
   for ( i = 0; i < num; ++i )
                                           /* put values in arr
      *index++ = i;
                                           /* using pointer no
   for ( i = 0; i < num; ++i )
                                          /* print the array out */
     printf( "array[%i ] = %i\n", i, array[i] );
 else
  { /* out of storage */
   perror( "Out of storage" );
   abort();
/************ Output should be similar to: ************
Enter the size of the array
array[0] = 0
array[1] = 1
array[2] = 2
*/
```

Related Information

- "_C_Quickpool_Debug() Modify Quick Pool Memory Manager Characteristics" on page 66
- "_C_Quickpool_Init() Initialize Quick Pool Memory Manager" on page 68
- "_C_Quickpool_Report() Generate Quick Pool Memory Manager Report" on page 70

- "Heap Memory" on page 536
 - "free() Release Storage Blocks" on page 128
 - "malloc() Reserve Storage Block" on page 194
 - "realloc() Change Reserved Storage Block Size" on page 263
 - "<stdlib.h>" on page 17

catclose() — Close Message Catalog

Format

#include <nl_types.h>
int catclose (nl catd catd);

Language Level: XPG4

Threadsafe: Yes.

Locale Sensitive: This function is not available when LOCALETYPE(*CLD) is specified on the compilation command.

Integrated File System Interface: This function is not available when SYSIFCOPT(*NOIFSIO) is specified on the compilation command.

Description

The catclose() function closes the previously opened message catalog that is identified by catd.

Return Value

If the close is performed successfully, 0 is returned. Otherwise, -1 is returned indicating failure, which might happen if *catd* is not a valid message catalog descriptor.

The value of errno can be set to:

EBADF

The catalog descriptor is not valid.

EINTR

The function was interrupted by a signal.

Example that uses catclose()

```
#include <stdio.h>
#include <nl_types.h>
#include <locale.h>

/* Name of the message catalog is "/qsys.lib/mylib.lib/msgs.usrspc" */
int main(void) {
    nl_catd msg_file;
    char * my_msg;
    char * my_locale;

    setlocale(LC_ALL, NULL);
    msg_file = catopen("/qsys.lib/mylib.lib/msgs.usrspc", 0);

    if (msg_file != CATD_ERR) {
        my_msg = catgets(msg_file, 1, 2, "oops");
        printf("%s\n", my_msg);
        catclose(msg_file);
    }
}
```

- "catopen() Open Message Catalog" on page 59
- "catgets() Retrieve a Message from a Message Catalog"

catgets() — Retrieve a Message from a Message Catalog

Format

```
#include <nl_types.h>
char *catgets(nl_catd catd, int set_id, int msg_id, char *s);
```

Language Level: XPG4

Threadsafe: Yes.

Locale Sensitive: The behavior of this function might be affected by the LC_CTYPE category of the current locale. This function is not available when LOCALETYPE(*CLD) is specified on the compilation command. For more information, see "Understanding CCSIDs and Locales" on page 524.

Integrated File System Interface: This function is not available when SYSIFCOPT(*NOIFSIO) is specified on the compilation command.

Description

The catgets() function retrieves message *msg_id*, in set *set_id* from the message catalog that is identified by *catd. catd* is a message catalog descriptor that is returned by a previous call to catopen(). The *s* argument points to a default message which will be returned by catgets() if the identified message cannot be retrieved.

Return Value

If the message is retrieved successfully, then catgets() returns a pointer to the message string that is contained in the message catalog. The CCSID of the retrieved message is determined by the flags specified in the *oflag* parameter on the previous call to the catopen() function, when the message catalog file was opened.

- If the NL_CAT_JOB_MODE flag was specified, then the retrieved message is in the CCSID of the job.
- If the NL_CAT_CTYPE_MODE flag was specified, then the retrieved message is in the CCSID of the LC_CTYPE category of the current locale.
- If neither flag was specified, the CCSID of the retrieved message matches the CCSID of the message catalog file.

If the message is retrieved unsuccessfully, then a pointer to the default string s is returned.

The value of errno can be set to the following:

EBADF

The catalog descriptor is not valid.

ECONVERT

A conversion error occurred.

EINTR

The function was interrupted by a signal.

Example that uses catgets()

```
#include <stdio.h>
#include <nl_types.h>
#include <locale.h>

/* Name of the message catalog is "/qsys.lib/mylib.lib/msgs.usrspc" */
int main(void) {
    nl_catd msg_file;
    char * my_msg;
    char * my_locale;

    setlocale(LC_ALL, NULL);
    msg_file = catopen("/qsys.lib/mylib.lib/msgs.usrspc", 0);

    if (msg_file != CATD_ERR) {
        my_msg = catgets(msg_file, 1, 2, "oops");
        printf("%s\n", my_msg);
        catclose(msg_file);
    }
}
```

Related Information

- "catclose() Close Message Catalog" on page 57
- "catopen() Open Message Catalog"

catopen() — Open Message Catalog

Format

```
#include <nl_types.h>
nl_catd catopen(const char *name, int oflag);
```

Language Level: XPG4

Threadsafe: Yes.

Locale Sensitive: The behavior of this function might be affected by the LC_MESSAGES category of the current locale. This function is not available when LOCALETYPE(*CLD) is specified on the compilation command. For more information, see "Understanding CCSIDs and Locales" on page 524.

Integrated File System Interface: This function is not available when SYSIFCOPT(*NOIFSIO) is specified on the compilation command.

Description

The catopen() function opens a message catalog, which must be done before a message can be retrieved. The NLSPATH environment variable and the LC_MESSAGES category are used to find the specified message catalog if no slash (/) characters are found in the name. If the name contains one or more slash (/) characters, then the name is interpreted as a path name of the catalog to open.

If there is no NLSPATH environment variable, or if a message catalog cannot be found in the path specified by NLSPATH, then a default path is used. The default path might be affected by the setting of the LANG environment variable; if the NL CAT LOCALE flag is set in the oflag parameter or if the LANG environment variable is not set, the default path might be affected by the LC_MESSAGES locale category.

Three values can be specified for the oflag parameter: NL_CAT_LOCALE, NL_CAT_JOB_MODE, and NL CAT CTYPE MODE. NL CAT JOB MODE and NL CAT CTYPE MODE are mutually exclusive. If the NL CAT JOB MODE and NL CAT CTYPE MODE flags are both set in the oflag parameter, the catopen() function will fail with a return value of CATD_ERR.

If you want the catalog messages to be converted to the job CCSID before they are returned by the catgets () function, set the parameter to NL_CAT_JOB_MODE. If you want the catalog messages to be converted to the LC CTYPE CCSID before they are returned by catgets(), set the parameter to NL_CAT_CTYPE_MODE. If you do not set the parameter to NL_CAT_JOB_MODE or NL_CAT_CTYPE_MODE, the messages are returned without conversion and are in the CCSID of the message file.

The message catalog descriptor will remain valid until it is closed by a call to catclose(). If the LC_MESSAGES locale category is changed, it might invalidate existing open message catalogs.

Note: The name of the message catalog must be a valid integrated file system file name.

Return Value

If the message catalog is opened successfully, then a valid catalog descriptor is returned. If catopen() is unsuccessful, then it returns CATD_ERR ((nl_catd)-1).

The catopen() function might fail under the following conditions, and the value of errno can be set to:

EACCES

Insufficient authority to read the message catalog specified, or to search the component of the path prefix of the message catalog specified.

ECONVERT

A conversion error occurred.

EMFILE

NL_MAXOPEN message catalogs are currently open.

ENAMETOOLONG

The length of the path name of the message catalog exceeds PATH_MAX, or a path name component is longer than NAME_MAX.

ENFILE

Too many files are currently open in the system.

ENOENT

The message catalog does not exist, or the name argument points to an empty string.

Example that uses catopen()

```
#include <stdio.h>
#include <nl_types.h>
#include <locale.h>

/* Name of the message catalog is "/qsys.lib/mylib.lib/msgs.usrspc" */
int main(void) {
    nl_catd msg_file;
    char * my_msg;
    char * my_locale;

    setlocale(LC_ALL, NULL);
    msg_file = catopen("/qsys.lib/mylib.lib/msgs.usrspc", 0);

    if (msg_file != CATD_ERR) {
        my_msg = catgets(msg_file, 1, 2, "oops");
        printf("%s\n", my_msg);
        catclose(msg_file);
    }
}
```

Related Information

- "catclose() Close Message Catalog" on page 57
- "catgets() Retrieve a Message from a Message Catalog" on page 58

ceil() — Find Integer >= Argument

Format

```
#include <math.h>
double ceil(double x);
```

Language Level: ANSI

Threadsafe: Yes.

Description

The ceil() function computes the smallest integer that is greater than or equal to x.

Return Value

The ceil() function returns the integer as a double value.

Example that uses ceil()

This example sets y to the smallest integer greater than 1.05, and then to the smallest integer greater than -1.05. The results are 2.0 and -1.0, respectively.

```
#include <math.h>
#include <stdio.h>
int main(void)
  double y, z;
  y = ceil(1.05);
                    /* y = 2.0 */
  z = ceil(-1.05);
                     /* z = -1.0 */
  printf("y = %.2f; z = %.2f\n", y, z);
/******* Output should be similar to: ***********
y = 2.00; z = -1.00
```

- "floor() —Find Integer <=Argument" on page 107
- "fmod() Calculate Floating-Point Remainder" on page 108
- "<math.h>" on page 8

clearerr() — Reset Error Indicators

Format

```
#include <stdio.h>
void clearerr (FILE *stream);
```

Language Level: ANSI

Threadsafe: Yes.

Description

The clearerr() function resets the error indicator and end-of-file indicator for the specified stream. Once set, the indicators for a specified stream remain set until your program calls the clearerr() function or the rewind() function. The fseek() function also clears the end-of-file indicator. The ILE C/C++ runtime environment does not automatically clear error or end of file indicators.

Return Value

There is no return value.

The value of errno can be set to:

Value Meaning

EBADF

The file pointer or descriptor is not valid.

ENOTOPEN

The file is not open.

ESTDIN

stdin cannot be opened.

EIOERROR

A non-recoverable I/O error occurred.

EIORECERR

A recoverable I/O error occurred.

Example that uses clearerr()

This example reads a data stream, and then checks that a read error has not occurred.

Related Information

- "feof() Test End-of-File Indicator" on page 95
- "ferror() Test for Read/Write Errors" on page 95
- "fseek() fseeko() Reposition File Position" on page 133
- "perror() Print Error Message" on page 226
- "rewind() Adjust Current File Position" on page 275
- "strerror() Set Pointer to Runtime Error Message" on page 366
- "<stdio.h>" on page 16

clock() — Determine Processor Time

Format

#include <time.h>
clock_t clock(void);

Language Level: ANSI

Threadsafe: Yes.

Description

The clock() function returns an approximation of the processor time used by the program since the beginning of an implementation-defined time-period that is related to the process invocation. To obtain the time in seconds, divide the value that is returned by clock() by the value of the macro CLOCKS_PER_SEC.

Return Value

If the value of the processor time is not available or cannot be represented, the clock() function returns the value (clock_t)-1.

To measure the time spent in a program, call clock() at the start of the program, and subtract its return value from the value returned by subsequent calls to clock(). On other platforms, you can not always rely on the clock() function because calls to the system() function might reset the clock.

Example that uses clock()

This example prints the time that has elapsed since the program was called.

```
#include <time.h>
#include <stdio.h>
double time1, timedif;
                    /* use doubles to show small values */
int main(void)
   int i;
   /* running the FOR loop 10000 times */
   for (i=0; i<10000; i++);
   /* call clock a second time */
   timedif = ( ((double) clock()) / CLOCKS PER SEC) - time1;
   printf("The elapsed time is %lf seconds\n", timedif);
```

Related Information

- "difftime() Compute Time Difference" on page 82
- "difftime64() Compute Time Difference" on page 84
- "time() Determine Current Time" on page 410
- "time64() Determine Current Time" on page 411
- "<time.h>" on page 18

cos() — Calculate Cosine

Format

```
#include <math.h>
double cos(double x);
```

Language Level: ANSI

Threadsafe: Yes.

Description

The cos() function calculates the cosine of x. The value x is expressed in radians. If x is too large, a partial loss of significance in the result might occur.

Return Value

The cos() function returns the cosine of *x*. The value of errno can be set to either EDOM or ERANGE.

Example that uses cos()

This example calculates y to be the cosine of x.

- "acos() Calculate Arccosine" on page 38
- "cosh() Calculate Hyperbolic Cosine"
- "sin() Calculate Sine" on page 347
- "sinh() Calculate Hyperbolic Sine" on page 348
- "tan() Calculate Tangent" on page 408
- "tanh() Calculate Hyperbolic Tangent" on page 409
- "<math.h>" on page 8

cosh() — Calculate Hyperbolic Cosine

Format

#include <math.h>
double cosh(double x);

Language Level: ANSI

Threadsafe: Yes.

Description

The cosh() function calculates the hyperbolic cosine of x. The value x is expressed in radians.

Return Value

The cosh() function returns the hyperbolic cosine of x. If the result is too large, cosh() returns the value HUGE_VAL and sets errno to ERANGE.

Example that uses cosh()

This example calculates y to be the hyperbolic cosine of x.

- "acos() Calculate Arccosine" on page 38
- "cos() Calculate Cosine" on page 64
- "sin() Calculate Sine" on page 347
- "sinh() Calculate Hyperbolic Sine" on page 348
- "tan() Calculate Tangent" on page 408
- "tanh() Calculate Hyperbolic Tangent" on page 409
- "<math.h>" on page 8

_C_Quickpool_Debug() — Modify Quick Pool Memory Manager Characteristics

Format

```
#include <stdlib.h>
_C_Quickpool_Debug_T _C_Quickpool_Debug(_C_Quickpool_Debug_T *newval);
```

Language Level: Extended

Threadsafe: Yes.

Description

The _C_Quickpool_Debug() function modifies Quick Pool memory manager characteristics. Environment variables can also be used to configure this support (reference section "Environment Variables" on page 547).

The parameters for C Quickpool Debug() are as follows:

newval

A pointer to a C Quickpool Debug T structure. The structure contains the following fields:

flags An unsigned integer value that indicates the characteristics to be modified. The flags field can contain the following values (which can be used in any combination):

```
_C_INIT_MALLOC
```

Initializes all allocated storage to a specified value.

_C_INIT_FREE

Initializes all freed storage to a specified value.

_C_COLLECT_STATS

Collects statistics on the Quick Pool memory manager for use with the _C_Quickpool_Report() function.

malloc_val

A 1-byte unsigned character value that is used to initialize each byte of allocated memory. This field is in use only when the _C_INIT_MALLOC flag is specified.

free_val

A 1-byte unsigned character value that is used to initialize each byte of freed memory. This field is in use only when the <code>_C_INIT_FREE</code> flag is specified.

If the value of *newval* is NULL, a structure containing the current Quick Pool memory manager characteristics is returned and none of the Quick Pool memory manager characteristics are modified.

Return Value

Ι

Ι

Ι

The return value is a structure that contains the _C_Quickpool_Debug() values before the changes requested by the current function call are made. This value can be used on a later call to restore the _C_Quickpool_Debug() values to a prior state.

Example that uses C Quickpool Debug()

The following example uses _C_Quickpool_Debug() with the _C_INIT_MALLOC and _C_INIT_FREE flags to initialize memory on the malloc and free functions.

```
#include <stdlib.h>
  #include <stdio.h>
  int main(void) {
    char *p;
    char *mtest = "AAAAAAAAA";
    char *ftest = "BBBBBBBBBB";
    unsigned int cell_sizes[2] = { 16, 64 };
unsigned int cells_per_extent[2] = { 16, 16 };
_C_Quickpool_Debug_T dbgVals = { _C_INIT_MALLOC | _C_INIT_FREE, 'A', 'B' };
    if (_C_Quickpool_Init(2, cell_sizes, cells_per_extent)) {
      printf("Error initializing Quick Pool memory manager.\n");
      return -1;
    C Quickpool Debug(&dbgVals);
    if ((p = malloc(10)) == NULL) {
      printf("Error during malloc.\n");
      return -2;
    if (memcmp(p, mtest, 10)) {
      printf("malloc test failed\n");
    free(p);
    if (memcmp(p, ftest, 10)) {
      printf("free test failed\n");
    printf("Test successful!\n");
    return 0;
1
Т
  Test successful!
```

Related Information

- "_C_Quickpool_Init() Initialize Quick Pool Memory Manager"
- "_C_Quickpool_Report() Generate Quick Pool Memory Manager Report" on page 70
- "<stdlib.h>" on page 17
- "Heap Memory" on page 536

_C_Quickpool_Init() — Initialize Quick Pool Memory Manager

Format

#include <stdlib.h>
int C Quickpool Init(unsigned int numpools, unsigned int *cell sizes, unsigned int *num cells);

Language Level: Extended

Threadsafe: Yes.

Description

- When the _C_Quickpool_Init() function is called, all subsequent calls to memory manager functions
- I (malloc, calloc, realloc, and free) in the same activation group use the Quick Pool memory manager.
- 1 This memory manager provides improved performance for some applications.
- The Quick Pool memory manager breaks memory up into a series of pools. Each pool is broken up into a
- I number of cells with identical sizes. The number of pools, the size of cells in each pool, and the number
- of cells in each pool extent is set using the _C_Quickpool_Init() function. Environment variables can also
- be used to configure this support (reference section "Environment Variables" on page 547).
- I Suppose that a user wants to define four pools, each of which contains 64 cells. The first pool will have
- I cells which are 16 bytes in size; the second pool will have cells which are 256 bytes in size; the third pool
- will have cells which are 1024 bytes in size; and the fourth pool will have cells which are 2048 bytes in
- I size. When a request for storage is made, the memory manager assigns the request to a pool first. The
- I memory manager compares the size of storage in the request with the size of the cells in a given pool.
- In this example, the first pool satisfies requests between 1 and 16 bytes in size; the second pool satisfies
- I requests between 17 and 256 bytes in size; the third pool satisfies requests between 257 and 1024 bytes in
- I size, and the fourth pool satisfies requests between 1025 and 2048 bytes in size. Any requests larger than
- I the largest cell size are allocated through the default memory manager.

After the pool has been assigned, the free queue for the pool is examined. Each pool has a free queue that contains cells that have been freed and have not yet been reallocated. If there is a cell on the free queue, the cell is removed from the free queue and returned; otherwise, the cell is retrieved from the current extent for the pool. An extent is a collection of cells that are allocated as one block. Initially, a pool has no extents.

- When the first request comes in for a pool, an extent is allocated for the pool and the request is satisfied
- I from that extent. Later requests for the pool are also satisfied by that extent until the extent is exhausted.
- When an extent is exhausted, a new extent is allocated for the pool. If a new extent cannot be allocated, it
- assumes that a memory problem exists. An attempt will be made to allocate the storage using the default
- I memory manager. If the attempt is not successful, the NULL value is returned.

numpools

The number of pools to use for the Quick Pool memory manager. This parameter can have a value between 1 and 64.

cell_sizes

An array of unsigned integer values. The number of entries in the array is equal to the number specified on the numpools parameter. Each entry specifies the number of bytes in a cell for a

given pool. These values must be multiples of 16 bytes. If a value is specified that is not a multiple of 16 bytes, the cell size is rounded up to the next larger multiple of 16 bytes. The minimum valid value is 16 bytes and the maximum valid value is 4096 bytes.

num_cells

Ι

An array of unsigned integer values. The number of entries in the array is equal to the number specified on the numpools parameter. Each entry specifies the number of cells in a single extent for the corresponding pool. Each value can be any non-negative number, but the total size of each extent may be limited due to architecture constraints. A value of zero indicates that the implementation should choose a large value.

Return Value

The follow list shows the return values for the _C_Quickpool_Init() function:

- 0 Success
- 1 -1 An alternate memory manager has already been enabled for this activation group.
 - **-2** Error allocating storage for control structures.
 - -3 An invalid number of pools was specified.
 - -4 _C_Quickpool_Init() was called from an invalid activation group.
 - -5 An unexpected exception occurred when _C_Quickpool_Init() was running.

Example that uses _C_Quickpool_Init()

The following example uses C Quickpool Init() to enable Quick Pool memory allocation.

```
#include <stdlib.h>
  #include <stdio.h>
  int main(void) {
   char *p;
   unsigned int cell_sizes[2]
                           = { 16, 64 };
   unsigned int cells_per_extent[2] = { 16, 16 };
   if ( C Quickpool Init(2, cell sizes, cells per extent) {
     printf("Error initializing Quick Pool memory manager.\n");
     return -1;
   if ((p = malloc(10)) == NULL) {
     printf("Error during malloc.\n");
     return -2;
   free(p);
   printf("Test successful!\n");
   return 0;
}
  1
  Test successful!
```

Related Information

"_C_Quickpool_Debug() — Modify Quick Pool Memory Manager Characteristics" on page 66

- "_C_Quickpool_Report() Generate Quick Pool Memory Manager Report"
- "<stdlib.h>" on page 17
- "Heap Memory" on page 536

_C_Quickpool_Report() — Generate Quick Pool Memory Manager

Report

Format

#include <stdlib.h> void C Quickpool Report(void);

Language Level: Extended

Threadsafe: Yes.

Description

- The C Quickpool Report () function generates a spooled file that contains a snapshot of the memory
- I used by the Quick Pool memory manager in the current activation group. If the Quick Pool memory
- manager has not been enabled for the current activation group or if statistics collection has not been
- enabled, the report will be a message that indicates no data is collected.
- If the Quick Pool memory manager has been enabled and statistics collection has been enabled, the report
- I that is generated indicates the number of allocation attempts for each 16 bytes of memory during the
- I time that statistics collection was enabled. In addition, the report indicates the maximum number of
- I outstanding allocations (peak allocations) that is reached for each pool. If no storage requests are made
- I for a given range of memory, that range of memory will not be included in the report. No output is
- generated for allocations larger than the maximum cell size (4096 bytes).

Return Value

There is no return value for the function.

Example that uses _C_Quickpool_Report()

The following example uses _C_Quickpool_Init() to enable Quick Pool memory manager. It uses the _C_COLLECT_STATS flag to collect information. The collected information is printed using

C Quickpool Report().

```
| #include <stdlib.h>
  #include <stdio.h>
  int main(void) {
    char *p;
    int i;
    unsigned int cell sizes[2]
                               = { 16, 64 };
    unsigned int cells per extent[2] = \{16, 16\};
    C Quickpool Debug T dbgVals = { C COLLECT STATS, 'A', 'B' };
    if (_C_Quickpool_Init(2, cell_sizes, cells_per_extent) {
      printf("Error initializing Quick Pool memory manager.\n");
      return -1;
    C Quickpool Debug(&dbgVals);
    for (i = 1; i <= 64; i++) {
     p = malloc(i);
      free(p);
    p = malloc(128);
    free(p);
    C Quickpool Report();
    return 0;
| }
/**********Spooled File Output should be similar to:*******
| Pool 1 (16 bytes, 1 peak allocations):
| 1-16 bytes: 16 allocations
  Pool 2 (64 bytes, 1 peak allocations):
  17-32 bytes: 16 allocations
| 33-48 bytes: 16 allocations
| 49-64 bytes: 16 allocations
I Remaining allocations smaller than the largest cell size (4096 bytes):
| 113-128 bytes: 1 allocations
```

- "_C_Quickpool_Debug() Modify Quick Pool Memory Manager Characteristics" on page 66
- "_C_Quickpool_Init() Initialize Quick Pool Memory Manager" on page 68
- "<stdlib.h>" on page 17
- "Heap Memory" on page 536

ctime() — Convert Time to Character String

Format

```
#include <time.h>
char *ctime(const time t *time);
```

Language Level: ANSI

Threadsafe: No. Use ctime r() instead.

Locale Sensitive: The behavior of this function might be affected by the LC_TOD category of the current locale. For more information, see "Understanding CCSIDs and Locales" on page 524.

Description

The ctime() function converts the time value pointed to by *time* to local time in the form of a character string. A time value is usually obtained by a call to the time() function.

The string result that is produced by ctime() contains exactly 26 characters and has the format:

```
"%.3s %.3s%3d %.2d:%.2d:%.2d %d\n"
```

For example:

```
Mon Jul 16 02:03:55 1987\n\0
```

The ctime() function uses a 24-hour clock format. The days are abbreviated to: Sun, Mon, Tue, Wed, Thu, Fri, and Sat. The months are abbreviated to: Jan, Feb, Mar, Apr, May, Jun, Jul, Aug, Sep, Oct, Nov, and Dec. All fields have a constant width. Dates with only one digit are preceded with a zero. The new-line character (\n) and the null character (\0) occupy the last two positions of the string.

Return Value

The ctime() function returns a pointer to the character string result. If the function is unsuccessful, it returns NULL. A call to the ctime() function is equivalent to:

```
asctime(localtime(&anytime))
```

Note: The asctime() and ctime() functions, and other time functions can use a common, statically allocated buffer to hold the return string. Each call to one of these functions might destroy the result of the previous call. The asctime r(), ctime r(), gmtime r(), and localtime r() functions do not use a common, statically allocated buffer to hold the return string. These functions can be used in place of asctime(), ctime(), gmtime(), and localtime() if reentrancy is desired.

Example that uses ctime()

This example polls the system clock using time(). It then prints a message giving the current date and time.

```
#include <time.h>
#include <stdio.h>
int main(void)
  time t ltime;
   time(&ltime);
  printf("the time is %s", ctime(&ltime));
}
```

Related Information

- "asctime() Convert Time to Character String" on page 39
- "asctime_r() Convert Time to Character String (Restartable)" on page 41
- "ctime_r() Convert Time to Character String (Restartable)" on page 74
- "ctime64() Convert Time to Character String" on page 73
- "ctime64_r() Convert Time to Character String (Restartable)" on page 76
- "gmtime() Convert Time" on page 160
- "gmtime64() Convert Time" on page 162
- "gmtime64_r() Convert Time (Restartable)" on page 166
- "gmtime_r() Convert Time (Restartable)" on page 164
- "localtime() Convert Time" on page 184
- "localtime64() Convert Time" on page 186
- "localtime64_r() Convert Time (Restartable)" on page 188
- "localtime_r() Convert Time (Restartable)" on page 187
- "mktime() Convert Local Time" on page 217

- "mktime64() Convert Local Time" on page 219
- "setlocale() Set Locale" on page 338
- "strftime() Convert Date/Time to String" on page 369
- "time() Determine Current Time" on page 410
- "time64() Determine Current Time" on page 411
- "printf() Print Formatted Characters" on page 228
- "<time.h>" on page 18

ctime64() — Convert Time to Character String

Format

```
#include <time.h>
char *ctime64(const time64 t *time);
```

Language Level: ILE C Extension

Threadsafe: No. Use ctime64_r() instead.

Locale Sensitive: The behavior of this function might be affected by the LC_TOD category of the current locale. For more information, see "Understanding CCSIDs and Locales" on page 524.

Description

The ctime64() function converts the time value pointed to by *time* to local time in the form of a character string. A time value is usually obtained by a call to the time64() function.

The string result that is produced by the ctime64() function contains exactly 26 characters and has the format:

```
"%.3s %.3s%3d %.2d:%.2d:%.2d %d\n"
```

For example:

```
Mon Jul 16 02:03:55 1987\n\0
```

The ctime64() function uses a 24-hour clock format. The month and day abbreviations used are retrieved from the locale. All fields have a constant width. Dates with only 1 digit are preceded with a zero. The new-line character (\n) and the null character (\0) occupy the last two positions of the string.

Return Value

The ctime64() function returns a pointer to the character string result. If the function is unsuccessful, it returns NULL. A call to the ctime64() function is equivalent to:

```
asctime(localtime64(&anytime))
```

Note: The asctime() and ctime64() functions, and other time functions can use a common, statically allocated buffer to hold the return string. Each call to one of these functions might destroy the result of the previous call. The asctime_r(), ctime64_r(), gmtime64_r(), and localtime64_r() functions do not use a common, statically allocated buffer to hold the return string. These functions can be used in place of asctime(), ctime64(), gmtime64(), and localtime64(), if reentrancy is desired.

Example that uses ctime64()

This example polls the system clock using time64(). It then prints a message that gives the current date and time.

```
#include <time.h>
#include <stdio.h>

int main(void)
{
   time64_t ltime;
   time64(&ltime);
   printf("the time is %s", ctime64(&ltime));
}
```

Related Information

- "asctime() Convert Time to Character String" on page 39
- "asctime_r() Convert Time to Character String (Restartable)" on page 41
- "ctime() Convert Time to Character String" on page 71
- "ctime64() Convert Time to Character String" on page 73
- "ctime64_r() Convert Time to Character String (Restartable)" on page 76
- "gmtime() Convert Time" on page 160
- "gmtime64() Convert Time" on page 162
- "gmtime64_r() Convert Time (Restartable)" on page 166
- "gmtime_r() Convert Time (Restartable)" on page 164
- "localtime() Convert Time" on page 184
- "localtime64() Convert Time" on page 186
- "localtime64_r() Convert Time (Restartable)" on page 188
- "localtime_r() Convert Time (Restartable)" on page 187
- "mktime() Convert Local Time" on page 217
- "mktime64() Convert Local Time" on page 219
- "setlocale() Set Locale" on page 338
- "strftime() Convert Date/Time to String" on page 369
- "time() Determine Current Time" on page 410
- "time64() Determine Current Time" on page 411
- "printf() Print Formatted Characters" on page 228
- "<time.h>" on page 18

ctime_r() — Convert Time to Character String (Restartable)

Format

```
#include <time.h>
char *ctime_r(const time_t *time, char *buf);
```

Language Level: XPG4

Threadsafe: Yes.

Locale Sensitive: The behavior of this function might be affected by the LC_TOD category of the current locale. For more information, see "Understanding CCSIDs and Locales" on page 524.

Description

This function is the restartable version of the ctime() function.

The ctime_r() function converts the time value pointed to by *time* to local time in the form of a character string. A time value is usually obtained by a call to the time() function.

The string result that is produced by the ctime_r() function contains exactly 26 characters and has the format:

```
"%.3s %.3s%3d %.2d:%.2d:%.2d %d\n"
```

For example:

```
Mon Jul 16 02:03:55 1987\n\0
```

The ctime_r() function uses a 24-hour clock format. The days are abbreviated to: Sun, Mon, Tue, Wed, Thu, Fri, and Sat. The months are abbreviated to: Jan, Feb, Mar, Apr, May, Jun, Jul, Aug, Sep, Oct, Nov, and Dec. All fields have a constant width. Dates with only one digit are preceded with a zero. The new-line character (\n) and the null character (\0) occupy the last two positions of the string.

Return Value

The ctime_r() function returns a pointer to the character string result. If the function is unsuccessful, it returns NULL. A call to ctime_r() is equivalent to:

```
asctime_r(localtime_r(&anytime, buf2), buf)
```

where buf is a pointer to char.

Example that uses ctime r()

This example polls the system clock using ctime_r(). It then prints a message giving the current date and time.

```
#include <time.h>
#include <stdio.h>

int main(void)
{
    time_t ltime;
    char buf[50];

    time(&ltime);
    printf("the time is %s", ctime_r(&ltime, buf));
}
```

Related Information

- "asctime() Convert Time to Character String" on page 39
- "asctime_r() Convert Time to Character String (Restartable)" on page 41
- "ctime() Convert Time to Character String" on page 71
- "ctime64() Convert Time to Character String" on page 73
- "ctime64_r() Convert Time to Character String (Restartable)" on page 76
- "gmtime() Convert Time" on page 160
- "gmtime64() Convert Time" on page 162
- "gmtime64_r() Convert Time (Restartable)" on page 166
- "gmtime_r() Convert Time (Restartable)" on page 164
- "localtime() Convert Time" on page 184
- "localtime64() Convert Time" on page 186

- "localtime64_r() Convert Time (Restartable)" on page 188
- "localtime_r() Convert Time (Restartable)" on page 187
- "mktime() Convert Local Time" on page 217
- "mktime64() Convert Local Time" on page 219
- "strftime() Convert Date/Time to String" on page 369
- "time() Determine Current Time" on page 410
- "time64() Determine Current Time" on page 411
- "<time.h>" on page 18

ctime64_r() — Convert Time to Character String (Restartable)

Format

```
#include <time.h>
char *ctime64 r(const time64 t *time, char *buf);
```

Language Level: ILE C Extension

Threadsafe: Yes.

Locale Sensitive: The behavior of this function might be affected by the LC_TOD category of the current locale. For more information, see "Understanding CCSIDs and Locales" on page 524.

Description

This function is the restartable version of the ctime64() function.

The ctime64() function converts the time value pointed to by time to local time in the form of a character string. A *time* value is usually obtained by a call to the time64() function.

The string result that is produced by the ctime64 r() function contains exactly 26 characters and has the format:

```
"%.3s %.3s%3d %.2d:%.2d:%.2d %d\n"
```

For example:

```
Mon Jul 16 02:03:55 1987\n\0
```

The ctime64 r() function uses a 24-hour clock format. The month and day abbreviation used are retrieved from the locale. All fields have a constant width. Dates with only 1 digit are preceded with a zero. The new-line character (\n) and the null character (\0) occupy the last two positions of the string.

Return Value

The ctime64 r() function returns a pointer to the character string result. If the function is unsuccessful, it returns NULL. A call to the ctime64 r() function is equivalent to:

```
asctime r(localtime64 r(&anytime, buf2), buf)
```

Example that uses ctime64_r()

This example polls the system clock using time64(). It then prints a message, giving the current date and time.

```
#include <time.h>
#include <stdio.h>

int main(void)
{
    time64_t ltime;
    char buf[50];

    time64(&ltime);
    printf("the time is %s", ctime64_r(&ltime, buf));
}
```

- "asctime() Convert Time to Character String" on page 39
- "asctime_r() Convert Time to Character String (Restartable)" on page 41
- "ctime() Convert Time to Character String" on page 71
- "ctime64() Convert Time to Character String" on page 73
- "ctime_r() Convert Time to Character String (Restartable)" on page 74
- "gmtime() Convert Time" on page 160
- "gmtime64() Convert Time" on page 162
- "gmtime64_r() Convert Time (Restartable)" on page 166
- "gmtime_r() Convert Time (Restartable)" on page 164
- "localtime() Convert Time" on page 184
- "localtime64() Convert Time" on page 186
- "localtime64_r() Convert Time (Restartable)" on page 188
- "localtime_r() Convert Time (Restartable)" on page 187
- "mktime() Convert Local Time" on page 217
- "mktime64() Convert Local Time" on page 219
- "strftime() Convert Date/Time to String" on page 369
- "time() Determine Current Time" on page 410
- "time64() Determine Current Time" on page 411
- "<time.h>" on page 18

_C_TS_malloc_debug() — Determine amount of teraspace memory used (with optional dumps and verification)

Format

Language Level: Extended

Threadsafe: Yes.

Description

The _C_TS_malloc_debug() function determines the amount of teraspace memory used and returns the information within the given output_record structure. If the given dump_level parameter is greater than 0, it also dumps the internal memory structures used to stdout. If the given verify_level parameter is greater than 0, it also performs verification checks for the internal memory structures. If a verification fails, a message is generated to stdout indicating the failure. If both the dump_level and verify_level parameters are 0, this function provides the same behavior as the C TS malloc info function.

The following macros are defined within the <mallocinfo.h> include file to be specified for the dump_level parameter:

_C_NO_DUMPS	No information is dumped
_C_DUMP_TOTALS	Overall totals and totals for each chunk are printed
_C_DUMP_CHUNKS	Additional information about each chunk is printed
_C_DUMP_NODES	Additional information for all nodes within each chunk is printed
_C_DUMP_TREE	Additional information for the cartesian tree used to track free nodes is printed
_C_DUMP_ALL	All available information is printed

The following macros are defined within the <mallocinfo.h> include file to be specified for the verify_level parameter:

_C_NO_CHECKS	No verification checks are performed
_C_CHECK_TOTALS	Totals are verified for correctness
_C_CHECK_CHUNKS	Additional verifications are performed for each chunk
_C_CHECK_NODES	Additional verifications are performed for all nodes within each chunk
_C_CHECK_TREE	Additional verifications are performed for the cartesian tree used to track free nodes
_C_CHECK_ALL	All verifications are performed
_C_CHECK_ALL_AND_ABORT	All verifications are performed, and if any verification fails, the abort() function is called

Note: This function is for low-level debug of teraspace memory usage within an application.

Return Value

If successful, the function returns 0. If an error occurs, the function returns a negative value.

Example that uses _C_TS_malloc_debug()

This example prints the information returned from _C_TS_malloc_debug() to stdout . This program is compiled with TERASPACE (*YES *TSIFC).

```
#include <stdio.h>
#include <stdlib.h>
#include <mallocinfo.h>
int main (void)
   _C_mallinfo_t info;
  int
              rc;
  void
              *m;
  /* Allocate a small chunk of memory */
  m = malloc(500);
  rc = _C_TS_malloc_debug(_C_DUMP_TOTALS,
                         C NO CHECKS,
                        &info, sizeof(info));
  if (rc == 0) {
     Printf("_C_TS_malloc_debug successful\n");
  else {
     printf("_C_TS_malloc_debug failed (rc = %d)\n", rc);
  free(m);
/***************
 The output should be similar to:
    total bytes
                     = 524288
    allocated_bytes
                     = 688
    unallocated bytes = 523600
    allocated blocks = 1
    unallocated blocks = 1
    requested_bytes = 500
    pad bytes
                     = 12
    overhead bytes = 176
  Number of memory chunks = 1
                        = 524288
  Total bytes
  Total allocated bytes = 688
  Total unallocated bytes = 523600
  Total allocated blocks = 1
  Total unallocated blocks = 1
  Total requested bytes = 500
  Total pad bytes
                         = 12
  Total overhead bytes
                        = 176
   C TS malloc debug successful
 ****************
```

- "_C_TS_malloc_info() Determine amount of teraspace memory used"
- "calloc() Reserve and Initialize Storage" on page 55
- "free() Release Storage Blocks" on page 128
- "malloc() Reserve Storage Block" on page 194
- "realloc() Change Reserved Storage Block Size" on page 263
- "<mallocinfo.h>" on page 8
- "Heap Memory" on page 536

_C_TS_malloc_info() — Determine amount of teraspace memory used

Format

```
#include <mallocinfo.h>
int C TS malloc info(struct C mallinfo t *output record, size t sizeofoutput);
```

Language Level: Extended

Threadsafe: Yes.

Description

The _C_TS_malloc_info() function determines the amount of teraspace memory used and returns the information within the given output_record structure.

Note: This function is for low-level debug of teraspace memory usage within an application.

Return Value

If successful, the function returns 0. If an error occurs, the function returns a negative value.

Example that uses _C_TS_malloc_info()

This example prints the information returned from $_{C_TS_malloc_info}()$ to stdout . This program is compiled with TERASPACE(*YES *TSIFC).

```
#include <stdio.h>
#include <stdlib.h>
#include <mallocinfo.h>
int main (void)
   _C_mallinfo_t info;
  int
               rc;
  void
              *m;
  /* Allocate a small chunk of memory */
  m = malloc(500);
  rc = _C_TS_malloc_info(&info, sizeof(info));
  if (rc == 0) {
     printf("Total bytes
                                    = %11u\n",
            info.total_bytes);
     printf("Total allocated bytes
                                    = %11u\n",
            info.allocated bytes);
     printf("Total unallocated bytes = %llu\n",
            info.unallocated bytes);
     printf("Total allocated blocks
                                    = %11u\n",
            info.allocated blocks);
     printf("Total unallocated blocks = %llu\n",
            info.unallocated blocks);
     printf("Total requested bytes
                                    = %11u\n",
            info.requested bytes);
     printf("Total pad bytes
                                    = %11u\n",
            info.pad_bytes);
     printf("Total overhead bytes
                                    = %11u\n",
            info.overhead_bytes);
  }
     printf(" C TS malloc info failed (rc = %d)\n", rc);
  free(m);
/*****************
 The output should be similar to:
  Total bytes
                         = 524288
  Total allocated bytes
                         = 688
  Total unallocated bytes = 523600
  Total allocated blocks = 1
  Total unallocated blocks = 1
  Total requested bytes = 500
  Total pad bytes
                        = 12
  Total overhead bytes
                         = 176
 ***************
```

- "_C_TS_malloc_debug() Determine amount of teraspace memory used (with optional dumps and verification)" on page 77
- "calloc() Reserve and Initialize Storage" on page 55
- "free() Release Storage Blocks" on page 128
- "malloc() Reserve Storage Block" on page 194
- "realloc() Change Reserved Storage Block Size" on page 263
- "<mallocinfo.h>" on page 8
- "Heap Memory" on page 536

difftime() — Compute Time Difference

Format

#include <time.h> double difftime(time_t time2, time_t time1);

Language Level: ANSI

Threadsafe: Yes.

Description

The difftime() function computes the difference in seconds between *time*2 and *time*1.

Return Value

The difftime() function returns the elapsed time in seconds from time1 to time2 as a double precision number. Type time_t is defined in <time.h>.

Example that uses difftime()

This example shows a timing application that uses difftime(). The example calculates how long, on average, it takes to find the prime numbers from 2 to 10 000.

```
#include <time.h>
#include <stdio.h>
#define RUNS 1000
#define SIZE 10000
int mark[SIZE];
int main(void)
  time t start, finish;
  int i, loop, n, num;
  time(&start);
   /st This loop finds the prime numbers between 2 and SIZE st/
  for (loop = 0; loop < RUNS; ++loop)
     for (n = 0; n < SIZE; ++n)
        mark[n] = 0;
     /st This loops marks all the composite numbers with -1 st/
     for (num = 0, n = 2; n < SIZE; ++n)
        if ( ! mark[n])
           for (i = 2 * n; i < SIZE; i += n)
               mark[i] = -1;
           ++num:
  time(&finish);
  printf("Program takes an average of %f seconds "
                 "to find %d primes.\n",
                  difftime(finish,start)/RUNS, num);
}
/******* Output should be similar: *********
The program takes an average of 0.106000 seconds to find 1229 primes.
*/
Related Information
• "asctime() — Convert Time to Character String" on page 39
• "asctime_r() — Convert Time to Character String (Restartable)" on page 41
• "ctime() — Convert Time to Character String" on page 71
• "ctime64() — Convert Time to Character String" on page 73
• "ctime64_r() — Convert Time to Character String (Restartable)" on page 76
• "ctime_r() — Convert Time to Character String (Restartable)" on page 74
• "difftime64() — Compute Time Difference" on page 84
• "gmtime() — Convert Time" on page 160
• "gmtime64() — Convert Time" on page 162
• "gmtime64_r() — Convert Time (Restartable)" on page 166
• "gmtime_r() — Convert Time (Restartable)" on page 164
• "localtime() — Convert Time" on page 184
• "localtime64() — Convert Time" on page 186
• "localtime64_r() — Convert Time (Restartable)" on page 188
```

• "localtime_r() — Convert Time (Restartable)" on page 187

"mktime() — Convert Local Time" on page 217
"mktime64() — Convert Local Time" on page 219

- "strftime() Convert Date/Time to String" on page 369
- "time() Determine Current Time" on page 410
- "time64() Determine Current Time" on page 411
- "<time.h>" on page 18

difftime64() — Compute Time Difference

Format

#include <time.h>
double difftime64(time64 t time2, time64 t time1);

Language Level: ILE C Extension

Threadsafe: Yes.

Description

The difftime64() function computes the difference in seconds between *time2* and *time1*.

Return Value

The difftime64() function returns the elapsed time in seconds from *time1* to *time2* as a double precision number. Type time64_t is defined in <time.h>.

Example that uses difftime64()

This example shows a timing application that uses difftime64(). The example calculates how long, on average, it takes to find the prime numbers from 2 to 10 000.

```
#include <time.h>
#include <stdio.h>
#define RUNS 1000
#define SIZE 10000
int mark[SIZE];
int main(void)
   time64 t start, finish;
   int i, loop, n, num;
   time64(&start);
   /st This loop finds the prime numbers between 2 and SIZE st/
   for (loop = 0; loop < RUNS; ++loop)
     for (n = 0; n < SIZE; ++n)
        mark[n] = 0;
      /st This loops marks all the composite numbers with -1 st/
     for (num = 0, n = 2; n < SIZE; ++n)
        if ( ! mark[n])
           for (i = 2 * n; i < SIZE; i += n)
               mark[i] = -1;
           ++num:
   time64(&finish);
  printf("Program takes an average of %f seconds "
                 "to find %d primes.\n",
                  difftime64(finish,start)/RUNS, num);
}
/******* Output should be similar: *********
The program takes an average of 0.106000 seconds to find 1229 primes.
*/
Related Information
• "asctime() — Convert Time to Character String" on page 39
• "asctime_r() — Convert Time to Character String (Restartable)" on page 41
• "ctime() — Convert Time to Character String" on page 71
• "ctime64() — Convert Time to Character String" on page 73
• "ctime64_r() — Convert Time to Character String (Restartable)" on page 76
• "ctime_r() — Convert Time to Character String (Restartable)" on page 74
• "difftime() — Compute Time Difference" on page 82
• "gmtime() — Convert Time" on page 160
• "gmtime64() — Convert Time" on page 162
• "gmtime64_r() — Convert Time (Restartable)" on page 166
• "gmtime_r() — Convert Time (Restartable)" on page 164
• "localtime() — Convert Time" on page 184
• "localtime64() — Convert Time" on page 186
• "localtime64_r() — Convert Time (Restartable)" on page 188
• "localtime_r() — Convert Time (Restartable)" on page 187
```

"mktime() — Convert Local Time" on page 217
"mktime64() — Convert Local Time" on page 219

- "strftime() Convert Date/Time to String" on page 369
- "time() Determine Current Time" on page 410
- "time64() Determine Current Time" on page 411
- "<time.h>" on page 18

div() — Calculate Quotient and Remainder

Format

#include <stdlib.h>
div t div(int numerator, int denominator);

Language Level: ANSI

Threadsafe: Yes. However, only the function version is threadsafe. The macro version is NOT threadsafe.

Description

The div() function calculates the quotient and remainder of the division of *numerator* by *denominator*.

Return Value

The div() function returns a structure of type div_t, containing both the quotient int quot and the remainder int rem. If the return value cannot be represented, its value is undefined. If *denominator* is 0, an exception will be raised.

Example that uses div()

This example uses div() to calculate the quotients and remainders for a set of two dividends and two divisors.

```
#include <stdlib.h>
#include <stdio.h>
int main(void)
  int num[2] = \{45, -45\};
  int den[2] = \{7,-7\};
  div_t ans; /* div_t is a struct type containing two ints:
                 'quot' stores quotient; 'rem' stores remainder */
  short i,j;
  printf("Results of division:\n");
  for (i = 0; i < 2; i++)
     for (j = 0; j < 2; j++)
        ans = div(num[i],den[j]);
        printf("Dividend: %6d Divisor: %6d", num[i], den[j]);
        printf(" Quotient: %6d Remainder: %6d\n", ans.quot, ans.rem);
/****** Output should be similar to: *********
Results of division:
Dividend: 45 Divisor: 7 Quotient: 6 Remainder:
Dividend: 45 Divisor: -7 Quotient: -6 Remainder: 3
Dividend: -45 Divisor: 7 Quotient: -6 Remainder: -3
Dividend: -45 Divisor: -7 Quotient: 6 Remainder: -3
***********************************
```

- "ldiv() lldiv() Perform Long and Long Long Division" on page 178
- "<stdlib.h>" on page 17

erf() - erfc() - Calculate Error Functions

Format

#include <math.h>
double erf(double x);
double erfc(double x);

Language Level: ILE C Extension

Threadsafe: Yes.

Description

The erf() function calculates the error function of:

$$2\pi^{-1/2}\int_{0}^{x}e^{-t^{2}}dt$$

The erfc() function computes the value of 1.0 - erf(x). The erfc() function is used in place of erf() for large values of x.

Return Value

The erf() function returns a double value that represents the error function. The erfc() function returns a double value representing 1.0 - erf.

Example that uses erf()

This example uses erf() and erfc() to compute the error function of two numbers.

Related Information

- "Bessel Functions" on page 50
- "gamma() Gamma Function" on page 149
- "<math.h>" on page 8

exit() — End Program

Format

#include <stdlib.h>
void exit(int status);

Language Level: ANSI

Threadsafe: Yes.

Description

The exit() function returns control to the host environment from the program. It first calls all functions that are registered with the atexit() function, in reverse order; that is, the last one that is registered is the first one called. It deletes all buffers and closes all open files before ending the program.

The argument *status* can have a value from 0 to 255 inclusive, or be one of the macros EXIT_SUCCESS or EXIT_FAILURE. A *status* value of EXIT_SUCCESS or 0 indicates a normal exit; otherwise, another status value is returned.

Note: When compiled with SYSIFCOPT(*ASYNCSIGNAL), exit() cannot be called in a signal handler.

Return Value

The exit() function returns both control and the value of *status* to the operating system.

Example that uses exit()

This example ends the program after deleting buffers and closing any open files if it cannot open the file myfile.

Related Information

- "abort() Stop a Program" on page 36
- "atexit() Record Program Ending Function" on page 45
- "signal() Handle Interrupt Signals" on page 345
- "<stdlib.h>" on page 17

exp() — Calculate Exponential Function

Format

#include <math.h>
double exp(double x);

Language Level: ANSI

Threadsafe: Yes.

Description

The exp() function calculates the exponential value of a floating-point argument x (e^x , where e equals 2.17128128...).

Return Value

If an overflow occurs, the exp() function returns HUGE_VAL. If an underflow occurs, it returns 0. Both overflow and underflow set errno to ERANGE. The value of errno can also be set to EDOM.

Example that uses exp()

This example calculates y as the exponential function of x:

- "log() Calculate Natural Logarithm" on page 190
- "log10() Calculate Base 10 Logarithm" on page 190
- "<math.h>" on page 8

fabs() — Calculate Floating-Point Absolute Value

Format

#include <math.h>
double fabs(double x);

Language Level: ANSI

Threadsafe: Yes.

Description

The fabs() function calculates the absolute value of the floating-point argument x.

Return Value

The fabs() function returns the absolute value. There is no error return value.

Example that uses fabs()

This example calculates y as the absolute value of x:

- "abs() Calculate Integer Absolute Value" on page 37
- "labs() llabs() Calculate Absolute Value of Long and Long Long Integer" on page 176
- "<math.h>" on page 8

fclose() — Close Stream

Format

#include <stdio.h>
int fclose(FILE *stream);

Language Level: ANSI

Threadsafe: Yes.

Description

The fclose() function closes a stream pointed to by *stream*. This function deletes all buffers that are associated with the stream before closing it. When it closes the stream, the function releases any buffers that the system reserved. When a binary stream is closed, the last record in the file is padded with null characters (\0) to the end of the record.

Return Value

The fclose() function returns 0 if it successfully closes the stream, or EOF if any errors were detected.

The value of errno can be set to:

Value Meaning

ENOTOPEN

The file is not open.

EIOERROR

A non-recoverable I/O error occurred.

EIORECERR

A recoverable I/O error occurred.

ESCANFAILURE

The file was marked with a scan failure.

Note: The storage pointed to by the FILE pointer is freed by the fclose() function. After the use of the fclose() function, any attempt to use the FILE pointer is not valid.

Example that uses fclose()

#include <stdio.h>

This example opens a file myfile for reading as a stream; then it closes this file.

Related Information

- "fflush() Write Buffer to File" on page 96
- "fopen() Open Files" on page 109
- "freopen() Redirect Open Files" on page 130
- "<stdio.h>" on page 16

fdopen() — Associates Stream With File Descriptor

Format

```
#include <stdio.h>
FILE *fdopen(int handle, char *type);
```

Language Level: XPG4

Threadsafe: Yes.

Integrated File System Interface: This function is not available when SYSIFCOPT(*NOIFSIO) is specified on the compilation command.

Description

The fdopen() function associates an input or output stream with the file that is identified by *handle*. The *type* variable is a character string specifying the type of access that is requested for the stream. The variable contains one positional parameter that is followed by optional keyword parameters.

The possible values for the positional parameters are:

Mode Description

- r Create a stream to read a text file. The file pointer is set to the beginning of the file.
- w Create a stream to write to a text file. The file pointer is set to the beginning of the file.

- a Create a stream to write, in append mode, at the end of the text file. The file pointer is set to the end of the file.
- **r+** Create a stream for reading and writing a text file. The file pointer is set to the beginning of the file.
- **w**+ Create a stream for reading and writing a text file. The file pointer is set to the beginning of the file.
- **a+** Create a stream for reading or writing, in append mode, at the end of the text file. The file pointer is set to the end of the file.
- rb Create a stream to read a binary file. The file pointer is set to the beginning of the file.
- **wb** Create a stream to write to a binary file. The file pointer is set to the beginning of the file.
- **ab** Create a stream to write to a binary file in append mode. The file pointer is set to the end of the file.

r+b or rb+

Create a stream for reading and writing a binary file. The file pointer is set to the beginning of the file.

w+b or wb+

Create a stream for reading and writing a binary file. The file pointer is set to the beginning of the file.

a+b or ab+

Create a stream for reading and writing to a binary file in append mode. The file pointer is set to the end of the file.

Note: Use the w, w+, wb, wb+, and w+b modes with care; they can destroy existing files.

The specified *type* must be compatible with the access method you used to open the file. If the file was opened with the O_APPEND flag, the stream mode must be a, a+, ab, a+b, or ab+. To use the fdopen() function you need a file descriptor. To get a descriptor use the POSIX function open(). The O_APPEND flag is a mode for open(). Modes for open() are defined in QSYSINC/H/FCNTL. For further information see the APIs topic in the i5/OS Information Center.

The keyword parameters allowed for fdopen() are the same as those documented in "fopen() — Open Files" on page 109 that are for the integrated file system.

If fdopen() returns NULL, use close() to close the file. If fdopen() is successful, you must use fclose() to close the stream and file.

Return Value

The fdopen() function returns a pointer to a file structure that can be used to access the open file. A NULL pointer return value indicates an error.

Example that uses fdopen()

This example opens the file sample.dat and associates a stream with the file using fdopen(). It then reads from the stream into the buffer.

```
/* compile with SYSIFCOPT(*IFSIO) */
#include <stdio.h>
#include <stdlib.h>
#include <fcntl.h>
#include <string.h>
int main(void)
   long length;
   int fh;
  char buffer[20];
  FILE *fp;
  printf("\nCreating sample.dat.\n");
   if ((fp= fopen("/sample.dat", "w")) == NULL) {
       perror(" File was not created: ");
       exit(1);
   fputs("Sample Program", fp);
   fclose(fp);
  memset(buffer, '\0', 20);
                                                           /* Initialize buffer*/
   if (-1 == (fh = open("/sample.dat", O RDWR O APPEND))) {
      perror("Unable to open sample.dat");
      exit(1);
   if (NULL == (fp = fdopen(fh, "r"))) {
      perror("fdopen failed");
      close(fh);
      exit(1);
   if (14 != fread(buffer, 1, 14, fp)) {
      perror("fread failed");
      fclose(fp);
      exit(1);
  printf("Successfully read from the stream the following:\n%s.\n", buffer);
   fclose(fp);
   return 1;
    * The output should be:
   * Creating sample.dat.
    * Successfully read from the stream the following:
    * Sample Program.
}
```

- "fclose() Close Stream" on page 91
- "fopen() Open Files" on page 109
- "fseek() fseeko() Reposition File Position" on page 133
- "fsetpos() Set File Position" on page 136
- "rewind() Adjust Current File Position" on page 275
- "<stdio.h>" on page 16
- open API in the APIs topic in the i5/OS Information Center.
- close API in the APIs topic in the i5/OS Information Center.

feof() — Test End-of-File Indicator

Format

```
#include <stdio.h>
int feof(FILE *stream);
```

Language Level: ANSI

Threadsafe: Yes.

Description

The feof() function indicates whether the end-of-file flag is set for the given *stream*. The end-of-file flag is set by several functions to indicate the end of the file. The end-of-file flag is cleared by calling the rewind(), fsetpos(), fseek(), or clearerr() functions for this stream.

Return Value

The feof() function returns a nonzero value if and only if the EOF flag is set; otherwise, it returns 0.

Example that uses feof()

This example scans the input stream until it reads an end-of-file character.

```
#include <stdio.h>
#include <stdlib.h>

int main(void)
{
    char string[100];
    FILE *stream;
    memset(string, 0, sizeof(string));
    stream = fopen("qcpple/qacsrc(feof)", "r");

    fscanf(stream, "%s", string);
    while (!feof(stream))
    {
        printf("%s\n", string);
        memset(string, 0, sizeof(string));
        fscanf(stream, "%s", string);
    }
}
```

Related Information

- "clearerr() Reset Error Indicators" on page 62
- "ferror() Test for Read/Write Errors"
- "fseek() fseeko() Reposition File Position" on page 133
- "fsetpos() Set File Position" on page 136
- "perror() Print Error Message" on page 226
- "rewind() Adjust Current File Position" on page 275
- "<stdio.h>" on page 16

ferror() — Test for Read/Write Errors

Format

```
#include <stdio.h>
int ferror(FILE *stream);
```

Language Level: ANSI

Threadsafe: Yes.

Description

The ferror() function tests for an error in reading from or writing to the given *stream*. If an error occurs, the error indicator for the *stream* remains set until you close *stream*, call the rewind() function, or call the clearerr() function.

Return Value

The ferror() function returns a nonzero value to indicate an error on the given *stream*. A return value of 0 means that no error has occurred.

Example that uses ferror()

This example puts data out to a stream, and then checks that a write error has not occurred.

```
#include <stdio.h>
int main(void)
{
    FILE *stream;
    char *string = "Important information";
    stream = fopen("mylib/myfile","w");

    fprintf(stream, "%s\n", string);
    if (ferror(stream))
    {
        printf("write error\n");
        clearerr(stream);
    }
    if (fclose(stream))
        perror("fclose error");
}
```

Related Information

- "clearerr() Reset Error Indicators" on page 62
- "feof() Test End-of-File Indicator" on page 95
- "fopen() Open Files" on page 109
- "perror() Print Error Message" on page 226
- "strerror() Set Pointer to Runtime Error Message" on page 366
- "<stdio.h>" on page 16

fflush() — Write Buffer to File

Format

```
#include <stdio.h>
int fflush(FILE *stream);
```

Language Level: ANSI

Threadsafe: Yes.

Description

The fflush() function causes the system to empty the buffer that is associated with the specified output *stream*, if possible. If the *stream* is open for input, the fflush() function undoes the effect of any ungetc() function. The *stream* remains open after the call.

If stream is NULL, the system flushes all open streams.

Note: The system automatically deletes buffers when you close the stream, or when a program ends normally without closing the stream.

Return Value

The fflush() function returns the value 0 if it successfully deletes the buffer. It returns EOF if an error occurs.

The value of errno can be set to:

Value Meaning

ENOTOPEN

The file is not open.

ERECIO

The file is opened for record I/O.

ESTDIN

stdin cannot be opened.

EIOERROR

A non-recoverable I/O error occurred.

EIORECERR

A recoverable I/O error occurred.

The fflush() function is not supported for files that are opened with type=record.

Example that uses fflush()

This example deletes a stream buffer.

- "fclose() Close Stream" on page 91
- "fopen() Open Files" on page 109
- "setbuf() Control Buffering" on page 335
- "ungetc() Push Character onto Input Stream" on page 419
- "<stdio.h>" on page 16

fgetc() — Read a Character

Format

#include <stdio.h> int fgetc(FILE *stream);

Language Level: ANSI

Threadsafe: Yes.

Description

The fgetc() function reads a single unsigned character from the input stream at the current position and increases the associated file pointer, if any, so that it points to the next character.

Note: The fgetc()function is identical to getc(), but it is always defined as a function call; it is never replaced by a macro.

Return Value

The fgetc() function returns the character that is read as an integer. An EOF return value indicates an error or an end-of-file condition. Use the feof() or the ferror() function to determine whether the EOF value indicates an error or the end of the file.

The value of errno can be set to:

Value Meaning

EBADF

The file pointer or descriptor is not valid.

ECONVERT

A conversion error occurred.

ENOTREAD

The file is not open for read operations.

EGETANDPUT

An read operation that was not allowed occurred after a write operation.

ERECIO

The file is open for record I/O.

ESTDIN

stdin cannot be opened.

EIOERROR

A non-recoverable I/O error occurred.

EIORECERR

A recoverable I/O error occurred.

The fgetc() function is not supported for files that are opened with type=record.

Example that uses fgetc()

This example gathers a line of input from a stream.

```
#include <stdio.h>
#define MAX LEN 80
int main(void)
  FILE *stream;
  char buffer[MAX LEN + 1];
  int i, ch;
  stream = fopen("mylib/myfile","r");
  for (i = 0; (i < (sizeof(buffer)-1) &&
      ((ch = fgetc(stream)) != EOF) && (ch != '\n')); i++)
    buffer[i] = ch;
  buffer[i] = '\0';
  if (fclose(stream))
    perror("fclose error");
  printf("line: %s\n", buffer);
If FILENAME contains: one two three
    The output should be:
    line: one two three
```

Related Information

- "feof() Test End-of-File Indicator" on page 95
- "ferror() Test for Read/Write Errors" on page 95
- "fgetwc() Read Wide Character from Stream" on page 102
- "fputc() Write Character" on page 118
- "getc() getchar() Read a Character" on page 151
- "getwc() Read Wide Character from Stream" on page 156
- "getwchar() Get Wide Character from stdin" on page 158
- "<stdio.h>" on page 16

fgetpos() — Get File Position

Format

```
#include <stdio.h>
int fgetpos(FILE *stream, fpos_t *pos);
```

Language Level: ANSI

Threadsafe: YES

Description

The fgetpos() function stores the current position of the file pointer that is associated with *stream* into the object pointed to by *pos*. The value pointed to by *pos* can be used later in a call to fsetpos() to reposition the *stream*.

Return Value

The fgetpos() function returns 0 if successful; on error, it returns nonzero and sets error to a nonzero value.

The value of errno can be set to:

Value Meaning

EBADF

The file pointer or descriptor is not valid.

EBADSEEK

Bad offset for a seek operation.

ENODEV

Operation was attempted on a wrong device.

ENOTOPEN

The file is not open.

ERECIO

The file is open for record I/O.

ESTDERR

stderr cannot be opened.

ESTDIN

stdin cannot be opened.

ESTDOUT

stdout cannot be opened.

EIOERROR

A non-recoverable I/O error occurred.

EIORECERR

A recoverable I/O error occurred.

The fgetpos() function is not supported for files that are opened with type=record.

Example that uses fgetpos()

This example opens the file myfile for reading and stores the current file pointer position into the variable *pos*.

- "fseek() fseeko() Reposition File Position" on page 133
- "fsetpos() Set File Position" on page 136
- "ftell() ftello() Get Current Position" on page 137
- "<stdio.h>" on page 16

fgets() — Read a String

Format

```
#include <stdio.h>
char *fgets (char *string, int n, FILE *stream);
```

Language Level: ANSI

Threadsafe: Yes.

Description

The fgets() function reads characters from the current *stream* position up to and including the first new-line character (\n), up to the end of the stream, or until the number of characters read is equal to n-1, whichever comes first. The fgets() function stores the result in *string* and adds a null character (\n 0) to the end of the string. The *string* includes the new-line character, if read. If n is equal to 1, the *string* is empty.

Return Value

The fgets() function returns a pointer to the *string* buffer if successful. A NULL return value indicates an error or an end-of-file condition. Use the feof() or ferror() functions to determine whether the NULL value indicates an error or the end of the file. In either case, the value of the string is unchanged.

The fgets() function is not supported for files that are opened with type=record.

The value of errno can be set to:

Value Meaning

EBADF

The file pointer or descriptor is not valid.

ECONVERT

A conversion error occurred.

ENOTREAD

The file is not open for read operations.

EGETANDPUT

An read operation that was not allowed occurred after a write operation.

ERECIO

The file is open for record I/O.

ESTDIN

stdin cannot be opened.

EIOERROR

A non-recoverable I/O error occurred.

EIORECERR

A recoverable I/O error occurred.

Example that uses fgets()

This example gets a line of input from a data stream. The example reads no more than MAX_LEN - 1 characters, or up to a new-line character from the stream.

```
#include <stdio.h>
#define MAX LEN 100
int main(void)
   FILE *stream;
  char line[MAX LEN], *result;
   stream = fopen("mylib/myfile","rb");
   if ((result = fgets(line,MAX LEN,stream)) != NULL)
       printf("The string is s \overline{n}", result);
   if (fclose(stream))
       perror("fclose error");
```

Related Information

- "feof() Test End-of-File Indicator" on page 95
- "ferror() Test for Read/Write Errors" on page 95
- "fgetws() Read Wide-Character String from Stream" on page 104
- "fputs() Write String" on page 121
- "gets() Read a Line" on page 155
- "puts() Write a String" on page 240
- "<stdio.h>" on page 16

fgetwc() — Read Wide Character from Stream

Format

```
#include <wchar.h>
#include <stdio.h>
wint t fgetwc(FILE *stream);
```

Language Level: ANSI

Threadsafe: Yes.

Locale Sensitive: The behavior of this function might be affected by the LC_CTYPE category of the current locale. The behavior might also be affected by the LC_UNI_CTYPE category of the current locale if LOCALETYPE(*LOCALEUCS2) or LOCALETYPE(*LOCALEUTF) is specified on the compilation command. This function is not available when LOCALETYPE(*CLD) is specified on the compilation command. For more information, see "Understanding CCSIDs and Locales" on page 524.

Integrated File System Interface: This function is not available when SYSIFCOPT(*NOIFSIO) is specified on the compilation command.

Wide Character Function: See "Wide Characters" on page 527 for more information.

Description

The fgetwc() reads the next multibyte character from the input stream pointed to by stream, converts it to a wide character, and advances the associated file position indicator for the stream (if defined).

Using non-wide-character functions with fgetwc() on the same stream results in undefined behavior. After calling fgetwc(), flush the buffer or reposition the stream pointer before calling a write function for the stream, unless EOF has been reached. After a write operation on the stream, flush the buffer or reposition the stream pointer before calling fgetwc().

Note: If the current locale is changed between subsequent read operations on the same stream, undefined results can occur.

Return Value

The fgetwc() function returns the next wide character that corresponds to the multibyte character from the input stream pointed to by stream. If the stream is at EOF, the EOF indicator for the stream is set, and fgetwc() returns WEOF.

If a read error occurs, the error indicator for the stream is set, and the fgetwc() function returns WEOF. If an encoding error occurs (an error converting the multibyte character into a wide character), the fgetwc() function sets errno to EILSEQ and returns WEOF.

Use the ferror() and feof() functions to distinguish between a read error and an EOF. EOF is only reached when an attempt is made to read past the last byte of data. Reading up to and including the last byte of data does not turn on the EOF indicator.

The value of errno can be set to:

Value Meaning

EBADF

The file pointer or descriptor is not valid.

ENOTREAD

The file is not open for read operations.

An read operation that was not allowed occurred after a write operation.

ERECIO

The file is open for record I/O.

ESTDIN

stdin cannot be opened.

EIOERROR

A non-recoverable I/O error occurred.

EIORECERR

A recoverable I/O error occurred.

EILSEO

An invalid multibyte character sequence was encountered.

ECONVERT

A conversion error occurred.

Example that uses fgetwc()

This example opens a file, reads in each wide character, and prints out the characters.

```
#include <stdio.h>
#include <stdlib.h>
#include <wchar.h>
#include <errno.h>
int main(void)
  FILE *stream;
  wint_t wc;
   if (NULL == (stream = fopen("fgetwc.dat", "r"))) {
     printf("Unable to open: \"fgetwc.dat\"\n");
     exit(1);
   }
  errno = 0;
  while (WEOF != (wc = fgetwc(stream)))
     printf("wc = %lc\n", wc);
   if (EILSEQ == errno) {
     printf("An invalid wide character was encountered.\n");
     exit(1);
   fclose(stream);
   return 0;
* * * End of File * * *
```

Related Information

- "fgetc() Read a Character" on page 98
- "fputwc() Write Wide Character" on page 122
- "fgetws() Read Wide-Character String from Stream"
- "getc() getchar() Read a Character" on page 151
- "getwc() Read Wide Character from Stream" on page 156
- "getwchar() Get Wide Character from stdin" on page 158
- "<stdio.h>" on page 16
- "<wchar.h>" on page 18

fgetws() — Read Wide-Character String from Stream

Format

```
#include <wchar.h>
#include <stdio.h>
wchar t *fgetws(wchar t *wcs, int n, FILE *stream);
```

Language Level: ANSI

Threadsafe: Yes.

Locale Sensitive: The behavior of this function might be affected by the LC_CTYPE category of the current locale. The behavior might also be affected by the LC UNI CTYPE category of the current locale if LOCALETYPE(*LOCALEUCS2) or LOCALETYPE(*LOCALEUTF) is specified on the compilation command. This function is not available when LOCALETYPE(*CLD) is specified on the compilation command. For more information, see "Understanding CCSIDs and Locales" on page 524.

Integrated File System Interface: This function is not available when SYSIFCOPT(*NOIFSIO) is specified on the compilation command.

Wide Character Function: See "Wide Characters" on page 527 for more information.

Description

The fgetws() function reads at most one less than the number of wide characters specified by n from the stream pointed to by stream. The fgetws() function stops reading characters after WEOF, or after it reads a new-line wide character (which is retained). It adds a null wide character immediately after the last wide character read into the array. The fgetws() function advances the file position unless there is an error. If an error occurs, the file position is undefined.

Using non-wide-character functions with the fgetws() function on the same stream results in undefined behavior. After calling the fgetws() function, flush the buffer or reposition the stream pointer before calling a write function for the stream, unless WEOF has been reached. After a write operation on the stream, flush the buffer or reposition the stream pointer before calling the fgetws () function.

Note: If the current locale is changed between subsequent read operations on the same stream, undefined results can occur.

Return Value

If successful, the fgetws() function returns a pointer to the wide-character string wcs. If WEOF is encountered before any wide characters have been read into wcs, the contents of wcs remain unchanged and the fgetws() function returns a null pointer. If WEOF is reached after data has already been read into the string buffer, the fgetws () function returns a pointer to the string buffer to indicate success. A subsequent call would return NULL because WEOF would be reached without any data being read.

If a read error occurs, the contents of wcs are indeterminate, and the fgetws () function returns NULL. If an encoding error occurs (in converting a wide character to a multibyte character), the fgetws() function sets errno to EILSEQ and returns NULL.

If n equals 1, the wcs buffer has only room for the ending null character, and nothing is read from the stream. (Such an operation is still considered a read operation, so it cannot immediately follow a write operation unless the buffer is flushed or the stream pointer repositioned first.) If n is greater than 1, the fgetws() function fails only if an I/O error occurs, or if WEOF is reached before data is read from the stream.

Use the ferror() and feof() functions to distinguish between a read error and a WEOF. A WEOF error is only reached when an attempt is made to read past the last byte of data. Reading up to and including the last byte of data does not turn on the WEOF indicator.

For information about errno values for fgetws(), see "fgetwc() — Read Wide Character from Stream" on page 102.

Example that uses fgetws()

This example opens a file, reads in the file contents, then prints the file contents.

```
#include <errno.h>
#include <stdio.h>
#include <stdlib.h>
#include <wchar.h>
int main(void)
  FILE
       *stream;
  wchar t wcs[100];
  if (NULL == (stream = fopen("fgetws.dat", "r"))) {
     printf("Unable to open: \"fgetws.dat\"\n");
     exit(1);
  errno = 0;
  if (NULL == fgetws(wcs, 100, stream)) {
     if (EILSEQ == errno) {
       printf("An invalid wide character was encountered.\n");
       exit(1);
     else if (feof(stream))
            printf("End of file reached.\n");
            perror("Read error.\n");
  printf("wcs = \"%1s\"\n", wcs);
  fclose(stream);
  return 0;
  /*********************************
     Assuming the file fgetws.dat contains:
     This test string should not return -1
     The output should be similar to:
     wcs = "This test string should not return -1"
  }
```

Related Information

- "fgetc() Read a Character" on page 98
- "fgets() Read a String" on page 101
- "fgetwc() Read Wide Character from Stream" on page 102
- "fputws() Write Wide-Character String" on page 124
- "<stdio.h>" on page 16
- "<wchar.h>" on page 18

fileno() — Determine File Handle

Format

```
#include <stdio.h>
int fileno(FILE *stream);
```

Language Level: XPG4

Threadsafe: Yes.

Integrated File System Interface: This function is not available when SYSIFCOPT(*NOIFSIO) is specified on the compilation command.

Description

The fileno() function determines the file handle that is currently associated with stream.

Return Value

If the environment variable QIBM_USE_DESCRIPTOR_STDIO is set to Yes, the fileno()function returns 0 for stdin, 1 for stdout, and 2 for stderr.

With QIBM_USE_DESCRIPTOR_STDIO set to No, the ILE C session files stdin, stdout, and stderr do not have a file descriptor associated with them. The fileno() function will return a value of -1 in this case.

The value of errno can be set to EBADF.

Example that uses fileno()

This example determines the file handle of the stderr data stream.

Related Information

- "fopen() Open Files" on page 109
- "freopen() Redirect Open Files" on page 130
- "<stdio.h>" on page 16

floor() —Find Integer <=Argument

Format

```
#include <math.h>
double floor(double x);
```

Language Level: ANSI

Threadsafe: Yes.

Description

The floor() function calculates the largest integer that is less than or equal to x.

Return Value

The floor() function returns the floating-point result as a double value.

The result of floor() cannot have a range error.

Example that uses floor()

This example assigns y the value of the largest integer less than or equal to 2.8 and z the value of the largest integer less than or equal to -2.8.

Related Information

- "ceil() Find Integer >= Argument" on page 61
- "fmod() Calculate Floating-Point Remainder"
- "<math.h>" on page 8

fmod() — Calculate Floating-Point Remainder

Format

```
#include <math.h>
double fmod(double x, double y);
```

Language Level: ANSI

Threadsafe: Yes.

Description

The fmod() function calculates the floating-point remainder of x/y. The absolute value of the result is always less than the absolute value of y. The result will have the same sign as x.

Return Value

The fmod() function returns the floating-point remainder of x/y. If y is zero or if x/y causes an overflow, fmod() returns 0. The value of errno can be set to EDOM.

Example that uses fmod()

This example computes z as the remainder of x/y; here, x/y is -3 with a remainder of -1.

Related Information

- "ceil() Find Integer >= Argument" on page 61
- "fabs() Calculate Floating-Point Absolute Value" on page 90
- "floor() —Find Integer <=Argument" on page 107
- "<math.h>" on page 8

fopen() — Open Files

Format

```
#include <stdio.h>
FILE *fopen(const char *filename, const char *mode);
```

Language Level: ANSI

Threadsafe: Yes.

Description

The fopen() function opens the file that is specified by *filename*. The *mode* parameter is a character string specifying the type of access that is requested for the file. The *mode* variable contains one positional parameter followed by optional keyword parameters.

Note: When the program is compiled with SYSIFCOPT(*IFSIO) or SYSIFCOPT(*IFS64IO), and fopen() creates a file in the integrated file system, the owner of the file, the owner's group, and public is given read, write, and execute authority to the file.

The possible values for the positional parameters are:

Mode Description

- Open a text file for reading. The file must exist. r
- Create a text file for writing. If the given file exists, its contents are destroyed unless it is a logical
- Open a text file in append mode for writing at the end of the file. The fopen() function creates a the file if it does not exist and is not a logical file.
- Open a text file for both reading and writing. The file must exist. r+
- Create a text file for both reading and writing. If the given file exists, its contents are cleared w+unless it is a logical file.
- Open a text file in append mode for reading or updating at the end of the file. The fopen() function creates the file if it does not exist.
- rb Open a binary file for reading. The file must exist.
- Create an empty binary file for writing. If the file exists, its contents are cleared unless it is a wb logical file.
- Open a binary file in append mode for writing at the end of the file. The fopen function creates ab the file if it does not exist.

r+b or rb+

Open a binary file for both reading and writing. The file must exist.

w+b or wb+

Create an empty binary file for both reading and writing. If the file exists, its contents will be cleared unless it is a logical file.

a+b or ab+

Open a binary file in append mode for writing at the end of the file. The fopen() function creates the file if it does not exist.

Notes:

- 1. The fopen() function is not supported for files that are opened with the attributes type=record and ab+, rb+, or wb+
- 2. Use the w, w+, wb, w+b, and wb+ parameters with care; data in existing files of the same name will be lost.

Text files contain printable characters and control characters that are organized into lines. Each line ends with a new-line character, except possibly the last line, depending on the compiler. The system can insert or convert control characters in an output text stream. The fopen() function mode "a" and "a+" can not be used for the QSYS.LIB file system. There are implementation restrictions when using the QSYS.LIB file system for text files in all modes. Seeking beyond the start of files cannot be relied on to work with streams opened in text mode.

Note: When you use fopen() to create a file in the QSYS.LIB file system, specifying a library name of *LIBL or blank causes the file to be created in QTEMP library.

If a text file does not exist, you can create one using the following command:

CRTSRCPF FILE(MYLIB/MYFILE) RCDLEN(LRECL) MBR(MYMBR) SYSTEM(*FILETYPE)

Note: Data output to a text stream might not compare as equal to the same data on input. The QSYS.LIB file system treats database files as a directory of members. The database file must exist before a member can be dynamically created when using the fopen() function.

See Large file support in the Integrated file system topic in the i5/OS Information Center for the current file system limit of the integrated file system. For files in the integrated file system that are larger than 2 GB, you need to allow your application programs access to 64-bit C runtime functions. You can use the following methods to allow your program access:

- Specify SYSIFCOPT(*IFS64IO) on a compilation command, which causes the native C compiler to define _IFS64_IO_. This causes the macros _LARGE_FILES and _LARGE_FILE_API to be defined.
- Define the macro _LARGE_FILES, either in the program source or by specifying DEFINE('_LARGE_FILES') on a compilation command. The existing C runtime functions and the relevant data types in the code will all be automatically mapped or redefined to their 64-bit versions.
- Define the macro _LARGE_FILE_API, either in the program source or by specifying DEFINE('_LARGE_FILE_API') on a compilation command. This makes visible the set of of new 64-bit C runtime functions and data types. The application must explicitly specify the name of the C runtime functions, both existing version and 64-bit version, to use.

The 64-bit C runtime functions include the following: int fgetpos64(), FILE *fopen64(), FILE *freopen64(), FILE *wfopen64(), int fsetpos64(FILE *, const fpost64_t *), FILE *tmpfile64(), int fseeko(FILE *, off_t, int), int fseeko64(FILE *, off64_t, int), off_t ftello(FILE *), and off64_t ftello64().

Binary files contain a series of characters. For binary files, the system does not translate control characters on input or output.

If a binary file does not exist, you can create one using the following command:

CRTPF FILE(MYLIB/MYFILE) RCDLEN(LRECL) MBR(MYMBR) MAXMBRS(*NOMAX) SYSTEM(*FILETYPE)

When you open a file with a, a+, ab, a+b or ab+ mode, all write operations take place at the end of the file. Although you can reposition the file pointer using the fseek() function or the rewind() function, the write functions move the file pointer back to the end of the file before they carry out any operation. This action prevents you from overwriting existing data.

When you specify the update mode (using + in the second or third position), you can both read from and write to the file. However, when switching between reading and writing, you must include an intervening positioning function such as the fseek(), fsetpos(), rewind(), or fflush(). Output can immediately follow input if the end-of-file was detected.

Keyword parameters for non-Integrated File System

blksize=value

Specifies the maximum length, in bytes, of a physical block of records.

lrecl=*value*

Specifies the length, in bytes, for fixed-length records and the maximum length for variable-length records.

recfm=value

value can be:

F fixed-length, deblocked records

FB fixed-length, blocked records

V variable-length, deblocked records

VB variable-length, blocked records

VBS variable-length, blocked, spanned records for tape files

VS variable-length, deblocked, spanned records for tape files

D variable-length, deblocked, unspanned records for ASCII D format for tape files

DB variable-length, blocked, unspanned records for ASCII D format for tape files

U undefined format for tape files

FA fixed-length that uses first character forms control data for printer files

Note: If the file is created using CTLCHAR(*FCFC), the first character form control will be used. If it is created using CTLCHAR(*NONE), the first character form control will not be used.

commit=value

value can be:

N This parameter identifies that this file is not opened under commitment control. This is the

Y This parameter identifies that this file is opened under commitment control.

ccsid=value

If a CCSID that is not supported by the i5/OS operating system is specified, it is ignored by data management.

When LOCALETYPE(*LOCALEUTF) is specified on the compilation command, the default value is the LC_CTYPE CCSID value, which is determined by your current locale setting. See "setlocale() — Set Locale" on page 338 for further information about locale settings. When LOCALETYPE(*LOCALEUTF) is not specified on the compilation command, the default value is the job CCSID value. See "File CCSID" on page 525 for further information about file CCSID values.

arrseq=value

value can be:

N This parameter identifies that this file is processed in the way it was created. This is the

Y This parameter identifies that this file is processed in arrival sequence.

indicators=value

value can be:

N This parameter identifies that indicators in display, ICF, or printer files are stored in the file buffer. This is the default.

Y This parameter identifies that indicators in display, ICF, or printer files are stored in a separate indicator area, not in the file buffer. A file buffer is the area the system uses to transfer data to and from the user program and the operating system when writing and reading. You must store indicators in a separate indicator area when processing ICF files.

type=value

value can be:

memory This parameter identifies this file as a memory file that is available only from C programs. This is the default.

record This parameter specifies that the file is to be opened for sequential record I/O. The file must be opened as a binary file; otherwise, the fopen() function fails. Read and write operations are done with the fread() function and the fwrite() functions.

Keyword parameters for Integrated File System only

type=value

value can be:

record The file is opened for sequential record I/O. (File has to be opened as binary stream.)

ccsid=value

ccsid is converted to a code page value. The default is to use the job CCSID value as the code page. The CCSID and codepage option cannot both be specified. The CCSID option provides compatibility with i5/OS and Data management based stream I/O.

Note: Mixed data (the data contains both single and double-byte characters) is not supported for a file data processing mode of text. Mixed data is supported for a file processing mode of binary.

If you specify the ccsid keyword, you cannot specify the o_ccsid keyword or the codepage keyword.

Because of the possible expansion or contraction of converted data, making assumptions about data size and the current file offset is dangerous. For example, a file might have a physical size of 100 bytes, but after an application has read 100 bytes from the file, the current file offset might be only 50. In order to read the whole file, the application might have to read 200 bytes or more, depending on the CCSIDs involved. Therefore, file positioning functions, such as ftell(), fseek(), fgetpos(), and fsetpos(), might not work. These functions might fail with error ENOTSUP. Read functions also will not work if buffering is on, as it is by default. To turn buffering off, use the setvbuf function with the _IONBF keyword.

The fopen() function might fail with the ECONVERT error when all of the following three conditions occur:

- The file data processing mode is text.
- The code page is not specified.
- The CCSID of the job is 'mixed-data' (the data contains both single-byte and double-byte characters).

o_ccsid=value

When LOCALETYPE(*LOCALEUTF) is specified on the compilation command, the default value is the LC_CTYPE CCSID value, which is determined by your current locale setting. See "setlocale() — Set Locale" on page 338 for further information about locale settings. When LOCALETYPE(*LOCALEUTF) is not specified on the compilation command, the default value is the job CCSID value. See "File CCSID" on page 525 for further information about file CCSID values.

This parameter is similar to the *ccsid* parameter, except that the value specified is not converted to a code page. Also, mixed data is supported. If the file is created, it is tagged with the specified CCSID. If the file already exists, data will be converted from the CCSID of the file to the specified CCSID on read operations. On write operations, the data is assumed to be in the specified CCSID, and is converted to the CCSID of the file.

Because of the possible expansion or contraction of converted data, making assumptions about data size and the current file offset is dangerous. For example, a file might have a physical size of 100 bytes, but after an application has read 100 bytes from the file, the current file offset might be only 50. In order to read the whole file, the application might have to read 200 bytes or more, depending on the CCSIDs involved. Therefore, file positioning functions such as ftell(), fseek(), fgetpos(), and fsetpos() will not work. These functions will fail with ENOTSUP. Read functions also will not work if buffering is on, as it is by default. To turn buffering off, use the setvbuf function with the _IONBF keyword.

```
Example that uses o_ccsid
/* Create a file that is tagged with CCSID 37 */
if ((fp = fopen("/MYFILE" , "w, o_ccsid=37")) == NULL) {
   printf("Failed to open file with o_ccsid=37\n");
}
fclose(fp);
```

```
/* Now reopen the file with CCSID 13488, because your application
wants to deal with the data in UNICODE */
if ((fp = fopen("/MYFILE" , "r+, o_ccsid=13488")) == NULL) {
   printf("Failed to open file with o_ccsid=13488\n");
/* Turn buffering off because read functions do not work when
buffering is on */
if (setbuf(fp, NULL, _IONBF, 0) != 0){
    printf("Unable to turn buffering off\n");
/* Because you opened with o ccsid = 13488, you must provide
all input data as unicode.
If this program is compiled with LOCALETYPE(*LOCALEUCS2),
L constrants will be unicode. */
funcreturn = fputws(L"ABC", fp); /* Write a unicode ABC to the file. */
if (funcreturn < 0) {
   printf("Error with 'fputws' on line %d\n", LINE );
/* Because the file was tagged with CCSID 37, the unicode ABC was
converted to EBCDIC ABC when it was written to the file. */
```

codepage=value

The code page that is specified by value is used.

If you specify the codepage keyword, you cannot specify the ccsid keyword or the o_ccsid keyword.

If the file to be opened does not exist, and the open mode specifies that the file should be created, the file is created and tagged with the calculated code page. If the file already exists, the data read from the file is converted from the file's code page to the calculated code page during the read operation. Data written to the file is assumed to be in the calculated code page and is converted to the code page of the file during the write operation.

crln=value

value can be:

Y The line terminator to be used is carriage return [CR], new line [NL] combination. When data is read, all carriage returns [CR] are stripped for string functions. When data is written to a file, carriage returns [CR] are added before each new line [NL] character. Line terminator processing only occurs when a file is open with text mode. This is the default.

N The line terminator to be used is new line [NL] only.

The keyword parameters are not case sensitive and should be separated by a comma.

The fopen() function generally fails if parameters are mismatched.

Return Value

The fopen() function returns a pointer to a FILE structure type that can be used to access the open file.

Note: To use stream files (type = record) with record I/O functions, you must cast the **FILE** pointer to an RFILE pointer.

A NULL pointer return value indicates an error.

The value of errno can be set to:

Value Meaning

EBADMODE

The file mode that is specified is not valid.

EBADNAME

The file name that is specified is not valid.

ECONEVRT

Conversion error.

ENOENT

No file or library.

ENOMEM

Storage allocation request failed.

ENOTOPEN

The file is not open.

EIOERROR

A non-recoverable I/O error occurred.

EIORECERR

A recoverable I/O error occurred.

ESCANFAILURE

The file was marked with a scan failure.

If the mode string passed to fopen() is correct, fopen() will not set errno to EBADMODE, regardless of the file type.

If the mode string that is passed to fopen() is not valid, fopen() will set errno to EBADMODE, regardless of the file type.

If the mode string passed to fopen() is correct, but is invalid to that specific type of file, fopen() will set errno to ENOTOPEN, EIOERROR, or EIORECERR, regardless of the file type.

Example that uses fopen()

This example attempts to open a file for reading.

```
#include <stdio.h>
#define MAX LEN 60
int main(void)
   FILE *stream;
   fpos t pos;
  char line1[MAX LEN];
  char line2[MAX_LEN];
  char *result;
  char ch;
   int num;
   /* The following call opens a text file for reading.
   if ((stream = fopen("mylib/myfile", "r")) == NULL)
     printf("Could not open data file\n");
   else if ((result = fgets(line1,MAX_LEN,stream)) != NULL)
           printf("The string read from myfile: %s\n", result);
            fclose(stream);
   /* The following call opens a fixed record length file */
   /* for reading and writing.
   if ((stream = fopen("mylib/myfile2", "rb+, lrecl=80, \
                blksize=240, recfm=f")) == NULL)
         printf("Could not open data file\n");
  else {
         fgetpos(stream, Point-of-Sale);
         if (!fread(line2,sizeof(line2),1,stream))
           perror("fread error");
         else printf("1st record read from myfile2: %s\n", line2);
         fsetpos(stream, Point-of-Sale);
                                            /* Reset pointer to start of file */
         fputs(result, stream);
                                  /* The line read from myfile is */
                                    /* written to myfile2.
        fclose(stream);
}
Related Information
```

- "fclose() Close Stream" on page 91
- "fflush() Write Buffer to File" on page 96
- "fread() Read Items" on page 126
- "freopen() Redirect Open Files" on page 130
- "fseek() fseeko() Reposition File Position" on page 133
- "fsetpos() Set File Position" on page 136
- "fwrite() Write Items" on page 145
- "rewind() Adjust Current File Position" on page 275
- "wfopen() —Open Files" on page 497
- "<stdio.h>" on page 16
- open() API in the APIs in the i5/OS Information Center.

fprintf() — Write Formatted Data to a Stream

Format

```
#include <stdio.h>
int fprintf(FILE *stream, const char *format-string, argument-list);
```

Language Level: ANSI

Threadsafe: Yes.

Locale Sensitive: The behavior of this function might be affected by the LC_CTYPE and LC_NUMERIC categories of the current locale. The behavior might also be affected by the LC_UNI_CTYPE category of the current locale if LOCALETYPE(*LOCALEUCS2) or LOCALETYPE(*LOCALEUTF) is specified on the compilation command. For more information, see "Understanding CCSIDs and Locales" on page 524.

Description

The fprintf() function formats and writes a series of characters and values to the output stream. The fprintf() function converts each entry in argument-list, if any, and writes to the stream according to the corresponding format specification in the format-string.

The format-string has the same form and function as the format-string argument for the printf() function.

Return Value

The fprintf() function returns the number of bytes that are printed or a negative value if an output

For information about errno values for fprintf(), see "printf() — Print Formatted Characters" on page 228.

Example that uses fprintf()

This example sends a line of asterisks for each integer in the array count to the file myfile. The number of asterisks that are printed on each line corresponds to an integer in the array.

```
#include <stdio.h>
int count [10] = \{1, 5, 8, 3, 0, 3, 5, 6, 8, 10\};
int main(void)
  int i,j;
  FILE *stream;
  stream = fopen("mylib/myfile", "w");
                 /* Open the stream for writing */
   for (i=0; i < sizeof(count) / sizeof(count[0]); i++)</pre>
     for (j = 0; j < count[i]; j++)
        fprintf(stream,"*");
                 /* Print asterisk
                                               */
        fprintf(stream, "\n");
                 /* Move to the next line
                                               */
   fclose (stream);
/******* Output should be similar to: ********
****
*****
****
*****
*****
******
*/
```

- "fscanf() Read Formatted Data" on page 132
- "fwprintf() Format Data as Wide Characters and Write to a Stream" on page 142
- "printf() Print Formatted Characters" on page 228
- "sprintf() Print Formatted Data to Buffer" on page 351
- "vfprintf() Print Argument Data to Stream" on page 424
- "vprintf() Print Argument Data" on page 431
- "vsprintf() Print Argument Data to Buffer" on page 435
- "<stdio.h>" on page 16

fputc() — Write Character

Format

```
#include <stdio.h>
int fputc(int c, FILE *stream);
```

Language Level: ANSI

Threadsafe: Yes.

Description

The fputc() function converts c to an unsigned char and then writes c to the output *stream* at the current position and advances the file position appropriately. If the stream is opened with one of the append modes, the character is appended to the end of the stream.

The fputc() function is identical to putc(); it always is defined as a function call; it is never replaced by a macro.

Return Value

The fputc() function returns the character that is written. A return value of EOF indicates an error.

The value of errno can be set to:

Value Meaning

ECONVERT

A conversion error occurred.

ENOTWRITE

The file is not open for write operations.

EPUTANDGET

A write operation that was not permitted occurred after a read operation.

ERECIO

The file is open for record I/O.

ESTDERR

stderr cannot be opened.

ESTDOUT

stdout cannot be opened.

EIOERROR

A non-recoverable I/O error occurred.

EIORECERR

A recoverable I/O error occurred.

The fputc() function is not supported for files that are opened with type=record.

Example that uses fputc()

This example writes the contents of buffer to a file that is called *myfile*.

Note: Because the output occurs as a side effect within the second expression of the for statement, the statement body is null.

- "fgetc() Read a Character" on page 98
- "putc() putchar() Write a Character" on page 238
- "<stdio.h>" on page 16

_fputchar - Write Character

Format

```
#include <stdio.h>
int _fputchar(int c);
```

Language Level: Extension

Threadsafe: Yes.

Description

_fputchar writes the single character c to the stdout stream at the current position. It is equivalent to the following fputc call:

```
fputc(c, stdout);
```

For portability, use the ANSI/ISO fputc function instead of _fputchar.

Return Value

_fputchar returns the character written. A return value of EOF indicates that a write error has occurred. Use ferror and feof to tell whether this is an error condition or the end of the file.

For information about errno values for _fputchar, see "fputc() — Write Character" on page 118.

Example that uses _fputchar()

This example writes the contents of buffer to stdout:

```
#include <stdio.h>
int main(void)
{
    char buffer[80];
    int i,ch = 1;
    for (i = 0; i < 80; i++)
        buffer[i] = 'c';
    for (i = 0; (i < 80) && (ch != EOF); i++)
        ch = _fputchar(buffer[i]);
    printf("\n");
    return 0;
}</pre>
```

The output should be similar to:

Related Information:

- "getc() getchar() Read a Character" on page 151
- "fputc() Write Character" on page 118
- "putc() putchar() Write a Character" on page 238
- "<stdio.h>" on page 16

fputs() — Write String

Format

```
#include <stdio.h>
int fputs(const char *string, FILE *stream);
```

Language Level: ANSI

Threadsafe: Yes.

Description

The fputs() function copies *string* to the output *stream* at the current position. It does not copy the null character (\0) at the end of the string.

Return Value

The fputs() function returns EOF if an error occurs; otherwise, it returns a non-negative value.

The fputs() function is not supported for files that are opened with type=record.

For information about errno values for fputs (), see "fputc() — Write Character" on page 118.

Example that uses fputs()

This example writes a string to a stream.

```
#include <stdio.h>
#define NUM ALPHA 26
int main(void)
 FILE * stream;
 int num;
  /* Do not forget that the '\0' char occupies one character */
  static char buffer[NUM ALPHA + 1] = "abcdefghijklmnopqrstuvwxyz";
  if ((stream = fopen("mylib/myfile", "w")) != NULL )
     /* Put buffer into file */
     if ( (num = fputs( buffer, stream )) != EOF )
       /* Note that fputs() does not copy the \0 character */
      printf( "Total number of characters written to file = %i\n", num );
       fclose( stream );
    else /* fputs failed */
      perror( "fputs failed" );
  }
 else
     perror( "Error opening myfile" );
```

- "fgets() Read a String" on page 101
- "fputws() Write Wide-Character String" on page 124
- "gets() Read a Line" on page 155
- "puts() Write a String" on page 240
- "<stdio.h>" on page 16

fputwc() — Write Wide Character

Format

```
#include <wchar.h>
#include <stdio.h>
wint t fputwc(wint t wc, FILE *stream);
```

Language Level: ANSI

Threadsafe: Yes.

Locale Sensitive: The behavior of this function might be affected by the LC_CTYPE category of the current locale. It might also be affected by the LC_UNI_CTYPE category of the current locale if LOCALETYPE(*LOCALEUCS2) or LOCALETYPE(*LOCALEUTF) is specified on the compilation command. This function is not available when LOCALETYPE(*CLD) is specified on the compilation command. For more information, see "Understanding CCSIDs and Locales" on page 524.

Integrated File System Interface: This function is not available when SYSIFCOPT(*NOIFSIO) is specified on the compilation command.

Wide Character Function: See "Wide Characters" on page 527 for more information.

Description

The fputwc() function writes the wide character wc to the output stream pointed to by stream at the current position. It also advances the file position indicator appropriately. If the file cannot support positioning requests, or if the stream was opened with append mode, the character is appended to the stream.

Using non-wide-character functions with the fputwc() function on the same stream will result in undefined behavior. After calling the fputwc() function, delete the buffer or reposition the stream pointer before calling a read function for the stream. After reading from the stream, delete the buffer or reposition the stream pointer before calling the fputwc() function, unless EOF has been reached.

Note: If the current locale is changed between subsequent operations on the same stream, undefined results can occur.

Return Value

The fputwc() function returns the wide character that is written. If a write error occurs, the error indicator for the stream is set, and the fputwc() function returns WEOF. If an encoding error occurs during conversion from wide character to a multibyte character, fputwc() sets errno to EILSEQ and returns WEOF.

For information about errno values for putw(), see "fputc() — Write Character" on page 118.

Example that uses fputwc()

This example opens a file and uses the fputwc() function to write wide characters to the file.

```
#include <stdio.h>
#include <stdlib.h>
#include <wchar.h>
#include <errno.h>
int main(void)
  FILE
       *stream;
  wchar_t *wcs = L"A character string.";
  if (NULL == (stream = fopen("fputwc.out", "w")))
     printf("Unable to open: \"fputwc.out\".\n");
     exit(1);
  for (i = 0; wcs[i] != L' \setminus 0'; i++) {
     errno = 0;
     if (WEOF == fputwc(wcs[i], stream)) {
       printf("Unable to fputwc() the wide character.\n"
             "wcs[%d] = 0x%.41x\n", i, wcs[i]);
       if (EILSEQ == errno)
          printf("An invalid wide character was encountered.\n");
       exit(1);
     }
  fclose(stream);
  return 0;
  /**********************
     The output file fputwc.out should contain:
     A character string.
```

- "fgetwc() Read Wide Character from Stream" on page 102
- "fputc() Write Character" on page 118
- "fputwc() Write Wide Character" on page 122
- "putc() putchar() Write a Character" on page 238
- "putwchar() Write Wide Character to stdout" on page 243
- "putwc() Write Wide Character" on page 241
- "<stdio.h>" on page 16
- "<wchar.h>" on page 18

fputws() — Write Wide-Character String

Format

```
#include <wchar.h>
#include <stdio.h>
int fputws(const wchar_t *wcs, FILE *stream);
```

Language Level: XPG4

Threadsafe: Yes.

Locale Sensitive: The behavior of this function might be affected by the LC_CTYPE category of the current locale. It might also be affected by the LC_UNI_CTYPE category of the current locale if

LOCALETYPE(*LOCALEUCS2) or LOCALETYPE(*LOCALEUTF) is specified on the compilation command. This function is not available when LOCALETYPE(*CLD) is specified on the compilation command. For more information, see "Understanding CCSIDs and Locales" on page 524.

Integrated File System Interface: This function is not available when SYSIFCOPT(*NOIFSIO) is specified on the compilation command.

Wide Character Function: See "Wide Characters" on page 527 for more information.

Description

The fputws() function writes the wide-character string wcs to a stream. It does not write the ending null wide characters.

Using non-wide-character functions with the fputws() function on the same stream will result in undefined behavior. After calling the fputws () function, flush the buffer or reposition the stream pointer before calling a read function for the stream. After a read operation, flush the buffer or reposition the stream pointer before calling the fputws() function, unless EOF has been reached.

Note: If the current locale is changed between subsequent operations on the same stream, undefined results can occur.

Return Value

The fputws() function returns a non-negative value if successful. If a write error occurs, the error indicator for the stream is set, and the fputws () function returns -1. If an encoding error occurs in converting the wide characters to multibyte characters, the fputws () function sets errno to EILSEQ and returns -1.

For information about errno values for fputws(), see "fputc() — Write Character" on page 118.

Example that uses fputws()

This example opens a file and writes a wide-character string to the file using the fgetws () function.

```
#include <stdio.h>
#include <stdlib.h>
#include <wchar.h>
#include <errno.h>
int main(void)
  FILE
        *stream;
  wchar t *wcs = L"This test string should not return -1";
  if (NULL == (stream = fopen("fputws.out", "w"))) {
   printf("Unable to open: \"fputws.out\".\n");
     exit(1);
  }
  errno = 0;
   if (EOF == fputws(wcs, stream)) {
     printf("Unable to complete fputws() function.\n");
     if (EILSEQ == errno)
        printf("An invalid wide character was encountered.\n");
     exit(1);
  fclose(stream);
  return 0;
   /**********************
     The output file fputws.out should contain:
     This test string should not return -1
   **********************************
}
```

- "fgetws() Read Wide-Character String from Stream" on page 104
- "fputs() Write String" on page 121
- "fputwc() Write Wide Character" on page 122
- "puts() Write a String" on page 240
- "<stdio.h>" on page 16
- "<wchar.h>" on page 18

fread() — Read Items

Format

```
#include <stdio.h>
size_t fread(void *buffer, size_t size, size_t count, FILE *stream);
```

Language Level: ANSI

Threadsafe: Yes.

Description

The fread() function reads up to *count* items of *size* length from the input *stream* and stores them in the given *buffer*. The position in the file increases by the number of bytes read.

Return Value

The fread() function returns the number of full items successfully read, which can be less than *count* if an error occurs, or if the end-of-file is met before reaching *count*. If *size* or *count* is 0, the fread() function returns zero, and the contents of the array and the state of the stream remain unchanged.

The value of errno can be set to:

Value Meaning

EGETANDPUT

A read operation that was not permitted occurred after a write operation.

ENOREC

Record is not found.

ENOTREAD

The file is not open for read operations.

ERECIO

The file is open for record I/O.

ESTDIN

stdin cannot be opened.

ETRUNC

Truncation occurred on the operation.

EIOERROR

A non-recoverable I/O error occurred.

EIORECERR

A recoverable I/O error occurred.

Use the ferror() and feof() functions to distinguish between a read error and an end-of-file.

When using fread() for record input, set size to 1 and count to the maximum expected length of the record, to obtain the number of bytes. If you do not know the record length, you should set size to 1 and count to a large value. You can read only one record at a time when using record I/O.

Example that uses fread()

This example attempts to read NUM_ALPHA characters from the file *myfile*. If there are any errors with either fread() or fopen(), a message is printed.

```
#include <stdio.h>
#define NUM ALPHA 26
int main(void)
  FILE * stream;
                 /* number of characters read from stream */
  int num;
  /* Do not forget that the '\0' char occupies one character too! */
 char buffer[NUM ALPHA + 1];
  if (( stream = fopen("mylib/myfile", "r"))!= NULL )
    memset(buffer, 0, sizeof(buffer));
    num = fread( buffer, sizeof( char ), NUM ALPHA, stream );
    if ( num ) { /* fread success */
     printf( "Number of characters has been read = %i\n", num );
     printf( "buffer = %s\n", buffer );
      fclose( stream );
   else { /* fread failed */
      if ( ferror(stream) )
                              /* possibility 1 */
        perror( "Error reading myfile" );
     else if (feof(stream)) /* possibility 2 */
        perror( "EOF found" );
    }
 else
   perror( "Error opening myfile" );
}
```

- "feof() Test End-of-File Indicator" on page 95
- "ferror() Test for Read/Write Errors" on page 95
- "fopen() Open Files" on page 109
- "fwrite() Write Items" on page 145
- "<stdio.h>" on page 16

free() — Release Storage Blocks

Format

#include <stdlib.h>
void free(void *ptr);

Language Level: ANSI

Threadsafe: Yes.

Description

The free() function frees a block of storage. The *ptr* argument points to a block that is previously reserved with a call to the calloc(), malloc(), realloc(), _C_TS_calloc(), _C_TS_malloc(), _C_TS_realloc(), or _C_TS_malloc64() functions. The number of bytes freed is the number of bytes specified when you reserved (or reallocated, in the case of the realloc() function) the block of storage. If *ptr* is NULL, free() simply returns.

Notes:

- 1. All heap storage is associated with the activation group of the calling routine. As such, storage should be allocated and deallocated within the same activation group. It is not valid to allocate heap storage within one activation group and deallocate that storage from a different activation group. For more information about activation groups, see the ILE Concepts manual.
- 2. Attempting to free a block of storage not allocated with calloc(), malloc(), or realloc() (or previously freed storage) can affect the subsequent reserving of storage and lead to undefined results. Storage that is allocated with the ILE bindable API CEEGTST can be freed with free().
- To use **teraspace** storage instead of single-level store storage without changing the C source code, specify the TERASPACE(*YES *TSIFC) parameter on the compiler command. This maps the free() library function to _C_TS_free(), its teraspace storage counterpart.
- Note: If a C2M1211 or C2M1212 message is generated from the free() function, refer to "Diagnosing C2M1211/C2M1212 Message Problems" on page 549 for more information.

Return Value

There is no return value.

Example that uses free()

This example uses the calloc() function to allocate storage for x array elements, and then calls the free() function to free them.

```
#include <stdio.h>
#include <stdlib.h>
int main(void)
 long * array;
                /* start of the array
 long * index; /* index variable
 int i;
                /* index variable
                /* number of entries of the array */
 int num;
 printf( "Enter the size of the array\n" );
 scanf( "%i", &num );
 /* allocate num entries */
 if ( (index = array = calloc( num, sizeof( long ))) != NULL )
   for ( i = 0; i < num; ++i )
                                        /* put values in array
      *index++ = i;
                                        /* using pointer notation */
    free( array );
                                        /* deallocates array
 else
 { /* Out of storage */
   perror( "Error: out of storage" );
   abort();
}
```

Related Information

- "calloc() Reserve and Initialize Storage" on page 55
- "_C_Quickpool_Debug() Modify Quick Pool Memory Manager Characteristics" on page 66
- "_C_Quickpool_Init() Initialize Quick Pool Memory Manager" on page 68
- "_C_Quickpool_Report() Generate Quick Pool Memory Manager Report" on page 70
- "Heap Memory" on page 536

- "malloc() Reserve Storage Block" on page 194
- "realloc() Change Reserved Storage Block Size" on page 263
- "<stdlib.h>" on page 17

freopen() — Redirect Open Files

Format

#include <stdio.h>
FILE *freopen(const char *filename, const char *mode, FILE *stream);

Language Level: ANSI

Threadsafe: Yes.

Description

The freopen() function closes the file that is currently associated with *stream* and reassigns *stream* to the file that is specified by *filename*. The freopen() function opens the new file associated with *stream* with the given *mode*, which is a character string specifying the type of access requested for the file. You can also use the freopen() function to redirect the standard stream files stdin, stdout, and stderr to files that you specify.

For database files, if *filename* is an empty string, the freopen() function closes and reopens the stream to the new open mode, rather than reassigning it to a new file or device. You can use the freopen() function with no file name specified to change the mode of a standard stream from text to binary without redirecting the stream, for example:

```
fp = freopen("", "rb", stdin);
```

You can use the same method to change the mode from binary back to text.

You cannot use the freopen() function with *filename* as an empty string in modules created with SYSIFCOPT(*IFSIO).

Return Value

The freopen() function returns a pointer to the newly opened stream. If an error occurs, the freopen() function closes the original file and returns a NULL pointer value.

The value of errno can be set to:

Value Meaning

EBADF

The file pointer or descriptor is not valid.

EBADMODE

The file mode that is specified is not valid.

EBADNAME

The file name that is specified is not valid.

ENOENT

No file or library.

ENOTOPEN

The file is not open.

EIOERROR

A non-recoverable I/O error occurred.

130 ILE C/C++ Runtime Library Functions 7.1

EIORECERR

A recoverable I/O error occurred.

Example that uses freopen()

This example closes the *stream1* data stream and reassigns its stream pointer. *stream1* and *stream2* will have the same value, but they will not necessarily have the same value as *stream*.

```
#include <stdio.h>
#define MAX_LEN 100
int main(void)
  FILE *stream, *stream1, *stream2;
  char line[MAX LEN], *result;
  int i;
   stream = fopen("mylib/myfile","r");
   if ((result = fgets(line,MAX_LEN,stream)) != NULL)
       printf("The string is %s\n", result);
   /* Change all spaces in the line to '*'. */
   for (i=0; i<=sizeof(line); i++)</pre>
     if (line[i] == ' ')
        line[i] = '*';
   stream1 = stream;
   stream2 = freopen("", "w+", stream1);
   fputs( line, stream2 );
   fclose( stream2);
}
```

Related Information

- "fclose() Close Stream" on page 91
- "fopen() Open Files" on page 109
- "<stdio.h>" on page 16

frexp() — Separate Floating-Point Value

Format

```
#include <math.h>
double frexp(double x, int *expptr);
```

Language Level: ANSI

Threadsafe: Yes.

Description

The frexp() function breaks down the floating-point value x into a term m for the mantissa and another term n for the exponent. It is done such that $x=m*2^n$, and the absolute value of m is greater than or equal to 0.5 and less than 1.0 or equal to 0. The frexp() function stores the integer exponent n at the location to which expptr points.

Return Value

The frexp() function returns the mantissa term m. If x is 0, frexp() returns 0 for both the mantissa and exponent. The mantissa has the same sign as the argument x. The result of the frexp() function cannot have a range error.

Example that uses frexp()

This example separates the floating-point value of x, 16.4, into its mantissa 0.5125, and its exponent 5. It stores the mantissa in y and the exponent in n.

```
#include <math.h>
#include <stdio.h>
int main(void)
  double x, m;
  int n;
  x = 16.4;
  m = frexp(x, n);
  printf("The mantissa is %lf and the exponent is %d\n", m, n);
/******* Output should be similar to: ********
The mantissa is 0.512500 and the exponent is 5
```

Related Information

- "ldexp() Multiply by a Power of Two" on page 177
- "modf() Separate Floating-Point Value" on page 221
- "<math.h>" on page 8

fscanf() — Read Formatted Data

Format

```
#include <stdio.h>
int fscanf (FILE *stream, const char *format-string, argument-list);
```

Language Level: ANSI

Threadsafe: Yes.

Locale Sensitive: The behavior of this function might be affected by the LC_CTYPE and LC_NUMERIC categories of the current locale. The behavior might also be affected by the LC_UNI_CTYPE category of the current locale if LOCALETYPE(*LOCALEUCS2) or LOCALETYPE(*LOCALEUTF) is specified on the compilation command. For more information, see "Understanding CCSIDs and Locales" on page 524.

Description

The fscanf() function reads data from the current position of the specified stream into the locations that are given by the entries in argument-list, if any. Each entry in argument-list must be a pointer to a variable with a type that corresponds to a type specifier in *format-string*.

The format-string controls the interpretation of the input fields and has the same form and function as the format-string argument for the scanf() function.

Return Value

The fscanf() function returns the number of fields that it successfully converted and assigned. The return value does not include fields that the fscanf() function read but did not assign.

The return value is EOF if an input failure occurs before any conversion, or the number of input items assigned if successful.

Example that uses fscanf()

This example opens the file *myfile* for reading and then scans this file for a string, a long integer value, a character, and a floating-point value.

```
#include <stdio.h>
#define MAX LEN 80
int main(void)
  FILE *stream;
  long 1;
  float fp;
  char s[MAX LEN + 1];
  char c;
  stream = fopen("mylib/myfile", "r");
  /* Put in various data. */
  fscanf(stream, "%s", &s [0]);
  fscanf(stream, "%1d", &1);
fscanf(stream, "%c", &c);
fscanf(stream, "%f", &fp);
  printf("string = %s\n", s);
  printf("long double = %ld\n", 1);
  printf("char = %c\n", c);
  printf("float = %f\n", fp);
****** abcdefghijklmnopqrstuvwxyz 343.2 ********
******************* expected output is: ************
string = abcdefghijklmnopqrstuvwxyz
long double = 343
char = .
float = 2.000000
*/
```

Related Information

- "fprintf() Write Formatted Data to a Stream" on page 116
- "fwscanf() Read Data from Stream Using Wide Character" on page 146
- "scanf() Read Data" on page 329
- "sscanf() Read Data" on page 354
- "swscanf() Read Wide Character Data" on page 406
- "wscanf() Read Data Using Wide-Character Format String" on page 503
- "<stdio.h>" on page 16

fseek() — fseeko() — Reposition File Position

Format

```
#include <stdio.h>
int fseek(FILE *stream, long int offset, int origin);
int fseeko(FILE *stream, off_t offset, int origin);
```

Language Level: ANSI

Threadsafe: Yes.

Integrated File System Interface: The fseeko() function is not available when SYSIFCOPT(*NOIFSIO) is specified on the compilation command.

Description

The fseek() and fseeko() functions change the current file position that is associated with stream to a new location within the file. The next operation on stream takes place at the new location. On a stream open for update, the next operation can be either a reading or a writing operation.

The fseeko() function is identical to fseek() except that the offset argument is of type off_t.

The *origin* must be one of the following constants that are defined in <stdio.h>:

Origin Definition

SEEK SET

Beginning of file

SEEK_CUR

Current position of file pointer

SEEK_END

End of file

For a binary stream, you can also change the position beyond the end of the file. An attempt to position before the beginning of the file causes an error. If successful, the fseek() or fseeko() function clears the end-of-file indicator, even when origin is SEEK_END, and undoes the effect of any preceding the ungetc() function on the same stream.

Note: For streams opened in text mode, the fseek() and fseeko() functions have limited use because some system translations (such as those between carriage-return-line-feed and new line) can produce unexpected results. The only fseek() and fseeko() operations that can be relied upon to work on streams opened in text mode are seeking with an offset of zero relative to any of the origin values, or seeking from the beginning of the file with an offset value returned from a call to the ftell()or ftello() functions. Calls to the ftell() and ftello() functions are subject to their restrictions.

Return Value

The fseek() or fseeko function returns 0 if it successfully moves the pointer. A nonzero return value indicates an error. On devices that cannot seek, such as terminals and printers, the return value is nonzero.

The value of errno can be set to:

Value Meaning

EBADF

The file pointer or descriptor is invalid.

EBADSEEK

Bad offset for a seek operation.

ENODEV

Operation was attempted on a wrong device.

ENOTOPEN

The file is not open.

ERECIO

The file is open for record I/O.

ESTDERR

stderr cannot be opened.

ESTDIN

stdin cannot be opened.

ESTDOUT

stdout cannot be opened.

EIOERROR

A non-recoverable I/O error occurred.

EIORECERR

A recoverable I/O error occurred.

The fseek() and fseeko() functions are not supported for files that are opened with type=record.

Example that uses fseek()

This example opens a file myfile for reading. After performing input operations, fseek() moves the file pointer to the beginning of the file.

```
#include <stdio.h>
#define MAX LEN 10
int main(void)
   FILE *stream;
  char buffer[MAX_LEN + 1];
   int result;
   int i;
  char ch;
   stream = fopen("mylib/myfile", "r");
   for (i = 0; (i < (sizeof(buffer)-1) &&
       ((ch = fgetc(stream)) != EOF) && (ch != '\n')); i++)
         buffer[i] = ch;
   result = fseek(stream, OL, SEEK SET); /* moves the pointer to the */
                                          /* beginning of the file
   if (result == 0)
     printf("Pointer successfully moved to the beginning of the file.\n");
     printf("Failed moving pointer to the beginning of the file.\n");
}
```

Related Information

- "ftell() ftello() Get Current Position" on page 137
- "fgetpos() Get File Position" on page 99
- "fsetpos() Set File Position" on page 136
- "rewind() Adjust Current File Position" on page 275
- "ungetc() Push Character onto Input Stream" on page 419
- "fseek() fseeko() Reposition File Position" on page 133
- "<stdio.h>" on page 16

fsetpos() — Set File Position

Format

#include <stdio.h>
int fsetpos(FILE *stream, const fpos_t *pos);

Language Level: ANSI

Threadsafe: Yes.

Description

The fsetpos() function moves any file position that is associated with *stream* to a new location within the file according to the value pointed to by *pos*. The value of *pos* was obtained by a previous call to the fgetpos() library function.

If successful, fsetpos() clears the end-of-file indicator, and undoes the effect of any previous ungetc() function on the same stream.

After the fsetpos() call, the next operation on a stream in update mode can be input or output.

Return Value

If fsetpos() successfully changes the current position of the file, it returns 0. A nonzero return value indicates an error.

The value of errno can be set to:

Value Meaning

EBADF

The file pointer or descriptor is invalid.

EBADPOS

The position that is specified is not valid.

EINVAL

The value specified for the argument is not correct. You might receive this errno when you compile your program with *IFSIO, and you are working with a file in the QSYS file system. For example, "/qsys.lib/qtemp.lib/myfile.file/mymem.mbr"

ENODEV

Operation was attempted on a wrong device.

ENOPOS

No record at the specified position.

ERECIO

The file is open for record I/O.

ESTDERR

stderr cannot be opened.

ESTDIN

stdin cannot be opened.

ESTDOUT

stdout cannot be opened.

EIOERROR

A non-recoverable I/O error occurred.

EIORECERR

A recoverable I/O error occurred.

The fsetpos() function cannot be used for files that are opened with type=record. Also, the fsetpos() function can only support setting the position to the beginning of the file if:

- · your program is compiled with *IFSIO, and
- you are working on a file in the QSYS file system.

Example that uses fsetpos()

This example opens a file mylib/myfile for reading. After performing input operations, fsetpos() moves the file pointer to the beginning of the file and rereads the first byte.

```
#include <stdio.h>
FILE *stream;
int main(void)
   int retcode;
   fpos t pos;
  char ptr[20]; /* existing file 'mylib/myfile' has 20 byte records */
   int i;
   /* Open file, get position of file pointer, and read first record */
  stream = fopen("mylib/myfile", "rb");
   fgetpos(stream, Point-of-Sale);
   if (!fread(ptr,sizeof(ptr),1,stream))
  perror("fread error");
else printf("1st record: %s\n", ptr);
   /* Perform another read operation on the second record
   /* - the value of 'pos' changes
   if (!fread(ptr,sizeof(ptr),1,stream))
       perror("fread error");
  else printf("2nd record: %s\n", ptr);
   /* Re-set pointer to start of file and re-read first record */
   fsetpos(stream, Point-of-Sale);
   if (!fread(ptr,sizeof(ptr),1,stream))
       perror("fread error");
  else printf("1st record again: %s\n", ptr);
   fclose(stream);
```

Related Information

- "fgetpos() Get File Position" on page 99
- "fseek() fseeko() Reposition File Position" on page 133
- "ftell() ftello() Get Current Position"
- "rewind() Adjust Current File Position" on page 275
- "<stdio.h>" on page 16

ftell() — ftello() — Get Current Position

Format

```
#include <stdio.h>
long int ftell(FILE *stream);
off t ftello(FILE *stream);
```

Language Level: ANSI

Threadsafe: Yes.

Integrated File System Interface: The ftello() function is not available when SYSIFCOPT(*NOIFSIO) is specified on the compilation command.

Description

The ftell() and ftello() functions find the current position of the file associated with *stream*. For a fixed-length binary file, the value that is returned is an offset relative to the beginning of the *stream*.

For file in the QSYS library system, the ftell() and ftello() functions return a relative value for fixed-format binary files and an encoded value for other file types. This encoded value must be used in calls to the fseek() and fseeko() functions to positions other than the beginning of the file.

Return Value

The ftell() and ftello() functions return the current file position. On error, ftell() and ftello() return -1, cast to long and off_t respectively, and set errno to a nonzero value.

The value of errno can be set to:

Value Meaning

ENODEV

Operation was attempted on a wrong device.

ENOTOPEN

The file is not open.

ENUMMBRS

The file is open for multi-member processing.

ENUMRECS

Too many records.

ERECIO

The file is open for record I/O.

ESTDERR

stderr cannot be opened.

ESTDIN

stdin cannot be opened.

ESTDOUT

stdout cannot be opened.

EIOERROR

A non-recoverable I/O error occurred.

EIORECERR

A recoverable I/O error occurred.

The ftell() and ftello() functions are not supported for files that are opened with type=record.

Example that uses ftell()

This example opens the file **mylib/myfile** for reading. It reads enough characters to fill half of the buffer and prints out the position in the stream and the buffer.

```
#include <stdio.h>
#define NUM ALPHA 26
#define NUM CHAR
int main(void)
  FILE * stream;
  int i;
  char ch;
  char buffer[NUM ALPHA];
  long position;
  if (( stream = fopen("mylib/myfile", "r")) != NULL )
    /* read into buffer */
    for ( i = 0; ( i < NUM\_ALPHA/2 ) && ((buffer[i] = fgetc(stream)) != EOF ); ++i ) if (i==NUM\_CHAR-1) /* We want to be able to position the */
                                          /* file pointer to the character in */
                                          /* position NUM CHAR
            position = ftell(stream);
    buffer[i] = '\0';
  } printf("Current file position is %d\n", position);
    printf("Buffer contains: %s\n", buffer);
```

Related Information

- "fseek() fseeko() Reposition File Position" on page 133
- "fgetpos() Get File Position" on page 99
- "fopen() Open Files" on page 109
- "fsetpos() Set File Position" on page 136
- "<stdio.h>" on page 16

fwide() — Determine Stream Orientation

Format

```
#include <stdio.h>
#include <wchar.h>
int fwide(FILE *stream, int mode);
```

Language Level: ANSI

Threadsafe: Yes.

Locale Sensitive: This function is not available when LOCALETYPE(*CLD) is specified on the compilation command.

Integrated File System Interface: This function is not available when SYSIFCOPT(*NOIFSIO) is specified on the compilation command.

Description

The fwide() function determines the orientation of the stream pointed to by stream. If mode is greater than 0, the fwide() function first attempts to make the stream wide oriented. If mode is less than 0, the fwide() function first attempts to make the stream byte oriented. Otherwise, *mode* is 0, and the fwide() function does not alter the orientation of the stream.

Note: If the orientation of the stream has already been determined, the fwide() function does not change it.

Return Value

If, after the call, the stream has wide orientation, the fwide() function returns a value greater than 0. If the stream has byte orientation, it returns a value less than 0. If the stream has no orientation, it returns 0.

Example that uses fwide()

```
#include <stdio.h>
#include <math.h>
#include <wchar.h>
void check orientation(FILE *stream)
  int rc;
                            /* check the orientation */
  rc = fwide(stream,0);
  if (rc<0)
     printf("Stream has byte orientation.\n");
  } else if (rc>0) {
   printf("Stream has wide orientation.\n");
   } else {
     printf("Stream has no orientation.\n");
  }
  return;
int main(void)
  FILE *stream;
  /* Demonstrate that fwide can be used to set the orientation,
     but cannot change it once it has been set. */
  stream = fopen("test.dat", "w");
  printf("After opening the file: ");
  check_orientation(stream);
  fwide(stream, -1);
                          /* Make the stream byte oriented */
  printf("After fwide(stream, -1): ");
  check orientation(stream);
                           /* Try to make the stream wide oriented */
  fwide(stream, 1);
  printf("After fwide(stream, 1): ");
  check orientation(stream);
  fclose(stream);
  printf("Close the stream\n");
  /* Check that a wide character output operation sets the orientation
     as expected. */
  stream = fopen("test.dat","w");
  printf("After opening the file: ");
  check orientation(stream);
  fwprintf(stream, L"pi = %.5f\n", 4* atan(1.0));
  printf("After fwprintf(): ");
  check orientation(stream);
  fclose(stream);
  return 0;
  The output should be similar to :
     After opening the file: Stream has no orientation.
     After fwide(stream, -1): Stream has byte orientation. After fwide(stream, 1): Stream has byte orientation.
     Close the stream
     After opening the file: Stream has no orientation.
     After fwprintf(): Stream has wide orientation.
   }
Related Information

    "fgetwc() — Read Wide Character from Stream" on page 102

• "fgetws() — Read Wide-Character String from Stream" on page 104
• "fputwc() — Write Wide Character" on page 122

    "fputws() — Write Wide-Character String" on page 124
```

• "<stdio.h>" on page 16 • "<wchar.h>" on page 18

fwprintf() — Format Data as Wide Characters and Write to a Stream

Format

#include <stdio.h> #include <wchar.h> int fwprintf(FILE *stream, const wchar t *format, argument-list);

Language Level: ANSI

Threadsafe: Yes.

Locale Sensitive: The behavior of this function might be affected by the LC CTYPE and LC NUMERIC categories of the current locale, and might also be affected by the LC_UNI_CTYPE and LC_UNI_NUMERIC categories of the current locale if LOCALETYPE(*LOCALEUCS2) or LOCALETYPE(*LOCALEUTF) is specified on the compilation command. This function is not available when LOCALETYPE(*CLD) is specified on the compilation command. For more information, see "Understanding CCSIDs and Locales" on page 524.

Integrated File System Interface: This function is not available when SYSIFCOPT(*NOIFSIO) is specified on the compilation command.

Wide Character Function: See "Wide Characters" on page 527 for more information.

Description

The fwprintf() function writes output to the stream pointed to by stream, under control of the wide string pointed to by format. The format string specifies how subsequent arguments are converted for output.

The fwprintf() function converts each entry in argument-list according to the corresponding wide-character format specifier in format.

If insufficient arguments exist for the format, the behavior is undefined. If the format is exhausted while arguments remain, the fwprintf() function evaluates the excess arguments, but otherwise ignores them. The fwprintf() function returns when it encounters the end of the format string.

The format comprises zero or more directives: ordinary wide characters (not %) and conversion specifications. Conversion specifications are processed as if they were replaced in the format string by wide-character strings. The wide-character strings are the result of fetching zero or more subsequent arguments and then converting them, if applicable, according to the corresponding conversion specifier. The fwprintf() function then writes the expanded wide-character format string to the output stream.

The format for the fwprintf() function has the same form and function as the format string for printf(), with the following exceptions:

- %c (without an l prefix) converts an integer argument to wchar_t, as if by calling the btowc() function.
- %s (without an l prefix) converts an array of multibyte characters to an array of wchar_t, as if by calling the mbrtowc() function. The array is written up to, but not including, the terminating null character, unless the precision specifies a shorter output.
- %ls and %S write an array of wchar_t. The array is written up to, but not including, the ending null character, unless the precision specifies a shorter output.
- · Any width or precision specified for %c, %s, %ls, and %S indicates the number of characters rather than the number of bytes.

If a conversion specification is invalid, the behavior is undefined.

If any argument is, or points to, a union or an aggregate (except for an array of char type using %s conversion, an array of wchar_t type using %ls conversion, or a pointer using %p conversion), the behavior is undefined.

In no case does a nonexistent, or small field width, cause truncation of a field; if the conversion result is wider than the field width, the field is expanded to contain the conversion result.

Note: When you write wide characters, the file should be opened in binary mode, or opened with the o_ccsid or codepage parameters. This ensures that no conversions occur on the wide characters.

Return Value

The fwprintf() function returns the number of wide characters transmitted. If an output error occurred, it returns a negative value.

Example that uses fwprintf()

```
#include <stdio.h>
#include <wchar.h>
#include <locale.h>
int count [10] = \{1, 5, 8, 3, 0, 3, 5, 6, 8, 10\};
int main(void)
   int i,j;
                                         /* Open the stream for writing */
   FILE *stream:
   if (NULL == (stream = fopen("/QSYS.LIB/LIB.LIB/WCHAR.FILE/WCHAR.MBR", "wb")))
      perror("fopen error");
   for (i=0; i < sizeof(count) / sizeof(count[0]); i++)</pre>
      for (j = 0; j < count[i]; j++)
         fwprintf(stream, L"*");  /* Print asterisk
fwprintf(stream, L"\n");  /* Move to the next line
   fclose (stream);
/* The member WCHAR of file WCHAR will contain:
   ****
   ******
   ***
   ***
   ******
   ******
```

Unicode example that uses fwprintf()

```
#include <stdio.h>
#include <stdlib.h>
#include <locale.h>
/* This program is compile LOCALETYPE(*LOCALEUCS2) and
/* SYSIFCOPT(*IFSIO)
int main(void)
    FILE *stream;
                          /* UNICODE X */
    wchar_t wc = 0x0058;
   char \overline{c}1 = 'c';
   char *s1 = "123";
   wchar_t ws[4];
    setlocale(LC ALL,
     "/QSYS.LIB/EN_US.LOCALE"); /* a CCSID 37 locale */
    ws[0] = 0x0041;
                         /* UNICODE A */
    ws[1] = (wchar t)0x0042;
                              /* UNICODE B
                                   /* UNICODE C
    ws[2] = (wchar_t)0x0043;
   ws[3] = (wchar t)0x0000;
    stream = fopen("myfile.dat", "wb+");
    /* Ic and Is take wide char as input and just copies then */
    /* to the file. So the file would look like this
    /* after the below fwprintf statement:
                                                             */
    /* 0058002000200020004100420043
    /* 0020 is UNICODE blank
    fwprintf(stream, L"%lc %ls",wc,ws);
    /* c and s take multibyte as input and produce UNICODE
    /* In this case c1 and s1 are CCSID 37 characters based
                                                             */
    /* on the setlocale above. So the characters are
                                                             */
    /* converted from CCSID 37 to UNICODE and will look
                                                             */
    /* like this in hex after the following fwprintf
                                                             */
    /* statement: 0063002000200020003100320033
    /* 0063 is a UNICODE c 0031 is a UNICODE 1 and so on
    fwprintf(stream, L"%c %s",c1,s1);
    /* Now lets try width and precision. 61s means write
    /* 6 wide characters so we will pad with 3 UNICODE
    /* blanks and %.2s means write no more then 2 wide
                                                           */
    /* characters. So we get an output that looks like
                                                           */
    /* this: 00200020002000410042004300310032
    fwprintf(stream, L"%61s%.2s",ws,s1);
```

Related Information

- "fprintf() Write Formatted Data to a Stream" on page 116
- "printf() Print Formatted Characters" on page 228
- "vfprintf() Print Argument Data to Stream" on page 424
- "vprintf() Print Argument Data" on page 431
- "btowc() Convert Single Byte to Wide Character" on page 53
- "mbrtowc() Convert a Multibyte Character to a Wide Character (Restartable)" on page 200
- "vfwprintf() Format Argument Data as Wide Characters and Write to a Stream" on page 427
- "vswprintf() Format and Write Wide Characters to Buffer" on page 438
- "wprintf() Format Data as Wide Characters and Print" on page 502
- "<stdarg.h>" on page 14
- "<wchar.h>" on page 18

fwrite() — Write Items

Format

```
#include <stdio.h>
size t fwrite(const void *buffer, size t size, size t count,
                 FILE *stream);
```

Language Level: ANSI

Threadsafe: Yes.

Description

The fwrite() function writes up to *count* items, each of *size* bytes in length, from *buffer* to the output stream.

Return Value

The fwrite() function returns the number of full items successfully written, which can be fewer than count if an error occurs.

When using fwrite() for record output, set size to 1 and count to the length of the record to obtain the number of bytes written. You can only write one record at a time when using record I/O.

The value of errno can be set to:

Value Meaning

ECONVERT

A conversion error occurred.

ENOTWRITE

The file is not open for write operations.

EPAD Padding occurred on a write operation.

EPUTANDGET

An illegal write operation occurred after a read operation.

ESTDERR

stderr cannot be opened.

ESTDIN

stdin cannot be opened.

ESTDOUT

stdout cannot be opened.

ETRUNC

Truncation occurred on I/O operation.

EIOERROR

A non-recoverable I/O error occurred.

EIORECERR

A recoverable I/O error occurred.

Example that uses fwrite()

This example writes NUM long integers to a stream in binary format.

```
#include <stdio.h>
#define NUM 100

int main(void)
{
   FILE *stream;
   long list[NUM];
   int numwritten;
   int i;

   stream = fopen("MYLIB/MYFILE", "w+b");

   /* assign values to list[] */
   for (i=0; i<=NUM; i++)
        list[i]=i;

   numwritten = fwrite(list, sizeof(long), NUM, stream);
   printf("Number of items successfully written = %d\n", numwritten);
}</pre>
```

Related Information

- "fopen() Open Files" on page 109
- "fread() Read Items" on page 126
- "<stdio.h>" on page 16

fwscanf() — Read Data from Stream Using Wide Character

Format

```
#include <stdio.h>
#include <wchar.h>
int fwscanf(FILE *stream, const wchar_t *format, argument-list);
```

Language Level: ANSI

Threadsafe: Yes.

Locale Sensitive: The behavior of this function might be affected by the LC_CTYPE and LC_NUMERIC categories of the current locale. It might also be affected by the LC_UNI_CTYPE and LC_UNI_NUMERIC categories of the current locale if LOCALETYPE(*LOCALEUCS2) or LOCALETYPE(*LOCALEUTF) is specified on the compilation command. This function is not available when LOCALETYPE(*CLD) is specified on the compilation command. For more information, see "Understanding CCSIDs and Locales" on page 524.

Integrated File System Interface: This function is not available when SYSIFCOPT(*NOIFSIO) is specified on the compilation command.

Wide Character Function: See "Wide Characters" on page 527 for more information.

Description

The fwscanf() function reads input from the stream pointed to by *stream*, under control of the wide string pointed to by *format*. The format string specifies the admissible input sequences and how they are to be converted for assignment. To receive the converted input, the fwscanf() function uses subsequent arguments as pointers to the objects.

Each argument in *argument-list* must point to a variable with a type that corresponds to a type specifier in format.

If insufficient arguments exist for the format, the behavior is undefined. If the format is exhausted while arguments remain, the fwscanf() function evaluates the excess arguments, but otherwise ignores them.

The format consists of zero or more directives: one or more white-space wide characters; an ordinary wide character (neither % nor a white-space wide character); or a conversion specification. Each conversion specification is introduced by a %.

The format has the same form and function as the format string for the scanf()function, with the following exceptions:

- %c (with no l prefix) converts one or more wchar_t characters (depending on precision) to multibyte characters, as if by calling wortomb().
- %lc and %C convert one or more wchar_t characters (depending on precision) to an array of wchar_t.
- %s (with no 1 prefix) converts a sequence of non-white-space wchar_t characters to multibyte characters, as if by calling the wcrtomb() function. The array includes the ending null character.
- %ls and %S copy an array of wchar_t, including the ending null wide character, to an array of wchar_t.

If the data is from stdin, and stdin has not been overridden, the data is assumed to be in the CCSID of the job. The data is converted as required by the format specifications. If the file that is being read is not opened with file mode rb, then invalid conversion can occur.

If a conversion specification is invalid, the behavior is undefined. If the fwscanf() function encounters end-of-file during input, conversion is ended. If end-of-file occurs before the fwscanf() function reads any characters matching the current directive (other than leading white space, where permitted), execution of the current directive ends with an input failure. Otherwise, unless execution of the current directive terminates with a matching failure, execution of the following directive (other than %n, if any) ends with an input failure.

The fwscanf() function leaves trailing white space (including new-line wide characters) unread, unless matched by a directive. You cannot determine the success of literal matches and suppressed assignments other than through the %n directive.

Return Value

The fwscanf() function returns the number of input items assigned, which can be fewer than provided for, in the event of an early matching failure.

If an input failure occurs before any conversion, the fwscanf() function returns EOF.

Example that uses fwscanf()

This example opens the file myfile.dat for input, and then scans this file for a string, a long integer value, a character, and a floating-point value.

```
#include <stdio.h>
#include <wchar.h>
#define MAX_LEN
                      80
int main(void)
  FILE *stream;
  long 1;
   float fp;
  char s[MAX LEN+1];
  char c;
  stream = fopen("myfile.dat", "r");
   /* Read data from file. */
   fwscanf(stream, L"%s", &s[0]);
  fwscanf(stream, L"%1d", &1);
fwscanf(stream, L"%c", &c);
fwscanf(stream, L"%f", &fp);
   printf("string = %s\n", s);
  printf("long integer = %ld\n", 1);
  printf("char = %c\n", c);
  printf("float = %f\n", fp);
   return 0;
   /**************
      If myfile.dat contains:
     abcdefghijklmnopqrstuvwxyz 343.2.
     The output should be:
     string = abcdefghijklmnopqrstuvwxyz
     long integer = 343
     char = .
     float = 2.000000
   }
```

Unicode example that uses fwscanf()

This example reads a Unicode string from unicode.dat and prints it to the screen. The example is compiled with LOCALETYPE(*LOCALEUCS2) SYSIFCOPT(*IFSIO):

```
#include <stdio.h>
#include <wchar.h>
#include <locale.h>
void main(void)
{
FILE *stream;
wchar_t buffer[20];
stream=fopen("unicode.dat","rb");

fwscanf(stream,L"%ls", buffer);
wprintf(L"The string read was :%ls\n",buffer);

fclose(stream);
}

/* If the input in unicode.dat is :
ABC
and ABC is in unicode which in hex would be 0x0041, 0x0042, 0x0043
then the output will be similar to:
The string read was :ABC
*/
```

Related Information

- "fscanf() Read Formatted Data" on page 132
- "fwprintf() Format Data as Wide Characters and Write to a Stream" on page 142
- "scanf() Read Data" on page 329
- "swprintf() Format and Write Wide Characters to Buffer" on page 404
- "swscanf() Read Wide Character Data" on page 406
- "wscanf() Read Data Using Wide-Character Format String" on page 503
- "<stdio.h>" on page 16
- "<wchar.h>" on page 18

gamma() — Gamma Function

Format

#include <math.h>
double gamma(double x);

Language Level: ILE C Extension

Threadsafe: Yes.

Description

The gamma() function computes the natural logarithm of the absolute value of G(x) ($\ln(|G(x)|)$), where

$$G(x) = \int_{0}^{\infty} e^{-t} \times t^{x-1} dt$$

The argument x must be a positive real value.

Return Value

The gamma() function returns the value of ln(|G(x)|). If x is a negative value, errno is set to EDOM. If the result causes an overflow, gamma() returns HUGE_VAL and sets errno to ERANGE.

Example that uses gamma()

This example uses gamma() to calculate ln(|G(x)|), where x = 42.

Related Information

- "Bessel Functions" on page 50
- "erf() erfc() Calculate Error Functions" on page 87
- "<math.h>" on page 8

gcvt - Convert Floating-Point to String

Format

```
#include <stdlib.h>
char * gcvt(double value, int ndec, char *buffer);
```

Note: The gcvt function is supported only for C++, not for C.

Language Level: Extension

Threadsafe: Yes.

Locale Sensitive: The behavior of this function might be affected by the LC_CTYPE and LC_NUMERIC categories of the current locale. For more information, see "Understanding CCSIDs and Locales" on page 524.

Description

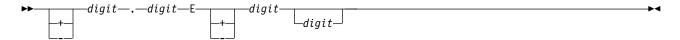
_gcvt() converts a floating-point value to a character string pointed to by *buffer*. The *buffer* should be large enough to hold the converted value and a null character (\0) that _gcvt() automatically adds to the end of the string. There is no provision for overflow.

_gcvt() attempts to produce *ndec* significant digits in FORTRAN F format. Failing that, it produces *ndec* significant digits in FORTRAN E format. Trailing zeros might be suppressed in the conversion if they are insignificant.

A FORTRAN F number has the following format:



A FORTRAN E number has the following format:



_gcvt also converts infinity values to the string INFINITY.

Return Value

_gcvt() returns a pointer to the string of digits. If it cannot allocate memory to perform the conversion, _gcvt() returns an empty string and sets errno to ENOMEM.

Example that uses _gcvt()

This example converts the value -3.1415e3 to a character string and places it in the character array buffer1.

```
#include <stdio.h>
#include <stdlib.h>
int main(void)
{
    char buffer1[10];
    _gcvt(-3.1415e3, 7, buffer1);
    printf("The first result is %s \n", buffer1);
    return 0;
}
```

The output should be:

The first result is -3141.5

Related Information:

• "<stdlib.h>" on page 17

getc() - getchar() - Read a Character

Format

```
#include <stdio.h>
int getc(FILE *stream);
int getchar(void);
```

Language Level: ANSI

Threadsafe: No. #undef getc or #undef getchar allows the getc or getchar function to be called instead of the macro version of these functions. The functions are threadsafe.

Description

The getc() function reads a single character from the current *stream* position and advances the *stream* position to the next character. The getchar() function is identical to getc(stdin).

The difference between the getc() and fgetc() functions is that getc() can be implemented so that its arguments can be evaluated multiple times. Therefore, the *stream* argument to getc() should not be an expression with side effects.

Return Value

The getc() and getchar() functions return the character read. A return value of EOF indicates an error or end-of-file condition. Use ferror() or feof() to determine whether an error or an end-of-file condition occurred.

The value of errno can be set to:

Value Meaning

EBADF

The file pointer or descriptor is not valid.

ECONVERT

A conversion error occurred.

EGETANDPUT

An illegal read operation occurred after a write operation.

EIOERROR

A non-recoverable I/O error occurred.

EIORECERR

A recoverable I/O error occurred.

The getc() and getchar() functions are not supported in record mode.

Example that uses getc()

This example gets a line of input from the stdin stream. You can also use getc(stdin) instead of getchar() in the for statement to get a line of input from stdin.

```
#include <stdio.h>
#define LINE 80
int main(void)
 char buffer[LINE+1];
  int i;
  int ch;
 printf( "Please enter string\n" );
  /* Keep reading until either:
     1. the length of LINE is exceeded or
    2. the input character is EOF or
    3. the input character is a new-line character
  for ( i = 0; ( i < LINE ) && (( ch = getchar()) != EOF) &&
              ( ch !='\n' ); ++i )
   buffer[i] = ch;
 buffer[i] = '\0'; /* a string should always end with '\0'! */
 printf( "The string is %s\n", buffer );
```

Related Information

- "fgetc() Read a Character" on page 98
- "fgetwc() Read Wide Character from Stream" on page 102
- "gets() Read a Line" on page 155
- "getwc() Read Wide Character from Stream" on page 156

- "getwchar() Get Wide Character from stdin" on page 158
- "putc() putchar() Write a Character" on page 238
- "ungetc() Push Character onto Input Stream" on page 419
- "<stdio.h>" on page 16

getenv() — Search for Environment Variables

Format

```
#include <stdlib.h>
char *getenv(const char *varname);
```

Language Level: ANSI

Threadsafe: Yes.

Job CCSID Interface: All character data sent to this function is expected to be in the CCSID of the job. All character data returned by this function is in the CCSID of the job. See "Understanding CCSIDs and Locales" on page 524 for more information.

Description

The getenv() function searches the list of environment variables for an entry corresponding to varname.

Return Value

The getenv() function returns a pointer to the string containing the value for the specified *varname* in the current environment. If getenv() cannot find the environment string, NULL is returned, and errno is set to indicate the error.

Example that uses getenv()

```
#include <stdlib.h>
#include <stdlib.h>

/* Where the environment variable 'PATH' is set to a value. */
int main(void)
{
   char *pathvar;
   pathvar = getenv("PATH");
   printf("pathvar=%s",pathvar);
}
```

Related Information

- "<stdlib.h>" on page 17
- "putenv() Change/Add Environment Variables" on page 239
- Environment Variable APIs in the APIs topic in the i5/OS Information Center.

_GetExcData() — Get Exception Data

Format

```
#include <signal.h>
void _GetExcData(_INTRPT_Hndlr_Parms_T *parms);
```

Language Level: ILE C Extension

Threadsafe: Yes.

Job CCSID Interface: All character data sent to this function is expected to be in the CCSID of the job. All character data returned by this function is in the CCSID of the job. See "Understanding CCSIDs and Locales" on page 524 for more information.

Description

The _GetExcData() function returns information about the current exception from within a C signal handler. The caller of the GetExcData() function must allocate enough storage for a structure of type _INTRPT_Hndlr_Parms_T. If the GetExcData() function is called from outside a signal handler, the storage pointed to by parms is not updated.

This function is not available when SYSIFCOPT(*ASYNCSIGNAL) is specified on the compilation commands. When SYSIFCOPT(*ASYNCSIGNAL) is specified, a signal handler established with the ILE C signal() function has no way to access any exception information that might have caused the signal handler to be invoked. An extended signal handler established with the sigaction() function, however, does have access to this exception information. The extended signal handler has the following function prototype:

```
void func( int signo, siginfo t *info, void *context )
```

The exception information is appended to the siginfo t structure, which is then passed as the second parameter to the extended signal handler.

The siginfo t structure is defined in signal.h. The exception-related data follows the si sigdata field in the siginfo tstructure. You can address it from the se data field of the sigdata t structure.

The format of the exception data appended to the siginfo t structure is defined by the INTRPT Hndlr Parms T structure in except.h.

Return Value

There is no return value.

Example that uses _GetExcData()

This example shows how exceptions from MI library functions can be monitored and handled using a signal handling function. The signal handler my_signal_handler is registered before the rslvsp() function signals a 0x2201 exception. When a SIGSEGV signal is raised, the signal handler is called. If an 0x2201 exception occurred, the signal handler calls the QUSRCRTS API to create a space.

```
#include <signal.h>
#include <QSYSINC/MIH/RSLVSP>
#include <QSYSINC/H/QUSCRTUS>
#include <string.h>
#define CREATION SIZE 65500
void my signal handler(int sig) {
   _INTRPT_Hndlr_Parms_T excp_data;
                         error code = 0;
   /* Check the message id for exception 0x2201 */
   _GetExcData(&excp_data);
   if (!memcmp(excp data.Msg Id, "MCH3401", 7))
      QUSCRTUS ("MYSPACE QTEMP
               "MYSPACE
               CREATION SIZE,
               "\0",
               "*ALL
               "MYSPACE example for Programmer's Reference
               &error code);
}
```

Related Information

- "signal() Handle Interrupt Signals" on page 345
- "<except.h>" on page 4

gets() — Read a Line

Format

```
#include <stdio.h>
char *gets(char *buffer);
```

Language Level: ANSI

Threadsafe: Yes.

Description

The gets() function reads a line from the standard input stream stdin and stores it in *buffer*. The line consists of all characters up to but not including the first new-line character (\n) or EOF. The gets() function then replaces the new-line character, if read, with a null character (\0) before returning the line.

Return Value

If successful, the gets() function returns its argument. A NULL pointer return value indicates an error, or an end-of-file condition with no characters read. Use the ferror() function or the feof() function to determine which of these conditions occurred. If there is an error, the value that is stored in *buffer* is undefined. If an end-of-file condition occurs, *buffer* is not changed.

Example that uses gets()

This example gets a line of input from stdin.

```
#include <stdio.h>
#define MAX_LINE 100
int main(void)
{
   char line[MAX_LINE];
   char *result;

   printf("Please enter a string:\n");
   if ((result = gets(line)) != NULL)
        printf("The string is: %s\n", line);
   else if (ferror(stdin))
        perror("Error");
}
```

Related Information

- "fgets() Read a String" on page 101
- "fgetws() Read Wide-Character String from Stream" on page 104
- "feof() Test End-of-File Indicator" on page 95
- "ferror() Test for Read/Write Errors" on page 95
- "fputs() Write String" on page 121
- "getc() getchar() Read a Character" on page 151
- "puts() Write a String" on page 240
- "<stdio.h>" on page 16

getwc() — Read Wide Character from Stream

Format

```
#include <stdio.h>
#include <wchar.h>
wint_t getwc(FILE *stream);
```

Language Level: ANSI

Threadsafe: Yes.

Locale Sensitive: The behavior of this function might be affected by the LC_CTYPE category of the current locale. It might also be affected by the LC_UNI_CTYPE category of the current locale if LOCALETYPE(*LOCALEUCS2) or LOCALETYPE(*LOCALEUTF) is specified on the compilation command. This function is not available when LOCALETYPE(*CLD) is specified on the compilation command. For more information, see "Understanding CCSIDs and Locales" on page 524.

Integrated File System Interface: This function is not available when SYSIFCOPT(*NOIFSIO) is specified on the compilation command.

Wide Character Function: See "Wide Characters" on page 527 for more information.

Description

The getwc() function reads the next multibyte character from stream, converts it to a wide character, and advances the associated file position indicator for stream.

The getwc() function is equivalent to the fgetwc() function except that, if it is implemented as a macro, it can evaluate *stream more* than once. Therefore, the argument should never be an expression with side effects.

If the current locale is changed between subsequent read operations on the same stream, undefined results can occur. Using non-wide-character functions with the getwc() function on the same stream results in undefined behavior.

After calling the getwc() function, flush the buffer or reposition the stream pointer before calling a write function for the stream, unless EOF has been reached. After a write operation on the stream, flush the buffer or reposition the stream pointer before calling the getwc() function.

Return Value

The getwc() function returns the next wide character from the input stream, or WEOF. If an error occurs, the getwc() function sets the error indicator. If the getwc() function encounters the end-of-file, it sets the EOF indicator. If an encoding error occurs during conversion of the multibyte character, the getwc() function sets errno to EILSEQ.

Use the ferror() or feof() functions to determine whether an error or an EOF condition occurred. EOF is only reached when an attempt is made to read past the last byte of data. Reading up to and including the last byte of data does not turn on the EOF indicator.

For information about errno values for getwc(), see "fgetwc() — Read Wide Character from Stream" on page 102.

Example that uses getwc()

```
#include <stdio.h>
#include <stdlib.h>
#include <wchar.h>
#include <errno.h>
int main(void)
  FILE *stream;
  wint_t wc;
  if (NULL == (stream = fopen("getwc.dat", "r"))) {
     printf("Unable to open: \"getwc.dat\"\n");
     exit(1);
  }
  errno = 0;
  while (WEOF != (wc = getwc(stream)))
     printf("wc = %lc\n", wc);
  if (EILSEQ == errno) {
     printf("An invalid wide character was encountered.\n");
     exit(1);
  fclose(stream);
  return 0;
  /*****************
     Assuming the file getwc.dat contains:
     Hello world!
     The output should be similar to:
     wc = H
     wc = e
     wc = 1
     wc = 1
  }
```

Related Information

- "fgetwc() Read Wide Character from Stream" on page 102
- "getwchar() Get Wide Character from stdin"
- "getc() getchar() Read a Character" on page 151
- "putwc() Write Wide Character" on page 241
- "ungetwc() Push Wide Character onto Input Stream" on page 421
- "<stdio.h>" on page 16
- "<wchar.h>" on page 18

getwchar() — Get Wide Character from stdin

Format

```
#include <wchar.h>
wint_t getwchar(void);
```

Language Level: ANSI

Threadsafe: Yes.

Locale Sensitive: The behavior of this function might be affected by the LC_CTYPE category of the current locale. It might also be affected by the LC UNI CTYPE category of the current locale if LOCALETYPE(*LOCALEUCS2) or LOCALETYPE(*LOCALEUTF) is specified on the compilation command. This function is not available when LOCALETYPE(*CLD) is specified on the compilation command. For more information, see "Understanding CCSIDs and Locales" on page 524.

Integrated File System Interface: This function is not available when SYSIFCOPT(*NOIFSIO) is specified on the compilation command.

Wide Character Function: See "Wide Characters" on page 527 for more information.

Description

The getwchar() function reads the next multibyte character from stdin, converts it to a wide character, and advances the associated file position indicator for stdin. A call to the getwchar() function is equivalent to a call to getwc(stdin).

If the current locale is changed between subsequent read operations on the same stream, undefined results can occur. Using non-wide-character functions with the getwchar() function on stdin results in undefined behavior.

Return Value

The getwchar() function returns the next wide character from stdin or WEOF. If the getwchar() function encounters EOF, it sets the EOF indicator for the stream and returns WEOF. If a read error occurs, the error indicator for the stream is set, and the getwchar() function returns WEOF. If an encoding error occurs during the conversion of the multibyte character to a wide character, the getwchar() function sets errno to EILSEQ and returns WEOF.

Use the ferror() or feof() functions to determine whether an error or an EOF condition occurred. EOF is only reached when an attempt is made to read past the last byte of data. Reading up to and including the last byte of data does not turn on the EOF indicator.

For information about errno values for getwchar(), see "fgetwc() — Read Wide Character from Stream" on page 102.

Example that uses getwchar()

This example uses the getwchar() to read wide characters from the keyboard, then prints the wide characters.

```
#include <errno.h>
#include <stdio.h>
#include <stdlib.h>
#include <wchar.h>
int main(void)
  wint t wc;
  errno = 0;
  while (WEOF != (wc = getwchar()))
     printf("wc = %lc\n", wc);
  if (EILSEQ == errno) {
     printf("An invalid wide character was encountered.\n");
     exit(1);
  return 0;
  /**********************
     Assuming you enter: abcde
     The output should be:
     wc = a
     wc = b
     WC = C
     wc = d
     wc = e
  **************************************
}
```

Related Information

- "fgetc() Read a Character" on page 98
- "fgetwc() Read Wide Character from Stream" on page 102
- "fgetws() Read Wide-Character String from Stream" on page 104
- "getc() getchar() Read a Character" on page 151
- "getwc() Read Wide Character from Stream" on page 156
- "ungetwc() Push Wide Character onto Input Stream" on page 421
- "<wchar.h>" on page 18

gmtime() — Convert Time

Format

```
#include <time.h>
struct tm *gmtime(const time_t *time);
```

Language Level: ANSI

Threadsafe: No. Use gmtime r() instead.

Description

The gmtime() function breaks down the *time* value, in seconds, and stores it in a *tm* structure, defined in <time.h>. The value *time* is usually obtained by a call to the time() function.

The fields of the tm structure include:

```
tm_sec
```

Seconds (0-61)

```
tm_min
       Minutes (0-59)
tm_hour
       Hours (0-23)
tm_mday
       Day of month (1-31)
tm_mon
       Month (0-11; January = 0)
tm_year
       Year (current year minus 1900)
tm_wday
       Day of week (0-6; Sunday = 0)
tm_yday
       Day of year (0-365; January 1 = 0)
tm isdst
       Zero if daylight saving time is not in effect; positive if daylight saving time is in effect; negative if
```

Return Value

The gmtime() function returns a pointer to the resulting tm structure.

the information is not available.

Notes:

- 1. The range (0-61) for tm_sec allows for as many as two leap seconds.
- 2. The gmtime() and localtime() functions can use a common, statically allocated buffer for the conversion. Each call to one of these functions might alter the result of the previous call.
- 3. Calendar time is the number of seconds that have elapsed since EPOCH, which is 00:00:00, January 1, 1970 Universal Coordinate Time (UTC).

Example that uses gmtime()

This example uses the gmtime() function to adjust a time_t representation to a Coordinated Universal Time character string, and then converts it to a printable string using the asctime() function.

Related Information

- "asctime() Convert Time to Character String" on page 39
- "asctime_r() Convert Time to Character String (Restartable)" on page 41

- "ctime() Convert Time to Character String" on page 71
- "ctime64() Convert Time to Character String" on page 73
- "ctime64_r() Convert Time to Character String (Restartable)" on page 76
- "ctime_r() Convert Time to Character String (Restartable)" on page 74
- "gmtime64() Convert Time"
- "gmtime64_r() Convert Time (Restartable)" on page 166
- "gmtime_r() Convert Time (Restartable)" on page 164
- "localtime() Convert Time" on page 184
- "localtime64() Convert Time" on page 186
- "localtime64_r() Convert Time (Restartable)" on page 188
- "localtime_r() Convert Time (Restartable)" on page 187
- "mktime() Convert Local Time" on page 217
- "mktime64() Convert Local Time" on page 219
- "setlocale() Set Locale" on page 338
- "time() Determine Current Time" on page 410
- "time64() Determine Current Time" on page 411
- "<time.h>" on page 18

gmtime64() — Convert Time

Format

```
#include <time.h>
struct tm *gmtime64(const tim64_t *time);
```

Language Level: ILE C Extension

Threadsafe: No. Use gmtime64 r() instead.

Description

The gmtime64() function breaks down the *time* value, in seconds, and stores it in a *tm* structure, defined in <time.h>. The value *time* is usually obtained by a call to the time64() function.

The fields of the tm structure include:

```
tm_sec
Seconds (0-61)

tm_min
Minutes (0-59)

tm_hour
Hours (0-23)

tm_mday
Day of month (1-31)

tm_mon
Month (0-11; January = 0)

tm_year
Year (current year minus 1900)

tm_wday
Day of week (0-6; Sunday = 0)
```

```
tm_yday
```

Day of year (0-365; January 1 = 0)

tm_isdst

Zero if daylight saving time is not in effect; positive if daylight saving time is in effect; negative if the information is not available.

Return Value

The gmtime64() function returns a pointer to the resulting tm structure.

Notes:

- 1. The range (0-61) for tm_sec allows for as many as two leap seconds.
- 2. The gmtime64() and localtime64() functions can use a common, statically allocated buffer for the conversion. Each call to one of these functions might alter the result of the previous call. The asctime_r(), ctime64_r(), gmtime64_r(), and localtime64_r() functions do not use a common statically allocated buffer to hold the return string. These functions can be used in place of the asctime(), ctime64(), gmtime64(), and localtime64() functions if reentrancy is desired.
- 3. Calendar time is the number of seconds that have elapsed since EPOCH, which is 00:00:00, January 1, 1970 Universal Coordinate Time (UTC).

Example that uses gmtime64()

This example uses the gmtime64() function to adjust a time64_t representation to a Universal Coordinate Time character string and then converts it to a printable string using the asctime() function.

Related Information

- "asctime() Convert Time to Character String" on page 39
- "asctime_r() Convert Time to Character String (Restartable)" on page 41
- "ctime() Convert Time to Character String" on page 71
- "ctime64() Convert Time to Character String" on page 73
- "ctime64_r() Convert Time to Character String (Restartable)" on page 76
- "ctime_r() Convert Time to Character String (Restartable)" on page 74
- "gmtime() Convert Time" on page 160
- "gmtime_r() Convert Time (Restartable)" on page 164
- "gmtime64 r() Convert Time (Restartable)" on page 166
- "localtime() Convert Time" on page 184
- "localtime64() Convert Time" on page 186
- "localtime64_r() Convert Time (Restartable)" on page 188

- "localtime_r() Convert Time (Restartable)" on page 187
- "mktime() Convert Local Time" on page 217
- "mktime64() Convert Local Time" on page 219
- "setlocale() Set Locale" on page 338
- "time() Determine Current Time" on page 410
- "time64() Determine Current Time" on page 411
- "<time.h>" on page 18

gmtime_r() — Convert Time (Restartable)

Format

```
#include <time.h>
struct tm *gmtime_r(const time_t *time, struct tm *result);
```

Language Level: XPG4

Threadsafe: Yes.

Description

This function is the restartable version of gmtime().

The gmtime_r() function breaks down the *time* value, in seconds, and stores it in *result*. *result* is a pointer to the *tm* structure, defined in <time.h>. The value time is usually obtained by a call to the time() function.

The fields of the tm structure include:

```
tm_sec
```

Seconds (0-61)

tm_min

Minutes (0-59)

tm hour

Hours (0-23)

tm mday

Day of month (1-31)

tm_mon

Month (0-11; January = 0)

tm_year

Year (current year minus 1900)

tm_wday

Day of week (0-6; Sunday = 0)

tm_yday

Day of year (0-365; January 1 = 0)

tm_isdst

Zero if daylight saving time is not in effect; positive if daylight saving time is in effect; negative if the information is not available.

Return Value

The gmtime_r() function returns a pointer to the resulting tm structure.

164 ILE C/C++ Runtime Library Functions 7.1

Notes:

- 1. The range (0-61) for tm_sec allows for as many as two leap seconds.
- 2. The gmtime() and localtime() functions can use a common, statically allocated buffer for the conversion. Each call to one of these functions might alter the result of the previous call. The asctime_r(), ctime_r(), gmtime_r(), and localtime_r() functions do not use a common, statically allocated buffer to hold the return string. These functions can be used in place of the asctime(), ctime(), gmtime(), and localtime() functions if reentrancy is desired.
- 3. Calendar time is the number of seconds that have elapsed since EPOCH, which is 00:00:00, January 1, 1970 Universal Coordinate Time (UTC).

Example that uses gmtime_r()

This example uses the gmtime_r() function to adjust a time_t representation to a Coordinated Universal Time character string, and then converts it to a printable string using the asctime_r() function.

Related Information

- "asctime() Convert Time to Character String" on page 39
- "asctime_r() Convert Time to Character String (Restartable)" on page 41
- "ctime() Convert Time to Character String" on page 71
- "ctime64() Convert Time to Character String" on page 73
- "ctime64_r() Convert Time to Character String (Restartable)" on page 76
- "ctime_r() Convert Time to Character String (Restartable)" on page 74
- "gmtime() Convert Time" on page 160
- "gmtime64() Convert Time" on page 162
- "gmtime64_r() Convert Time (Restartable)" on page 166
- "localtime() Convert Time" on page 184
- "localtime64() Convert Time" on page 186
- "localtime64_r() Convert Time (Restartable)" on page 188
- "localtime_r() Convert Time (Restartable)" on page 187
- "mktime() Convert Local Time" on page 217
- "mktime64() Convert Local Time" on page 219
- "time() Determine Current Time" on page 410
- "time64() Determine Current Time" on page 411
- "<time.h>" on page 18

gmtime64_r() — Convert Time (Restartable)

Format

```
#include <time.h>
struct tm *gmtime64_r(const time64_t *time, struct tm *result);
```

Language Level: ILE C Extension

Threadsafe: Yes.

Description

This function is the restartable version of gmtime64().

The gmtime64_r() function breaks down the *time* value, in seconds, and stores it in *result*. *result* is a pointer to the *tm* structure, defined in <time.h>. The value *time* is usually obtained by a call to the time64() function.

The fields of the tm structure include:

```
tm sec
```

Seconds (0-61)

tm_min

Minutes (0-59)

tm_hour

Hours (0-23)

tm_mday

Day of month (1-31)

tm_mon

Month (0-11; January = 0)

tm_year

Year (current year minus 1900)

tm_wday

Day of week (0-6; Sunday = 0)

tm_yday

Day of year (0-365; January 1 = 0)

tm_isdst

Zero if daylight saving time is not in effect; positive if daylight saving time is in effect; negative if the information is not available.

Return Value

The gmtime64_r() function returns a pointer to the resulting tm structure.

Notes:

- 1. The range (0-61) for tm_sec allows for as many as two leap seconds.
- 2. The gmtime64() and localtime64() functions might use a common, statically allocated buffer for the conversion. Each call to one of these functions might alter the result of the previous call. The asctime_r(), ctime64_r(), gmtime64_r(), and localtime64_r() functions do not use a common, statically allocated buffer to hold the return string. These functions can be used in place of the asctime(), ctime64(), gmtime64(), and localtime64() functions if reentrancy is desired.

3. Calendar time is the number of seconds that have elapsed since EPOCH, which is 00:00:00, January 1, 1970 Universal Coordinate Time (UTC).

Example that uses gmtime64_r()

This example uses the gmtime64_r() function to adjust a time64_t representation to a Universal Coordinate Time character string and then converts it to a printable string using the asctime_r() function.

Related Information

- "asctime() Convert Time to Character String" on page 39
- "asctime_r() Convert Time to Character String (Restartable)" on page 41
- "ctime() Convert Time to Character String" on page 71
- "ctime64() Convert Time to Character String" on page 73
- "ctime64_r() Convert Time to Character String (Restartable)" on page 76
- "ctime_r() Convert Time to Character String (Restartable)" on page 74
- "gmtime() Convert Time" on page 160
- "gmtime64() Convert Time" on page 162
- "gmtime_r() Convert Time (Restartable)" on page 164
- "localtime() Convert Time" on page 184
- "localtime64() Convert Time" on page 186
- "localtime64_r() Convert Time (Restartable)" on page 188
- "localtime r() Convert Time (Restartable)" on page 187
- "mktime() Convert Local Time" on page 217
- "mktime64() Convert Local Time" on page 219
- "time() Determine Current Time" on page 410
- "time64() Determine Current Time" on page 411
- "<time.h>" on page 18

hypot() — Calculate Hypotenuse

Format

```
#include <math.h>
double hypot(double side1, double side2);
```

Language Level: ILE C Extension

Threadsafe: Yes.

Description

The hypot() function calculates the length of the hypotenuse of a right-angled triangle based on the lengths of two sides side1 and side2. A call to the hypot() function is equivalent to:

```
sqrt(side1 * side1 + side2 * side2);
```

Return Value

The hypot() function returns the length of the hypotenuse. If an overflow results, hypot() sets errno to ERANGE and returns the value HUGE_VAL. If an underflow results, hypot() sets errno to ERANGE and returns zero. The value of errno can also be set to EDOM.

Example that uses hypot()

This example calculates the hypotenuse of a right-angled triangle with sides of 3.0 and 4.0.

```
#include <math.h>
int main(void)
  double x, y, z;
  x = 3.0;
  y = 4.0;
  z = hypot(x,y);
  printf("The hypotenuse of the triangle with sides %lf and %lf"
         " is %lf\n", x, y, z);
/************ Output should be similar to: *********
The hypotenuse of the triangle with sides 3.000000 and 4.000000 is 5.000000
```

Related Information

- "sqrt() Calculate Square Root" on page 352
- "<math.h>" on page 8

isalnum() - isxdigit() — Test Integer Value

Format

```
#include <ctype.h>
int isalnum(int c);
/* Test for upper- or lowercase letters, or decimal digit */
int isalpha(int c);
/* Test for alphabetic character */
int iscntrl(int c);
/* Test for any control character */
int isdigit(int c);
/* Test for decimal digit */
int isgraph(int c);
/* Test for printable character excluding space */
```

```
int islower(int c);
/* Test for lowercase */
int isprint(int c);
/* Test for printable character including space */
int ispunct(int c);
/* Test for any nonalphanumeric printable character */
/* excluding space */
int isspace(int c);
/* Test for whitespace character */
int isupper(int c);
/* Test for uppercase */
int isxdigit(int c);
/* Test for hexadecimal digit */
```

Language Level: ANSI

Threadsafe: Yes.

Locale Sensitive: The behavior of these functions might be affected by the LC_CTYPE category of the current locale. For more information, see "Understanding CCSIDs and Locales" on page 524.

Description

The <ctype.h> functions listed test a character with an integer value.

Return Value

These functions return a nonzero value if the integer satisfies the test condition, or a zero value if it does not. The integer variable *c* must be representable as an unsigned char.

Note: EOF is a valid input value.

Example that uses <ctype.h> functions

This example analyzes all characters between code 0x0 and code UPPER_LIMIT, printing A for alphabetic characters, AN for alphanumerics, U for uppercase, L for lowercase, D for digits, X for hexadecimal digits, S for spaces, PU for punctuation, PR for printable characters, G for graphics characters, and C for control characters. This example prints the code if printable.

The output of this example is a 256-line table showing the characters from 0 to 255 that possess the attributes tested.

```
#include <stdio.h>
#include <ctype.h>
#define UPPER_LIMIT
                                      0xFF
int main(void)
     int ch;
     for ( ch = 0; ch <= UPPER LIMIT; ++ch )
          printf("%3d ", ch);
          printf("%#04x ", ch);
          printf("%3s ", isalnum(ch) ? "AN" : " ");
          printf("%2s", isalpha(ch)? "A" printf("%2s", isalpha(ch)? "C" printf("%2s", isdigit(ch)? "D"
          printf("%2s", isgraph(ch)
                                                          ? "G"
         printf(%2s", isgraph(ch) : " : " ");
printf("%2s", islower(ch) ? "L" : " ");
printf("%c", isprint(ch) ? ch : ' ');
printf("%3s", ispunct(ch) ? "PU" : " ");
printf("%2s", isspace(ch) ? "S" : " ");
printf("%3s", isprint(ch) ? "PR" : " ");
          printf("%2s", isupper(ch) ? "U"
printf("%2s", isxdigit(ch) ? "X"
          putchar('\n');
}
```

Related Information

- "tolower() toupper() Convert Character Case" on page 415
- "isblank() Test for Blank or Tab Character" on page 171
- "<ctype.h>" on page 3

isascii() — Test for Character Representable as ASCII Value

Format

```
#include <ctype.h>
int isascii(int c);
```

Language Level: XPG4

Threadsafe: Yes.

Locale Sensitive: The behavior of this function might be affected by the LC_CTYPE category of the current locale. This function is not available when LOCALETYPE(*CLD) is specified on the compilation command. For more information, see "Understanding CCSIDs and Locales" on page 524.

Description

The isascii() function tests if a given character, in the current locale, can be represented as a valid 7-bit US-ASCII character.

Return Value

The isascii() function returns nonzero if c, in the current locale, can be represented as a character in the 7-bit US-ASCII character set. Otherwise, it returns 0.

Example that uses isascii()

This example tests the integers from 0x7c to 0x82, and prints the corresponding character if the integer can be represented as a character in the 7–bit US-ASCII character set.

```
#include <stdio.h>
#include <ctype.h>
int main(void)
  int ch;
  for (ch = 0x7c; ch <= 0x82; ch++) {
     printf("%#04x ", ch);
     if (isascii(ch))
       printf("The character is %c\n", ch);
       printf("Cannot be represented by an ASCII character\n");
  return 0;
     The output should be:
0x7c
       The character is @
0x7d The character is '
0x7e The character is =
0x7f The character is "
0x80 Cannot be represented by an ASCII character
0x81
       The character is a
0x82
       The character is b
```

Related Information

- "isalnum() isxdigit() Test Integer Value" on page 168
- "iswalnum() to iswxdigit() Test Wide Integer Value" on page 172
- "toascii() Convert Character to Character Representable by ASCII" on page 414
- "tolower() toupper() Convert Character Case" on page 415
- "towlower() –towupper() Convert Wide Character Case" on page 417
- "<ctype.h>" on page 3

isblank() — Test for Blank or Tab Character

Format

```
#include <ctype.h>
int isblank(int c);
```

Note: The isblank() function is supported only for C++, not for C.

Language Level: Extended

Threadsafe: Yes.

Description

The isblank() function tests if a character is either the EBCDIC space or EBCDIC tab character.

Return Value

The isblank() function returns nonzero if c is either the EBCDIC space character or the EBCDIC tab character, otherwise it returns 0.

```
Example that uses isblank()
```

```
This example tests several characters using isblank().
#include <stdio.h>
#include <ctype.h>
int main(void)
  char *buf = "a b\tc";
  int i;
  for (i = 0; i < 5; i++) {
    if (isblank(buf[i]))
       printf("Character %d is not a blank.\n", i);
       printf("Character %d is a blank\n", i);
  return 0;
/************
    The output should be
Character 0 is not a blank.
Character 1 is a blank.
Character 2 is not a blank.
Character 3 is a blank.
Character 4 is not a blank.
**************************
```

Related Information

- "isalnum() isxdigit() Test Integer Value" on page 168
- "iswalnum() to iswxdigit() Test Wide Integer Value"
- "isascii() Test for Character Representable as ASCII Value" on page 170
- "tolower() toupper() Convert Character Case" on page 415
- "towlower() –towupper() Convert Wide Character Case" on page 417
- "<ctype.h>" on page 3

iswalnum() to iswxdigit() — Test Wide Integer Value

Format

```
#include <wctype.h>
int iswalnum(wint t wc);
int iswalpha(wint_t wc);
int iswcntrl(wint t wc);
int iswdigit(wint t wc);
int iswgraph(wint t wc);
int iswlower(wint_t wc);
int iswprint(wint_t wc);
int iswpunct(wint_t wc);
int iswspace(wint_t wc);
int iswupper(wint t wc);
int iswxdigit(wint_t wc);
```

Language Level: ANSI

Threadsafe: Yes.

Locale Sensitive: The behavior of these functions might be affected by the LC_CTYPE category of the current locale if LOCALETYPE(*LOCALE) is specified on the compilation command. The behavior of these functions might be affected by the LC_UNI_CTYPE category of the current locale if either the LOCALETYPE(*LOCALEUCS2) option or the LOCALETYPE(*LOCALEUTF) option is specified on the compilation command. These functions are not available when LOCALETYPE(*CLD) is specified on the compilation command. For more information, see "Understanding CCSIDs and Locales" on page 524.

Wide Character Function: See "Wide Characters" on page 527 for more information.

Description

The functions listed above, which are all declared in <wctype.h>, test a given wide integer value.

The value of *wc* must be a wide-character code corresponding to a valid character in the current locale, or must equal the value of the macro WEOF. If the argument has any other value, the behavior is undefined.

Here are descriptions of each function in this group.

iswalnum()

Test for a wide alphanumeric character.

iswalpha()

Test for a wide alphabetic character, as defined in the alpha class of the current locale.

iswcntrl()

Test for a wide control character, as defined in the cntrl class of the current locale.

iswdigit()

Test for a wide decimal-digit character: 0 through 9, as defined in the digit class of the current locale.

iswgraph()

Test for a wide printing character, not a space, as defined in the graph class of the current locale.

iswlower()

Test for a wide lowercase character, as defined in the lower class of the current locale or for which none of the iswcntrl(), iswdigit(), iswspace() functions are true.

iswprint()

Test for any wide printing character, as defined in the print class of the current locale.

iswpunct()

Test for a wide nonalphanumeric, nonspace character, as defined in the punct class of the current locale.

iswspace()

Test for a wide whitespace character, as defined in the space class of the current locale.

iswupper()

Test for a wide uppercase character, as defined in the upper class of the current locale.

iswxdigit()

Test for a wide hexadecimal digit 0 through 9, a through f, or A through F as defined in the xdigit class of the current locale.

Returned Value

These functions return a nonzero value if the wide integer satisfies the test value, or a 0 value if it does not. The value for *wc* must be representable as a wide unsigned char. WEOF is a valid input value.

Example

```
#include <stdio.h>
#include <wctype.h>
int main(void)
   int wc;
    for (wc=0; wc \leftarrow 0xFF; wc++) {
       printf("%3d", wc);
       printf(" %#4x ", wc);
       printf("%3s", iswalnum(wc) ? "AN" : " ");
       printf("%2s", iswalpha(wc) ? "A"
       printf("%2s", iswcntrl(wc) ? "C"
       printf(%2s, iswchtr(wc)
printf(%2s", iswdigit(wc)
printf(%2s", iswgraph(wc)
printf(%2s", iswlower(wc)
printf(%c", iswprint(wc)
printf(%3s", iswpunct(wc)
                                           ? "D"
                                           ? "G"
                                           ? "L"
                                           ? wc
       printf("%2s", iswspace(wc) ? "S" :
       printf("%3s", iswprint(wc) ? "PR" : " ");
       printf("%2s", iswupper(wc) ? "U" : " ");
       printf("%2s", iswxdigit(wc) ? "X"
       putchar('\n');
}
```

Related Information

• "<wctype.h>" on page 19

iswctype() — Test for Character Property

Format

```
#include <wctype.h>
int iswctype(wint_t wc, wctype_t wc_prop);
```

Language Level: ANSI

Threadsafe: Yes.

Locale Sensitive: The behavior of this function might be affected by the LC_CTYPE category of the current locale if LOCALETYPE(*LOCALE) is specified on the compilation command. The behavior of this function might be affected by the LC_UNI_CTYPE category of the current locale if either the LOCALETYPE(*LOCALEUCS2) option or the LOCALETYPE(*LOCALEUTF) option is specified on the compilation command. This function is not available when LOCALETYPE(*CLD) is specified on the compilation command. For more information, see "Understanding CCSIDs and Locales" on page 524.

Wide Character Function: See "Wide Characters" on page 527 for more information.

Description

The iswctype() function determines whether the wide character wc has the property wc_prop. If the value of wc is neither WEOF nor any value of the wide characters that corresponds to a multibyte character, the behavior is undefined. If the value of wc_prop is incorrect (that is, it is not obtained by a previous call to the wctype() function, or wc_prop has been invalidated by a subsequent call to the setlocale() function), the behavior is undefined.

Return Value

The iswctype() function returns true if the value of the wide character wc has the property wc_prop.

The following strings, alnum through to xdigit are reserved for the standard character classes. The functions are shown as follows with their equivalent isw*() function:

```
iswctype(wc, wctype("alnum"));
                                   /* is equivalent to */
                                                                 iswalnum(wc);
iswctype(wc, wctype("alpha"));
                                   /* is equivalent to */
                                                                 iswalpha(wc):
iswctype(wc, wctype("cntrl"));
                                  /* is equivalent to */
                                                                 iswcntrl(wc);
iswctype(wc, wctype("digit"));
                                   /* is equivalent to */
                                                                 iswdigit(wc);
iswctype(wc, wctype("graph"));
                                   /* is equivalent to */
                                                                 iswgraph(wc);
iswctype(wc, wctype("lower"));
                                   /* is equivalent to */
                                                                 iswlower(wc);
iswctype(wc, wctype("print"));
                                   /* is equivalent to */
                                                                 iswprint(wc);
iswctype(wc, wctype("punct"));
                                   /* is equivalent to */
                                                                 iswpunct(wc);
iswctype(wc,wctype("space"));
                                   /* is equivalent to */
                                                                 iswspace(wc);
iswctype(wc, wctype("upper"));
                                   /* is equivalent to */
                                                                 iswupper(wc);
iswctype(wc, wctype("xdigit"));
                                   /* is equivalent to */
                                                                 iswxdigit(wc);
Example that uses iswctype()
#include <stdio.h>
```

```
#include <wctype.h>
int main(void)
   int wc;
   for (wc=0; wc <= 0xFF; wc++) {
       printf("%3d", wc);
       printf(" %#4x ", wc);
       printf("%3s", iswctype(wc, wctype("alnum")) ? "AN" : " ");
       printf("%2s", iswctype(wc, wctype("alpha")) ? "A"
       printf("%2s", iswctype(wc, wctype("cntrl"))
      printf("%2s", iswctype(wc, wctype("digit"))
printf("%2s", iswctype(wc, wctype("graph"))
printf("%2s", iswctype(wc, wctype("lower"))
printf("%c", iswctype(wc, wctype("print"))
                                                             ? "D"
                                                             ? "G"
                                                             ? "L"
                                                             ? wc
       printf("%3s", iswctype(wc, wctype("punct")) ? "PU"
                                                             ? "S"
       printf("%2s", iswctype(wc, wctype("space"))
       printf("%3s", iswctype(wc, wctype("print")) ? "PR"
       printf("%2s", iswctype(wc, wctype("upper")) ? "U"
       printf("%2s", iswctype(wc, wctype("xdigit")) ? "X"
       putchar('\n');
   }
```

Related Information

- "wctype() Get Handle for Character Property Classification" on page 494
- "iswalnum() to iswxdigit() Test Wide Integer Value" on page 172
- "<wctype.h>" on page 19

_itoa - Convert Integer to String

Format

```
#include <stdlib.h>
char *_itoa(int value, char *string, int radix);
```

Note: The _itoa function is supported only for C++, not for C.

Language Level: Extension

Threadsafe: Yes.

Description

_itoa() converts the digits of the given *value* to a character string that ends with a null character and stores the result in *string*. The *radix* argument specifies the base of *value*; it must be in the range 2 to 36. If *radix* equals 10 and *value* is negative, the first character of the stored string is the minus sign (-).

Note: The space reserved for *string* must be large enough to hold the returned string. The function can return up to 33 bytes including the null character (\0).

Return Value

_i toa returns a pointer to *string*. There is no error return value.

When the string argument is NULL or the *radix* is outside the range 2 to 36, errno will be set to EINVAL.

Example that uses _itoa()

This example converts the integer value -255 to a decimal, a binary, and a hex number, storing its character representation in the array *buffer*.

```
#include <stdio.h>
#include <stdlib.h>
int main(void)
   char buffer[35];
   char *p;
   p = itoa(-255, buffer, 10);
  printf("The result of _itoa(-255) with radix of 10 is s^n, p);
p = _itoa(-255, buffer, 2);
   printf("The result of _itoa(-255) with radix of 2\n
                                                            is %s\n", p);
   p = itoa(-255, buffer, 16);
   printf("The result of _itoa(-255) with radix of 16 is %s\n", p);
   return 0;
The output should be:
      The result of _itoa(-255) with radix of 10 is -255
      The result of itoa(-255) with radix of 2
          is 1111111\overline{1}1111111111111111111100000001
      The result of _itoa(-255) with radix of 16 is ffffff01
```

Related Information:

- "_gcvt Convert Floating-Point to String" on page 150
- "_itoa Convert Integer to String" on page 175
- "_ltoa Convert Long Integer to String" on page 191
- "_ultoa Convert Unsigned Long Integer to String" on page 418
- "<stdlib.h>" on page 17

labs() — llabs() — Calculate Absolute Value of Long and Long Long Integer

```
Format (labs())
#include <stdlib.h>
long int labs(long int n);

Format (llabs())
#include <stdlib.h>
long long int llabs(long long int i);

176 ILE C/C++ Runtime Library Functions 7.1
```

Language Level: ANSI

Threadsafe: Yes.

Description

The labs() function produces the absolute value of its long integer argument n. The result might be undefined when the argument is equal to LONG_MIN, the smallest available long integer. The value LONG_MIN is defined in the limits.h> include file.

The llabs() function returns the absolute value of its long long integer operand. The result might be undefined when the argument is equal to LONG_LONG_MIN, the smallest available long integer. The value LONG_LONG_MIN is defined in the limits.h> include file.

Return Value

The labs() function returns the absolute value of *n*. There is no error return value.

The llabs() function returns the absolute value of *i*. There is no error return value.

Example that uses labs()

This example computes y as the absolute value of the long integer -41567.

```
#include <stdlib.h>
#include <stdio.h>
int main(void)
  long x, y;
  x = -41567L;
  y = labs(x);
  printf("The absolute value of %1d is %1d\n", x, y);
}
/************* Output should be similar to: ********
The absolute value of -41567 is 41567
```

Related Information

- "abs() Calculate Integer Absolute Value" on page 37
- "fabs() Calculate Floating-Point Absolute Value" on page 90
- ""on page 7

Idexp() — Multiply by a Power of Two

Format

```
#include <math.h>
double ldexp(double x, int exp);
```

Language Level: ANSI

Threadsafe: Yes.

Description

The ldexp() function calculates the value of $x * (2^{exp})$.

Return Value

The ldexp() function returns the value of $x^*(2^{exp})$. If an overflow results, the function returns +HUGE_VAL for a large result or -HUGE_VAL for a small result, and sets errno to ERANGE.

Example that uses <code>ldexp()</code>

This example computes y as 1.5 times 2 to the fifth power $(1.5*2^5)$:

Related Information

- "exp() Calculate Exponential Function" on page 89
- "frexp() Separate Floating-Point Value" on page 131
- "modf() Separate Floating-Point Value" on page 221
- "<math.h>" on page 8

Idiv() — Ildiv() — Perform Long and Long Long Division

```
Format (ldiv())
#include <stdlib.h>
ldiv_t ldiv(long int numerator, long int denominator);

Format (lldiv())
#include <stdlib.h>
lldiv_t lldiv(long long int numerator, long long int denominator);
```

Language Level: ANSI

Threadsafe: Yes. However, only the function version is threadsafe. The macro version is NOT threadsafe.

Description

The ldiv() function calculates the quotient and remainder of the division of *numerator* by *denominator*.

Return Value

The ldiv() function returns a structure of type ldiv_t, containing both the quotient (long int quot) and the remainder (long int rem). If the value cannot be represented, the return value is undefined. If *denominator* is 0, an exception is raised.

The lldiv() subroutine computes the quotient and remainder of the *numerator* parameter by the *denominator* parameter.

The <code>lldiv()</code> subroutine returns a structure of type <code>lldiv_t</code>, containing both the quotient and the remainder. The structure is defined as:

```
struct lldiv_t
{
long long int quot; /* quotient */
long long int rem; /* remainder */
};
```

If the division is inexact, the sign of the resulting quotient is that of the algebraic quotient, and magnitude of the resulting quotient is the largest long long integer less than the magnitude of the algebraic quotient. If the result cannot be represented (for example, if the *denominator* is 0), the behavior is undefined.

Example that uses ldiv()

This example uses <code>ldiv()</code> to calculate the quotients and remainders for a set of two dividends and two divisors.

```
#include <stdio.h>
#include <stdlib.h>
int main(void)
   long int num[2] = \{45, -45\};
   long int den[2] = \{7,-7\};
   ldiv_t ans; /* ldiv_t is a struct type containing two long ints:
                    'quo\overline{t}' stores quotient; 'rem' stores remainder */
   short i,j;
   printf("Results of long division:\n");
   for (i = 0; i < 2; i++)
      for (j = 0; j < 2; j++)
         ans = ldiv(num[i], den[j]);
         printf("Dividend: %6ld Divisor: %6ld", num[i], den[j]);
         printf(" Quotient: %61d Remainder: %61d\n", ans.quot, ans.rem);
}
/************ Expected output: **************
Results of long division:
Dividend: 45 Divisor: 7 Quotient: 6 Remainder: Dividend: 45 Divisor: -7 Quotient: -6 Remainder:
                                                          3
Dividend: -45 Divisor: 7 Quotient: -6 Remainder: -3
Dividend: -45 Divisor: -7 Quotient: 6 Remainder: -3
```

Related Information

- "div() Calculate Quotient and Remainder" on page 86
- "<stdlib.h>" on page 17

localeconv() — Retrieve Information from the Environment

Format

#include <locale.h>
struct lconv *localeconv(void);

Language Level: ANSI

Threadsafe: Yes.

Locale Sensitive: The behavior of this function might be affected by the LC_NUMERIC and LC_MONETARY categories of the current locale. For more information, see "Understanding CCSIDs and Locales" on page 524.

Description

The localeconv() sets the components of a structure having type struct lconv to values appropriate for the current locale. The structure might be overwritten by another call to localeconv(), or by calling the setlocale() function.

The structure contains the following elements (defaults shown are for the C locale):

Element	Purpose of Element	Default
char *decimal_point	Decimal-point character used to format non-monetary quantities.	
char *thousands_sep	Character used to separate groups of digits to the left of the decimal-point character in formatted non-monetary quantities.	****
char *grouping	String indicating the size of each group of digits in formatted non-monetary quantities. Each character in the string specifies the number of digits in a group. The initial character represents the size of the group immediately to the left of the decimal delimiter. The characters following this define succeeding groups to the left of the previous group. If the last character is not UCHAR_MAX, the grouping is repeated using the last character as the size. If the last character is UCHAR_MAX, grouping is only performed for the groups already in the string (no repetition). See Table 1 on page 182 for an example of how grouping works.	nn
char *int_curr_symbol	International currency symbol for the current locale. The first three characters contain the alphabetic international currency symbol. The fourth character (usually a space) is the character used to separate the international currency symbol from the monetary quantity.	
char *currency_symbol	Local currency symbol of the current locale.	""
char *mon_decimal_point	Decimal-point character used to format monetary quantities.	····
char *mon_thousands_sep	Separator for digits in formatted monetary quantities.	""

Element	Purpose of Element		
char *mon_grouping	String indicating the size of each group of digits in formatted monetary quantities. Each character in the string specifies the number of digits in a group. The initial character represents the size of the group immediately to the left of the decimal delimiter. The following characters define succeeding groups to the left of the previous group. If the last character is not UCHAR_MAX, the grouping is repeated using the last character as the size. If the last character is UCHAR_MAX, grouping is only performed for the groups already in the string (no repetition). See Table 1 on page 182 for an example of how grouping works.		
char *positive_sign	String indicating the positive sign used in monetary quantities.	····	
char *negative_sign	String indicating the negative sign used in monetary quantities.		
char int_frac_digits	The number of displayed digits to the right of the decimal place for internationally formatted monetary quantities.	UCHAR_MAX	
char frac_digits	Number of digits to the right of the decimal place in monetary quantities.	UCHAR_MAX	
char p_cs_precedes	1 if the currency_symbol precedes the value for a nonnegative formatted monetary quantity; 0 if it does not.	UCHAR_MAX	
char p_sep_by_space	1 if the currency_symbol is separated by a space from the value of a nonnegative formatted monetary quantity; 0 if it does not.	UCHAR_MAX	
char n_cs_precedes	1 if the currency_symbol precedes the value for a negative formatted monetary quantity; 0 if it does not.	UCHAR_MAX	
char n_sep_by_space	1 if the currency_symbol is separated by a space from the value of a negative formatted monetary quantity; 0 if it does not.	UCHAR_MAX	
char p_sign_posn	Value indicating the position of the positive_sign for a nonnegative formatted monetary quantity.	UCHAR_MAX	
char n_sign_posn	Value indicating the position of the negative_sign for a negative formatted monetary quantity.	UCHAR_MAX	

Pointers to strings with a value of "" indicate that the value is not available in the C locale or is of zero length. Elements with char types with a value of UCHAR_MAX indicate that the value is not available in the current locale.

The n_sign_posn and p_sign_posn elements can have the following values:

Value Meaning

- The quantity and currency_symbol are enclosed in parentheses.
- The sign precedes the quantity and currency_symbol.
- The sign follows the quantity and currency_symbol.
- 3 The sign precedes the currency_symbol.

4 The sign follows the currency_symbol.

Grouping Example

Table 1. Grouping Example

Locale Source	Grouping String	Number	Formatted Number
-1	0x00	123456789	123456789
3	0x0300	123456789	123,456,789
3;-1	0x03FF00	123456789	123456,789
3;2;1	0x03020100	123456789	1,2,3,4,56,789

Monetary Formatting Example:

Table 2. Monetary Formatting Example

Country	Positive Format	Negative Format	International Format
Italy	L.1.230	-L.1.230	ITL.1.230
Netherlands	F 1.234,56	F -1.234,56	NLG 1.234,56
Norway	kr1.234,56	kr1.234,56-	NOK1.234,56
Switzerland	SFRs.1,234.56	SFrx.1,234.56C	CHF 1,234.56

The above table was generated by locales with the following monetary fields:

Table 3. Monetary Fields

	Italy	Netherlands	Norway	Switzerland
int_curr_symbol	"ITL."	"NLG"	"NOK"	"CHF"
currency_symbol	"L."	"F"	"kr"	"SFrs."
mon_decimal_point	""	" " '	" "	"."
mon_thousands_sep	"."	"."	"."	" "
mon_grouping	"\3"	"\3"	"\3"	"\3"
positive_sign	""	""	""	""
negative_sign	"_"	"_"	"_"	"C"
int_frac_digits	0	2	2	2
frac_digits	0	2	2	2
p_cs_precedes	1	1	1	1
p_sep_by_space	0	1	0	0
n_cs_preceds	1	1	1	1
n_sep_by_space	0	1	0	0
p_sep_posn	1	1	1	1
n_sign_posn	1	4	2	2

Return Value

The localeconv() function returns a pointer to the structure.

Example that uses *CLD locale objects

This example prints out the default decimal point for your locale and then the decimal point for the LC_C_FRANCE locale.

```
#include <stdio.h>
#include <locale.h>

int main(void) {
    char * string;
    struct lconv * mylocale;
    mylocale = localeconv();

    /* Display default decimal point */
    printf("Default decimal point is a %s\n", mylocale->decimal_point);

    if (NULL != (string = setlocale(LC_ALL, LC_C_FRANCE))) {
        mylocale = localeconv();

        /* A comma is set to be the decimal point when the locale is LC_C_FRANCE*/
        printf("France's decimal point is a %s\n", mylocale->decimal_point);
    } else {
        printf("setlocale(LC_ALL, LC_C_FRANCE) returned <NULL>\n");
    }
    return 0;
}
```

Example that uses *LOCALE objects

```
/***********************************
This example prints out the default decimal point for
the C locale and then the decimal point for the French
locale using a *LOCALE object called
"QSYS.LIB/MYLIB.LIB/LC FRANCE.LOCALE".
Step 1: Create a French *LOCALE object by entering the command
  CRTLOCALE LOCALE('QSYS.LIB/MYLIB.LIB/LC FRANCE.LOCALE') +
           SRCFILE('QSYS.LIB/QSYSLOCALE.LIB/QLOCALESRC.FILE/ +
                    FR_FR.MBR') CCSID(297)
Step 2: Compile the following C source, specifying
        LOCALETYPE(*LOCALE) on the compilation command.
Step 3: Run the program.
#include <stdio.h>
#include <locale.h>
int main(void) {
 char * string;
 struct lconv * mylocale;
 mylocale = localeconv();
 /* Display default decimal point */
 printf("Default decimal point is a %s\n", mylocale->decimal point);
  if (NULL != (string = setlocale(LC ALL,
     "QSYS.LIB/MYLIB.LIB/LC_FRANCE.LOCALE"))) {
    mylocale = localeconv();
    /* A comma is set to be the decimal point in the French locale */
    printf("France's decimal point is a %s\n", mylocale->decimal_point);
 } else {
    printf("setlocale(LC ALL, \"QSYS.LIB/MYLIB.LIB/LC FRANCE.LOCALE\") \
           returned <NULL>\n");
  return 0;
```

Related Information

- "setlocale() Set Locale" on page 338
- "<locale.h>" on page 8

localtime() — Convert Time

Format

```
#include <time.h>
struct tm *localtime(const time t *timeval);
```

Language Level: ANSI

Threadsafe: No. Use localtime r() instead.

Locale Sensitive: The behavior of this function might be affected by the LC_TOD category of the current locale.

Description

The localtime() function converts a time value, in seconds, to a structure of type tm.

The localtime() function takes a timeval assumed to be Universal Coordinate Time (UTC) and converts it to job locale time. For this conversion localtime() checks the current locale setting for local time zone and daylight saving time (DST). If these values are not set in the current locale, localtime() gets the local time zone and daylight saving time (DST) settings from the current job. Once converted, the time is returned in a structure of type *tm*. If the DST is set in the locale but the time zone information is not, the DST information in the locale is ignored.

The time value is usually obtained by a call to the time() function.

Notes:

- 1. The gmtime() and localtime() functions can use a common, statically allocated buffer for the conversion. Each call to one of these functions might destroy the result of the previous call. The ctime_r(), gmtime_r(), and localtime_r() functions do not use a common, statically allocated buffer. These functions can be used in place of the asctime(), ctime(), gmtime() and localtime() functions if reentrancy is desired.
- 2. Calendar time is the number of seconds that have elapsed since EPOCH, which is 00:00:00, January 1, 1970 Universal Coordinate Time (UTC).

Return Value

The localtime() function returns a pointer to the structure result. There is no error return value.

Example that uses localtime()

This example queries the system clock and displays the local time.

Related Information

- "asctime() Convert Time to Character String" on page 39
- "asctime_r() Convert Time to Character String (Restartable)" on page 41
- "ctime() Convert Time to Character String" on page 71
- "ctime64() Convert Time to Character String" on page 73
- "ctime64_r() Convert Time to Character String (Restartable)" on page 76
- "ctime_r() Convert Time to Character String (Restartable)" on page 74
- "gmtime() Convert Time" on page 160
- "gmtime64() Convert Time" on page 162
- "gmtime64_r() Convert Time (Restartable)" on page 166
- "gmtime_r() Convert Time (Restartable)" on page 164
- "localtime_r() Convert Time (Restartable)" on page 187
- "localtime64() Convert Time" on page 186
- "localtime64_r() Convert Time (Restartable)" on page 188

- "mktime() Convert Local Time" on page 217
- "mktime64() Convert Local Time" on page 219
- "setlocale() Set Locale" on page 338
- "time() Determine Current Time" on page 410
- "time64() Determine Current Time" on page 411
- "<time.h>" on page 18

localtime64() — Convert Time

Format

```
#include <time.h>
struct tm *localtime64(const time64_t *timeval);
```

Language Level: ILE C Extension

Threadsafe: No. Use localtime64 r() instead.

Locale Sensitive: The behavior of this function might be affected by the LC_TOD category of the current locale.

Description

The localtime64() function converts a time value, in seconds, to a structure of type *tm*.

The localtime64() function takes a *timeval* assumed to be Universal Coordinate Time (UTC) and converts it to job locale time. For this conversion, localtime64() checks the current locale setting for local time zone and daylight saving time (DST). If these values are not set in the current locale, localtime64() gets the local time zone and daylight saving time (DST) settings from the current job. Once converted, the time is returned in a structure of type *tm*. If the DST is set in the locale but the time zone information is not, the DST information in the locale is ignored.

The time value is usually obtained by a call to the time64() function.

Notes:

- 1. The gmtime64() and localtime64() functions might use a common, statically allocated buffer for the conversion. Each call to one of these functions might alter the result of the previous call. The asctime_r(), ctime64_r(), gmtime64_r() and localtime64_r() functions do not use a common, statically allocated buffer. These functions can be used in place of the asctime(), ctime64(), gmtime64(), and localtime64() functions if thread safety is desired.
- 2. Calendar time is the number of seconds that have elapsed since EPOCH, which is 00:00:00, January 1, 1970 Universal Coordinate Time (UTC).
- 3. The supported date and time range for this function is 01/01/0001 00:00: 00 through 12/31/9999 23: 59: 59.

Return Value

The localtime64() function returns a pointer to the structure result. If the given *timeval* is out of range, a NULL pointer is returned and errno is set to EOVERFLOW.

Example that uses localtime64()

This example queries the system clock and displays the local time.

Related Information

- "asctime() Convert Time to Character String" on page 39
- "asctime_r() Convert Time to Character String (Restartable)" on page 41
- "ctime() Convert Time to Character String" on page 71
- "ctime64() Convert Time to Character String" on page 73
- "ctime64_r() Convert Time to Character String (Restartable)" on page 76
- "ctime_r() Convert Time to Character String (Restartable)" on page 74
- "gmtime() Convert Time" on page 160
- "gmtime64() Convert Time" on page 162
- "gmtime64_r() Convert Time (Restartable)" on page 166
- "gmtime_r() Convert Time (Restartable)" on page 164
- "localtime() Convert Time" on page 184
- "localtime64_r() Convert Time (Restartable)" on page 188
- "localtime_r() Convert Time (Restartable)"
- "mktime() Convert Local Time" on page 217
- "mktime64() Convert Local Time" on page 219
- "setlocale() Set Locale" on page 338
- "time() Determine Current Time" on page 410
- "time64() Determine Current Time" on page 411
- "<time.h>" on page 18

localtime_r() — Convert Time (Restartable)

Format

```
#include <time.h>
struct tm *localtime r(const time t *timeval, struct tm *result);
```

Language Level: XPG4

Threadsafe: Yes

Locale Sensitive: The behavior of this function might be affected by the LC_TOD category of the current locale.

Description

This function is the restartable version of localtime(). It is the same as localtime() except that it passes in the place to store the returned structure *result*.

Return Value

The localtime r() returns a pointer to the structure result. There is no error return value.

Example that uses localtime_r()

This example queries the system clock and displays the local time.

Related Information

- "asctime() Convert Time to Character String" on page 39
- "asctime_r() Convert Time to Character String (Restartable)" on page 41
- "ctime() Convert Time to Character String" on page 71
- "ctime_r() Convert Time to Character String (Restartable)" on page 74
- "gmtime() Convert Time" on page 160
- "gmtime_r() Convert Time (Restartable)" on page 164
- "localtime() Convert Time" on page 184
- "mktime() Convert Local Time" on page 217
- "time() Determine Current Time" on page 410
- "<time.h>" on page 18

localtime64_r() — Convert Time (Restartable)

Format

```
#include <time.h>
struct tm *localtime64 r(const time64 t *timeval, struct tm *result);
```

Language Level: ILE C Extension

Threadsafe: Yes.

Locale Sensitive: The behavior of this function might be affected by the LC_TOD category of the current locale.

Description

188 ILE C/C++ Runtime Library Functions 7.1

This function is the restartable version of localtime64(). It is the same as localtime64() except that it passes in the place to store the returned structure *result*.

Notes:

- 1. The gmtime64() and localtime64() functions might use a common, statically allocated buffer for the conversion. Each call to one of these functions might alter the result of the previous call. The asctime_r(), ctime64_r(), gmtime64_r(), and localtime64_r() functions do not use a common statically allocated buffer to hold the return string. These functions can be used in place of the asctime(), ctime64(), gmtime64(), and localtime64() functions if thread safety is desired.
- 2. Calendar time is the number of seconds that have elapsed since EPOCH, which is 00:00:00, January 1, 1970 Universal Coordinate Time (UTC).
- 3. The supported date and time range for this function is 01/01/0001 00:00:00 through 12/31/9999 23:59:59.

Return Value

The localtime64_r() function returns a pointer to the structure result. If the given *timeval* is out of range, a NULL pointer is returned and errno is set to EOVERFLOW.

Example that uses localtime64_r()

This example queries the system clock and displays the local time.

Related Information

- "asctime() Convert Time to Character String" on page 39
- "asctime_r() Convert Time to Character String (Restartable)" on page 41
- "ctime64() Convert Time to Character String" on page 73
- "ctime64_r() Convert Time to Character String (Restartable)" on page 76
- "gmtime64() Convert Time" on page 162
- "gmtime64_r() Convert Time (Restartable)" on page 166
- "localtime64() Convert Time" on page 186
- "mktime64() Convert Local Time" on page 219
- "time64() Determine Current Time" on page 411
- "<time.h>" on page 18

log() — Calculate Natural Logarithm

Format

```
#include <math.h>
double log(double x);
```

Language Level: ANSI

Threadsafe: Yes.

Description

The log() function calculates the natural logarithm (base e) of x.

Return Value

The log() function returns the computed value. If x is negative, log()sets error to EDOM and might return the value -HUGE_VAL. If x is zero, log() returns the value -HUGE_VAL, and might set error to ERANGE.

Example that uses log()

This example calculates the natural logarithm of 1000.0.

Related Information

- "exp() Calculate Exponential Function" on page 89
- "log10() Calculate Base 10 Logarithm"
- "pow() Compute Power" on page 227
- "<math.h>" on page 8

log10() — Calculate Base 10 Logarithm

Format

```
#include <math.h>
double log10(double x);
```

Language Level: ANSI

Threadsafe: Yes.

Description

The log10() function calculates the base 10 logarithm of x.

Return Value

The log10() function returns the computed value. If x is negative, log10() sets errno to EDOM and might return the value -HUGE_VAL. If x is zero, the log10() function returns the value -HUGE_VAL, and might set errno to ERANGE.

Example that uses log10()

This example calculates the base 10 logarithm of 1000.0.

```
#include <math.h>
#include <stdio.h>
int main(void)
  double x = 1000.0, y;
  y = log10(x);
  printf("The base 10 logarithm of %lf is %lf\n", x, y);
/********** Output should be similar to: ********
The base 10 logarithm of 1000.000000 is 3.000000
```

Related Information

- "exp() Calculate Exponential Function" on page 89
- "log() Calculate Natural Logarithm" on page 190
- "pow() Compute Power" on page 227
- "<math.h>" on page 8

_ltoa - Convert Long Integer to String

Format

```
#include <stdlib.h>
char * ltoa(long value, char *string, int radix);
```

Note: The _ltoa function is supported only for C++, not for C.

Language Level: Extension

Threadsafe: Yes.

Description

Itoa converts the digits of the given long integer value to a character string that ends with a null character and stores the result in string. The radix argument specifies the base of value; it must be in the range 2 to 36. If radix equals 10 and value is negative, the first character of the stored string is the minus sign (-).

Note: The space allocated for *string* must be large enough to hold the returned string. The function can return up to 33 bytes including the null character (\0).

Return Value

_ltoa returns a pointer to *string*. There is no error return value.

When the string argument is NULL or the *radix* is outside the range 2 to 36, errno will be set to EINVAL.

Example that uses _ltoa()

This example converts the integer value -255L to a decimal, a binary, and a hex value, and stores its character representation in the array *buffer*.

```
#include <stdio.h>
#include <stdlib.h>
int main(void)
   char buffer[35];
   char *p;
   p = _1toa(-255L, buffer, 10);
   printf("The result of 1 toa(-255) with radix of 10 is %s\n", p);
   p = itoa(-255L, buffer, 2);
   printf("The result of _ltoa(-255) with radix of 2\n
                                                             is %s\n", p);
   p = _itoa(-255L, buffer, 16);
   printf("The result of _ltoa(-255) with radix of 16 is s\n", p);
   return 0;
The output should be:
      The result of \_ltoa(-255) with radix of 10 is -255 The result of \_ltoa(-255) with radix of 2
           is 1111111111111111111111111100000001
```

Related Information:

- "atol() atoll() Convert Character String to Long or Long Long Integer" on page 49
- "_gcvt Convert Floating-Point to String" on page 150
- "_itoa Convert Integer to String" on page 175
- "strtol() strtol() Convert Character String to Long and Long Long Integer" on page 399
- "_ultoa Convert Unsigned Long Integer to String" on page 418

The result of ltoa(-255) with radix of 16 is ffffff01

- "wcstol() wcstoll() Convert Wide Character String to Long and Long Long Integer" on page 480
- "<stdlib.h>" on page 17

longimp() — Restore Stack Environment

Format

```
#include <setjmp.h>
void longjmp(jmp buf env, int value);
```

Language Level: ANSI

Threadsafe: Yes.

Description

The longjmp() function restores a stack environment previously saved in *env* by the setjmp() function. The setjmp() and longjmp() functions provide a way to perform a non-local goto. They are often used in signal handlers.

A call to the setjmp() function causes the current stack environment to be saved in env. A subsequent call to long, imp() restores the saved environment and returns control to a point in the program corresponding to the setjmp() call. Processing resumes as if the setjmp() call had just returned the given value.

All variables (except register variables) that are available to the function that receives control contain the values they had when longjmp() was called. The values of register variables are unpredictable. Nonvolatile auto variables that are changed between calls to the setjmp() and longjmp() functions are also unpredictable.

Note: Ensure that the function that calls the setjmp() function does not return before you call the corresponding longjmp() function. Calling longjmp() after the function calling the setjmp() function returns causes unpredictable program behavior.

The value argument must be nonzero. If you give a zero argument for value, longjmp() substitutes 1 in its place.

Return Value

The longjmp() function does not use the normal function call and return mechanisms; it has no return value.

Example that uses longjmp()

This example saves the stack environment at the statement:

```
if(setjmp(mark) != 0) ...
```

When the system first performs the if statement, it saves the environment in mark and sets the condition to FALSE because the setjmp() function returns a 0 when it saves the environment. The program prints the message:

```
setjmp has been called
```

The subsequent call to function p() causes it to call the longjmp() function. Control is transferred to the point in the main() function immediately after the call to the setjmp() function using the environment saved in the mark variable. This time, the condition is TRUE because -1 is specified in the second parameter on the longjmp() function call as the return value to be placed on the stack. The example then performs the statements in the block, prints the message "longjmp() has been called", calls the recover() function, and leaves the program.

```
#include <stdio.h>
#include <setjmp.h>
#include <stdlib.h>
jmp_buf mark;
void p(void);
void recover(void);
int main(void)
  if (setjmp(mark) != 0)
    printf("longjmp has been called\n");
    recover();
    exit(1);
  printf("setjmp has been called\n");
  printf("Calling function p()\n");
  p();
  printf("This point should never be reached\n");
}
void p(void)
  printf("Calling longjmp() from inside function p()\n");
  longjmp(mark, -1);
  printf("This point should never be reached\n");
void recover(void)
  printf("Performing function recover()\n");
setjmp has been called
Calling function p()
Calling longjmp() from inside function p()
longjmp has been called
Performing function recover()
```

Related Information

- "setjmp() Preserve Environment" on page 337
- "<setjmp.h>" on page 13

malloc() — Reserve Storage Block

Format

```
#include <stdlib.h>
void *malloc(size_t size);
```

Language Level: ANSI

Threadsafe: Yes.

Description

The malloc() function reserves a block of storage of *size* bytes. Unlike the calloc() function, malloc() does not initialize all elements to 0. The maximum size for a non-teraspace malloc() is 16711568 bytes.

Notes:

- 1. All heap storage is associated with the activation group of the calling routine. As such, storage should be allocated and deallocated within the same activation group. You cannot allocate heap storage within one activation group and deallocate that storage from a different activation group. For more information about activation groups, see the ILE Concepts manual.
- 2. To use teraspace storage instead of single-level store storage without changing the C source code, specify the TERASPACE(*YES *TSIFC) parameter on the compiler command. This maps the malloc() library function to _C_TS_malloc(), its teraspace storage counterpart. The maximum amount of Ī teraspace storage that can be allocated by each call to CTS malloc() is 2GB - 224, or 2147483424 bytes. If more than 2147483408 bytes are needed on a single request, call C TS malloc64(unsigned long long int);.
- For more information, see the *ILE Concepts* manual.
 - 3. For current statistics on the teraspace storage being used by MI programs in an activation group, call the CTS malloc info function. This function returns information including total bytes, allocated bytes and blocks, unallocated bytes and blocks, requested bytes, pad bytes, and overhead bytes. To get more detailed information about the memory structures used by the CTS malloc() and C TS malloc64() functions, call the C TS malloc debug() function. You can use the information this function returns to identify memory corruption problems.
- 4. If the Quick Pool memory manager has been enabled in the current activation group, then the storage is retrieved using Quick Pool memory manager. See "_C_Quickpool_Init() — Initialize Quick Pool Memory Manager" on page 68 for more information.

Return Value

The malloc() function returns a pointer to the reserved space. The storage space to which the return value points is suitably aligned for storage of any type of object. The return value is NULL if not enough storage is available, or if size was specified as zero.

Example that uses malloc()

This example prompts for the number of array entries you want and then reserves enough space in storage for the entries. If malloc() was successful, the example assigns values to the entries and prints out each entry; otherwise, it prints out an error.

```
#include <stdio.h>
#include <stdlib.h>
int main(void)
                /* start of the array */
 long * array;
 long * index; /* index variable */
                /* index variable */
 int i;
                /* number of entries of the array */
 int num;
 printf( "Enter the size of the array\n" );
 scanf( "%i", &num );
  /* allocate num entries */
 if ( (index = array = (long *) malloc( num * sizeof( long ))) != NULL )
    for ( i = 0; i < num; ++i )
                                        /* put values in array
                                        /* using pointer notation */
      *index++ = i;
   for ( i = 0; i < num; ++i )
                                       /* print the array out
     printf( "array[ %i ] = %i\n", i, array[i] );
 else { /* malloc error */
   perror( "Out of storage" );
    abort();
/******* Output should be similar to: ********
Enter the size of the array
array[0] = 0
array[1] = 1
array[2] = 2
array[ 3 ] = 3
array[ 4 ] = 4
```

Related Information

- "calloc() Reserve and Initialize Storage" on page 55
- "_C_Quickpool_Debug() Modify Quick Pool Memory Manager Characteristics" on page 66
- "_C_Quickpool_Init() Initialize Quick Pool Memory Manager" on page 68
- "_C_Quickpool_Report() Generate Quick Pool Memory Manager Report" on page 70
- "free() Release Storage Blocks" on page 128
- "realloc() Change Reserved Storage Block Size" on page 263
- "Heap Memory" on page 536
 - "<stdlib.h>" on page 17

mblen() — Determine Length of a Multibyte Character

Format

```
#include <stdlib.h>
int mblen(const char *string, size_t n);
```

Language Level: ANSI

Threadsafe: No. Use mbrlen() instead.

Locale Sensitive: The behavior of this function might be affected by the LC_CTYPE category of the current locale. This function might be affected by the LC_UNI_CTYPE category of the current locale if LOCALETYPE(*LOCALEUCS2) or LOCALETYPE(*LOCALEUTF) is specified on the compilation command. For more information, see "Understanding CCSIDs and Locales" on page 524.

Description

The mblen() function determines the length in bytes of the multibyte character pointed to by *string*. *n* represents the maximum number of bytes examined.

Return Value

If *string* is NULL, the mblen() function returns:

- Non-zero if the active locale allows mixed-byte strings. The function initializes the state variable.
- Zero otherwise.

If *string* is not NULL, mblen() returns:

- Zero if *string* points to the null character.
- The number of bytes comprising the multibyte character.
- -1 if *string* does not point to a valid multibyte character.

Note: The mblen(), mbtowc(), and wctomb() functions use their own statically allocated storage and are therefore not restartable. However, mbrlen(), mbrtowc(), and wcrtomb() are restartable.

Example that uses mblen()

This example uses mblen() and mbtowc() to convert a multibyte character into a single wide character.

```
#include <stdio.h>
#include <stdlib.h>

int length, temp;
char string [6] = "w";
wchar_t arr[6];
int main(void)

{
    /* Initialize internal state variable */
    length = mblen(NULL, MB_CUR_MAX);

    /* Set string to point to a multibyte character */
    length = mblen(string, MB_CUR_MAX);
    temp = mbtowc(arr,string,length);
    arr[1] = L'\0';
    printf("wide character string: %ls\n", arr);
}
```

Related Information

- "mbrlen() Determine Length of a Multibyte Character (Restartable)" on page 198
- "mbtowc() Convert Multibyte Character to a Wide Character" on page 210
- "mbstowcs() Convert a Multibyte String to a Wide Character String" on page 206
- "strlen() Determine String Length" on page 374
- "wcslen() Calculate Length of Wide-Character String" on page 460
- "wctomb() Convert Wide Character to Multibyte Character" on page 491
- "<stdlib.h>" on page 17

mbrlen() — Determine Length of a Multibyte Character (Restartable)

Format

```
#include <wchar.h>
size_t mbrlen (const char *s, size_t n, mbstate_t *ps);
```

Language Level: ANSI

Threadsafe: Yes, if ps is not NULL.

Locale Sensitive: The behavior of this function might be affected by the LC_CTYPE category of the current locale. This function might also be affected by the LC_UNI_CTYPE category of the current locale if LOCALETYPE(*LOCALEUCS2) or LOCALETYPE(*LOCALEUTF) is specified on the compilation command. This function is not available when LOCALETYPE(*CLD) is specified on the compilation command. For more information, see "Understanding CCSIDs and Locales" on page 524.

Description

This function is the restartable version of mblen().

The mbrlen() function determines the length of a multibyte character.

n is the number of bytes (at most) of the multibyte string to examine.

This function differs from its corresponding internal-state multibyte character function in that it has an extra parameter, *ps* of type pointer to mbstate_t that points to an object that can completely describe the current conversion state of the associated multibyte character sequence. If *ps* is a NULL pointer, mbrlen() behaves like mblen().

mbrlen() is a restartable version of mblen(). In other words, shift-state information is passed as one of the arguments (ps represents the initial shift) and is updated on exit. With mbrlen(), you can switch from one multibyte string to another, provided that you have kept the shift-state information.

Return Value

If *s* is a null pointer and if the active locale allows mixed-byte strings, the mbrlen() function returns nonzero. If *s* is a null pointer and if the active locale does not allow mixed-byte strings, zero will be returned.

If *s* is not a null pointer, the mbrlen() function returns one of the following:

0 If *s* is a NULL string (*s* points to the NULL character).

positive

If the next n or fewer bytes comprise a valid multibyte character. The value returned is the number of bytes that comprise the multibyte character.

$(size_t)-1$

If *s* does not point to a valid multibyte character.

(size t)-2

If the next n or fewer bytes contribute to an incomplete but potentially valid character and all n bytes have been processed

Example that uses mbrlen()

```
/* This program is compiled with LOCALETYPE(*LOCALE) and */
/* SYSIFCOPT(*IFSIO) */
```

```
#include <stdio.h>
#include <stdlib.h>
#include <locale.h>
#include <wchar.h>
#include <errno.h>
#define LOCNAME
                     "qsys.lib/JA JP.locale"
#define LOCNAME_EN "qsys.lib/EN_US.locale"
int main(void)
    int length, s1 = 0;
    char string[10];
    mbstate_t ps = 0;
    memset(\overline{\text{string}}, '\0', 10);
    string[0] = 0xC1;
    string[1] = 0x0E;
    string[2] = 0x41;
    string[3] = 0x71;
    string[4] = 0x41;
    string[5] = 0x72;
    string[6] = 0x0F;
    string[7] = 0xC2;
    /* In this first example we will find the length of
    /* of a multibyte character when the CCSID of locale
                                                               */
    /* associated with LC_CTYPE is 37.
                                                               */
    /* For single byte cases the state will always
                                                               */
    /* remain in the initial state 0
    if (setlocale(LC ALL, LOCNAME EN) == NULL)
        printf("setlocale failed.\n");
    length = mbrlen(string, MB_CUR_MAX, &ps);
    /* In this case length is 1, which is always the case for */
    /* single byte CCSID */
    printf("length = %d, state = %d\n\n", length, ps);
    printf("MB_CUR_MAX: %d\n\n", MB_CUR_MAX);
    /* Now let's try a multibyte example. We first must set the */
    /* locale to a multibyte locale. We choose a locale with
    /* CCSID 5026 */
    if (setlocale(LC ALL, LOCNAME) == NULL)
        printf("setlocale failed.\n");
    length = mbrlen(string, MB CUR MAX, &ps);
    /* The first is single byte so length is 1 and
    /* the state is still the initial state 0
    printf("length = %d, state = %d\n\n", length, ps);
    printf("MB_CUR_MAX: %d\n\n", MB_CUR_MAX);
    sl += length;
    length = mbrlen(&string[s1], MB_CUR_MAX, &ps);
    /* The next character is a mixed byte. Length is 3 to
    /* account for the shiftout 0x0e. State is
    /* changed to double byte state.
    printf("length = %d, state = %d\n\n", length, ps);
    sl += length;
```

```
length = mbrlen(&string[s1], MB CUR MAX, &ps);
   /* The next character is also a double byte character.
   /* The state is changed to initial state since this was
   /* the last double byte character. Length is 3 to
   /* account for the ending 0x0f shiftin.
   printf("length = %d, state = %d\n\n", length, ps);
   sl += length;
   length = mbrlen(&string[s1], MB CUR MAX, &ps);
   /* The next character is single byte so length is 1 and
   /* state remains in initial state.
   printf("length = %d, state = %d\n\n", length, ps);
/* The output should look like this:
length = 1, state = 0
MB_CUR_MAX: 1
length = 1, state = 0
MB_CUR_MAX: 4
length = 3, state = 2
length = 3, state = 0
length = 1, state = 0
                                   */
* * * End of File * * *
```

Related Information

- "mblen() Determine Length of a Multibyte Character" on page 196
- "mbtowc() Convert Multibyte Character to a Wide Character" on page 210
- "mbrtowc() Convert a Multibyte Character to a Wide Character (Restartable)"
- "mbsrtowcs() Convert a Multibyte String to a Wide Character String (Restartable)" on page 205
- "setlocale() Set Locale" on page 338
- "wcrtomb() Convert a Wide Character to a Multibyte Character (Restartable)" on page 445
- "wcsrtombs() Convert Wide Character String to Multibyte String (Restartable)" on page 472
- "<locale.h>" on page 8
- "<wchar.h>" on page 18

mbrtowc() — Convert a Multibyte Character to a Wide Character (Restartable)

Format

```
#include <wchar.h>
size_t mbrtowc (wchar_t *pwc, const char *s, size_t n, mbstate_t *ps);
```

Language Level: ANSI

Threadsafe:: Yes, if ps is not NULL

Locale Sensitive: The behavior of this function might be affected by the LC_CTYPE category of the current locale. This function might also be affected by the LC_UNI_CTYPE category of the current locale if LOCALETYPE(*LOCALEUCS2) or LOCALETYPE(*LOCALEUTF) is specified on the compilation command. This function is not available when LOCALETYPE(*CLD) is specified on the compilation command. For more information, see "Understanding CCSIDs and Locales" on page 524.

Wide Character Function: See "Wide Characters" on page 527 for more information.

Description

This function is the restartable version of the mbtowc() function.

If s is a null pointer, the mbrtowc() function determines the number of bytes necessary to enter the initial shift state (zero if encodings are not state-dependent or if the initial conversion state is described). In this situation, the value of the pwc parameter will be ignored and the resulting shift state described will be the initial conversion state.

If s is not a null pointer, the mbrtowc() function determines the number of bytes that are in the multibyte character (and any leading shift sequences) pointed to by s, produces the value of the corresponding multibyte character and if pwc is not a null pointer, stores that value in the object pointed to by pwc. If the corresponding multibyte character is the null wide character, the resulting state will be reset to the initial conversion state.

This function differs from its corresponding internal-state multibyte character function in that it has an extra parameter, *ps* of type pointer to *mbstate_t* that points to an object that can completely describe the current conversion state of the associated multibyte character sequence. If *ps* is NULL, this function uses an internal static variable for the state.

At most, *n* bytes of the multibyte string are examined.

Return Value

If s is a null pointer, the mbrtowc() function returns the number of bytes necessary to enter the initial shift state. The value returned must be less than the MB_CUR_MAX macro.

If a conversion error occurs, errno might be set to ECONVERT.

If *s* is not a null pointer, the mbrtowc() function returns one of the following:

0 If the next *n* or fewer bytes form the multibyte character that corresponds to the null wide character.

positive

If the next n or fewer bytes form a valid multibyte character. The value returned is the number of bytes that constitute the multibyte character.

(size t)-2

If the next n bytes form an incomplete (but potentially valid) multibyte character, and all n bytes have been processed. It is unspecified whether this can occur when the value of n is less than the value of the MB CUR MAX macro.

(size_t)-1

If an encoding error occurs (when the next n or fewer bytes do not form a complete and correct multibyte character). The value of the macro EILSEQ is stored in errno, but the conversion state is unchanged.

Note: When a -2 value is returned, the string could contain redundant shift-out and shift-in characters or a partial UTF-8 character. To continue processing the multibyte string, increment the pointer by the value n, and call mbrtowc() again.

Example that uses mbrtowc()

```
/* This program is compiled with LOCALETYPE(*LOCALE) and
/* SYSIFCOPT(*IFSIO)
#include <stdio.h>
#include <stdlib.h>
#include <locale.h>
#include <wchar.h>
#include <errno.h>
#define LOCNAME
                     "/qsys.lib/JA JP.locale"
#define LOCNAME_EN "/qsys.lib/EN_US.locale"
int main(void)
    int length, sl = 0;
    char string[10];
    wchar_t buffer[10];
   mbsta\overline{t}e\_t ps = 0;
   memset(string, '\0', 10);
    string[0] = 0xC1;
    string[1] = 0x0E;
    string[2] = 0x41;
    string[3] = 0x71;
   string[4] = 0x41;
    string[5] = 0x72;
   string[6] = 0x0F;
    string[7] = 0xC2;
    /* In this first example we will convert
    /* a multibyte character when the CCSID of locale
    /* associated with LC CTYPE is 37.
    /* For single byte cases the state will always
    /* remain in the initial state 0
    if (setlocale(LC_ALL, LOCNAME_EN) == NULL)
        printf("setlocale failed.\n");
    length = mbrtowc(buffer, string, MB CUR MAX, &ps);
    /* In this case length is 1, and C1 is converted 0x00C1
    printf("length = %d, state = %d\n\n", length, ps);
    printf("MB CUR MAX: %d\n\n", MB CUR MAX);
    /* Now lets try a multibyte example. We first must set the */
    /* locale to a multibyte locale. We choose a locale with
    /* CCSID 5026 */
    if (setlocale(LC ALL, LOCNAME) == NULL)
        printf("setlocale failed.\n");
    length = mbrtowc(buffer, string, MB_CUR_MAX, &ps);
    /* The first is single byte so length is 1 and
    /* the state is still the initial state 0. C1 is converted*/
    /* to 0x00C1
   printf("length = %d, state = %d\n\n", length, ps);
   printf("MB CUR MAX: %d\n\n", MB CUR MAX);
    sl += length;
```

```
length = mbrtowc(&buffer[1], &string[s1], MB CUR MAX, &ps);
    /* The next character is a mixed byte. Length is 3 to
                                                               */
    /* account for the shiftout 0x0e. State is
    /* changed to double byte state. 0x4171 is copied into
                                                               */
    /* the buffer
   printf("length = %d, state = %d\n\n", length, ps);
    sl += length;
   length = mbrtowc(&buffer[2], &string[s1], MB CUR MAX, &ps);
    /* The next character is also a double byte character.
    /* The state is changed to initial state since this was
    /* the last double byte character. Length is 3 to
                                                               */
    /* account for the ending 0x0f shiftin. 0x4172 is copied */
    /* into the buffer. */
    printf("length = %d, state = %d\n\n", length, ps);
    sl += length;
    length = mbrtowc(&buffer[3], &string[s1], MB CUR MAX, &ps);
    /* The next character is single byte so length is 1 and
                                                               */
    /* state remains in initial state. 0xC2 is converted to
                                                               */
    /* 0x00C2. The buffer now has the value:
                                                               */
    /* 0x00C14171417200C2
                                                               */
    printf("length = %d, state = %d\n\n", length, ps);
/* The output should look like this:
length = 1, state = 0
MB CUR MAX: 1
length = 1, state = 0
MB CUR MAX: 4
length = 3, state = 2
length = 3, state = 0
length = 1, state = 0
                                   */
```

Related Information

- "mblen() Determine Length of a Multibyte Character" on page 196
- "mbrlen() Determine Length of a Multibyte Character (Restartable)" on page 198
- "mbsrtowcs() Convert a Multibyte String to a Wide Character String (Restartable)" on page 205
- "setlocale() Set Locale" on page 338
- "wcrtomb() Convert a Wide Character to a Multibyte Character (Restartable)" on page 445
- "wcsrtombs() Convert Wide Character String to Multibyte String (Restartable)" on page 472
- "<locale.h>" on page 8
- "<wchar.h>" on page 18

mbsinit() — Test State Object for Initial State

Format

```
#include <wchar.h>
int mbsinit (const mbstate t *ps);
```

Language Level: ANSI

Threadsafe: Yes

Locale Sensitive: The behavior of this function might be affected by the LC_CTYPE category of the current locale. This function is not available when LOCALETYPE(*CLD) is specified on the compilation command. For more information, see "Understanding CCSIDs and Locales" on page 524.

Description

If ps is not a null pointer, the mbsinit() function specifies whether the pointed to mbstate_t object describes an initial conversion state.

Return Value

The mbsinit() function returns nonzero if ps is a null pointer or if the pointed to object describes an initial conversion state. Otherwise, it returns zero.

Example that uses mbsinit()

This example checks the conversion state to see if it is the initial state.

```
#include <stdio.h>
#include <wchar.h>
#include <stdlib.h>
main()
           *string = "ABC";
  mbstate t state = 0;
  wchar_t wc;
  int rc;
   rc = mbrtowc(&wc, string, MB CUR MAX, &state);
   if (mbsinit(&state))
     printf("In initial conversion state\n");
```

Related Information

- "mbrlen() Determine Length of a Multibyte Character (Restartable)" on page 198
- "mbrtowc() Convert a Multibyte Character to a Wide Character (Restartable)" on page 200
- "mbsrtowcs() Convert a Multibyte String to a Wide Character String (Restartable)" on page 205
- "setlocale() Set Locale" on page 338
- "wcrtomb() Convert a Wide Character to a Multibyte Character (Restartable)" on page 445
- "wcsrtombs() Convert Wide Character String to Multibyte String (Restartable)" on page 472
- "<locale.h>" on page 8
- "<wchar.h>" on page 18

mbsrtowcs() — Convert a Multibyte String to a Wide Character String (Restartable)

Format

Language Level: ANSI

Threadsafe: Yes, if ps is not NULL.

Locale Sensitive: The behavior of this function might be affected by the LC_CTYPE category of the current locale. This function might also be affected by the LC_UNI_CTYPE category of the current locale if LOCALETYPE(*LOCALEUCS2) or LOCALETYPE(*LOCALEUTF) is specified on the compilation command. This function is not available when LOCALETYPE(*CLD) is specified on the compilation command. For more information, see "Understanding CCSIDs and Locales" on page 524.

Wide Character Function: See "Wide Characters" on page 527 for more information.

Description

This function is the restartable version of mbstowcs().

The mbsrtowcs() function converts a sequence of multibyte characters that begins in the conversion state described by ps from the array indirectly pointed to by src into a sequence of corresponding wide characters. It then stores the converted characters into the array pointed to by dst.

Conversion continues up to and including an ending null character, which is also stored. Conversion will stop earlier in two cases: when a sequence of bytes are reached that do not form a valid multibyte character, or (if *dst* is not a null pointer) when *len* wide characters have been stored into the array pointed to by *dst*. Each conversion takes place as if by a call to mbrtowc() function.

If *dst* is not a null pointer, the pointer object pointed to by *src* will be assigned either a null pointer (if conversion stopped due to reaching an ending null character) or the address just past the last multibyte character converted. If conversion stopped due to reaching an ending null character, the initial conversion state is described.

Return Value

If the input string does not begin with a valid multibyte character, an encoding error occurs, the mbsrtowcs() function stores the value of the macro EILSEQ in errno, and returns (size_t) -1, but the conversion state will be unchanged. Otherwise, it returns the number of multibyte characters successfully converted, which is the same as the number of array elements modified when *dst* is not a null pointer.

If a conversion error occurs, errno might be set to ECONVERT.

Example that uses mbsrtowcs()

```
#include <stdio.h>
#include <stdlib.h>
#include <wchar.h>
#include <locale.h>
#define SIZE 10
int main(void)
            mbs1[] = "abc";
mbs2[] = "\x81\x41" "m" "\x81\x42";
  char
  char
  const char *pmbs1 = mbs1;
  const char *pmbs2 = mbs2;
  mbstate t ss1 = 0;
  mbstate_t ss2 = 0;
  wchar t
             wcs1[SIZE], wcs2[SIZE];
  if (NULL == setlocale(LC ALL, "/qsys.lib/locale.lib/ja jp939.locale"))
     printf("setlocale failed.\n");
     exit(EXIT FAILURE);
  mbsrtowcs(wcs1, &pmbs1, SIZE, &ss1);
  mbsrtowcs(wcs2, &pmbs2, SIZE, &ss2);
  printf("The first wide character string is %ls.\n", wcs1);
  printf("The second wide character string is %1s.\n", wcs2);
  /********************
     The output should be similar to:
     The first wide character string is abc.
     The second wide character string is Am B.
   ************************************
```

Also, see the examples for "mbrtowc() — Convert a Multibyte Character to a Wide Character (Restartable)" on page 200.

Related Information

- "mblen() Determine Length of a Multibyte Character" on page 196
- "mbrlen() Determine Length of a Multibyte Character (Restartable)" on page 198
- "mbrtowc() Convert a Multibyte Character to a Wide Character (Restartable)" on page 200
- "mbstowcs() Convert a Multibyte String to a Wide Character String"
- "setlocale() Set Locale" on page 338
- "wcrtomb() Convert a Wide Character to a Multibyte Character (Restartable)" on page 445
- "wcsrtombs() Convert Wide Character String to Multibyte String (Restartable)" on page 472
- "<locale.h>" on page 8
- "<wchar.h>" on page 18

mbstowcs() — Convert a Multibyte String to a Wide Character String

Format

```
#include <stdlib.h>
size_t mbstowcs(wchar_t *pwc, const char *string, size_t n);
```

Language Level: ANSI

Threadsafe: Yes.

Locale Sensitive: The behavior of this function might be affected by the LC_CTYPE category of the current locale. This function might also be affected by the LC_UNI_CTYPE category of the current locale if LOCALETYPE(*LOCALEUCS2) or LOCALETYPE(*LOCALEUTF) is specified on the compilation command. For more information, see "Understanding CCSIDs and Locales" on page 524.

Wide Character Function: See "Wide Characters" on page 527 for more information.

Description

The mbstowcs() function determines the length of the sequence of the multibyte characters pointed to by string. It then converts the multibyte character string that begins in the initial shift state into a wide character string, and stores the wide characters into the buffer that is pointed to by pwc. A maximum of n wide characters are written.

Return Value

The mbstowcs() function returns the number of wide characters generated, not including any ending null wide characters. If a multibyte character that is not valid is encountered, the function returns (size_t)-1.

If a conversion error occurs, errno might be set to ECONVERT.

Examples that use mbstowcs()

```
/* This program is compiled with LOCALETYPE(*LOCALEUCS2) and
                                                               */
/* SYSIFCOPT(*IFSIO)
#include
          <stdio.h>
#include
          <stdlib.h>
#include
         <locale.h>
#include <wchar.h>
#include <errno.h>
#define LOCNAME
                     "qsys.lib/JA_JP.locale"
#define LOCNAME EN "qsys.lib/EN US.locale"
int main(void)
    int length, sl = 0;
   char string[10];
   char string2[] = "ABC";
   wchar_t buffer[10];
   memse\overline{t}(string, '\0', 10);
    string[0] = 0xC1;
    string[1] = 0x0E;
    string[2] = 0x41;
    string[3] = 0x71;
    string[4] = 0x41;
    string[5] = 0x72;
    string[6] = 0x0F;
    string[7] = 0xC2;
    /* In this first example we will convert
    /* a multibyte character when the CCSID of locale
   /* associated with LC CTYPE is 37.
    if (setlocale(LC ALL, LOCNAME EN) == NULL)
       printf("setlocale failed.\n");
    length = mbstowcs(buffer, string2, 10);
    /* In this case length ABC is converted to UNICODE ABC
                                                               */
    /* or 0x004100420043. Length will be 3.
    printf("length = %d\n\n", length);
    /* Now lets try a multibyte example. We first must set the */
    /* locale to a multibyte locale. We choose a locale with
    /* CCSID 5026 */
    if (setlocale(LC ALL, LOCNAME) == NULL)
        printf("setlocale failed.\n");
    length = mbstowcs(buffer, string, 10);
    /* The buffer now has the value:
    /* 0x004103A103A30042
                                 length is 4
    printf("length = %d\n\n", length);
/* The output should look like this:
length = 3
length = 4
                                   */
```

```
/* This program is compiled with LOCALETYPE(*LOCALE) and
/* SYSIFCOPT(*IFSIO)
#include <stdio.h>
#include <stdlib.h>
#include <locale.h>
#include <wchar.h>
#include <errno.h>
#define LOCNAME
                     "qsys.lib/JA_JP.locale"
#define LOCNAME EN "qsys.lib/EN US.locale"
int main(void)
    int length, sl = 0;
    char string[10];
    char string2[] = "ABC";
   wchar t buffer[10];
   memset(string, '\0', 10);
    string[0] = 0xC1;
    string[1] = 0x0E;
    string[2] = 0x41;
    string[3] = 0x71;
    string[4] = 0x41;
    string[5] = 0x72;
    string[6] = 0x0F;
    string[7] = 0xC2;
    /* In this first example we will convert
    /* a multibyte character when the CCSID of locale
    /* associated with LC_CTYPE is 37.
    if (setlocale(LC ALL, LOCNAME EN) == NULL)
       printf("setlocale failed.\n");
    length = mbstowcs(buffer, string2, 10);
    /* In this case length ABC is converted to
    /* 0x00C100C200C3. Length will be 3.
    printf("length = %d\n\n", length);
    /* Now lets try a multibyte example. We first must set the *
    /* locale to a multibyte locale. We choose a locale with
    /* CCSID 5026 */
    if (setlocale(LC_ALL, LOCNAME) == NULL)
       printf("setlocale failed.\n");
    length = mbstowcs(buffer, string, 10);
    /* The buffer now has the value:
    /* 0x00C14171417200C2
                                 length is 4
   printf("length = %d\n\n", length);
/* The output should look like this:
length = 3
length = 4
                                   */
```

Related Information

• "mblen() — Determine Length of a Multibyte Character" on page 196

- "mbtowc() Convert Multibyte Character to a Wide Character"
- "setlocale() Set Locale" on page 338
- "wcslen() Calculate Length of Wide-Character String" on page 460
- "wcstombs() Convert Wide-Character String to Multibyte String" on page 482
- "<locale.h>" on page 8
- "<stdlib.h>" on page 17
- "<wchar.h>" on page 18

mbtowc() — Convert Multibyte Character to a Wide Character

Format

```
#include <stdlib.h>
int mbtowc(wchar_t *pwc, const char *string, size t n);
```

Language Level: ANSI

Threadsafe: No. Use mbrtowc() instead.

Locale Sensitive: The behavior of this function might be affected by the LC_CTYPE category of the current locale. This function might also be affected by the LC_UNI_CTYPE category of the current locale if LOCALETYPE(*LOCALEUCS2) or LOCALETYPE(*LOCALEUTF) is specified on the compilation command. For more information, see "Understanding CCSIDs and Locales" on page 524.

Wide Character Function: See "Wide Characters" on page 527 for more information.

Description

The mbtowc() function first determines the length of the multibyte character pointed to by string. It then converts the multibyte character to a wide character as described in mbstowcs. A maximum of n bytes are examined.

Return Value

If *string* is NULL, the mbtowc() function returns:

- Nonzero when the active locale is mixed byte. The function initializes the state variable.
- 0 otherwise.

If *string* is not NULL, the mbtowc() function returns:

- 0 if string points to the null character
- The number of bytes comprising the converted multibyte character
- -1 if *string* does not point to a valid multibyte character.

If a conversion error occurs, errno might be set to **ECONVERT**.

Example that uses mbtowc()

This example uses the mblen() and mbtowc() functions to convert a multibyte character into a single wide character.

```
#include <stdio.h>
#include <stdlib.h>
#define LOCNAME "qsys.lib/mylib.lib/ja_jp959.locale"
/*Locale created from source JA JP and CCSID 939 */
int length, temp;
char string [] = \\ x0e\\x41\\x71\\x0f;
wchar_t arr[6];
int main(void)
   /* initialize internal state variable */
  temp = mbtowc(arr, NULL, 0);
  setlocale (LC ALL, LOCNAME);
   /* Set string to point to a multibyte character. */
  length = mblen(string, MB CUR MAX);
   temp = mbtowc(arr,string,length);
  arr[1] = L' \setminus 0';
  printf("wide character string: %ls",arr);
}
```

Related Information

- "mblen() Determine Length of a Multibyte Character" on page 196
- "mbstowcs() Convert a Multibyte String to a Wide Character String" on page 206
- "wcslen() Calculate Length of Wide-Character String" on page 460
- "wctomb() Convert Wide Character to Multibyte Character" on page 491
- "<stdlib.h>" on page 17

memchr() — Search Buffer

Format

```
#include <string.h>
void *memchr(const void *buf, int c, size_t count);
```

Language Level: ANSI

Threadsafe: Yes.

Description

The memchr() function searches the first *count* bytes of *buf* for the first occurrence of c converted to an unsigned character. The search continues until it finds c or examines *count* bytes.

Return Value

The memchr() function returns a pointer to the location of c in buf. It returns NULL if c is not within the first *count* bytes of buf.

Example that uses memchr()

This example finds the first occurrence of "x" in the string that you provide. If it is found, the string that starts with that character is printed.

```
#include <stdio.h>
#include <string.h>
int main(int argc, char ** argv)
 char * result;
 if ( argc != 2 )
   printf( "Usage: %s string\n", argv[0] );
   if ((result = (char *) memchr( argv[1], 'x', strlen(argv[1])) ) != NULL)
     printf( "The string starting with x is s\n", result );
     printf( "The letter x cannot be found in the string\n");
/******* Output should be similar to: ********
The string starting with x is xing
*/
```

Related Information

- "memcmp() Compare Buffers"
- "memcpy() Copy Bytes" on page 213
- "memmove() Copy Bytes" on page 216
- "wmemchr() —Locate Wide Character in Wide-Character Buffer" on page 497
- "memset() Set Bytes to Value" on page 217
- "strchr() Search for Character" on page 358
- "<string.h>" on page 17

memcmp() — Compare Buffers

Format

```
#include <string.h>
int memcmp(const void *buf1, const void *buf2, size_t count);
```

Language Level: ANSI

Threadsafe: Yes.

Description

The memcmp() function compares the first *count* bytes of *buf1* and *buf2*.

Return Value

The memcmp() function returns a value indicating the relationship between the two buffers as follows:

Value	Meaning
Less than 0	buf1 less than buf2
0	buf1 identical to buf2
Greater than 0	buf1 greater than buf2

Example that uses memcmp()

This example compares first and second arguments passed to main() to determine which, if either, is greater.

```
#include <stdio.h>
#include <string.h>
int main(int argc, char ** argv)
 int len;
 int result;
 if ( argc != 3 )
    printf( "Usage: %s string1 string2\n", argv[0] );
 }
 else
    /* Determine the length to be used for comparison */
    if (strlen( argv[1] ) < strlen( argv[2] ))</pre>
     len = strlen( argv[1] );
     len = strlen( argv[2] );
    result = memcmp( argv[1], argv[2], len );
    printf( "When the first %i characters are compared,\n", len );
    if ( result == 0 )
     printf( "\"%s\" is identical to \"%s\"\n", argv[1], argv[2]);
    else if ( result < 0 )
     printf( "\"%s\" is less than \"%s\"\n", argv[1], argv[2] );
     printf( "\"s\" is greater than \"s\"\n", argv[1], argv[2] );
  }
}
*****
                   firststring and secondstring,
                                                  ******
*****
                    output should be:
                                                  *****
When the first 11 characters are compared,
"firststring" is less than "secondstring"
Related Information
• "memchr() — Search Buffer" on page 211

    "memcpy() — Copy Bytes"

• "wmemcmp() —Compare Wide-Character Buffers" on page 498
• "memmove() — Copy Bytes" on page 216

    "memset() — Set Bytes to Value" on page 217

• "strcmp() — Compare Strings" on page 359
```

memcpy() — Copy Bytes

Format

```
#include <string.h>
void *memcpy(void *dest, const void *src, size_t count);
```

Language Level: ANSI

• "<string.h>" on page 17

Threadsafe: Yes.

Description

The memcpy() function copies *count* bytes of *src* to *dest*. The behavior is undefined if copying takes place between objects that overlap. The memmove() function allows copying between objects that might overlap.

Return Value

The memcpy() function returns a pointer to *dest*.

Example that uses memcpy()

This example copies the contents of source to target.

Related Information

- "memchr() Search Buffer" on page 211
- "memcmp() Compare Buffers" on page 212
- "wmemcpy() —Copy Wide-Character Buffer" on page 499
- "memmove() Copy Bytes" on page 216
- "memset() Set Bytes to Value" on page 217
- "strcpy() Copy Strings" on page 363
- "<string.h>" on page 17

memicmp() - Compare Bytes

Format

```
#include <string.h> // also in <memory.h>
int memicmp(void *buf1, void *buf2, unsigned int cnt);
```

Note: The memicmp function is available for C++ programs. It is available for C only when the program defines the __cplusplus_strings_ macro.

Language Level: Extension

Threadsafe: Yes.

Locale Sensitive: The behavior of this function might be affected by the LC_CTYPE category of the current locale. For more information, see "Understanding CCSIDs and Locales" on page 524.

Description

The memicmp function compares the first *cnt* bytes of *buf1* and *buf2* without regard to the case of letters in the two buffers. The function converts all uppercase characters into lowercase and then performs the comparison.

Return Value

The return value of memicmp indicates the result as follows:

Value
Meaning
buf1 less than buf2

buf1 identical to buf2

Greater than 0
buf1 greater than buf2

Example that uses memicmp()

This example copies two strings that each contain a substring of 29 characters that are the same except for case. The example then compares the first 29 bytes without regard to case.

```
#include <stdio.h>
#include <string.h>
char first[100], second[100];
int main(void)
    int result;
    strcpy(first, "Those Who Will Not Learn From History");
strcpy(second, "THOSE WHO WILL NOT LEARN FROM their mistakes");
    printf("Comparing the first 29 characters of two strings.\n");
    result = memicmp(first, second, 29);
    printf("The first 29 characters of String 1 are ");
    if (result < 0)
       printf("less than String 2.\n");
    else
        if (0 == result)
           printf("equal to String 2.\n");
           printf("greater than String 2.\n");
    return 0;
}
```

The output should be:

Comparing the first 29 characters of two strings. The first 29 characters of String 1 are equal to String 2

Related Information:

- "memchr() Search Buffer" on page 211
- "memcmp() Compare Buffers" on page 212
- "memcpy() Copy Bytes" on page 213
- "memmove() Copy Bytes" on page 216
- "memset() Set Bytes to Value" on page 217
- "strcmp() Compare Strings" on page 359
- "strcmpi() Compare Strings Without Case Sensitivity" on page 361
- "stricmp() Compare Strings without Case Sensitivity" on page 373

- "strnicmp Compare Substrings Without Case Sensitivity" on page 381
- "<string.h>" on page 17

memmove() — Copy Bytes

Format

```
#include <string.h>
void *memmove(void *dest, const void *src, size_t count);
```

Language Level: ANSI

Threadsafe: Yes.

Description

The memmove() function copies *count* bytes of *src* to *dest*. This function allows copying between objects that might overlap as if *src* is first copied into a temporary array.

Return Value

The memmove() function returns a pointer to dest.

Example that uses memmove()

This example copies the word "shiny" from position target + 2 to position target + 8.

Related Information

- "memchr() Search Buffer" on page 211
- "memcmp() Compare Buffers" on page 212
- "wmemmove() Copy Wide-Character Buffer" on page 500
- "memcpy() Copy Bytes" on page 213
- "memset() Set Bytes to Value" on page 217
- "strcpy() Copy Strings" on page 363
- "<string.h>" on page 17

memset() — Set Bytes to Value

Format

```
#include <string.h>
void *memset(void *dest, int c, size_t count);
```

Language Level: ANSI

Threadsafe: Yes.

Description

The memset() function sets the first *count* bytes of *dest* to the value c. The value of c is converted to an unsigned character.

Return Value

The memset() function returns a pointer to *dest*.

Example that uses memset()

This example sets 10 bytes of the buffer to A and the next 10 bytes to B.

Related Information

- "memchr() Search Buffer" on page 211
- "memcmp() Compare Buffers" on page 212
- "memcpy() Copy Bytes" on page 213
- "memmove() Copy Bytes" on page 216
- "wmemset() Set Wide Character Buffer to a Value" on page 501
- "<string.h>" on page 17

mktime() — Convert Local Time

Format

#include <time.h> time t mktime(struct tm *time);

Language Level: ANSI

Threadsafe: Yes.

Locale Sensitive: The behavior of this function might be affected by the LC_TOD category of the current locale.

Description

The mktime() function converts a stored tm structure (assume to be in job local time) pointed to by time, into a time_t structure suitable for use with other time functions. After the conversion, the time_t structure will be considered Universal Coordinate Time (UTC). For this conversion, mktime() checks the current locale setting for local time zone and daylight saving time (DST). If these values are not set in the current locale, mktime() gets the local time zone and daylight saving time settings from the current job. If the DST is set in the locale but the time zone information is not, the DST information in the locale is ignored. mktime() then uses the current time zone information to determine UTC.

The values of some structure elements pointed to by time are not restricted to the ranges shown for gmtime().

The values of tm_wday and tm_yday passed to mktime() are ignored and are assigned their correct values on return.

A positive or 0 value for tm_i is dst causes mktime() to presume initially that DST, respectively, is or is not in effect for the specified time. A negative value for tm_isdst causes mktime() to attempt to determine whether DST is in effect for the specified time.

Return Value

The mktime() function returns Universal Coordinate Time (UTC) having type time_t. The value (time_t)(-1) is returned if the Universal Coordinate Time cannot be represented.

Example that uses mktime()

This example prints the day of the week that is 40 days and 16 hours from the current date.

```
#include <stdio.h>
#include <time.h>
char *wday[] = { "Sunday", "Monday", "Tuesday", "Wednesday",
                "Thursday", "Friday", "Saturday" };
int main(void)
 time_t t1, t3;
 struct tm *t2;
 t1 = time(NULL);
 t2 = localtime(&t1);
 t2 -> tm mday += 40;
 t2 -> tm hour += 16;
 t3 = mktime(t2);
 printf("40 days and 16 hours from now, it will be a s \in n",
         wday[t2 -> tm wday]);
/******* Output should be similar to: ********
40 days and 16 hours from now, it will be a Sunday
Related Information
• "asctime() — Convert Time to Character String" on page 39
• "asctime_r() — Convert Time to Character String (Restartable)" on page 41
• "ctime() — Convert Time to Character String" on page 71
• "ctime64() — Convert Time to Character String" on page 73

    "ctime64_r() — Convert Time to Character String (Restartable)" on page 76

• "ctime_r() — Convert Time to Character String (Restartable)" on page 74
• "gmtime() — Convert Time" on page 160
• "gmtime64() — Convert Time" on page 162
• "gmtime64_r() — Convert Time (Restartable)" on page 166
• "gmtime_r() — Convert Time (Restartable)" on page 164
• "localtime() — Convert Time" on page 184
• "localtime64() — Convert Time" on page 186
• "localtime64_r() — Convert Time (Restartable)" on page 188
• "localtime_r() — Convert Time (Restartable)" on page 187
• "mktime64() — Convert Local Time"
```

mktime64() — Convert Local Time

"time() — Determine Current Time" on page 410
"time64() — Determine Current Time" on page 411

Format

```
#include <time.h>
time64_t mktime64(struct tm *time);
```

• "<time.h>" on page 18

Language Level: ILE C Extension

Threadsafe: Yes.

Locale Sensitive: The behavior of this function might be affected by the LC_TOD category of the current locale.

Description

The mktime64() function converts a stored *tm* structure (assumed to be in job local time) pointed to by *time*, into a time64_t value suitable for use with other time functions. After the conversion, the time64_t value will be considered Universal Coordinate Time (UTC). For this conversion, mktime64() checks the current locale settings for the local time zone and daylight saving time (DST). If these values are not set in the current locale, mktime64() gets the local time zone and DST settings from the current job. If the DST is set in the locale but the time zone information is not, the DST information in the locale is ignored. The mktime64() function then uses the time zone information of the current job to determine UTC.

The values of some structure elements pointed to by *time* are not restricted to the ranges shown for gmtime64().

The values of tm_wday and tm_yday passed to mktime64() are ignored and are assigned their correct values on return.

A positive or 0 value for tm_isdst causes mktime() to presume initially that DST, respectively, is or is not in effect for the specified time. A negative value for tm_isdst causes mktime() to attempt to determine whether DST is in effect for the specified time.

Note: The supported date and time range for this function is 01/01/1970 00:00:00 through 12/31/9999 23:59:59.

Return Value

The mktime64() function returns Universal Coordinate Time (UTC) having type time64_t. The value (time_t)(-1) is returned if the Universal Coordinate Time cannot be represented or if the given *time* is out of range. If the given *time* is out of range, errno is set to EOVERFLOW.

Example that uses mktime64()

This example prints the day of the week that is 40 days and 16 hours from the current date.

```
#include <stdio.h>
#include <time.h>
char *wday[] = { "Sunday", "Monday", "Tuesday", "Wednesday",
                "Thursday", "Friday", "Saturday" };
int main(void)
 time64_t t1, t3;
 struct tm *t2;
 t1 = time64(NULL);
 t2 = localtime64(&t1);
 t2 -> tm mday += 40;
 t2 -> tm hour += 16;
 t3 = mktime64(t2);
 printf("40 days and 16 hours from now, it will be a s \in n",
         wday[t2 -> tm wday]);
/******* Output should be similar to: ********
40 days and 16 hours from now, it will be a Sunday
Related Information
• "asctime() — Convert Time to Character String" on page 39
• "asctime_r() — Convert Time to Character String (Restartable)" on page 41
• "ctime() — Convert Time to Character String" on page 71
• "ctime64() — Convert Time to Character String" on page 73
• "ctime64_r() — Convert Time to Character String (Restartable)" on page 76
• "ctime_r() — Convert Time to Character String (Restartable)" on page 74
• "gmtime() — Convert Time" on page 160
• "gmtime64() — Convert Time" on page 162
• "gmtime64_r() — Convert Time (Restartable)" on page 166
• "gmtime_r() — Convert Time (Restartable)" on page 164
• "localtime() — Convert Time" on page 184
• "localtime64() — Convert Time" on page 186
• "localtime64_r() — Convert Time (Restartable)" on page 188
• "localtime_r() — Convert Time (Restartable)" on page 187
```

modf() — Separate Floating-Point Value

"mktime() — Convert Local Time" on page 217
"time() — Determine Current Time" on page 410
"time64() — Determine Current Time" on page 411

Format

```
#include <math.h>
double modf(double x, double *intptr);
```

Language Level: ANSI

• "<time.h>" on page 18

Threadsafe: Yes.

Description

The modf() function breaks down the floating-point value x into fractional and integral parts. The signed fractional portion of x is returned. The integer portion is stored as a double value pointed to by *intptr*. Both the fractional and integral parts are given the same sign as x.

Return Value

The modf() function returns the signed fractional portion of x.

Example that uses modf()

This example breaks the floating-point number -14.876 into its fractional and integral components.

Related Information

- "fmod() Calculate Floating-Point Remainder" on page 108
- "frexp() Separate Floating-Point Value" on page 131
- "ldexp() Multiply by a Power of Two" on page 177
- "<math.h>" on page 8

nextafter() — nextafterl()— nexttoward() — nexttoward() — Calculate the Next Representable Floating-Point Value

Format

```
#include <math.h>
double nextafter(double x, double y);
long double nextafterl(long double x, long double y);
double nexttoward(double x, long double y);
long double nexttowardl(long double x, long double y);
```

Language Level: ANSI

Threadsafe: Yes.

Description

The nextafter(), nextafter1(), nexttoward(), and nexttoward1() functions calculate the next representable value after x in the direction of y.

Return Value

The nextafter(), nextafter1(), nexttoward(), and nexttoward1() functions return the next representable value after x in the direction of y. If x is equal to y, they return y. If x or y is NaN (Not a Number), NaN is returned and errno is set to EDOM. If x is the largest finite value and the result is infinite or not representable, HUGE_VAL is returned and errno is set to ERANGE.

Example that uses nextafter(), nextafter1(), nexttoward(), and nexttoward1()

This example converts a floating-point value to the next greater representable value and next smaller representable value. It prints out the converted values.

```
#include <stdio.h>
#include <math.h>
int main(void)
double x, y;
long double ld;
x = nextafter(1.234567899, 10.0);
printf("nextafter 1.234567899 is %#19.17g\n" x);
1d = nextafter1(1.234567899, -10.0);
printf("nextafter1 1.234567899 is %#19.17g\n" ld);
x = nexttoward(1.234567899, 10.0);
printf("nexttoward 1.234567899 is %#19.17g\n" x);
1d = nexttoward1(1.234567899, -10.0);
printf("nexttoward1 1.234567899 is %#19.17g\n" ld);
/********* Output should be similar to: *********
nextafter 1.234567899 is 1.2345678990000002
nextafterl 1.234567899 is 1.2345678989999997
nexttoward 1.234567899 is 1.2345678990000002
nexttowardl 1.234567899 is 1.2345678989999997
*/
```

Related Information

- "ceil() Find Integer >= Argument" on page 61
- "floor() —Find Integer <= Argument" on page 107
- "frexp() Separate Floating-Point Value" on page 131
- "modf() Separate Floating-Point Value" on page 221
- "<math.h>" on page 8

nl_langinfo() —Retrieve Locale Information

Format

```
#include <langinfo.h>
#include <nl_types.h>
char *nl langinfo(nl item item);
```

Language Level: XPG4

Threadsafe: No.

Locale Sensitive: The behavior of this function might be affected by the LC_CTYPE, LC_MESSAGES, LC_MONETARY, LC_NUMERIC, and LC_TIME categories of the current locale. This function is not available when LOCALETYPE(*CLD) is specified on the compilation command. For more information, see "Understanding CCSIDs and Locales" on page 524.

Description

The nl_langinfo() function retrieves from the current locale the string that describes the requested information specified by item.

The retrieval of the following information from the current locale is supported:

Item	Explanation
CODESET	CCSID of locale in character form
D_T_FMT	string for formatting date and time
D_FMT	date format string
T_FMT	time format string
T_FMT_AMPM	a.m. or p.m. time format string
AM_STR	Ante Meridian affix
PM_STR	Post Meridian affix
DAY_1	name of the first day of the week (for example, Sunday)
DAY_2	name of the second day of the week (for example, Monday)
DAY_3	name of the third day of the week (for example, Tuesday)
DAY_4	name of the fourth day of the week (for example, Wednesday)
DAY_5	name of the fifth day of the week (for example, Thursday)
DAY_6	name of the sixth day of the week (for example, Friday)
DAY_7	name of the seventh day of the week (for example, Saturday)
ABDAY_1	abbreviated name of the first day of the week
ABDAY_2	abbreviated name of the second day of the week
ABDAY_3	abbreviated name of the third day of the week
ABDAY_4	abbreviated name of the fourth day of the week
ABDAY_5	abbreviated name of the fifth day of the week
ABDAY_6	abbreviated name of the sixth day of the week
ABDAY_7	abbreviated name of the seventh day of the week
MON_1	name of the first month of the year
MON_2	name of the second month of the year
MON_3	name of the third month of the year
MON_4	name of the fourth month of the year
MON_5	name of the fifth month of the year
MON_6	name of the sixth month of the year
MON_7	name of the seventh month of the year
MON_8	name of the eighth month of the year
MON_9	name of the ninth month of the year
MON_10	name of the tenth month of the year
MON_11	name of the eleventh month of the year

MON_12	name of the twelfth month of the year
ABMON_1	abbreviated name of the first month of the year
ABMON_2	abbreviated name of the second month of the year
ABMON_3	abbreviated name of the third month of the year
ABMON_4	abbreviated name of the fourth month of the year
ABMON_5	abbreviated name of the fifth month of the year
ABMON_6	abbreviated name of the sixth month of the year
ABMON_7	abbreviated name of the seventh month of the year
ABMON_8	abbreviated name of the eighth month of the year
ABMON_9	abbreviated name of the ninth month of the year
ABMON_10	abbreviated name of the tenth month of the year
ABMON_11	abbreviated name of the eleventh month of the year
ABMON_12	abbreviated name of the twelfth month of the year
ERA	era description segments
ERA_D_FMT	era date format string
ERA_D_T_FMT	era date and time format string
ERA_T_FMT	era time format string
ALT_DIGITS	alternative symbols for digits
RADIXCHAR	radix character
THOUSEP	separator for thousands
YESEXPR	affirmative response expression
NOEXPR	negative response expression
YESSTR	affirmative response for yes/no queries
NOSTR	negative response for yes/no queries
CRNCYSTR	currency symbol, preceded by '-' if the symbol should appear before the value, '+' if the symbol should appear after the value, or '.' if the symbol should replace the radix character

Returned Value

The nl_langinfo() function returns a pointer to a null-ended string containing information concerning the active language or cultural area. The active language or cultural area is determined by the most recent setlocale() call. The array pointed to by the returned value is modified by subsequent calls to the function. The array should not be changed by the user's program.

If the item is not valid, the function returns a pointer to an empty string.

Example that uses nl_langinfo()

This example retrieves the name of the codeset using the nl_langinfo() function.

Related Information

- "localeconv() Retrieve Information from the Environment" on page 180
- "setlocale() Set Locale" on page 338
- "<langinfo.h>" on page 7
- "<nl_types.h>" on page 9

perror() — Print Error Message

Format

#include <stdio.h>
void perror(const char *string);

Language Level: ANSI

Threadsafe: Yes.

Description

The perror() function prints an error message to stderr. If *string* is not NULL and does not point to a null character, the string pointed to by *string* is printed to the standard error stream, followed by a colon and a space. The message associated with the value in errno is then printed followed by a new-line character.

To produce accurate results, you should ensure that the perror() function is called immediately after a library function returns with an error; otherwise, subsequent calls might alter the errno value.

Return Value

There is no return value.

The value of errno can be set to:

Value Meaning

EBADDATA

The message data is not valid.

EBUSY

The record or file is in use.

ENOENT

The file or library cannot be found.

EPERM

Insufficient authorization for access.

ENOREC

Record not found.

EIOERROR

A non-recoverable I/O error occurred.

EIORECERR

A recoverable I/O error occurred.

Example that uses perror()

This example tries to open a stream. If fopen() fails, the example prints a message and ends the program.

```
#include <stdio.h>
#include <stdlib.h>

int main(void)
{
    FILE *fh;
    if ((fh = fopen("mylib/myfile","r")) == NULL)
        {
            perror("Could not open data file");
            abort();
        }
}
```

Related Information

- "clearerr() Reset Error Indicators" on page 62
- "ferror() Test for Read/Write Errors" on page 95
- "strerror() Set Pointer to Runtime Error Message" on page 366
- "<stdio.h>" on page 16

pow() — Compute Power

Format

```
#include <math.h>
double pow(double x, double y);
```

Language Level: ANSI

Threadsafe: Yes.

Description

The pow() function calculates the value of x to the power of y.

Return Value

If y is 0, the pow() function returns the value 1. If x is 0 and y is negative, the pow() function sets errno to EDOM and returns 0. If both x and y are 0, or if x is negative and y is not an integer, the pow() function sets errno to EDOM, and returns 0. The errno variable can also be set to ERANGE. If an overflow results, the pow() function returns +HUGE_VAL for a large result or -HUGE_VAL for a small result.

Example that uses pow()

This example calculates the value of 2^3 .

```
#include <math.h>
#include <stdio.h>
int main(void)
  double x, y, z;
  x = 2.0;
  y = 3.0;
  z = pow(x,y);
  printf("%lf to the power of %lf is %lf\n", x, y, z);
}
/****** Output should be similar to: ********
2.000000 to the power of 3.000000 is 8.000000
```

Related Information

- "exp() Calculate Exponential Function" on page 89
- "log() Calculate Natural Logarithm" on page 190
- "log10() Calculate Base 10 Logarithm" on page 190
- "sqrt() Calculate Square Root" on page 352
- "<math.h>" on page 8

printf() — Print Formatted Characters

Format

```
#include <stdio.h>
int printf(const char *format-string, argument-list);
```

Language Level: ANSI

Threadsafe: Yes.

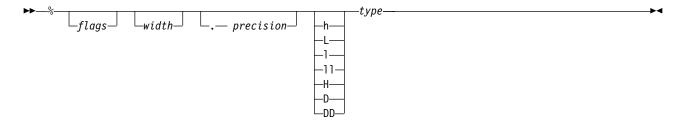
Locale Sensitive: The behavior of this function might be affected by the LC_CTYPE and LC_NUMERIC categories of the current locale. The behavior might also be affected by the LC_UNI_CTYPE category of the current locale if LOCALETYPE(*LOCALEUCS2) or LOCALETYPE(*LOCALEUTF) is specified on the compilation command. For more information, see "Understanding CCSIDs and Locales" on page 524.

Description

The printf() function formats and prints a series of characters and values to the standard output stream stdout. Format specifications, beginning with a percent sign (%), determine the output format for any argument-list following the format-string. The format-string is a multibyte character string beginning and ending in its initial shift state.

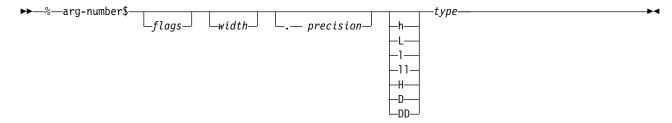
The format-string is read left to right. When the first format specification is found, the value of the first argument after the format-string is converted and printed according to the format specification. The second format specification causes the second argument after the format-string to be converted and printed, and so on through the end of the format-string. If there are more arguments than there are format specifications, the extra arguments are evaluated and ignored. The results are undefined if there are not enough arguments for all the format specifications.

A format specification has the following form:



Conversions can be applied to the nth argument after the *format-string* in the argument list, rather than to the next unused argument. In this case, the conversion character % is replaced by the sequence %n\$, where n is a decimal integer in the range 1 through NL_ARGMAX, giving the position of the argument in the argument list. This feature provides for the definition of format strings that select arguments in an order appropriate to specific languages.

Alternative format specification has the following form:



As an alternative, specific entries in the argument-list can be assigned by using the format specification outlined in the preceding diagram. This format specification and the previous format specification cannot be mixed in the same call to printf(). Otherwise, unpredictable results might occur.

The arg-number is a positive integer constant where 1 refers to the first entry in the argument-list. Arg-number cannot be greater than the number of entries in the argument-list, or else the results are undefined. Arg-number also may not be greater than NL_ARGMAX.

In format strings containing the %n\$ form of conversion specifications, numbered arguments in the argument list can be referenced from the format string as many times as required.

In format strings containing the %n\$ form of a conversion specification, a field width or precision may be indicated by the sequence *m\$, where m is a decimal integer in the range 1 thru NL_ARGMAX giving the position in the argument list (after the format argument) of an integer argument containing the field width or precision, for example:

```
printf("%1$d:%2$.*3$d:%4$.*3$d\n", hour, min, precision, sec);
```

The format-string can contain either numbered argument specifications (that is, %n\$ and *m\$), or unnumbered argument specifications (that is, % and *), but normally not both. The only exception to this is that %% can be mixed with the %n\$ form. The results of mixing numbered and unnumbered argument specifications in a format-string string are undefined. When numbered argument specifications are used, specifying the nth argument requires that all the leading arguments, from the first to the (n-1)th, are specified in the format string.

Each field of the format specification is a single character or number signifying a particular format option. The *type* character, which appears after the last optional format field, determines whether the

associated argument is interpreted as a character, a string, a number, or pointer. The simplest format specification contains only the percent sign and a *type* character (for example, %s).

The following optional fields control other aspects of the formatting:

Field Description

flags Justification of output and printing of signs, blanks, decimal points, octal, and hexadecimal prefixes, and the semantics for wchar_t precision unit.

width Minimum number of bytes output.

precision

See Table 4 on page 234.

h, l, ll, L, H, D, DD

Size of argument expected:

- **h** A prefix with d, i, o, u, x, X, and n types that specifies that the argument is a short int or unsigned short int.
- A prefix with d, i, o, u, x, X, and n types that specifies that the argument is a long int or unsigned long int.
- A prefix with d, i, o, u, x, X, and n types that specifies that the argument is a long long int or unsigned long long int.
- L A prefix with e, E, f, F, g, or G types that specifies that the argument is long double.
- H A prefix with e, E, f, F, g, or G types that specifies that the argument is _Decimal32.
- D A prefix with e, E, f, F, g, or G types that specifies that the argument is _Decimal64.
- **DD** A prefix with e, E, f, F, g, or G types that specifies that the argument is _Decimal128.

Each field of the format specification is discussed in detail below. If a percent sign (%) is followed by a character that has no meaning as a format field, the character is simply copied to stdout. For example, to print a percent sign character, use %%.

The *type* characters and their meanings are given in the following table:

Character	Argument	Output Format
d, i	Integer	Signed decimal integer.
u	Integer	Unsigned decimal integer.
О	Integer	Unsigned octal integer.
x	Integer	Unsigned hexadecimal integer, using abcdef.
X	Integer	Unsigned hexadecimal integer, using ABCDEF.
D(n,p)	Packed decimal	It has the format [-] <code>dddd.dddd</code> where the number of digits after the decimal point is equal to the precision of the specification. If the precision is missing, the default is p; if the precision is zero, and the <code>#</code> flag is not specified, no decimal point character appears. If the n and the p are *, an argument from the argument list supplies the value. n and p must precede the value being formatted in the argument list. At least one character appears before a decimal point. The value is rounded to the appropriate number of digits.
f	Floating-point	Signed value having the form [-]dddd.dddd, where dddd is one or more decimal digits. The number of digits before the decimal point depends on the magnitude of the number. The number of digits after the decimal point is equal to the requested precision. ²

Character	Argument	Output Format	
F	Floating-point	Identical to the f format except that uppercase alphabetic characters are used instead of lowercase alphabetic characters. ²	
е	Floating-point	Signed value having the form $[-]d.dddd$ e $[sign]ddd$, where d is a single-decimal digit, $dddd$ is one or more decimal digits, ddd is 2 or 4 decimal digits, and $sign$ is + or $-$. ²	
Е	Floating-point	Identical to the e format except that uppercase alphabetic characters are used instead of lowercase alphabetic characters. ²	
g	Floating-point	Signed value printed in f or e format. The e format is used only when the exponent of the value is less than -4 or greater than <i>precision</i> . Trailing zeros are truncated, and the decimal point appears only if one or more digits follow it. ²	
G	Floating-point	Identical to the g format except that uppercase alphabetic characters are used instead of lowercase alphabetic characters. ²	
С	Character (byte)	Single character.	
S	String	Characters (bytes) printed up to the first null character (\0) or until <i>precision</i> is reached.	
n	Pointer to integer	Number of characters (bytes) successfully written so far to the <i>stream</i> or buffer; this value is stored in the integer whose address is given as the argument.	
р	Pointer	Pointer converted to a sequence of printable characters. It can be one of the following:	
		• space pointer	
		system pointerinvocation pointer	
		procedure pointer	
		open pointer	
		• suspend pointer	
		data pointer	
		• label pointer	
lc or C	Wide Character	The (wchar_t) character is converted to a multibyte character as if by a call to wctomb(), and this character is printed out. ¹	
ls or S	Wide Character	The (wchar_t) characters up to the first (wchar_t) null character (L\0), or until precision is reached, are converted to multibyte characters, as if by a call to wcstombs(), and these characters are printed out. If the argument is a null string, (null) is printed. ¹	

Notes:

- 1. See the documentation for the wctomb() function or the documentation for the wcstombs() function for more information. You can also find additional information in "Wide Characters" on page 527.
- 2. If the H, D, or DD format size specifiers are not used, only 15 significant digits of output are guaranteed.

The following list shows the format of the printed values for i5/OS pointers, and gives a brief description of the components of the printed values.

Space pointer: SPP:Context:Object:Offset:AG

Context: type, subtype and name of the context Object: type, subtype and name of the object

Offset: offset within the space

AG: Activation group ID

System pointer: SYP:Context:Object:Auth:Index:AG

Context: type, subtype and name of the context Object: type, subtype and name of the object

Auth: authority

Index: Index associated with the pointer

AG: Activation group ID

Invocation pointer: IVP:Index:AG

Index: Index associated with the pointer

AG: Activation group ID

Procedure pointer: PRP:Index:AG

Index: Index associated with the pointer

AG: Activation group ID

Suspend pointer: SUP:Index:AG

Index: Index associated with the pointer

AG: Activation group ID

Data pointer: DTP:Index:AG

Index: Index associated with the pointer

AG: Activation group ID

Label pointer: LBP:Index:AG

Index associated with the pointer Index:

AG: Activation group ID

NULL pointer: NULL

The following restrictions apply to pointer printing and scanning on the i5/OS operating system:

- If a pointer is printed out and scanned back from the same activation group, the scanned back pointer will be compared equal to the pointer printed out.
- If a scanf() family function scans a pointer that was printed out by a different activation group, the scanf() family function will set the pointer to NULL.
- If a pointer is printed out in a teraspace environment, just the hexadecimal value of the pointer is printed out. These results are the same as when using %#p.

See the IBM Rational Development Studio for i: ILE C/C++ Programmer's Guide for more information about using i5/OS pointers.

If a floating-point value of INFINITY or Not-a-Number (NaN) is formatted using the e, f, or g format, the output string is infinity or nan. If a floating-point value of INFINITY or Not-A-Number (NaN) is formatted using the E, F, or G format, the output string is INFINITY or NAN.

The flag characters and their meanings are as follows (notice that more than one flag can appear in a format specification):

Flag	Meaning	Default
-	Left-justify the result within the field width.	Right-justify.
+	Prefix the output value with a sign (+ or –) if the output value is of a signed type.	Sign appears only for negative signed values (-).
blank(' ')	Prefix the output value with a blank if the output value is signed and positive. The + flag overrides the <i>blank</i> flag if both appear, and a positive signed value will be output with a sign.	No blank.
#	When used with the o, x, or X formats, the # flag prefixes any nonzero output value with 0, 0x, or 0X, respectively.	No prefix.
	When used with the f, F, D(n,p), e, or E formats, the # flag forces the output value to contain a decimal point in all cases.	Decimal point appears only if digits follow it.
	When used with the g or G formats, the # flag forces the output value to contain a decimal point in all cases and prevents the truncation of trailing zeros.	Decimal point appears only if digits follow it; trailing zeros are truncated.
	When used with the ls or S format, the # flag causes precision to be measured in characters, regardless of the size of the character. For example, if single-byte characters are being printed, a precision of 4 would result in 4 bytes being printed. If double-byte characters are being printed, a precision of 4 would result in 8 bytes being printed.	Precision indicates the maximum number of bytes to be output.
	When used with the p format, the # flag converts the pointer to hex digits. These hex digits cannot be converted back into a pointer, unless in a teraspace environment.	Pointer converted to a sequence of printable characters.
0	When used with the d, i, D(n,p) o, u, x, X, e, E, f, F, g, or G formats, the 0 flag causes leading 0s to pad the output to the field width. The 0 flag is ignored if precision is specified for an integer or if the – flag is specified.	Space padding. No space padding for D(n,p).

The # flag should not be used with c, lc, d, i, u, or s types.

Width is a nonnegative decimal integer controlling the minimum number of characters printed. If the number of characters (bytes) in the output value is less than the specified *width*, blanks are added on the left or the right (depending on whether the - flag is specified) until the minimum width is reached.

Width never causes a value to be truncated; if the number of characters (bytes) in the output value is greater than the specified *width*, or *width* is not given, all characters of the value are printed (subject to the *precision* specification).

For the ls or S type, *width* is specified in bytes. If the number of bytes in the output value is less than the specified width, single-byte blanks are added on the left or the right (depending on whether the - flag is specified) until the minimum width is reached.

The *width* specification can be an asterisk (*), in which case an argument from the argument list supplies the value. The *width* argument must precede the value being formatted in the argument list.

Precision is a nonnegative decimal integer preceded by a period, which specifies the number of characters to be printed or the number of decimal places. Unlike the *width* specification, the *precision* can cause truncation of the output value or rounding of a floating-point or packed decimal value.

The *precision* specification can be an asterisk (*), in which case an argument from the argument list supplies the value. The *precision* argument must precede the value being formatted in the argument list.

The interpretation of the precision value and the default when the precision is omitted depend on the type, as shown in the following table:

Table 4. Values of Precision

Type	Meaning	Default
i d u o x	Precision specifies the minimum number of digits to be printed. If the number of digits in the argument is less than precision, the output value is padded on the left with zeros. The value is not truncated when the number of digits exceeds precision.	If <i>precision</i> is 0 or omitted entirely, or if the period (.) appears without a number following it, the <i>precision</i> is set to 1.
f F D(n,p) e E	Precision specifies the number of digits to be printed after the decimal point. The last digit printed is rounded.	Default <i>precision</i> for f, F, e and E is six. Default <i>precision</i> for D(n,p) is p. If <i>precision</i> is 0 or the period appears without a number following it, no decimal point is printed.
g G	<i>Precision</i> specifies the maximum number of significant digits printed.	All significant digits are printed. Default <i>precision</i> is six.
С	No effect.	The character is printed.
lc	No effect.	The wchar_t character is converted and resulting multibyte character is printed.
S	<i>Precision</i> specifies the maximum number of characters (bytes) to be printed. Characters (bytes) in excess of <i>precision</i> are not printed.	Characters are printed until a null character is encountered.
ls	Precision specifies the maximum number of bytes to be printed. Bytes in excess of precision are not printed; however, multibyte integrity is always preserved.	wchar_t characters are converted and resulting multibyte characters are printed.

Return Value

The printf() function returns the number of bytes printed. The value of errno may be set to:

Value Meaning

EBADMODE

The file mode that is specified is not valid.

ECONVERT

A conversion error occurred.

EIOERROR

A non-recoverable I/O error occurred.

EIORECERR

A recoverable I/O error occurred.

EILSEQ

An invalid multibyte character sequence was encountered.

EPUTANDGET

An illegal write operation occurred after a read operation.

ESTDOUT

stdout cannot be opened.

Note: The radix character for the printf() function is locale sensitive. The radix character is the decimal point to be used for the # flag character of the format string parameter for the format types f, F, D(n,p), e, E, g, and G.

Example that uses printf()

```
This example prints data in a variety of formats.
```

```
#include <stdio.h>
#include <stdlib.h>
int main(void)
   char ch = 'h', *string = "computer";
   int count = 234, hex = 0x10, oct = 010, dec = 10;
   double fp = 251.7366;
   wchar_t wc = (wchar_t)0x0058;
   wchar t ws[4];
   printf("1234567890123%n4567890123456789\n\n", &count);
   printf("Value of count should be 13; count = d\n\, count);
   printf("%10c%5c\n", ch, ch);
   printf("%25s\n%25.4s\n\n", string, string);
   printf("%f
                %.2f
                       %e
                             %E\n\n", fp, fp, fp, fp);
                       %i\n\n", hex, oct, dec);
   printf("%i
/****** Output should be similar to: *********
234
    +234
             000234
                                    352
12345678901234567890123456789
Value of count should be 13; count = 13
 h
      h
         computer
             comp
251.736600
             251.74
                      2.517366e+02
                                     2.517366E+02
           10
16
Example that uses printf()
    #include <stdio.h>
    #include <stdlib.h>
    #include <locale.h>
    /* This program is compiled with LOCALETYPE(*LOCALEUCS2) and
    /* SYSIFCOPT(*IFSIO)
    /* We will assume the locale setting is the same as the CCSID of the */
    /* job. We will also assume any files involved have a CCSID of
                                                                      */
    /* 65535 (no convert). This way if printf goes to the screen or
                                                                      */
    /* a file the output will be the same.
   int main(void)
                               /* UNICODE X */
       wchar_t wc = 0x0058;
       wchar_t ws[4];
       setlocale(LC ALL,
        "/QSYS.LIB/EN_US.LOCALE"); /* a CCSID 37 locale */
       ws[0] = 0x0041;
                           /* UNICODE A */
       ws[1] = (wchar t)0x0042;
                                  /* UNICODE B
                                     /* UNICODE C
       ws[2] = (wchar t)0x0043;
       ws[3] = (wchar_t)0x0000;
```

```
/* The output displayed is CCSID 37 */
       printf("%1c %1s\n\n",wc,ws);
printf("%1c %1s\n\n",wc,ws);
        /* Now let's try a mixed-byte CCSID example */
        /* You would need a device that can handle mixed bytes to */
        /* display this correctly.
        setlocale(LC ALL,
        "/QSYS.LIB/JA_JP.LOCALE");/* a CCSID 5026 locale */
        /* big A means an A that takes up 2 bytes on the screen
        /* It will look bigger then single byte A
                                                                  */
        ws[0] = (wchar t)0xFF21;
                                  /* UNICODE big A
        ws[1] = (wchar_t)0xFF22;
                                       /* UNICODE big B
                                                           */
        ws[2] = (wchar t)0xFF23;
                                       /* UNICODE big C
                                                           */
        ws[3] = (wchar_t)0x0000;
                                       /* UNICODE big 1
        wc = 0xff11;
        printf("%lc %ls\n\n",wc,ws);
        /* The output of this printf is not shown below and it
        /* will differ depending on the device you display it on,*/
        /* but if you looked at the string in hex it would look */
        /* like this: 0E42F10F404040400E42C142C242C30F
        /* OE is shift out, OF is shift in, and 42F1 is the
        /* big 1 in CCSID 5026 */
        printf("%lc %.4ls\n\n",wc,ws);
        /* The output of this printf is not shown below either. */
        /* The hex would look like:
                                                                */
        /* 0E42F10F404040400E42C10F
        /* Since the precision is in bytes we only get 4 bytes */
                                  */
        /* of the string.
        printf("%lc %#.21s\n\n",wc,ws);
        /* The output of this printf is not shown below either. */
        /* The hex would look like:
        /* 0E42F10F404040400E42C142C20F
       /* The # means precision is in characters reguardless
       /* of size. So we get 2 characters of the string.
 /****** Output should be similar to: *********
Χ
      ABC
      AB
Example that uses printf()
 #include <stdio.h>
 #include <stdlib.h>
 #include <locale.h>
 /* This program is compile LOCALETYPE(*LOCALE) and
                                                                   */
 /* SYSIFCOPT(*IFSIO) */
 int main(void)
 {
                                      /* D */
     wchar_t wc = (wchar_t)0x00C4;
     wchar t ws[4];
     ws[0] = (wchar t)0x00C1;
                                     /* A
                                            */
     ws[1] = (wchar_t)0x00C2;
                                     /* B
                                     /* C
     ws[2] = (wchar_t)0x00C3;
```

```
ws[3] = (wchar t)0x0000;
    /* The output displayed is CCSID 37 */
    printf("%lc %ls\n\n",wc,ws);
    /* Now let's try a mixed-byte CCSID example */
    /* You would need a device that can handle mixed bytes to */
    /* display this correctly.
    setlocale(LC ALL,
    "/QSYS.lib/JA_JP.LOCALE"); /* a CCSID 5026 locale */
    /* big A means an A that takes up 2 bytes on the screen
                                                             */
    /* It will look bigger than single byte A
                                                             */
    ws[0] = (wchar t)0x42C1;
                                   /* big A
    ws[1] = (wchar t)0x42C2;
                                   /* big B
                                   /* big C
    ws[2] = (wchar_t)0x42C3;
    ws[3] = (wchar t)0x0000;
    wc = 0x42F1;
                                   /* big 1 */
    printf("%lc %ls\n\n",wc,ws);
    /* The output of this printf is not shown below and it */
    /* will differ depending on the device you display it on,*/
    /* but if you looked at the string in hex it would look */
    /* like this: 0E42F10F404040400E42C142C242C30F
    /* OE is shift out, OF is shift in, and 42F1 is the
                                                            */
    /* big 1 in CCSID 5026 */
    printf("%lc %.4ls\n\n",wc,ws);
    /* The output of this printf is not shown below either. */
    /* The hex would look like:
    /* 0E42F10F404040400E42C10F
    /* Since the precision is in bytes we only get 4 bytes */
    /* of the string.
    printf("%1c \%#.21s\n\n",wc,ws);
    /* The output of this printf is not shown below either. */
    /* The hex would look like:
                                                           */
    /* 0E42F10F404040400E42C142C20F
    /* The # means precision is in characters regardless
    /* of size. So we get 2 characters of the string.
/******* Output should be similar to: *********
D
     ABC
```

- "fprintf() Write Formatted Data to a Stream" on page 116
- "fscanf() Read Formatted Data" on page 132
- "scanf() Read Data" on page 329
- "sprintf() Print Formatted Data to Buffer" on page 351
- "sscanf() Read Data" on page 354
- "vfprintf() Print Argument Data to Stream" on page 424
- "vprintf() Print Argument Data" on page 431
- "vsprintf() Print Argument Data to Buffer" on page 435

- "wprintf() Format Data as Wide Characters and Print" on page 502
- "<stdio.h>" on page 16

putc() - putchar() - Write a Character

Format

```
#include <stdio.h>
int putc(int c, FILE *stream);
int putchar(int c);
```

Language Level: ANSI

Threadsafe: No. #undef putc or #undef putchar allows the putc or putchar function to be called instead of the macro version of these functions. The functions are threadsafe.

Description

The putc() function converts c to unsigned char and then writes c to the output *stream* at the current position. The putchar() is equivalent to putc(c, stdout).

The putc() function can be defined as a macro so the argument can be evaluated multiple times.

The putc() and putchar() functions are not supported for files opened with type=record.

Return Value

The putc() and putchar() functions return the character written. A return value of EOF indicates an error.

The value of errno may be set to:

Value Meaning

ECONVERT

A conversion error occurred.

EPUTANDGET

An illegal write operation occurred after a read operation.

EIOERROR

A non-recoverable I/O error occurred.

EIORECERR

A recoverable I/O error occurred.

Example that uses putc()

This example writes the contents of a buffer to a data stream. In this example, the body of the for statement is null because the example carries out the writing operation in the test expression.

- "fputc() Write Character" on page 118
- "fwrite() Write Items" on page 145
- "getc() getchar() Read a Character" on page 151
- "puts() Write a String" on page 240
- "putwc() Write Wide Character" on page 241
- "putwchar() Write Wide Character to stdout" on page 243
- "<stdio.h>" on page 16

putenv() — Change/Add Environment Variables

Format

```
#include <stdlib.h>
int putenv(const char *varname);
```

Language Level: XPG4

Threadsafe: Yes

Job CCSID Interface: All character data sent to this function is expected to be in the CCSID of the job. All character data returned by this function is in the CCSID of the job. See "Understanding CCSIDs and Locales" on page 524 for more information.

Description

The putenv() function sets the value of an environment variable by altering an existing variable or creating a new one. The *varname* parameter points to a string of the form var=x, where x is the new value for the environment variable var.

```
The name cannot contain a blank or an equal ( = ) symbol. For example, PATH NAME=/my_lib/joe_user
```

is not valid because of the blank between PATH and NAME. Similarly, PATH=NAME=/my lib/joe user

is not valid because of the equal symbol between PATH and NAME. The system interprets all characters following the first equal symbol as being the value of the environment variable.

Return Value

The putenv() function returns 0 if successful. If putenv() fails then -1 is returned and errno is set to indicate the error.

Example that uses putenv()

Related Information

- "getenv() Search for Environment Variables" on page 153
- "<stdlib.h>" on page 17

puts() — Write a String

Format

```
#include <stdio.h>
int puts(const char *string);
```

Language Level: ANSI

Threadsafe: Yes.

Description

The puts () function writes the given *string* to the standard output stream stdout; it also appends a new-line character to the output. The ending null character is not written.

Return Value

The puts() function returns EOF if an error occurs. A nonnegative return value indicates that no error has occurred.

The value of errno may be set to:

Value Meaning

240 ILE C/C++ Runtime Library Functions 7.1

ECONVERT

A conversion error occurred.

EPUTANDGET

An illegal write operation occurred after a read operation.

EIOERROR

A non-recoverable I/O error occurred.

EIORECERR

A recoverable I/O error occurred.

Example that uses puts()

This example writes Hello World to stdout.

```
#include <stdio.h>
int main(void)
{
   if ( puts("Hello World") == EOF )
      printf( "Error in puts\n" );
}
/**********************
Hello World
*/
```

Related Information

- "fputs() Write String" on page 121
- "fputws() Write Wide-Character String" on page 124
- "gets() Read a Line" on page 155
- "putc() putchar() Write a Character" on page 238
- "putwc() Write Wide Character"
- "<stdio.h>" on page 16

putwc() — Write Wide Character

Format

```
#include <stdio.h>
#include <wchar.h>
wint_t putwc(wint_t wc, FILE *stream);
```

Language Level: ANSI

Threadsafe: Yes.

Locale Sensitive: The behavior of this function might be affected by the LC_CTYPE category of the current locale. This behavior might also be affected by the LC_UNI_CTYPE category of the current locale if LOCALETYPE(*LOCALEUCS2) or LOCALETYPE(*LOCALEUTF) is specified on the compilation command. This function is not available when LOCALETYPE(*CLD) is specified on the compilation command. For more information, see "Understanding CCSIDs and Locales" on page 524.

Integrated File System Interface: This function is not available when SYSIFCOPT(*NOIFSIO) is specified on the compilation command.

Wide Character Function: See "Wide Characters" on page 527 for more information.

Description

The putwc() function writes the wide character wc to the stream at the current position. It also advances the file position indicator for the stream appropriately. The putwc() function is equivalent to the fputwc() function except that some platforms implement putwc() as a macro. Therefore, for portability, the stream argument to putwc() should not be an expression with side effects.

Using a non-wide-character function with the putwc() function on the same stream results in undefined behavior. After calling the putwc() function, flush the buffer or reposition the stream pointer before calling a write function for the stream, unless EOF has been reached. After a write operation on the stream, flush the buffer or reposition the stream pointer before calling the putwc() function.

Return Value

The putwc() function returns the wide character written. If a write error occurs, it sets the error indicator for the stream and returns WEOF. If an encoding error occurs when a wide character is converted to a multibyte character, the putwc() function sets errno to EILSEQ and returns WEOF.

For information about errno values for putwc(), see "fputc() — Write Character" on page 118.

Example that uses putwc()

The following example uses the putwc() function to convert the wide characters in wcs to multibyte characters and write them to the file putwc.out.

```
#include <stdio.h>
#include <stdlib.h>
#include <wchar.h>
#include <errno.h>
int main(void)
  FILE
         *stream;
  wchar t *wcs = L"A character string.";
        i;
  if (NULL == (stream = fopen("putwc.out", "w"))) {
     printf("Unable to open: \"putwc.out\".\n");
     exit(1);
  }
  for (i = 0; wcs[i] != L' \setminus 0'; i++) {
     errno = 0;
     if (WEOF == putwc(wcs[i], stream)) {
        printf("Unable to putwc() the wide character.\n"
              "wcs[%d] = 0x%1x\n", i, wcs[i]);
        if (EILSEQ == errno)
           printf("An invalid wide character was encountered.\n");
        exit(1);
  fclose(stream);
  return 0;
     The output file putwc.out should contain:
     A character string.
```

Related Information

- "fputc() Write Character" on page 118
- "fputwc() Write Wide Character" on page 122
- "fputws() Write Wide-Character String" on page 124
- "getwc() Read Wide Character from Stream" on page 156
- "putc() putchar() Write a Character" on page 238
- "putwchar() Write Wide Character to stdout"
- "<stdio.h>" on page 16
- "<wchar.h>" on page 18

putwchar() — Write Wide Character to stdout

Format

```
#include <wchar.h>
wint t putwchar(wint t wc);
```

Language Level: ANSI

Threadsafe: Yes.

Locale Sensitive: The behavior of this function might be affected by the LC_CTYPE category of the current locale. This behavior might also be affected by the LC_UNI_CTYPE category of the current locale if LOCALETYPE(*LOCALEUCS2) or LOCALETYPE(*LOCALEUTF) is specified on the compilation command. This function is not available when LOCALETYPE(*CLD) is specified on the compilation command. For more information, see "Understanding CCSIDs and Locales" on page 524.

Integrated File System Interface: This function is not available when SYSIFCOPT(*NOIFSIO) is specified on the compilation command.

Wide Character Function: See "Wide Characters" on page 527 for more information.

Description

The putwchar() function converts the wide character wc to a multibyte character and writes it to stdout. A call to the putwchar() function is equivalent to putwc(wc, stdout).

Using a non-wide-character function with the putwchar() function on the same stream results in undefined behavior. After calling the putwchar() function, flush the buffer or reposition the stream pointer before calling a write function for the stream, unless EOF has been reached. After a write operation on the stream, flush the buffer or reposition the stream pointer before calling the putwchar() function.

Return Value

The putwchar() function returns the wide character written. If a write error occurs, the putwchar() function sets the error indicator for the stream and returns WEOF. If an encoding error occurs when a wide character is converted to a multibyte character, the putwchar() function sets error to EILSEQ and returns WEOF.

For information about errno values for putw(), see "fputc() — Write Character" on page 118.

Example that uses putwchar()

This example uses the putwchar() function to write the string in wcs.

```
#include <stdio.h>
#include <wchar.h>
#include <errno.h>
#include <stdlib.h>
int main(void)
  wchar t *wcs = L"A character string.";
  int
        i;
  for (i = 0; wcs[i] != L'\setminus 0'; i++) {
     errno = 0;
     if (WEOF == putwchar(wcs[i])) {
       printf("Unable to putwchar() the wide character.\n");
       printf("wcs[%d] = 0x%]x\n", i, wcs[i]);
       if (EILSEQ == errno)
          printf("An invalid wide character was encountered.\n");
       exit(EXIT FAILURE);
  return 0;
  /***********************
     The output should be similar to :
     A character string.
```

- "fputc() Write Character" on page 118
- "fputwc() Write Wide Character" on page 122
- "fputws() Write Wide-Character String" on page 124
- "getwchar() Get Wide Character from stdin" on page 158
- "putc() putchar() Write a Character" on page 238
- "putwc() Write Wide Character" on page 241
- "<wchar.h>" on page 18

qsort() — Sort Array

Format

Language Level: ANSI

Threadsafe: Yes.

Description

The qsort() function sorts an array of *num* elements, each of *width* bytes in size. The *base* pointer is a pointer to the array to be sorted. The qsort() function overwrites this array with the sorted elements.

The *compare* argument is a pointer to a function you must supply that takes a pointer to the *key* argument and to an array *element*, in that order. The qsort() function calls this function one or more times during the search. The function must compare the *key* and the *element* and return one of the following values:

Value	Meaning
-------	---------

Less than 0	key less than element
0	key equal to element
Greater than 0	key greater than element

Value Meaning

Less than 0

key less than element

0 key equal to element

Greater than 0

key greater than element

The sorted array elements are stored in ascending order, as defined by your *compare* function. You can sort in reverse order by reversing the sense of "greater than" and "less than" in *compare*. The order of the elements is unspecified when two elements compare equally.

Return Value

There is no return value.

Example that uses qsort()

This example sorts the arguments (argv) in ascending lexical sequence, using the comparison function compare() supplied in the example.

```
#include <stdio.h>
#include <stdlib.h>
#include <string.h>
              /* Declaration of compare() as a function */
int compare(const void *, const void *);
int main (int argc, char *argv[])
   int i;
  argv++;
  argc--
   qsort((char *)argv, argc, sizeof(char *), compare);
   for (i = 0; i < argc; ++i)
     printf("%s\n", argv[i]);
   return 0;
int compare (const void *arg1, const void *arg2)
              /* Compare all of both strings */
   return(strcmp(*(char **)arg1, *(char **)arg2));
/****** If the program is passed the arguments: *******
****** 'Does' 'this' 'really' 'sort' 'the' 'arguments' 'correctly?'****
****** then the expected output is: *********
arguments
correctly?
really
sort
the
this
Does
*/
```

- "bsearch() Search Arrays" on page 51
- "<stdlib.h>" on page 17

QXXCHGDA() — Change Data Area

Format

Language Level: ILE C Extension

Threadsafe: Yes.

Job CCSID Interface: All character data sent to this function is expected to be in the CCSID of the job. All character data returned by this function is in the CCSID of the job. See "Understanding CCSIDs and Locales" on page 524 for more information.

The QXXCHGDA() function allows you to change the data area specified by *dtaname*, starting at position *offset*, with the data in the user buffer pointed to by *dtaptr* of length *len*. The structure *dtaname* contains the names of the data area and the library that contains the data area. The values that can be specified for the data area name are:

- *LDA Specifies that the contents of the local data area are to be changed. The library name *dtaa_lib* must be blank.
- *GDA Specifies that the contents of the group data area are to be changed. The library name *dtaa_lib* must be blank.

data-area-name

Specifies that the contents of the data area created using the Create Data Area (CRTDTAARA) CL command are to be changed. The library name *dtaa_lib* must be either *LIBL, *CURLIB, or the name of the library where the data area (*data-area-name*) is located. The data area is locked while it is being changed.

QXXCHGDA can only be used to change character data.

Example that uses QXXCHGDA()

Related Information

• "QXXRTVDA() — Retrieve Data Area" on page 251

QXXDTOP() — Convert Double to Packed Decimal

Format

Language Level: ILE C Extension

Threadsafe: Yes.

Description

The QXXDTOP function converts the *double* value specified in *value* to a packed decimal number with *digits* total digits, and *fraction* fractional digits. The result is stored in the array pointed to by *pptr*.

Example that uses QXXDTOP()

```
#include <xxcvt.h>
#include <stdio.h>
int main(void)
  unsigned char pptr[10];
 int digits = 8, fraction = 6;
 double value = 3.141593;
  QXXDTOP(pptr, digits, fraction, value);
```

Related Information

- "QXXDTOZ() —Convert Double to Zoned Decimal"
- "QXXITOP() Convert Integer to Packed Decimal" on page 249
- "QXXITOZ() Convert Integer to Zoned Decimal" on page 249
- "QXXPTOD() Convert Packed Decimal to Double" on page 250
- "QXXPTOI() Convert Packed Decimal to Integer" on page 251
- "QXXZTOD() Convert Zoned Decimal to Double" on page 253
- "QXXZTOI() Convert Zoned Decimal to Integer" on page 254

QXXDTOZ() —Convert Double to Zoned Decimal

Format

```
#include <xxcvt.h>
void QXXDTOZ(unsigned char *zptr, int digits, int fraction,
             double value);
```

Language Level: ILE C Extension

Threadsafe: Yes.

Description

The QXXDTOZ function converts the double value specified in value to a zoned decimal number with digits total digits, and fraction fractional digits. The result is stored in the array pointed to by zptr.

Example that uses QXXDTOZ()

```
#include <xxcvt.h>
#include <stdio.h>
int main(void)
 unsigned char zptr[10];
 int digits = 8, fraction = 6;
 double value = 3.141593;
  QXXDTOZ(zptr, digits, fraction, value);
                          /* Zoned value is : 03141593 */
```

Related Information

- "QXXDTOP() Convert Double to Packed Decimal" on page 247
- "QXXITOP() Convert Integer to Packed Decimal" on page 249
- "QXXITOZ() Convert Integer to Zoned Decimal" on page 249

- "QXXPTOD() Convert Packed Decimal to Double" on page 250
- "QXXPTOI() Convert Packed Decimal to Integer" on page 251
- "QXXZTOD() Convert Zoned Decimal to Double" on page 253
- "QXXZTOI() Convert Zoned Decimal to Integer" on page 254

QXXITOP() — Convert Integer to Packed Decimal

Format

Language Level: ILE C Extension

Threadsafe: Yes.

Description

The QXXITOP function converts the integer specified in *value* to a packed decimal number with *digits* total digits, and *fraction* fractional digits. The result is stored in the array pointed to by *pptr*.

Example that uses QXXITOP()

```
#include <xxcvt.h>
#include <stdio.h>

int main(void)
{
   unsigned char pptr[10];
   int digits = 3, fraction = 0;
   int value = 116;

   QXXITOP(pptr, digits, fraction, value);
}
```

Related Information

- "QXXDTOP() Convert Double to Packed Decimal" on page 247
- "QXXDTOZ() —Convert Double to Zoned Decimal" on page 248
- "QXXITOZ() Convert Integer to Zoned Decimal"
- "QXXPTOD() Convert Packed Decimal to Double" on page 250
- "QXXPTOI() Convert Packed Decimal to Integer" on page 251
- "QXXZTOD() Convert Zoned Decimal to Double" on page 253
- "QXXZTOI() Convert Zoned Decimal to Integer" on page 254

QXXITOZ() — Convert Integer to Zoned Decimal

Format

```
#include <xxcvt.h>
void QXXITOZ(unsigned char *zptr, int digits, int fraction, int value);
```

Language Level: ILE C Extension

Threadsafe: Yes.

The QXXITOZ function converts the integer specified in *value* to a zoned decimal number with *digits* total digits, and *fraction* fractional digits. The result is stored in the array pointed to by *zptr*.

Example that uses QXXITOZ()

Related Information

- "QXXDTOP() Convert Double to Packed Decimal" on page 247
- "QXXDTOZ() —Convert Double to Zoned Decimal" on page 248
- "QXXITOP() Convert Integer to Packed Decimal" on page 249
- "QXXPTOD() Convert Packed Decimal to Double"
- "QXXPTOI() Convert Packed Decimal to Integer" on page 251
- "QXXZTOD() Convert Zoned Decimal to Double" on page 253
- "QXXZTOI() Convert Zoned Decimal to Integer" on page 254

QXXPTOD() — Convert Packed Decimal to Double

Format

```
#include <xxcvt.h>
double QXXPTOD(unsigned char *pptr, int digits, int fraction);
```

Language Level: ILE C Extension

Threadsafe: Yes.

Description

The QXXPTOD function converts a packed decimal number to a double.

Example that uses QXXPTOD()

- "QXXDTOP() Convert Double to Packed Decimal" on page 247
- "QXXDTOZ() —Convert Double to Zoned Decimal" on page 248
- "QXXITOP() Convert Integer to Packed Decimal" on page 249
- "QXXITOZ() Convert Integer to Zoned Decimal" on page 249
- "QXXPTOI() Convert Packed Decimal to Integer"
- "QXXZTOD() Convert Zoned Decimal to Double" on page 253
- "QXXZTOI() Convert Zoned Decimal to Integer" on page 254

QXXPTOI() — Convert Packed Decimal to Integer

Format

```
#include <xxcvt.h>
int QXXPTOI(unsigned char *pptr, int digits, int fraction);
```

Language Level: ILE C Extension

Threadsafe: Yes.

Description

The QXXPTOI function converts a packed decimal number to an *integer*.

Example that uses QXXPTOI()

Related Information

- "QXXDTOP() Convert Double to Packed Decimal" on page 247
- "QXXDTOZ() —Convert Double to Zoned Decimal" on page 248
- "QXXITOP() Convert Integer to Packed Decimal" on page 249
- "QXXITOZ() Convert Integer to Zoned Decimal" on page 249
- "QXXPTOD() Convert Packed Decimal to Double" on page 250
- "QXXZTOD() Convert Zoned Decimal to Double" on page 253
- "QXXZTOI() Convert Zoned Decimal to Integer" on page 254

QXXRTVDA() — Retrieve Data Area

Format

Language Level: ILE C Extension

Threadsafe: Yes.

Job CCSID Interface: All character data sent to this function is expected to be in the CCSID of the job. All character data returned by this function is in the CCSID of the job. See "Understanding CCSIDs and Locales" on page 524 for more information.

Description

The following typedef definition is included in the <xxdtaa.h> header file. The character arrays are not null-ended strings so they must be blank filled.

```
typedef struct DTAA NAME T {
   char dtaa_name[10]; /* name of data area */
   char dtaa_lib[10]; /* library that contains data area */
} DTAA NAME T;
```

The QXXRTVDA() function retrieves a copy of the data area specified by dtaname starting at position offset with a length of len. The structure dtaname contains the names of the data area and the library that contains the data area. The values that can be specified for the data area name are:

- *LDA The contents of the local data area are to be retrieved. The library name dtaa_lib must be blank.
- *GDA The contents of the group data area are to be retrieved. The library name dtaa_lib must be blank.
- *PDA Specifies that the contents of the program initialization parameters (PIP) data area are to be retrieved. The PIP data area is created for each pre-started job and is a character area up to 2000 characters in length. You cannot retrieve the PIP data area until you have acquired the requester. The library name *dtaa_lib* must be blank.

data-area-name

Specifies that the contents of the data area created using the Create Data Area (CRTDTAARA) CL command are to be retrieved. The library name dtaa lib must be either *LIBL, *CURLIB, or the name of the library where the data area (data-area-name) is located. The data area is locked while the data is being retrieved.

The parameter dtaptr is a pointer to the storage that receives the retrieved copy of the data area. Only character data can be retrieved using QXXRTVDA.

Example that uses QXXRTVDA()

```
#include <stdio.h>
#include <xxdtaa.h>
#define DATA_AREA LENGTH 30
#define START
#define LENGTH
                          7
int main(void)
 char uda_area[DATA_AREA_LENGTH];
/* Retrieve data from user-defined data area currently in MYLIB */
  DTAA NAME T dtaname = {"USRDDA
                                   ", "MYLIB
/* Use the function to retrieve some data into uda area.
 QXXRTVDA(dtaname, START, LENGTH, uda_area);
/* Print the contents of the retrieved subset.
                                                                 */
 printf("uda_area contains %7.7s\n",uda_area);
```

• "QXXCHGDA() — Change Data Area" on page 246

QXXZTOD() — Convert Zoned Decimal to Double

Format

```
#include <xxcvt.h>
double QXXZTOD(unsigned char *zptr, int digits, int fraction);
```

Language Level: ILE C Extension

Threadsafe: Yes.

Description

The QXXZTOD function converts to a *double*, the zoned decimal number (with *digits* total digits, and *fraction* fractional digits) pointed to by *zptr*. The resulting *double* value is returned.

Example that uses QXXZTOD()

Related Information

- "QXXDTOP() Convert Double to Packed Decimal" on page 247
- "QXXDTOZ() —Convert Double to Zoned Decimal" on page 248
- "QXXITOP() Convert Integer to Packed Decimal" on page 249
- "QXXITOZ() Convert Integer to Zoned Decimal" on page 249

- "QXXPTOD() Convert Packed Decimal to Double" on page 250
- "QXXPTOI() Convert Packed Decimal to Integer" on page 251
- "QXXZTOI() Convert Zoned Decimal to Integer"

QXXZTOI() — Convert Zoned Decimal to Integer

Format

```
#include <xxcvt.h>
int QXXZTOI(unsigned char *zptr, int digits, int fraction);
```

Language Level: ILE C Extension

Threadsafe: Yes.

Description

The QXXZTOI function converts to an *integer*, the zoned decimal number (with *digits* total digits, and *fraction* fractional digits) pointed to by *zptr*. The resulting integer is returned.

Example that uses QXXZTOI()

Related Information

- "QXXDTOP() Convert Double to Packed Decimal" on page 247
- "QXXDTOZ() —Convert Double to Zoned Decimal" on page 248
- "QXXITOP() Convert Integer to Packed Decimal" on page 249
- "QXXITOZ() Convert Integer to Zoned Decimal" on page 249
- "QXXPTOD() Convert Packed Decimal to Double" on page 250
- "QXXPTOI() Convert Packed Decimal to Integer" on page 251
- "QXXZTOD() Convert Zoned Decimal to Double" on page 253

raise() — Send Signal

Format

```
#include <signal.h>
int raise(int sig);
```

Language Level: ANSI

Threadsafe: Yes.

The raise() function sends the signal *sig* to the running program. If compiled with SYSIFCOPT(*ASYNCSIGNAL) on the compilation command, this function uses asynchronous signals. The asynchronous version of this function throws a signal to the process or thread.

Return Value

The raise() function returns 0 if successful, nonzero if unsuccessful.

Example that uses raise()

This example establishes a signal handler called sig_hand for the signal SIGUSR1. The signal handler is called whenever the SIGUSR1 signal is raised and will ignore the first nine occurrences of the signal. On the tenth raised signal, it exits the program with an error code of 10. Note that the signal handler must be reestablished each time it is called.

Related Information

- "signal() Handle Interrupt Signals" on page 345
- "Signal Handling Action Definitions" on page 511
- "<signal.h>" on page 13
- Signal APIs in the APIs topic in the i5/OS Information Center.
- POSIX thread APIs in the APIs topic in the i5/OS Information Center.

rand(), rand_r() — Generate Random Number

Format

```
#include <stdlib.h>
int rand(void);
int rand_r(unsigned int *seed);
```

Language Level: ANSI

Threadsafe: No. rand() is not threadsafe, but rand_r() is.

The rand() function generates a pseudo-random integer in the range 0 to RAND_MAX (macro defined in <stdlib.h>). Use the srand() function before calling rand() to set a starting point for the random number generator. If you do not call the srand() function first, the default seed is 1.

Note: The rand_r() function is the restartable version of rand().

Return Value

The rand() function returns a pseudo-random number.

Example that uses rand()

This example prints the first 10 random numbers generated.

```
#include <stdlib.h>
#include <stdio.h>
int main(void)
  int x;
  for (x = 1; x \le 10; x++)
     printf("iteration %d, rand=%d\n", x, rand());
/************* Output should be similar to: ********
iteration 1, rand=16838
iteration 2, rand=5758
iteration 3, rand=10113
iteration 4, rand=17515
iteration 5, rand=31051
iteration 6, rand=5627
iteration 7, rand=23010
iteration 8, rand=7419
iteration 9, rand=16212
iteration 10, rand=4086
*/
```

Related Information

- "srand() Set Seed for rand() Function" on page 353
- "<stdlib.h>" on page 17

Racquire() — Acquire a Program Device

Format

```
#include <recio.h>
int _Racquire(_RFILE *fp, char *dev);
```

Language Level: ILE C Extension

Threadsafe: No.

Job CCSID Interface: All character data sent to this function is expected to be in the CCSID of the job. All character data returned by this function is in the CCSID of the job. See "Understanding CCSIDs and Locales" on page 524 for more information.

The _Racquire() function acquires the program device specified by the *dev* parameter and associates it with the file specified by *fp*. The *dev* parameter is a null-ended C string. The program device name must be specified in uppercase. The program device must be defined to the file.

This function is valid for display and ICF files.

Return Value

The _Racquire() function returns 1 if it is successful or zero if it is unsuccessful. The value of errno may be set to EIOERROR (a non-recoverable I/O error occurred) or EIORECERR (a recoverable I/O error occurred).

See Table 12 on page 507 and Table 14 on page 510 for errno settings.

Example that uses _Racquire()

```
#include <stdio.h>
#include <recio.h>
#include <string.h>
#include <stdlib.h>
int main(void)
    RFILE
              *fp;
   RIOFB T *rfb;
    /* Open the device file.
                                                                    */
   if ((fp = Ropen ( "MYLIB/T1677RD2", "ar+" )) == NULL )
       printf ( "Could not open file\n" );
       exit (1);
   Racquire (fp, "DEVICE1"); /* Acquire another program device. */
                                  /* Replace with actual device name.*/
    Rformat (fp,"FORMAT1");
                                  /* Set the record format for the
                                                                    */
                                  /* display file.
                                                                    */
   rfb = _{Rwrite} ( fp, "", 0 ); /* Set up the display.
                                                                    */
   /* Do some processing...
    _Rclose (fp);
```

Related Information

• "_Rrelease() — Release a Program Device" on page 313

_Rclose() — Close a File

Format

```
#include <recio.h>
int _Rclose(_RFILE *fp);
```

Language Level: ILE C Extension

Threadsafe: Yes.

Description

The _Rclose() function closes the file specified by *fp*. Before this file is closed, all buffers associated with it are flushed and all buffers reserved for it are released. The file is closed even if an exception occurs. The _Rclose() function applies to all types of files.

Note: The storage pointed to by the _RFILE pointer is freed by the_Rclose() function. After the use of the _Rclose() function, any attempt to use the _RFILE pointer is not valid.

Return Value

The _Rclose() function returns zero if the file is closed successfully, or EOF if the close operation failed or the file was already closed. The file is closed even if an exception occurs, and zero is returned.

The value of errno may be set to:

Value	Meaning
ENOTOPEN	The file is not open.
EIOERROR	A non-recoverable I/O error occurred.
EIORECERR	A recoverable I/O error occurred.

See Table 12 on page 507 and Table 14 on page 510 for errno settings.

Example that uses _Rclose()

Related Information

"_Ropen() — Open a Record File for I/O Operations" on page 288

_Rcommit() — Commit Current Record

Format

```
#include <recio.h>
int _Rcommit(char *cmtid);
```

Language Level: ILE C Extension

Threadsafe: No.

Job CCSID Interface: All character data sent to this function is expected to be in the CCSID of the job. All character data returned by this function is in the CCSID of the job. See "Understanding CCSIDs and Locales" on page 524 for more information.

Description

The _Rcommit() function completes the current transaction for the job that calls it and establishes a new commitment boundary. All changes made since the last commitment boundary are made permanent. Any file or resource that is open under commitment control in the job is affected.

The *cmtid* parameter is a null-ended C string used to identify the group of changes associated with a commitment boundary. It cannot be longer than 4000 bytes.

The _Rcommit() function applies to database and DDM files.

Return Value

The _Rcommit() function returns 1 if the operation is successful or zero if the operation is unsuccessful. The value of errno may be set to EIOERROR (a non-recoverable I/O error occurred) or EIORECERR (a recoverable I/O error occurred).

See Table 12 on page 507 and Table 14 on page 510 for errno settings.

Example that uses Rcommit()

```
#include <stdio.h>
#include <recio.h>
#include <stdlib.h>
#include <string.h>
int main(void)
             buf[40];
  char
 int
             rc = 1;
  RFILE
             *purf;
  RFILE
             *dailyf;
  /* Open purchase display file and daily transaction file
 if ( ( purf = _Ropen ( "MYLIB/T1677RD3", "ar+,indicators=y" )) == NULL )
     printf ( "Display file did not open.\n" );
     exit (1);
 }
 if ( ( dailyf = _Ropen ( "MYLIB/T1677RDA", "wr,commit=y") ) == NULL )
     printf ( "Daily transaction file did not open.\n" );
     exit ( 2 );
 }
 /* Select purchase record format */
  _Rformat ( purf, "PURCHASE" );
  /* Invite user to enter a purchase transaction.
  /* The _Rwrite function writes the purchase display.
  _Rwrite ( purf, "", 0 );
  _Rreadn ( purf, buf, sizeof(buf), __DFT );
  /* Update daily transaction file
 rc = (( Rwrite ( dailyf, buf, sizeof(buf) ))->num bytes );
  /* If the databases were updated, then commit the transaction.
  /* Otherwise, rollback the transaction and indicate to the
  /* user that an error has occurred and end the application.
  if ( rc )
    {
        _Rcommit ( "Transaction complete" );
  else
    {
        Rrollbck ( );
       _Rformat ( purf, "ERROR" );
  Rclose ( purf );
  Rclose ( dailyf );
```

• "_Rrollbck() — Roll Back Commitment Control Changes" on page 316

_Rdelete() — Delete a Record

Format

```
#include <recio.h>
_RIOFB_T *_Rdelete(_RFILE *fp);
```

Language Level: ILE C Extension

Threadsafe: Yes.

Description

The _Rdelete() function deletes the record that is currently locked for update in the file specified by *fp*. After the delete operation, the record is not locked. The file must be open for update.

A record is locked for update by reading or locating to it unless __NO_LOCK is specified on the read or locate option. If the __NO_POSITION option is specified on the locate operation that locked the record, the record deleted may not be the record that the file is currently positioned to.

This function is valid for database and DDM files.

Return Value

The _Rdelete() function returns a pointer to the _RIOFB_T structure associated with *fp*. If the operation is successful, the num_bytes field contains 1. If the operation is unsuccessful, the num_bytes field contains zero.

The value of errno may be set to:

Value Meaning

ENOTDLT

The file is not open for delete operations.

EIOERROR

A non-recoverable I/O error occurred.

EIORECERR

A recoverable I/O error occurred.

See Table 12 on page 507 and Table 14 on page 510 for errno settings.

Example that uses _Rdelete()

```
#include <stdio.h>
#include <stdlib.h>
#include <recio.h>
int main(void)
    RFILE
                *fp;
    XXOPFB_T
               *opfb;
    /* Open the file for processing in arrival sequence.
    if (( fp = Ropen ( "MYLIB/T1677RD1", "rr+, arrseq=Y" )) == NULL )
        printf ( "Open failed\n" );
        exit ( 1 );
    /* Get the library and file names of the file opened.
                                                                      */
    opfb = Ropnfbk (fp);
   printf ( "Library: %10.10s\nFile:
                                         %10.10s\n",
              opfb->library_name,
              opfb->file name);
   /* Get the first record.
                                                                      */
    _Rreadf ( fp, NULL, 20, __DFT );
    printf ("First record: \frac{1}{8}10.10s\n", *(fp->in buf));
    /* Delete the first record.
                                                                      */
    _Rdelete (fp);
    _Rclose (fp);
```

• "_Rrlslck() — Release a Record Lock" on page 315

_Rdevatr() — Get Device Attributes

Format

```
#include <recio.h>
#include <xxfdbk.h>
XXDEV ATR T * Rdevatr( RFILE *fp, char *dev);
```

Language Level: ILE C Extension

Threadsafe: No.

Job CCSID Interface: All character data sent to this function is expected to be in the CCSID of the job. All character data returned by this function is in the CCSID of the job. See "Understanding CCSIDs and Locales" on page 524 for more information.

Description

The _Rdevatr() function returns a pointer to a copy of the device attributes feedback area for the file pointed to by fp, and the device specified by dev.

The dev parameter is a null-ended C string. The device name must be specified in uppercase.

The _Rdevatr() function is valid for display and ICF files.

Return Value

The Rdevatr() function returns NULL if an error occurs.

See Table 12 on page 507 and Table 14 on page 510 for errno settings.

Example that uses _Rdevatr()

```
#include <stdio.h>
#include <recio.h>
#include <string.h>
#include <stdlib.h>
int main(int argc, char ** argv)
    RFILE *fp; /* File pointer
    _RIOFB_T *rfb; /*Pointer to the file's feedback structure
    _XXIOFB_T *iofb; /* Pointer to the file's feedback area
    _XXDEV_ATR_T *dv_atr; /* Pointer to a copy of the file's device
                           /* attributes feedback area
    /* Open the device file.
    if (( fp = _Ropen ( "MYLIB/T1677RD2", "ar+" )) == NULL )
        printf ( "Could not open file\n" );
        exit (1);
    }
    dv_atr = _Rdevatr (fp, argv[1]);
    if (dv atr == NULL)
      printf("Error occurred getting device attributes for %s.\n",
    Rclose (fp);
```

Related Information

- "_Racquire() Acquire a Program Device" on page 256
- "_Rrelease() Release a Program Device" on page 313

realloc() — Change Reserved Storage Block Size

Format

```
#include <stdlib.h>
void *realloc(void *ptr, size t size);
```

Language Level: ANSI

Threadsafe: Yes.

Description

The realloc() function changes the size of a previously reserved storage block. The *ptr* argument points to the beginning of the block. The *size* argument gives the new size of the block, in bytes. The contents of the block are unchanged up to the shorter of the new and old sizes.

If the *ptr* is NULL, realloc() reserves a block of storage of *size* bytes. It does not necessarily give all bits of each element an initial value of 0.

If size is 0 and the ptr is not NULL, realloc() frees the storage allocated to ptr and returns NULL

Notes:

- 1. All heap storage is associated with the activation group of the calling routine. As such, storage should be allocated and deallocated within the same activation group. You cannot allocate heap storage within one activation group and deallocate that storage from a different activation group. For more information about activation groups, see the ILE Concepts manual.
- 2. If the Quick Pool memory manager has been enabled in the current activation group then storage is retrieved using Quick Pool memory manager. See"_C_Quickpool_Init() — Initialize Quick Pool Memory Manager" on page 68 for more information.

Return Value

The realloc() function returns a pointer to the reallocated storage block. The storage location of the block may be moved by the realloc() function. Thus, the ptr argument to the realloc() function is not necessarily the same as the return value.

If size is 0, the realloc() function returns NULL. If there is not enough storage to expand the block to the given size, the original block is unchanged and the realloc() function returns NULL.

The storage to which the return value points is aligned for storage of any type of object.

- To use **teraspace** storage instead of single-level store storage without changing the C source code, specify
- the TERASPACE(*YES *TSIFC) parameter on the compiler command. This maps the realloc() library
- I function to C TS realloc(), its teraspace storage counterpart. The maximum amount of teraspace
- storage that can be allocated by each call to CTS realloc() is 2GB 240, or 214743408 bytes. For
- additional information about teraspace storage, see the ILE Concepts manual.

Example that uses realloc()

This example allocates storage for the prompted size of array and then uses realloc() to reallocate the block to hold the new size of the array. The contents of the array are printed after each allocation.

```
#include <stdio.h>
#include <stdlib.h>
int main(void)
 long * array;
                  /* start of the array */
 long * ptr;
                  /* pointer to array */
                  /* index variable
                                       */
 int i;
 int num1, num2; /* number of entries of the array */
 void print_array( long *ptr_array, int size);
 printf( "Enter the size of the array\n" );
 scanf(`"%i", &num1);
 /* allocate num1 entries using malloc() */
 if ( (array = (long *) malloc( num1 * sizeof( long ))) != NULL )
    for (ptr = array, i = 0; i < num1; ++i) /* assign values */
       *ptr++ = i;
    print array( array, num1 );
    printf("\n");
 else { /* malloc error */
   perror( "Out of storage" );
   abort();
 /* Change the size of the array ... */
 printf( "Enter the size of the new array\n" );
 scanf( "%i", &num2);
 if ( (array = (long *) realloc( array, num2* sizeof( long ))) != NULL )
     for ( ptr = array + num1, i = num1; i <= num2; ++i )
       *ptr++ = i + 2000; /* assign values to new elements */
    print_array( array, num2 );
 else { /* realloc error */
   perror( "Out of storage" );
   abort();
void print array( long * ptr array, int size )
 int i;
 long * index = ptr array;
 printf("The array of size %d is:\n", size);
 for ( i = 0; i < size; ++i )
                               /* print the array out
                                                                  */
   printf( " array[%i ] = %li\n", i, ptr_array[i] );
/**** If the initial value entered is 2 and the second value entered
     is 4, then the expected output is:
Enter the size of the array
The array of size 2 is:
 array[0] = 0
 array[1] = 1
Enter the size of the new array
The array of size 4 is:
 array[0] = 0
 array[ 1 ] = 1
 array[2] = 2002
 array[3] = 2003
                                                                  */
```

- "calloc() Reserve and Initialize Storage" on page 55
- "_C_Quickpool_Debug() Modify Quick Pool Memory Manager Characteristics" on page 66
- "_C_Quickpool_Init() Initialize Quick Pool Memory Manager" on page 68

- "_C_Quickpool_Report() Generate Quick Pool Memory Manager Report" on page 70
- "Heap Memory" on page 536
 - "free() Release Storage Blocks" on page 128
 - "malloc() Reserve Storage Block" on page 194
 - "<stdlib.h>" on page 17

regcomp() — Compile Regular Expression

Format

#include <regex.h>
int regcomp(regex t *preg, const char *pattern, int cflags);

Language Level: XPG4

Threadsafe: Yes.

Locale Sensitive: The behavior of this function might be affected by the LC_CTYPE and LC_COLLATE categories of the current locale. This function is not available when LOCALETYPE(*CLD) is specified on the compilation command. For more information, see "Understanding CCSIDs and Locales" on page 524.

Description

The regcomp() function compiles the source regular expression pointed to by *pattern* into an executable version and stores it in the location pointed to by *preg*. You can then use the regexec() function to compare the regular expression to other strings.

The *cflags* flag defines the attributes of the compilation process:

cflag	Description String
REG_ALT_NL	 When LOCALETYPE(*LOCALE) is specified, the newline character of the integrated file system will be matched by regular expressions. When LOCALETYPE(*LOCALEUTF) is specified, the database newline character will be matched. If the REG_ALT_NL flag is not set, the default for LOCALETYPE(*LOCALE) is to match the database newline, and the default for LOCALETYPE(*LOCALEUTF) is to match the integrated file system newline. Note: For UTF-8 and UTF-32, the newline character of the integrated file system and the database newline character are the same.
REG_EXTENDED	Support extended regular expressions.
REG_NEWLINE	Treat newline character as a special end-of-line character; it then establishes the line boundaries matched by the] and \$ patterns, and can only be matched within a string explicitly using \n. (If you omit this flag, the newline character is treated like any other character.)
REG_ICASE	Ignore case in match.

cflag	Description String
REG_NOSUB	Ignore the number of subexpressions specified in <i>pattern</i> . When you compare a string to the compiled pattern (using regexec()), the string must match the entire pattern. The regexec() function then returns a value that indicates only if a match was found; it does not indicate at what point in the string the match begins, or what the matching string is.

Regular expressions are a context-independent syntax that can represent a wide variety of character sets and character set orderings, which can be interpreted differently depending on the current locale. The functions regcomp(), regerror(), regexec(), and regfree() use regular expressions in a similar way to the UNIX awk, ed, grep, and egrep commands.

Return Value

If the regcomp() function is successful, it returns 0. Otherwise, it returns an error code that you can use in a call to the regerror() function, and the content of *preg* is undefined.

Example that uses regcomp()

```
#include <regex.h>
#include <stdio.h>
#include <stdlib.h>
int main(void)
   regex t
             *string = "a very simple simple string";
   char
             *pattern = "\\(sim[a-z]le\\) \\1";
   char
   int
             rc;
   size t
             nmatch = 2;
   regmatch t pmatch[2];
   if (0 != (rc = regcomp(&preg, pattern, 0))) {
     printf("regcomp() failed, returning nonzero (%d)\n", rc);
     exit(EXIT_FAILURE);
   if (0 != (rc = regexec(&preg, string, nmatch, pmatch, 0))) {
   printf("Failed to match '%s' with '%s',returning %d.\n",
     string, pattern, rc);
   else {
     printf("With the whole expression, "
            "a matched substring \"%.*s\" is found at position %d to %d.\n",
            pmatch[0].rm_eo - pmatch[0].rm_so, &string[pmatch[0].rm_so],
            pmatch[0].rm_so, pmatch[0].rm_eo - 1);
     printf("With the sub-expression,
            "a matched substring \"%.*s\" is found at position %d to %d.\n",
            pmatch[1].rm\_eo - pmatch[1].rm\_so, \&string[pmatch[1].rm\_so],\\
            pmatch[1].rm_so, pmatch[1].rm_eo - 1);
   regfree(&preg);
   return 0;
   The output should be similar to:
     With the whole expression, a matched substring "simple simple" is found
     at position 7 to 19.
     With the sub-expression, a matched substring "simple" is found
     at position 7 to 12.
   }
```

- "regerror() Return Error Message for Regular Expression"
- "regexec() Execute Compiled Regular Expression" on page 270
- "regfree() Free Memory for Regular Expression" on page 272
- "<regex.h>" on page 12

regerror() — Return Error Message for Regular Expression

Format

Language Level: XPG4

Threadsafe: Yes.

Locale Sensitive: The behavior of this function might be affected by the LC_CTYPE and LC_COLLATE categories of the current locale. This function is not available when LOCALETYPE(*CLD) is specified on the compilation command. For more information, see "Understanding CCSIDs and Locales" on page 524.

Description

The regerror() function finds the description for the error code *errcode* for the regular expression *preg*. The description for *errcode* is assigned to *errbuf*. The *errbuf_size* value specifies the maximum message size that can be stored (the size of errbuf). The description strings for *errcode* are:

errcode	Description String
REG_NOMATCH	regexec() failed to find a match.
REG_BADPAT	Invalid regular expression.
REG_ECOLLATE	Invalid collating element referenced.
REG_ECTYPE	Invalid character class type referenced.
REG_EESCAPE	Last character in regular expression is a \.
REG_ESUBREG	Number in \digit invalid, or error.
REG_EBRACK	[] imbalance.
REG_EPAREN	\(\) or () imbalance.
REG_EBRACE	\{ \} imbalance.
REG_BADBR	Expression between \{ and \} is invalid.
REG_ERANGE	Invalid endpoint in range expression.
REG_ESPACE	Out of memory.
REG_BADRPT	?, *, or + not preceded by valid regular expression.
REG_ECHAR	Invalid multibyte character.
REG_EBOL	^ anchor not at beginning of regular expression.
REG_EEOL	\$ anchor not at end of regular expression.
REG_ECOMP	Unknown error occurred during regcomp() call.
REG_EEXEC	Unknown error occurred during regexec() call.

Return Value

The regerror() returns the size of the buffer needed to hold the string that describes the error condition. The value of errno may be set to **ECONVERT** (conversion error).

Example that uses regerror()

This example compiles an invalid regular expression, and prints an error message using the regerror() function.

```
#include <regex.htm>
#include <stdio.h>
#include <stdlib.h>
int main(void)
  regex t preg;
        *pattern = "a[missing.bracket";
  int
        rc;
  char
        buffer[100];
  if (0 != (rc = regcomp(&preg, pattern, REG EXTENDED))) {
    regerror(rc, &preg, buffer, 100);
    printf("regcomp() failed with '%s'\n", buffer);
    exit(EXIT_FAILURE);
  return 0;
/********************
    The output should be similar to:
    regcomp() failed with '[] imbalance.'
  }
```

- "regcomp() Compile Regular Expression" on page 266
- "regexec() Execute Compiled Regular Expression"
- "regfree() Free Memory for Regular Expression" on page 272
- "<regex.h>" on page 12

regexec() — Execute Compiled Regular Expression

Format

Language Level: XPG4

Threadsafe: Yes.

Locale Sensitive: The behavior of this function might be affected by the LC_CTYPE and LC_COLLATE categories of the current locale. This function is not available when LOCALETYPE(*CLD) is specified on the compilation command. For more information, see "Understanding CCSIDs and Locales" on page 524.

Description

The regexec() function compares the null-ended *string* against the compiled regular expression *preg* to find a match between the two.

The *nmatch* value is the number of substrings in *string* that the regexec() function should try to match with subexpressions in *preg*. The array you supply for *pmatch* must have at least *nmatch* elements.

The regexec() function fills in the elements of the array *pmatch* with offsets of the substrings in *string* that correspond to the parenthesized subexpressions of the original pattern given to the regcomp() function to create *preg*. The zeroth element of the array corresponds to the entire pattern. If there are

more than *nmatch* subexpressions, only the first *nmatch* - 1 are stored. If *nmatch* is 0, or if the REG_NOSUB flag was set when *preg* was created with the regcomp() function, the regexec() function ignores the *pmatch* argument.

The eflags *flag* defines customizable behavior of the regexec() function:

errflag	Description String
_	Indicates that the first character of <i>string</i> is not the beginning of line.
	Indicates that the first character of <i>string</i> is not the end of line.

When a basic or extended regular expression is matched, any given parenthesized subexpression of the original pattern could participate in the match of several different substrings of *string*. The following rules determine which substrings are reported in *pmatch*:

- 1. If subexpression *i* in a regular expression is not contained within another subexpression, and it participated in the match several times, then the byte offsets in *pmatch[i]* will delimit the last such match.
- 2. If subexpression *i* is not contained within another subexpression, and it did not participate in an otherwise successful match, the byte offsets in *pmatch[i]* will be -1. A subexpression does not participate in the match when any of following conditions are true:
 - * or \{ \} appears immediately after the subexpression in a basic regular expression.
 - *, ?, or { } appears immediately after the subexpression in an extended regular expression, and the subexpression did not match (matched 0 times).
 - I is used in an extended regular expression to select this subexpression or another, and the other subexpression matched.
- **3**. If subexpression *i* is contained within another subexpression *j*, and *i* is not contained within any other subexpression that is contained within *j*, and a match of subexpression *j* is reported in *pmatch[j]*, then the match or non-match of subexpression *i* reported in *pmatch[i]* will be as described in 1. and 2. above, but within the substring reported in *pmatch[j]* rather than the whole string.
- 4. If subexpression *i* is contained in subexpression *j*, and the byte offsets in *pmatch[j]* are -1, then the offsets in *pmatch[i]* also will be -1.
- 5. If subexpression *i* matched a zero-length string, then both byte offsets in *pmatch[i]* will be the byte offset of the character or null terminator immediately following the zero-length string.

If the REG_NOSUB flag was set when *preg* was created by the regcomp() function, the contents of *pmatch* are unspecified. If the REG_NEWLINE flag was set when *preg* was created, new-line characters are allowed in string.

Return Value

If a match is found, the regexec() function returns 0. If no match is found, the regexec() function returns REG_NOMATCH. Otherwise, it returns a nonzero value indicating an error. A nonzero return value can be used in a call to the regerror() function.

Example that uses regexec()

```
#include <regex.h>
#include <stdio.h>
#include <stdlib.h>
int main(void)
  regex t
            *string = "a very simple simple simple string";
  char
            *pattern = "\\(sim[a-z]le\\) \\1";
  char
  int
            rc;
  size t
            nmatch = 2;
  regmatch t pmatch[2];
   if (0 != (rc = regcomp(&preg, pattern, 0))) {
     printf("regcomp() failed, returning nonzero (%d)\n", rc);
     exit(EXIT_FAILURE);
  if (0 != (rc = regexec(&preg, string, nmatch, pmatch, 0))) {
   printf("Failed to match '%s' with '%s',returning %d.\n",
     string, pattern, rc);
  else {
     printf("With the whole expression, "
            "a matched substring \"%.*s\" is found at position %d to %d.\n",
            pmatch[0].rm_eo - pmatch[0].rm_so, &string[pmatch[0].rm_so],
            pmatch[0].rm_so, pmatch[0].rm_eo - 1);
     printf("With the sub-expression,
            "a matched substring \"%.*s\" is found at position %d to %d.\n",
            pmatch[1].rm_eo - pmatch[1].rm_so, &string[pmatch[1].rm_so],
            pmatch[1].rm_so, pmatch[1].rm_eo - 1);
  regfree(&preg);
  return 0;
The output should be similar to:
     With the whole expression, a matched substring "simple simple" is found
     at position 7 to 19.
     With the sub-expression, a matched substring "simple" is found
     at position 7 to 12.
   }
```

- "regcomp() Compile Regular Expression" on page 266
- "regerror() Return Error Message for Regular Expression" on page 268
- "regfree() Free Memory for Regular Expression"
- "<regex.h>" on page 12

regfree() — Free Memory for Regular Expression

Format

```
#include <regex.h>
void regfree(regex_t *preg);
```

Language Level: XPG4

Threadsafe: Yes.

Locale Sensitive: The behavior of this function might be affected by the LC_CTYPE and LC_COLLATE categories of the current locale. This function is not available when LOCALETYPE(*CLD) is specified on the compilation command. For more information, see "Understanding CCSIDs and Locales" on page 524.

Description

The regfree() function frees any memory that was allocated by the regcomp() function to implement the regular expression *preg*. After the call to the regfree() function, the expression that is defined by *preg* is no longer a compiled regular or extended expression.

Return Value

There is no return value.

Example that uses regfree()

This example compiles an extended regular expression.

```
#include <regex.h>
#include <stdio.h>
#include <stdlib.h>
int main(void)
  regex_t preg;
        *pattern = ".*(simple).*";
  char
  int
  if (0 != (rc = regcomp(&preg, pattern, REG_EXTENDED))) {
    printf("regcomp() failed, returning nonzero (%d)\n", rc);
    exit(EXIT FAILURE);
  regfree(&preg);
  printf("regcomp() is successful.\n");
/***********************
    The output should be similar to:
    regcomp() is successful.
```

Related Information

- "regcomp() Compile Regular Expression" on page 266
- "regerror() Return Error Message for Regular Expression" on page 268
- "regexec() Execute Compiled Regular Expression" on page 270
- "<regex.h>" on page 12

remove() — Delete File

Format

```
#include <stdio.h>
int remove(const char *filename);
```

Language Level: ANSI

Threadsafe: Yes.

Description

The remove() function deletes the file specified by *filename*. If the filename contains the member name, the member is removed or the file is deleted.

Note: You cannot remove a nonexistent file or a file that is open.

Return Value

The remove() function returns 0 if it successfully deletes the file. A nonzero return value indicates an error.

The value of errno may be set to ECONVERT (conversion error).

Example that uses remove()

When you call this example with a file name, the program attempts to remove that file. It issues a message if an error occurs.

```
#include <stdio.h>
int main(int argc, char ** argv)
{
  if ( argc != 2 )
    printf( "Usage: %s fn\n", argv[0] );
  else
    if ( remove( argv[1] ) != 0 )
        perror( "Could not remove file" );
}
```

Related Information

- "fopen() Open Files" on page 109
- "rename() Rename File"
- "<stdio.h>" on page 16

rename() — Rename File

Format

```
#include <stdio.h>
int rename(const char *oldname, const char *newname);
```

Language Level: ANSI

Threadsafe: Yes.

Description

The rename() function renames the file specified by *oldname* to the name given by *newname*. The *oldname* pointer must specify the name of an existing file. The *newname* pointer must not specify the name of an existing file. You cannot rename a file with the name of an existing file. You also cannot rename an open file.

The file formats that can be used to satisfy the new name depend on the format of the old name. The following table shows the valid file formats that can be used to specify the old file name and the corresponding valid file formats for the new name.

If the format for both new name and old name is lib/file(member), then the file cannot change. If the file name changes, rename will not work. For example, the following is not valid: lib/file1(member1) lib/file2(member1).

Old Name	New Name
lib/file(member)	lib/file(member), lib/file, file, file(member)
lib/file	lib/file, file
file	lib/file, file
file(member)	lib/file(member), lib/file, file, file(member)

Return Value

The rename() function returns 0 if successful. On an error, it returns a nonzero value.

The value of errno may be set to **ECONVERT** (conversion error).

Example that uses rename()

This example takes two file names as input and uses rename() to change the file name from the first name to the second name.

```
#include <stdio.h>
int main(int argc, char ** argv )
{
  if ( argc != 3 )
    printf( "Usage: %s old_fn new_fn\n", argv[0] );
  else if ( rename( argv[1], argv[2] ) != 0 )
    perror ( "Could not rename file" );
}
```

Related Information

- "fopen() Open Files" on page 109
- "remove() Delete File" on page 273
- "<stdio.h>" on page 16

rewind() — Adjust Current File Position

Format

```
#include <stdio.h>
void rewind(FILE *stream);
```

Language Level: ANSI

Threadsafe: Yes.

Description

The rewind() function repositions the file pointer associated with *stream* to the beginning of the file. A call to the rewind() function is the same as:

```
(void)fseek(stream, OL, SEEK SET);
```

except that the rewind() function also clears the error indicator for the stream.

The rewind() function is not supported for files opened with type=record.

Return Value

There is no return value.

The value of errno may be set to:

Value Meaning

EBADF

The file pointer or descriptor is not valid.

ENODEV

Operation attempted on a wrong device.

EIOERROR

A non-recoverable I/O error occurred.

EIORECERR

A recoverable I/O error occurred.

Example that uses rewind()

This example first opens a file myfile for input and output. It writes integers to the file, uses rewind() to reposition the file pointer to the beginning of the file, and then reads in the data.

```
#include <stdio.h>
FILE *stream;
int data1, data2, data3, data4;
int main(void)
   data1 = 1; data2 = -37;
     /* Place data in the file */
   stream = fopen("mylib/myfile", "w+");
   fprintf(stream, "%d %d\n", data1, data2);
      /* Now read the data file */
   rewind(stream);
fscanf(stream, "%d", &data3);
fscanf(stream, "%d", &data4);
   printf("The values read back in are: d and d^n,
       data3, data4);
/******* Output should be similar to: ********
The values read back in are: 1 and -37
```

Related Information

- "fgetpos() Get File Position" on page 99
- "fseek() fseeko() Reposition File Position" on page 133
- "fsetpos() Set File Position" on page 136
- "ftell() ftello() Get Current Position" on page 137
- "<stdio.h>" on page 16

_Rfeod() — Force the End-of-Data

Format

```
#include <recio.h>
int _Rfeod(_RFILE *fp);
```

Language Level: ILE C Extension

Threadsafe: Yes.

Description

The _Rfeod() function forces an end-of-data condition for a device or member associated with the file specified by *fp*. Any outstanding updates, deletes or writes that the system is buffering will be forced to nonvolatile storage. If a database file is open for input, any outstanding locks will be released.

The _Rfeod() function positions the file to *END unless the file is open for multi-member processing and the current member is not the last member in the file. If multi-member processing is in effect and the current member is not the last member in the file, _Rfeod() will open the next member of the file and position it to *START.

The _Rfeod() function is valid for all types of files.

Return Value

The _Rfeod() function returns 1 if multi-member processing is taking place and the next member has been opened. EOF is returned if the file is positioned to *END. If the operation is unsuccessful, zero is returned. The value of errno may be set to EIOERROR (a non-recoverable error occurred) or EIORECERR (a recoverable I/O error occurred). See Table 12 on page 507 and Table 14 on page 510 for errno settings.

Example that uses _Rfeod()

```
#include <stdio.h>
#include <stdlib.h>
#include <recio.h>
int main(void)
    RFILE
             new_purchase[21] = "PEAR
    char
                                           1002022244";
    /* Open the file for processing in keyed sequence.
                                                                     */
    if ( (in = Ropen("MYLIB/T1677RD4", "rr+, arrseq=N")) == NULL )
        printf("Open failed\n");
        exit(1);
    };
    /* Update the first record in the keyed sequence.
                                                                     */
    Rlocate(in, NULL, 0, FIRST);
    Rupdate(in, new purchase, 20);
    /* Force the end of data.
                                                                     */
    Rfeod(in);
```

Related Information

- "_Racquire() Acquire a Program Device" on page 256
- "_Rfeov() Force the End-of-File"

_Rfeov() — Force the End-of-File

Format

#include <recio.h>
int _Rfeov(_RFILE *fp);

Language Level: ILE C Extension

Threadsafe: Yes.

Description

The _Rfeov() function forces an end-of-volume condition for a tape file that is associated with the file that is specified by *fp*. The _Rfeov()function positions the file to the next volume of the file. If the file is open for output, the output buffers will be flushed.

The _Rfeov() function is valid for tape files.

Return Value

The _Rfeov() function returns 1 if the file has moved from one volume to the next. It will return EOF if it is called while processing the last volume of the file. It will return zero if the operation is unsuccessful. The value of errno may be set to EIOERROR (a non-recoverable error occurred) or EIORECERR (a recoverable I/O error occurred). See Table 12 on page 507 and Table 14 on page 510 for errno settings.

Example that uses Rfeov()

```
#include <stdio.h>
#include <recio.h>
#include <stdlib.h>
int main(void)
    RFILE *tape;
    RFILE *fp;
    char buf[92];
          i, feov2;
    /* Open source physical file containing C source.
    if (( fp = _Ropen ( "QCSRC(T1677SRC)", "rr blkrcd=y" )) == NULL )
        printf ( "could not open C source file\n" );
        exit (1);
    }
    /* Open tape file to receive C source statements
    if (( tape = Ropen ( "T1677TPF", "wr lrecl=92 blkrcd=y" )) == NULL )
        printf ( "could not open tape file\n" );
        exit (2);
    }
    /* Read the C source statements, find their sizes
    /* and add them to the tape file.
    while (( _Rreadn ( fp, buf, sizeof(buf), __DFT )) -> num_bytes != EOF
)
        for ( i = sizeof(buf) - 1; buf[i] == ' ' && i > 12;
        i = (i == 12) ? 80 : (1-12);
        memmove( buf, buf+12, i );
        _Rwrite ( tape, buf, i );
    feov2 = _Rfeov (fp);
    Rclose (fp);
    _Rclose ( tape );
```

- "_Racquire() Acquire a Program Device" on page 256
- "_Rfeod() Force the End-of-Data" on page 277

_Rformat() — Set the Record Format Name

Format

```
#include <recio.h>
void _Rformat(_RFILE *fp, char *fmt);
```

Language Level: ILE C Extension

Threadsafe: Yes.

Job CCSID Interface: All character data sent to this function is expected to be in the CCSID of the job. All character data returned by this function is in the CCSID of the job. See "Understanding CCSIDs and Locales" on page 524 for more information.

Description

The _Rformat() function sets the record format to *fmt* for the file specified by *fp*.

The fmt parameter is a null-ended C string. The fmt parameter must be in uppercase.

The _Rformat() function is valid for multi-format logical database, DDM files, display, ICF and printer files.

Return Value

The _Rformat() function returns void. See Table 12 on page 507 and Table 14 on page 510 for errno settings.

Example that uses _Rformat()

This example shows how _Rformat() is used.

```
#include <stdio.h>
#include <recio.h>
#include <stdlib.h>
#include <string.h>
int main(void)
            buf[40];
  char
             rc = 1;
  int
  RFILE
             *purf;
 _RFILE
             *dailyf;
  /* Open purchase display file and daily transaction file
 if ( ( purf = _Ropen ( "MYLIB/T1677RD3", "ar+,indicators=y" )) == NULL )
     printf ( "Display file did not open.\n" );
     exit (1);
  }
  if ( ( dailyf = Ropen ( "MYLIB/T1677RDA", "wr,commit=y") ) == NULL )
     printf ( "Daily transaction file did not open.\n" );
     exit ( 2 );
  }
  /* Select purchase record format */
  _Rformat ( purf, "PURCHASE" );
  /* Invite user to enter a purchase transaction.
  /* The _Rwrite function writes the purchase display.
  _Rwrite ( purf, "", 0 );
  _Rreadn ( purf, buf, sizeof(buf), __DFT );
  /* Update daily transaction file
 rc = (( Rwrite ( dailyf, buf, sizeof(buf) ))->num bytes );
  /* If the databases were updated, then commit the transaction.
  /* Otherwise, rollback the transaction and indicate to the
  /* user that an error has occurred and end the application.
  if ( rc )
    {
       _Rcommit ( "Transaction complete" );
 else
    {
        _Rrollbck ();
        _Rformat ( purf, "ERROR" );
  Rclose ( purf );
  Rclose (dailyf);
```

• "_Ropen() — Open a Record File for I/O Operations" on page 288

_Rindara() — Set Separate Indicator Area

Format

```
#include <recio.h>
void _Rindara(_RFILE *fp, char *indic_buf);
```

Language Level: ILE C Extension

Threadsafe: No.

Job CCSID Interface: All character data sent to this function is expected to be in the CCSID of the job. All character data returned by this function is in the CCSID of the job. See "Understanding CCSIDs and Locales" on page 524 for more information.

Description

The _Rindara() function registers indic_buf as the separate indicator area to be used by the file specified by fp. The file must be opened with the keyword indicators=Y on the _Ropen() function. The DDS for the file should specify also that a separate indicator area is to be used. It is generally best to initialize a separate indicator area explicitly with '0' (character) in each byte.

The _Rindara() function is valid for display, ICF, and printer files.

Return Value

The _Rindara() function returns void. See Table 12 on page 507 and Table 14 on page 510 for errno

Example that uses Rindara()

```
#include <stdio.h>
#include <recio.h>
#include <stdlib.h>
#include <string.h>
#define PF03
#define IND OFF '0'
#define IND_ON '1'
int main(void)
 char
            buf[40];
  int
             rc = 1;
  SYSindara ind area;
  RFILE
             *purf;
             *dailyf;
  /* Open purchase display file and daily transaction file
  if ( ( purf = _Ropen ( "MYLIB/T1677RD3", "ar+,indicators=y" )) == NULL )
     printf ( "Display file did not open.\n" );
     exit ( 1 );
 if ( ( dailyf = Ropen ( "MYLIB/T1677RDA", "wr,commit=y") ) == NULL )
     printf ( "Daily transaction file did not open.\n" );
  /* Associate separate indicator area with purchase file
                                                                     */
  Rindara ( purf, ind area );
  /* Select purchase record format */
  _Rformat ( purf, "PURCHASE" );
 \overline{/}* Invite user to enter a purchase transaction.
  /* The Rwrite function writes the purchase display.
  _Rwrite ( purf, "", 0 );
  Rreadn ( purf, buf, sizeof(buf), DFT );
 /* While user is entering transactions, update daily and
  /* monthly transaction files.
 while ( rc && ind_area[PF03] == IND_OFF )
    rc = (( Rwrite ( dailyf, buf, sizeof(buf) ))->num bytes );
  /* If the databases were updated, then commit transaction
  /* otherwise, rollback the transaction and indicate to the
  /* user that an error has occurred and end the application.
   if ( rc )
        Rcommit ( "Transaction complete" );
   else
         Rrollbck ();
        _Rformat ( purf, "ERROR" );
    Rwrite ( purf, "", 0 );
    _Rreadn ( purf, buf, sizeof(buf), __DFT );
  _Rclose ( purf );
 _Rclose ( dailyf );
```

• "_Ropen() — Open a Record File for I/O Operations" on page 288

_Riofbk() — Obtain I/O Feedback Information

Format

```
#include <recio.h>
#include <xxfdbk.h>
_XXIOFB_T *_Riofbk(_RFILE *fp);
```

Language Level: ILE C Extension

Threadsafe: Yes.

Description

The _Riofbk() function returns a pointer to a copy of the I/O feedback area for the file that is specified by *fp*.

The _Riofbk() function is valid for all types of files.

Return Value

The _Riofbk() function returns NULL if an error occurs. See Table 12 on page 507 and Table 14 on page 510 for errno settings.

Example that uses _Riofbk()

```
#include <stdio.h>
#include <recio.h>
#include <string.h>
#include <stdlib.h>
typedef struct {
    char name[20];
    char address[25];
} format1;
typedef struct {
    char name[8];
    char password[10];
} format2;
typedef union {
    format1 fmt1;
    format2 fmt2;
} formats;
int main(void)
    _RFILE *fp; /* File pointer
    _RIOFB_T *rfb; /*Pointer to the file's feedback structure
    _XXIOFB_T *iofb; /* Pointer to the file's feedback area
    formats buf, in_buf, out_buf; /* Buffers to hold data
 /* Open the device file.
    if (( fp = _Ropen ( "MYLIB/T1677RD2", "ar+" )) == NULL )
        printf ( "Could not open file\n" );
        exit (1);
    }
        Racquire ( fp,"DEVICE1" );
                                        /* Acquire another device. Replace
*/
                                    /* with actual device name.
    Rformat (fp, "FORMAT1");
                                    /* Set the record format for the
                                    /* display file.
    rfb = Rwrite ( fp, "", 0 ); /* Set up the display.
    Rpgmdev (fp, "DEVICE2"); /* Change the default program device.
                                 /* Replace with actual device name.
    Rformat ( fp,"FORMAT2" );
                                 /* Set the record format for the
                                                                        */
                                  /* display file.
                                                                        */
    rfb = _Rwrite ( fp, "", 0 ); /* Set up the display.
rfb = _Rwriterd ( fp, &buf, sizeof(buf) );
    rfb = Rwrread ( fp, &in_buf, sizeof(in_buf), &out_buf,
```

```
sizeof(out buf ));
   Rreadindv (fp, &buf, sizeof(buf),
                                       DFT );
                                /* Read from the first device that */
                                /* enters data - device becomes
                                                                    */
                                /* default program device.
/* Determine which terminal responded first.
   iofb = Riofbk ( fp );
   if (!strncmp ("FORMAT1", iofb -> rec format, 10))
      _Rrelease ( fp, "DEVICE1" );
  else
      _Rrelease(fp, "DEVICE2");
/* Continue processing.
  printf ( "Data displayed is %45.45s\n", &buf);
   Rclose (fp);
```

• "Ropnfbk() — Obtain Open Feedback Information" on page 292

_Rlocate() — Position a Record

Format

```
#include <recio.h>
_RIOFB_T *_Rlocate(_RFILE *fp, void *key, int klen_rrn, int opts);
```

Language Level: ILE C Extension

Threadsafe: Yes. However, if the file pointer is passed among threads, the I/O feedback area is shared among those threads.

Job CCSID Interface: All character data sent to this function is expected to be in the CCSID of the job. All character data returned by this function is in the CCSID of the job. See "Understanding CCSIDs and Locales" on page 524 for more information.

Description

The _Rlocate() function positions to the record in the file associated with *fp* and specified by the *key*, *klen_rrn* and *opts* parameters. The _Rlocate() function locks the record specified by the *key*, *klen_rrn* and *opts* parameters unless __NO_LOCK is specified.

The _Rlocate() function is valid for database and DDM files that are opened with the _Ropen() function. The following are valid parameters of the Rlocate()function.

key Points to a string containing the key fields to be used for positioning.

klen_rrn

opts

Specifies the length of the key that is used if positioning by key or the relative record number if positioning by relative record number.

Specifies positioning options to be used for the locate operation. The possible macros are:

__DFT

Default to __KEY_EQ and lock the record for update if the file is open for updating.

__END

Positions to just after the last record in a file. There is no record that is associated with this position.

__END_FRC

Positions to just after the last record in a file. All buffered changes are made permanent. There is no record that is associated with this position.

__FIRST

Positions to the first record in the access path that is currently being used by *fp*. The *key* parameter is ignored.

__KEY_EQ

Positions to the first record with the specified key.

__KEY_GE

Positions to the first record that has a key greater than or equal to the specified key.

KEY GT

Positions to the first record that has a key greater than the specified key.

KEY LE

Positions to the first record that has a key less than or equal to the specified key.

__KEY_LT

Positions to the first record that has a key less than the specified key.

__KEY_NEXTEQ

Positions to the next record that has a key equal to the key value with a length of *klen_rrn*, at the current position. The *key* parameter is ignored.

KEY NEXTUNO

Positions to the next record with a unique key from the current position in the access path. The *key* parameter is ignored.

__KEY_PREVEQ

Positions to the previous record with a key equal to the key value with a length of *klen_rrn*, at the current position. The *key* parameter is ignored.

__KEY_PREVUNQ

Positions to the previous record with a unique key from the current position in the access path. The *key* parameter is ignored.

__LAST

Positions to the last record in the access path that is currently being used by *fp*. The *key* parameter is ignored.

__NEXT

Positions to the next record in the access path that is currently being used by *fp*. The *key* parameter is ignored.

__PREVIOUS

Positions to the previous record in the access path that is currently being used by fp. The key parameter is ignored.

__RRN_EQ

Positions to the record that has the relative record number specified on the *klen_rrn* parameter.

__START

Positions to just before the first record in the file. There is no record that is associated with this position.

__START_FRC

Positions to just before the first record in a file. There is no record that is associated with this position. All buffered changes are made permanent.

__DATA_ONLY

Positions to data records only. Deleted records will be ignored.

__KEY_NULL_MAP

The NULL key map is to be considered when locating to a record by key.

__NO_LOCK

The record that is positioned will not be locked.

__NO_POSITION

The position of the file is not changed, but the located record will be locked if the file is open for update.

__PRIOR

Positions to just before the requested record.

If you specify a start or end option (__START, __START_FRC, __END or __END_FRC) with any other options, the start or end option takes precedence and the other options might be ignored.

If you are positioned to __START or __END and perform a _Rreads operation, errno is set to EIOERROR.

Return Value

The _Rlocate() function returns a pointer to the _RIOFB_T structure associated with fp. If the _Rlocate() operation is successful, the num_bytes field contains 1. If __START, __START_FRC, _END or __END_FRC are specified, the num_bytes field is set to EOF. If the _Rlocate() operation is unsuccessful, the num_bytes field contains zero. The key and rrn fields are updated, and the key field will contain the complete key even if a partial key is specified.

The value of errno may be set to:

Table 5. Errno Values

Value	Meaning
EBADKEYLN	The key length that is specified is not valid.
ENOTREAD	The file is not open for read operations
EIOERROR	A non-recoverable I/O error occurred.
EIORECERR	A recoverable I/O error occurred.

See Table 12 on page 507 and Table 14 on page 510 for errno settings.

Example that uses Rlocate()

```
#include <stdio.h>
#include <stdlib.h>
#include <recio.h>
int main(void)
    RFILE *in;
            new purchase[21] = "PEAR
                                           1002022244";
    /* Open the file for processing in keyed sequence.
                                                                     */
    if ( (in = _Ropen("MYLIB/T1677RD4", "rr+, arrseq=N")) == NULL )
        printf("Open failed\n");
       exit(1);
    };
    /* Update the first record in the keyed sequence.
                                                                    */
    _Rlocate(in, NULL, 0, __FIRST);
    Rupdate(in, new purchase, 20);
    /* Force the end of data.
                                                                     */
    Rfeod(in);
    _Rclose(in);
```

• "_Ropen() — Open a Record File for I/O Operations"

_Ropen() — Open a Record File for I/O Operations

Format

```
#include <recio.h>
    RFILE * Ropen(const char * filename, const char * mode, ...);
```

Language Level: ILE C Extension

Threadsafe: Yes.

Description

The _Ropen() function opens the record file specified by *filename* according to the *mode* parameter, which may be followed by optional parameters, if the *varparm* keyword parameter is specified in the *mode* parameter. The open mode and keyword parameters may be separated by a comma and one or more spaces. The _Ropen() function does not dynamically create database files for you. All of the files you refer to in the _Ropen() function must exist, or the open operation will fail.

Files that are opened by the _Ropen() function are closed implicitly when the activation group they are opened in, is ended. If a pointer to a file opened in one activation group is passed to another activation group and the opening activation group is ended, the file pointer will no longer be valid.

The _Ropen() function applies to all types of files. The *filename* variable is any valid i5/OS system file name.

The *mode* parameter specifies the type of access that is requested for the file. It contains an open mode that is followed by optional keyword parameters. The *mode* parameter may be one of the following values:

Mode Description

- rr Open an existing file for reading records.
- wr Open an existing file for writing records. If the file contains data, the content is cleared unless the file is a logical file.
- ar Open an existing file for writing records to the end of the file (append).
- **rr+** Open an existing file for reading, writing or updating records.
- wr+ Open an existing file for reading, writing or updating records. If the file contains data, the content is cleared unless the file is a logical file.
- ar+ Open an existing file for reading and writing records. All data is written to the end of the file.

The *mode* may be followed by any of the following keyword parameters:

Keyword

Description

arrseq=value

Where value can be:

- Y Specifies that the file is processed in arrival sequence.
- N Specifies that the file is processed using the access path that is used when the file was created. This is the default.

blkrcd=value

Where value can be:

- Y Performs record blocking. The i5/OS operating system determines the most efficient block size for you. This parameter is valid for database, DDM, diskette and tape files. It is only valid for files opened for input-only or output-only (modes rr, wr, or ar).
- N Does not perform record blocking. This is the default.

ccsid=value

Specifies the CCSID that is used for translation of the file. The default is 0 which indicates that the job CCSID is used.

commit=value

Where value can be:

- Y Specifies that the database file is opened under commitment control. Commitment control must have been set up prior to this.
- N Specifies that the database file is not opened under commitment control. This is the default.

dupkey=value

value can be:

- Y Duplicate key values will be flagged in the _RIOFB_T structure.
- N Duplicate key values will not be flagged. This is the default.

indicators=value

Indicators are valid for printer, display, and ICF files. value can be:

Y The indicators that are associated with the file are returned in a separate indicator area instead of in the I/O buffers.

N The indicators are returned in the I/O buffers. This is the default.

lrecl=value

The length, in bytes, for fixed length records, and the maximum length for variable length records. This parameter is valid for diskette, display, printer, tape, and save files.

nullcap=value

Where value can be:

- Y The program is capable of handling null fields in records. This is valid for database and DDM files.
- N The program cannot handle null fields in records. This is the default.

riofb=value

Where value can be:

- Y All fields in the _RIOFB_T structure are updated by any I/O operation that returns a pointer to the _RIOFB_T structure. However, the blk_filled_by field is not updated when using the _Rreadk function. This is the default.
- N Only the num_bytes field in the _RIOFB_T structure is updated.

rtncode=value

Where value can be:

- Y Use this option to bypass exception generation and handling. This will improve performance in the end-of-file and record-not-found cases. If the end-of-file is encountered, num_bytes will be set to EOF, but no errno values will be generated. If no record is found, num_bytes will be set to zero, and errno will be set to EIORECERR. This parameter is only valid for database and DDM files. For DDM files, num_bytes is not updated for Rfeod.
- N The normal exception generation and handling process will occur for the cases of end-of-file and record-not-found. This is the default.

secure=value

Where value can be:

- Y Secures the file from overrides.
- N Does not secure the file from overrides. This is the default.

splfname=(value)

For spooled output only. Where value can be:

*FILE The name of the printer file is used for the spooled output file name.

spool-file-name

Specify the name of the spooled output file. A maximum of 10 characters can be used.

usrdta=(value)

To specify, for spooled output only, user-specified data that identifies the file.

user-data

Specify up to 10 characters of user-specified text.

varparm=(list)

Where (*list*) is a list of optional keywords indicating which optional parameters will be passed to _Ropen(). The order of the keywords within the list indicates the order that the optional parameters will appear after the *mode* parameter. The following is a valid optional keyword:

lvlchk The lvlchk keyword is used in conjunction with the lvlchk option on #pragma mapinc. When this keyword is used, a pointer to an object of type _LVLCHK_T (generated by #pragma mapinc) must be specified after the mode parameter on the _Ropen() function.

For more details on this pointer, see the lvlchk option of #pragma mapinc in the *IBM Rational Development Studio for i: ILE C/C++ Programmer's Guide.*

vlr=value

Variable length record, where *value* is the minimum length of bytes of a record to be written to the file. The value can equal -1, or range from 0 to the maximum record length of the file. This parameter is valid for database and DDM files.

When VLR processing is required, _Ropen() will set min_length field. If the default value is not used, the minimum value that is provided by the user will be directly copied into min_length field. If the default value is specified, _Ropen() gets the minimum length from DB portion of the open data path.

Return Value

The _Ropen() function returns a pointer to a structure of type _RFILE if the file is opened successfully. It returns NULL if opening the file is unsuccessful.

The value of errno may be set to:

Value Meaning

EBADMODE

The file mode that is specified is not valid.

EBADNAME

The file name that is specified is not valid.

ECONVERT

A conversion error occurred.

ENOTOPEN

The file is not open.

EIOERROR

A non-recoverable I/O error occurred.

EIORECERR

A recoverable I/O error occurred.

See Table 12 on page 507 and Table 14 on page 510 for errno settings.

Example that uses _Ropen()

```
#include <stdio.h>
#include <stdlib.h>
#include <recio.h>
int main(void)
    _RFILE
                *fp;
    /* Open the file for processing in arrival sequence.
    if (( fp = _Ropen ( "MYLIB/T1677RD1", "rr+, arrseq=Y" )) == NULL )
        printf ( "Open failed\n" );
        exit ( 1 );
    else
    /* Do some processing */;
    _Rclose ( fp );
}
```

- "_Rclose() Close a File" on page 257
- "<recio.h>" on page 9

_Ropnfbk() — Obtain Open Feedback Information

Format

```
#include <recio.h>
#include <xxfdbk.h>
_XXOPFB_T *_Ropnfbk(_RFILE *fp);
```

Language Level: ILE C Extension

Threadsafe: Yes.

Description

The _Ropnfbk() function returns a pointer to a copy of the open feedback area for the file that is specified by fp.

The Ropnfbk() function is valid for all types of files.

Return Value

The Ropnfbk() function returns NULL if an error occurs. See Table 12 on page 507 and Table 14 on page 510 for errno settings.

Example that uses _Ropnfbk()

```
#include <stdio.h>
#include <stdlib.h>
#include <recio.h>
int main(void)
    RFILE
                *fp;
    XXOPFB_T
               *opfb;
    /* Open the file for processing in arrival sequence.
    if (( fp = _Ropen ( "MYLIB/T1677RD1", "rr+, arrseq=Y" )) == NULL )
        printf ( "Open failed\n" );
        exit ( 1 );
    }
    /* Get the library and file names of the file opened.
                                                                     */
    opfb = Ropnfbk (fp);
    printf ( "Library: %10.10s\nFile:
                                      %10.10s\n",
              opfb->library_name,
              opfb->file name);
    Rclose (fp);
}
```

• "_Rupfb() — Provide Information on Last I/O Operation" on page 319

_Rpgmdev() — Set Default Program Device

Format

```
#include <recio.h>
int _Rpgmdev(_RFILE *fp, char *dev);
```

Language Level: ILE C Extension

Threadsafe: No.

Job CCSID Interface: All character data sent to this function is expected to be in the CCSID of the job. All character data returned by this function is in the CCSID of the job. See "Understanding CCSIDs and Locales" on page 524 for more information.

Description

The _Rpgmdev() function sets the current program device for the file that is associated with *fp* to *dev*. You must specify the device in uppercase.

The dev parameter is a null-ended C string.

The Rpgmdev() function is valid for display, ICF, and printer files.

Return Value

The _Rpgmdev() function returns 1 if the operation is successful or zero if the device specified has not been acquired for the file. See Table 12 on page 507 and Table 14 on page 510 for errno settings.

Example that uses _Rpgmdev()

```
#include <stdio.h>
#include <recio.h>
#include <string.h>
#include <stdlib.h>
typedef struct {
    char name[20];
   char address[25];
} format1;
typedef struct {
   char name[8];
    char password[10];
} format2;
typedef union {
    format1 fmt1;
    format2 fmt2;
} formats;
int main(void)
    RFILE *fp; /* File pointer
    RIOFB T *rfb; /*Pointer to the file's feedback structure
    formats buf, in buf, out buf; /* Buffers to hold data
    /* Open the device file.
                                                                      */
   if (( fp = _Ropen ( "MYLIB/T1677RD2", "ar+" )) == NULL )
        printf ( "Could not open file\n" );
       exit ( 1 );
    Rpgmdev (fp, "DEVICE2");/* Change the default program device.
                              /* Replace with actual device name.
    _Rformat ( fp,"FORMAT2" ); /* Set the record format for the
                                                                      */
                                 /* display file.
    rfb = _Rwrite ( fp, "", 0 ); /* Set up the display.
                                                                      */
    rfb = _Rwriterd ( fp, &buf, sizeof(buf) );
    rfb = Rwrread (fp, &in buf, sizeof(in buf), &out buf,
                    sizeof(out buf ));
    /* Continue processing.
                                                                      */
    _Rclose (fp);
```

- "_Racquire() Acquire a Program Device" on page 256
- "_Rrelease() Release a Program Device" on page 313

_Rreadd() — Read a Record by Relative Record Number

Format

Language Level: ILE C Extension

Threadsafe: Yes. However, if the file pointer is passed among threads, the I/O feedback area is shared among those threads.

Description

- The Rreadd() function reads the record that is specified by rrn in the arrival sequence access path for the
- I file that is associated with fp. If the file is opened for updating, the _Rreadd() function locks the record
- I specified by the rrn unless __NO_LOCK is specified. If the file is a keyed file, the keyed access path is
- I ignored. Up to size number of bytes are copied from the record into buf (move mode only).

The following parameters are valid for the _Rreadd() function.

- Points to the buffer where the data that is read is to be stored. If locate mode is used, this parameter must be set to NULL.
- size Specifies the number of bytes that are to be read and stored in *buf*. If locate mode is used, this parameter is ignored.
- *rrn* The relative record number of the record to be read.
- opts Specifies the processing and access options for the file. The possible options are:

__DFT

If the file is opened for updating, then the record being read is locked for update. The previously locked record will no longer be locked.

__NO_LOCK

Does not lock the record being positioned to.

The _Rreadd() function is valid for database, DDM and display (subfiles) files.

Return Value

The _Rreadd() function returns a pointer to the _RIOFB_T structure associated with fp. If the _Rreadd() operation is successful the num_bytes field is set to the number of bytes transferred from the system buffer to the user's buffer (move mode) or the record length of the file (locate mode). If blkrcd=Y and riofb=Y are specified, the blk_count and the blk_filled_by fields of the _RIOFB_T structure are updated. The key and rrn fields are also updated. If the file associated with fp is a display file, the sysparm field is updated. If it is unsuccessful, the num_bytes field is set to a value less than size and errno will be changed.

The value of errno may be set to:

Value Meaning

ENOTREAD

The file is not open for read operations.

ETRUNC

Truncation occurred on an I/O operation.

EIOERROR

A non-recoverable I/O error occurred.

EIORECERR

A recoverable I/O error occurred.

See Table 12 on page 507 and Table 14 on page 510 for errno settings.

Example that uses Rreadd()

```
#include <stdio.h>
#include <stdlib.h>
#include <recio.h>
int main(void)
    RFILE
                *fp;
    XXOPFB T
               *opfb;
    /* Open the file for processing in arrival sequence.
    if (( fp = Ropen ( "MYLIB/T1677RD1", "rr+, arrseq=Y" )) == NULL )
        printf ( "Open failed\n" );
       exit ( 1 );
    \slash * Get the library and file names of the file opened.
                                                                      */
    opfb = Ropnfbk (fp);
    printf ( "Library: %10.10s\nFile:
                                         %10.10s\n",
              opfb->library_name,
              opfb->file name);
    /* Get the second record.
                                                                      */
    Rreadd (fp, NULL, 20, DFT, 2);
   printf ( "Second record: $10.10s\n", *(fp->in buf) );
    _Rclose ( fp );
```

- " Rreadf() Read the First Record"
- "_Rreadindv() Read from an Invited Device" on page 298
- "_Rreadk() Read a Record by Key" on page 301
- "_Rreadl() Read the Last Record" on page 304
- "_Rreadn() Read the Next Record" on page 305
- "_Rreadnc() Read the Next Changed Record in a Subfile" on page 307
- "_Rreadp() Read the Previous Record" on page 309
- " Rreads() Read the Same Record" on page 311

_Rreadf() — Read the First Record

Format

```
#include <recio.h>
_RIOFB_T *_Rreadf (_RFILE *fp, void *buf, size_t size, int opts);
```

Language Level: ILE C Extension

Threadsafe: Yes. However, if the file pointer is passed among threads, the I/O feedback area is shared among those threads.

Description

The _Rreadf() function reads the first record in the access path that is currently being used for the file specified by *fp*. The access path may be keyed sequence or arrival sequence. If the file is opened for updating, the _Rreadf() function locks the first record unless __NO_LOCK is specified. Up to *size* number of bytes are copied from the record into *buf* (move mode only).

The following are valid parameters for the _Rreadf() function.

- This parameter points to the buffer where the data that is read is to be stored. If locate mode is used, this parameter must be set to NULL.
- This parameter specifies the number of bytes that are to be read and stored in *buf*. If locate mode is used, this parameter is ignored.
- opts This parameter specifies the processing and access options for the file. The possible options are:

__DFT

If the file is opened for updating, then the record being read or positioned to is locked for update. The previously locked record will no longer be locked.

__NO_LOCK

Does not lock the record being positioned to.

The _Rreadf() function is valid for database and DDM files.

Return Value

The _Rreadf() function returns a pointer to the _RIOFB_T structure that is specified by fp. If the _Rreadf() operation is successful the num_bytes field is set to the number of bytes transferred from the system buffer to the user's buffer (move mode) or the record length of the file (locate mode). The key and rrn fields are updated. If record blocking is taking place, the blk_count and blk_filled_by fields are updated. The num_bytes field is set to EOF if the file is empty. If it is unsuccessful, the num_bytes field is set to a value less than size, and errno is changed.

The value of errno may be set to:

Value Meaning

ENOTREAD

The file is not open for read operations.

ETRUNC

Truncation occurred on an I/O operation.

EIOERROR

A non-recoverable I/O error occurred.

EIORECERR

A recoverable I/O error occurred.

See Table 12 on page 507 and Table 14 on page 510 for errno settings.

Example that uses _Rreadf()

```
#include <stdio.h>
#include <stdlib.h>
#include <recio.h>
int main(void)
    RFILE
                *fp;
   XX0PFB_T
               *opfb;
    /* Open the file for processing in arrival sequence.
    if (( fp = Ropen ( "MYLIB/T1677RD1", "rr+, arrseq=Y" )) == NULL )
        printf ( "Open failed\n" );
       exit ( 1 );
   \slash * Get the library and file names of the file opened.
                                                                      */
   opfb = _Ropnfbk ( fp );
    printf ( "Library: %10.10s\nFile:
                                         %10.10s\n",
              opfb->library_name,
              opfb->file name);
    /* Get the first record.
                                                                      */
    _Rreadf ( fp, NULL, 20, __DFT );
    printf ("First record: %10.10s\n", *(fp->in buf));
    /* Delete the first record.
                                                                      */
    _Rdelete (fp);
    _Rclose (fp);
}
```

- "_Rreadd() Read a Record by Relative Record Number" on page 294
- "_Rreadindv() Read from an Invited Device"
- "_Rreadk() Read a Record by Key" on page 301
- "_Rreadl() Read the Last Record" on page 304
- "_Rreadn() Read the Next Record" on page 305
- "_Rreadnc() Read the Next Changed Record in a Subfile" on page 307
- "_Rreadp() Read the Previous Record" on page 309
- "_Rreads() Read the Same Record" on page 311

_Rreadindv() — Read from an Invited Device

Format

```
#include <recio.h>
    _RIOFB_T *_Rreadindv(_RFILE *fp, void *buf, size_t size, int opts);
```

Language Level: ILE C Extension

Threadsafe: No.

Description

The _Rreadindv() function reads data from an invited device.

The following are valid parameters for the _Rreadindv() function.

- Points to the buffer where the data that is read is to be stored. If locate mode is used, this parameter must be set to NULL.
- size Specifies the number of bytes that are to be read and stored in *buf*. If locate mode is used, this parameter is ignored.
- opts Specifies the processing options for the file. Possible values are:

__DFT

If the file is opened for updating, then the record being read or positioned to is locked. Otherwise, the option is ignored.

The Rreadindv() function is valid for display and ICF files.

Return Value

The _Rreadindv() function returns a pointer to the _RIOFB_T structure that is associated with *fp*. If the _Rreadindv() function is successful, the num_bytes field is set to the number of bytes transferred from the system buffer to the user's buffer (move mode) or the record length of the file (locate mode). The sysparm and rrn (for subfiles) fields are also updated. The *num_bytes* field is set to EOF if the file is empty. If the _Rreadindv() function is unsuccessful, the num_bytes field is set to a value less than the value of *size* and the errno will be changed.

The value of errno may be set to:

Value Meaning

ENOTREAD

The file is not open for read operations.

ETRUNC

Truncation occurred on an I/O operation.

EIOERROR

A non-recoverable I/O error occurred.

EIORECERR

A recoverable I/O error occurred.

See Table 12 on page 507 and Table 14 on page 510 for errno settings.

Example that uses Rreadindv()

```
#include <stdio.h>
#include <recio.h>
#include <string.h>
#include <stdlib.h>
typedef struct {
   char name[20];
   char address[25];
} format1;
typedef struct {
   char name[8];
   char password[10];
} format2;
typedef union {
    format1 fmt1;
    format2 fmt2;
} formats;
int main(void)
    _RFILE *fp;
                               /* File pointer
                         /* Pointer to the file's feedback structure
    RIOFB T *rfb;
    */
    _XXIOFB T *iofb;
                              /* Pointer to the file's feedback area
    formats buf, in buf, out buf
                                           /* Buffers to hold data
    */
 /* Open the device file.
                                                                   */
    if (( fp = Ropen ( "MYLIB/T1677RD2", "ar+" )) == NULL )
        printf ( "Could not open file\n" );
        exit (1);
   _Racquire ( fp,"DEVICE1" );
                                 /* Acquire another device. Replace */
                                  /* with actual device name.
    Rformat (fp, "FORMAT1");
                                   /* Set the record format for the
                                   /* display file.
    rfb = _{Rwrite} ( fp, "", 0 ); /* Set up the display.
    Rpgmdev (fp,"DEVICE2"); /* Change the default program device.
                                /* Replace with actual device name.
    Rformat (fp, "FORMAT2");
                                /* Set the record format for the
                                                                      */
                                /* display file.
                                                                      */
   rfb = Rwrite ( fp, "", 0 ); /* Set up the display.
                                                                      */
    rfb = _Rwriterd ( fp, &buf, sizeof(buf) );
    rfb = Rwrread (fp, &in buf, sizeof(in buf), &out buf,
                    sizeof(out buf ));
                                         DFT );
    _Rreadindv ( fp, &buf, sizeof(buf), _
                                  /* Read from the first device that */
                                  /* enters data - device becomes
                                                                      */
                                  /* default program device.
                                                                      */
 /* Determine which terminal responded first.
    iofb = Riofbk (fp);
    if ( !strncmp ( "FORMAT1 ", iofb -> rec_format, 10 ))
        _Rrelease ( fp, "DEVICE1" );
    else
    {
        _Rrelease(fp, "DEVICE2");
                                                                   */
 /* Continue processing.
    printf ( "Data displayed is %45.45s\n", &buf);
    _Rclose (fp);
```

• "_Rreadd() — Read a Record by Relative Record Number" on page 294

- "_Rreadf() Read the First Record" on page 296
- "_Rreadk() Read a Record by Key"
- "_Rreadl() Read the Last Record" on page 304
- "_Rreadn() Read the Next Record" on page 305
- "_Rreadnc() Read the Next Changed Record in a Subfile" on page 307
- "_Rreadp() Read the Previous Record" on page 309
- "_Rreads() Read the Same Record" on page 311

_Rreadk() — Read a Record by Key

Format

Language Level: ILE C Extension

Threadsafe: Yes. However, if the file pointer is passed among threads, the I/O feedback area is shared among those threads.

Description

The _Rreadk() function reads the record in the keyed access path that is currently being used for the file that is associated with *fp*. Up to *size* number of bytes are copied from the record into *buf* (move mode only). If the file is opened for updating, the _Rreadk() function locks the record positioned to unless __NO_LOCK is specified. You must be processing the file using a keyed sequence path.

The following parameters are valid for the _Rreadk() function.

- Points to the buffer where the data that is read is to be stored. If locate mode is used, this parameter must be set to NULL.
- size Specifies the number of bytes that are to be read and stored in *buf*. If locate mode is used, this parameter is ignored.
- *key* Points to the key to be used for reading.
- keylen Specifies the total length of the key to be used.
- opts Specifies the processing options for the file. Possible values are:

Positions to and reads the first record that has the specified key.

__KEY_GE

Positions to and reads the first record that has a key greater than or equal to the specified key.

KEY GT

Positions and reads to the first record that has a key greater than the specified key.

__KEY_LE

Positions to and reads the first record that has a key less than or equal to the specified key.

KEY LT

Positions to and reads the first record that has a key less than the specified key.

__KEY_NEXTEQ

Positions to and reads the next record that has a key equal to the key value at the current position. The *key* parameter is ignored.

__KEY_NEXTUNQ

Positions to and reads the next record with a unique key from the current position in the access path. The key parameter is ignored.

KEY PREVEO

Positions to and reads the last record that has a key equal to the key value at the current position. The *key* parameter is ignored.

__KEY_PREVUNQ

Positions to and reads the previous record with a unique key from the current position in the access path. The *key* parameter is ignored.

NO LOCK

Do not lock the record for updating.

The positioning options are mutually exclusive.

The following options may be combined with the positioning options using the bit-wise OR (|) operator.

__KEY_NULL_MAP

The NULL key map is to be considered when reading a record by key.

_NO_LOCK

The record that is positioned will not be locked.

The Rreadk() function is valid for database and DDM files.

Return Value

- The Rreadk() function returns a pointer to the _RIOFB_T structure associated with fp. If the Rreadk()
- operation is successful the *num_bytes* field is set to the number of bytes transferred from the system
- buffer to the user's buffer (move mode) or the record length of the file (locate mode). The key and rrn
- I fields will be updated. The key field will always contain the complete key if a partial key is specified.
- When using record blocking with _Rreadk(), only one record is read into the block. Thus there are zero
- records remaining in the block and the blk_count field of the _RIOFB_T structure will be updated with 0.
- The blk_filled_by field is not applicable to Rreadk() and is not updated. If the record specified by key
- cannot be found, the *num_bytes* field is set to zero or EOF. If you are reading a record by a partial key,
- then the entire key is returned in the feedback structure. If it is unsuccessful, the num_bytes field is set to
- a value less than *size* and errno will be changed.

The value of errno may be set to:

Value Meaning

EBADKEYLN

The key length specified is not valid.

ENOTREAD

The file is not open for read operations.

ETRUNC

Truncation occurred on an I/O operation.

EIOERROR

A non-recoverable I/O error occurred.

EIORECERR

A recoverable I/O error occurred.

See Table 12 on page 507 and Table 14 on page 510 for errno settings.

Example that uses Rreadk()

```
#include <stdio.h>
#include <recio.h>
#include <stdlib.h>
int main(void)
    RFILE *fp;
    _RIOFB_T *fb;
             buf[4];
    char
    /* Create a physical file
    system("CRTPF FILE(QTEMP/MY FILE)");
    /* Open the file for write
                                                                      */
    if ( (fp = Ropen("QTEMP/MY FILE", "wr")) == NULL )
        printf("open for write fails\n");
        exit(1);
    /* write some records into the file
                                                                      */
    _Rwrite(fp, "KEY9", 4);
_Rwrite(fp, "KEY8", 4);
    Rwrite(fp, "KEY7", 4);
    _Rwrite(fp, "KEY6", 4);
   7* Close the file
                                                                      */
    Rclose(fp);
    /* Open the file for read
                                                                      */
    if ( (fp = Ropen("QTEMP/MY FILE", "rr")) == NULL )
        printf("open for read fails\n");
        exit(2);
    /* Read the record with key KEY3
                                                                      */
    fb = _Rreadk(fp, buf, 4, __KEY_EQ, "KEY3", 4);
    printf("record %d with value %4.4s\n", fb->rrn, buf);
    /* Read the next record with key less than KEY3
    fb = _Rreadk(fp, buf, 4, __KEY LT, "KEY3", 4);
    printf("record %d with value %4.4s\n", fb->rrn, buf);
    /* Read the next record with key greater than KEY3
    fb = _Rreadk(fp, buf, 4, __KEY_GT, "KEY3", 4);
    printf("record %d with value %4.4s\n", fb->rrn, buf);
    /* Read the next record with different key
    fb = _Rreadk(fp, buf, 4, __KEY_NEXTUNQ, "", 4);
    printf("record %d with value %4.4s\n", fb->rrn, buf);
                                                                      */
    /* Close the file
    _Rclose(fp);
```

Related Information

- "_Rreadd() Read a Record by Relative Record Number" on page 294
- "_Rreadf() Read the First Record" on page 296
- "_Rreadindv() Read from an Invited Device" on page 298
- "_Rreadl() Read the Last Record" on page 304

- "_Rreadn() Read the Next Record" on page 305
- "_Rreadnc() Read the Next Changed Record in a Subfile" on page 307
- "_Rreadp() Read the Previous Record" on page 309
- "_Rreads() Read the Same Record" on page 311

_Rreadl() — Read the Last Record

Format

```
#include <recio.h>
RIOFB T * Rreadl( RFILE *fp, void *buf, size t size, int opts);
```

Language Level: ILE C Extension

Threadsafe: Yes. However, if the file pointer is passed among threads, the I/O feedback area is shared among those threads.

Description

- I The _Rread1() function reads the last record in the access path currently being used for the file specified
- by fp. The access path may be keyed sequence or arrival sequence. Up to size number of bytes are copied
- I from the record into buf (move mode only). If the file is opened for updating, the _Rreadl() function
- locks the last record unless __NO_LOCK is specified.

The following parameters are valid for the Rreadl () function.

- buf Points to the buffer where the data that is read is to be stored. If locate mode is used, this parameter must be set to NULL.
- Specifies the number of bytes that are to be read and stored in buf. If locate mode is used, this size parameter is ignored.
- Specifies the processing options for the file. Possible values are: opts

If the file is opened for updating, then the record being read or positioned to is locked. The previously locked record will no longer be locked.

NO LOCK

Do not lock the record being positioned to.

The Rreadl() function is valid for database and DDM files.

Return Value

The Rread () function returns a pointer to the _RIOFB_T structure that is associated with fp. If the Rreadl () operation is successful the *num_bytes* field is set to the number of bytes transferred from the system buffer to the user's buffer (move mode) or the record length of the file (locate mode). The key and rrn fields will be updated. If record blocking is taking place, the blk_count and blk_filled_by fields will be updated. If the file is empty, the *num_bytes* field is set to EOF. If it is unsuccessful, the *num_bytes* field is set to a value less than *size* and errno will be changed.

The value of errno may be set to:

Value Meaning

ENOTREAD

The file is not open for read operations.

ETRUNC

Truncation occurred on an I/O operation.

EIOERROR

A non-recoverable I/O error occurred.

EIORECERR

A recoverable I/O error occurred.

See Table 12 on page 507 and Table 14 on page 510 for errno settings.

Example that uses Rreadl()

```
#include <stdio.h>
#include <stdlib.h>
#include <recio.h>
int main(void)
    RFILE
               *fp;
    XXOPFB T *opfb;
   /* Open the file for processing in arrival sequence.
   if (( fp = _Ropen ( "MYLIB/T1677RD1", "rr+, arrseq=Y" )) == NULL )
       printf ( "Open failed\n" );
       exit ( 1 );
   }
    /* Get the library and file names of the file opened.
                                                                    */
   opfb = Ropnfbk (fp);
   printf ( "Library: %10.10s\nFile: %10.10s\n",
             opfb->library name,
             opfb->file name);
   /* Get the last record.
                                                                    */
    Rreadl (fp, NULL, 20, DFT);
   printf ("Last record: \$10.10s\n", *(fp->in buf));
   Rclose (fp);
```

Related Information

- "_Rreadd() Read a Record by Relative Record Number" on page 294
- "_Rreadf() Read the First Record" on page 296
- "_Rreadindv() Read from an Invited Device" on page 298
- "_Rreadk() Read a Record by Key" on page 301
- "_Rreadn() Read the Next Record"
- "_Rreadnc() Read the Next Changed Record in a Subfile" on page 307
- "_Rreadp() Read the Previous Record" on page 309
- "_Rreads() Read the Same Record" on page 311

_Rreadn() — Read the Next Record

Format

```
#include <recio.h>
RIOFB T * Rreadn ( RFILE *fp, void *buf, size t size, int opts);
```

Language Level: ILE C Extension

Threadsafe: Yes. However, if the file pointer is passed among threads, the I/O feedback area is shared among those threads.

Description

- The _Rreadn() function reads the next record in the access path that is currently being used for the file
- I that is associated with fp. The access path may be keyed sequence or arrival sequence. Up to size number
- I of bytes are copied from the record into buf (move mode only). If the file is opened for updating, the
- Rreadn() function locks the record positioned to unless __NO_LOCK is specified.

If the file associated with *fp* is opened for sequential member processing and the current record position is the last record of any member in the file except the last, _Rreadn() will read the first record in the next member of the file.

If an _Rlocate() operation positioned to a record specifying the __PRIOR option, _Rreadn() will read the record positioned to by the _Rlocate() operation.

If the file is open for record blocking and a call to _Rreadp() has filled the block, the _Rreadn() function is not valid if there are records remaining in the block. You can check the blk_count in _RIOFB_T to see if there are any remaining records.

The following are valid parameters for the Rreadn() function.

- Points to the buffer where the data that is read is to be stored. If locate mode is used, this parameter must be set to NULL.
- size Specifies the number of bytes that are to be read and stored in *buf*. If locate mode is used, this parameter is ignored.
- opts Specifies the processing options for the file. Possible values are:

__DFT

If the file is opened for updating, then the record being read or positioned to is locked. The previously locked record will no longer be locked.

__NO_LOCK

Do not lock the record being positioned to.

The _Rreadn() function is valid for all types of files except printer files.

Return Value

The _Rreadn() function returns a pointer to the _RIOFB_T structure that is associated with *fp*. If the _Rreadn() operation is successful the num_bytes field is set to the number of bytes transferred from the system buffer to the user's buffer (move mode) or the record length of the file (locate mode). The *key* and *rrn* fields are updated. If the file that is associated with *fp* is a display file, the sysparm field is also updated. If record blocking is taking place, the blk_count and the blk_filled_by fields of the _RIOFB_T structure are updated. If attempts are made to read beyond the last record in the file, the num_bytes field is set to EOF. If it is unsuccessful, the num_bytes field is set to a value less than *size*, and errno is changed. If you are using device files and specify zero as the *size*, check errno to determine if the function was successful.

The value of errno may be set to:

Value Meaning

ENOTREAD

The file is not open for read operations.

ETRUNC

Truncation occurred on an I/O operation.

EIOERROR

A non-recoverable I/O error occurred.

EIORECERR

A recoverable I/O error occurred.

See Table 12 on page 507 and Table 14 on page 510 for errno settings.

Example that uses Rreadn()

```
#include <stdio.h>
#include <stdlib.h>
#include <recio.h>
int main(void)
    RFILE
               *fp;
   XXOPFB T *opfb;
   /* Open the file for processing in arrival sequence.
   if (( fp = _Ropen ( "MYLIB/T1677RD1", "rr+, arrseq=Y" )) == NULL )
       printf ( "Open failed\n" );
       exit ( 1 );
   }
    /* Get the library and file names of the file opened.
                                                                   */
   opfb = Ropnfbk ( fp );
   opfb->library_name,
             opfb->file name);
   /* Get the first record.
                                                                   */
   _Rreadf ( fp, NULL, 20, __DFT );
printf ( "First record: %10.10s\n", *(fp->in_buf) );
   /* Delete the second record.
                                                                   */
    _Rreadn ( fp, NULL, 20, __DFT );
   _Rdelete ( fp );
    _Rclose (fp);
```

Related Information

}

- "_Rreadd() Read a Record by Relative Record Number" on page 294
- "_Rreadf() Read the First Record" on page 296
- "_Rreadindv() Read from an Invited Device" on page 298
- "_Rreadk() Read a Record by Key" on page 301
- "_Rreadl() Read the Last Record" on page 304
- "_Rreadnc() Read the Next Changed Record in a Subfile"
- "_Rreadp() Read the Previous Record" on page 309
- "_Rreads() Read the Same Record" on page 311

_Rreadnc() — Read the Next Changed Record in a Subfile

Format

```
#include <recio.h>
```

RIOFB T * Rreadnc(RFILE *fp, void *buf, size t size);

Language Level: ILE C Extension

Threadsafe: No.

Description

The _Rreadnc() function reads the next changed record from the current position in the subfile that is associated with *fp*. The minimum *size* of data that is read from the screen are copied from the system buffer to *buf*.

The following are valid parameters for the _Rreadnc() function.

Points to the buffer where the data that is read is to be stored. If locate mode is used, this parameter must be set to NULL.

size Specifies the number of bytes that are to be read and stored in buf.

The Rreadnc() function is valid for subfiles.

Return Value

The _Rreadnc() function returns a pointer to the _RIOFB_T structure that is associated with *fp*. If the _Rreadnc() operation is successful the num_bytes field is set to the number of bytes transferred from the system buffer to the user's buffer (move mode) or the record length of the file (locate mode). The rrn and sysparm fields are updated. If there are no changed records between the current position and the end of the file, the num_bytes field is set to EOF. If it is unsuccessful, the num_bytes field is set to a value less than *size*, and errno is changed.

The value of errno may be set to:

Value Meaning

ENOTREAD

The file is not open for read operations.

ETRUNC

Truncation occurred on an I/O operation.

EIOERROR

A non-recoverable I/O error occurred.

EIORECERR

A recoverable I/O error occurred.

See Table 12 on page 507 and Table 14 on page 510 for errno settings.

Example that uses _Rreadnc()

```
#include <stdio.h>
#include <stdlib.h>
#include <recio.h>
#define LEN
#define NUM RECS
                 20
#define SUBFILENAME "MYLIB/T1677RD6"
                 "MYLIB/T1677RDB"
#define PFILENAME
typedef struct {
   char name[LEN];
   char phone[LEN];
} pf t;
#define RECLEN sizeof(pf t)
void init_subfile(_RFILE *, _RFILE *);
int main(void)
   RFILE
                 *pf;
    RFILE
                 *subf;
   /***************
    * Open the subfile and the physical file.
    ************************************
   if ((pf = Ropen(PFILENAME, "rr")) == NULL) {
      printf("can't open file %s\n", PFILENAME);
      exit(1);
   if ((subf = Ropen(SUBFILENAME, "ar+")) == NULL) {
      printf("can't open file %s\n", SUBFILENAME);
      exit(2);
   /***************
    * Initialize the subfile with records
    * from the physical file.
    init subfile(pf, subf);
   /**************
    * Write the subfile to the display by writing
    * a record to the subfile control format.
    ************************************
    _Rformat(subf, "SFLCTL");
_Rwrite(subf, "", 0);
    Rreadnc(subf, "", 0);
    * Close the physical file and the subfile.
    ************************************
    Rclose(pf);
   _Rclose(subf);
```

- "_Rreadd() Read a Record by Relative Record Number" on page 294
- "_Rreadf() Read the First Record" on page 296
- "Rreadindv() Read from an Invited Device" on page 298
- "_Rreadk() Read a Record by Key" on page 301
- "_Rreadl() Read the Last Record" on page 304
- "_Rreadn() Read the Next Record" on page 305
- "_Rreadp() Read the Previous Record"
- "_Rreads() Read the Same Record" on page 311

_Rreadp() — Read the Previous Record

Format

```
#include <recio.h>
_RIOFB_T *_Rreadp(_RFILE *fp, void *buf, size_t size, int opts);
```

Language Level: ILE C Extension

Threadsafe: Yes. However, if the file pointer is passed among threads, the I/O feedback area is shared among those threads.

Description

- The _Rreadp() function reads the previous record in the access path that is currently being used for the
- I file that is associated with fp. The access path may be keyed sequence or arrival sequence. Up to size
- number of bytes are copied from the record into *buf* (move mode only). If the file is opened for updating,
- the _Rreadp() function locks the record positioned to unless __NO_LOCK is specified.

If the file associated with *fp* is opened for sequential member processing and the current record position is the first record of any member in the file except the first, _Rreadp() will read the last record in the previous member of the file.

If the file is open for record blocking and a call to _Rreadn() has filled the block, the _Rreadp() function is not valid if there are records remaining in the block. You can check the blk_count in _RIOFB_T to see if there are any remaining records.

The following are valid parameters for the _Rreadp() function.

- Points to the buffer where the data that is read is to be stored. If locate mode is used, this parameter must be set to NULL.
- size Specifies the number of bytes that are to be read and stored in *buf*. If locate mode is used, this parameter is ignored.
- opts Specifies the processing options for the file. Possible values are:

DFT

If the file is opened for updating, then the record being read or positioned to is locked. The previously locked record will no longer be locked.

__NO_LOCK

Do not lock the record being positioned to.

The Rreadp() function is valid for database and DDM files.

Return Value

The _Rreadp() function returns a pointer to the _RIOFB_T structure that is associated with *fp*. If the _Rreadp() operation is successful the num_bytes field is set to the number of bytes transferred from the system buffer to the user's buffer (move mode) or the record length of the file (locate mode). The *key* and *rrn* fields are also updated. If record blocking is taking place, the blk_count and the blk_filled_by fields of the _RIOFB_T structure are updated. If attempts are made to read prior to the first record in the file, the num_bytes field is set to EOF. If it is unsuccessful, the num_bytes field is set to a value less than *size*, and errno is changed.

The value of errno may be set to:

Value Meaning

ENOTREAD

The file is not open for read operations.

ETRUNC

Truncation occurred on an I/O operation.

EIOERROR

A non-recoverable I/O error occurred.

EIORECERR

A recoverable I/O error occurred.

See Table 12 on page 507 and Table 14 on page 510 for errno settings.

Example that uses Rreadp()

```
#include <stdio.h>
#include <stdlib.h>
#include <recio.h>
int main(void)
    RFILE
              *fp;
   XXOPFB T *opfb;
    /* Open the file for processing in arrival sequence.
   if (( fp = _Ropen ( "MYLIB/T1677RD1", "rr+, arrseq=Y" )) == NULL )
       printf ( "Open failed\n" );
       exit (1);
   }
    /* Get the library and file names of the file opened.
                                                                */
   opfb = Ropnfbk ( fp );
   opfb->library name,
             opfb->file name);
   /* Get the last record.
                                                                */
    Rreadl (fp, NULL, 20, DFT);
   printf ( "Last record: \$10.10s\n", *(fp->in buf) );
   /* Get the previous record.
                                                                */
    _Rreadp ( fp, NULL, 20, __DFT );
   printf ( "Next to last record: %10.10s\n", *(fp->in buf));
    _Rclose (fp);
}
```

Related Information

- "_Rreadd() Read a Record by Relative Record Number" on page 294
- "_Rreadf() Read the First Record" on page 296
- "_Rreadindv() Read from an Invited Device" on page 298
- "_Rreadk() Read a Record by Key" on page 301
- "_Rreadl() Read the Last Record" on page 304
- "_Rreadn() Read the Next Record" on page 305
- "_Rreadnc() Read the Next Changed Record in a Subfile" on page 307
- "_Rreads() Read the Same Record"

_Rreads() — Read the Same Record

Format

```
#include <recio.h>
RIOFB T * Rreads( RFILE *fp, void *buf, size t size, int opts);
```

Language Level: ILE C Extension

Threadsafe: Yes. However, if the file pointer is passed among threads, the I/O feedback area is shared among those threads.

Description

- The _Rreads() function reads the current record in the access path that is currently being used for the file
- that is associated with fp. The access path may be keyed sequence or arrival sequence. Up to size number
- of bytes are copied from the record into buf (move mode only). If the file is opened for updating, the
- Rreads() function locks the record positioned to unless __NO_LOCK is specified.

If the current position in the file that is associated with fp has no record associated with it, the Rreads() function will fail.

The _Rreads() function is not valid when the file is open for record blocking.

The following are valid parameters for the Rreads() function.

- buf Points to the buffer where the data that is read is to be stored. If locate mode is used, this parameter must be set to NULL.
- size Specifies the number of bytes that are to be read and stored in buf. If locate mode is used, this parameter is ignored.
- Specifies the processing options for the file. Possible values are: opts

DFT

If the file is opened for updating, then the record being read or positioned to is locked. The previously locked record will no longer be locked.

NO LOCK

Do not lock the record being positioned to.

The Rreads() function is valid for database and DDM files.

Return Value

The _Rreads() function returns a pointer to the _RIOFB_T structure that is associated with fp. If the _Rreads() operation is successful the num_bytes field is set to the number of bytes transferred from the system buffer to the user's buffer (move mode) or the record length of the file (locate mode). The key and rrn fields are also updated. If it is unsuccessful, the num_bytes field is set to a value less than size, and errno is changed.

The value of errno may be set to:

Value Meaning

ENOTREAD

The file is not open for read operations.

ETRUNC

Truncation occurred on an I/O operation.

EIOERROR

A non-recoverable I/O error occurred.

EIORECERR

A recoverable I/O error occurred.

See Table 12 on page 507 and Table 14 on page 510 for errno settings.

```
Example that uses _Rreads()
```

```
#include <stdlib.h>
#include <recio.h>
int main(void)
    RFILE
                *fp;
    XXOPFB T *opfb;
    /* Open the file for processing in arrival sequence.
    if (( fp = Ropen ( "MYLIB/T1677RD1", "rr+, arrseq=Y" )) == NULL )
        printf ( "Open failed\n" );
        exit (1);
    /* Get the library and file names of the file opened.
                                                                        */
    opfb = _Ropnfbk ( fp );
printf ( "Library: %10.10s\nFile:
                                        %10.10s\n",
              opfb->library name,
              opfb->file name);
    /* Get the last record.
                                                                        */
    Rreadl (fp, NULL, 20, DFT);
    printf ("Last record: \sqrt[8]{10}.10s\n", *(fp->in buf));
    /* Get the same record without locking it.
                                                                        */
    Rreads (fp, NULL, 20, NO LOCK);
    printf ( "Same record: \sqrt[8]{10}.10s\n", *(fp->in buf) );
    Rclose (fp);
```

Related Information

- "_Rreadd() Read a Record by Relative Record Number" on page 294
- "_Rreadf() Read the First Record" on page 296
- "_Rreadindv() Read from an Invited Device" on page 298
- "_Rreadk() Read a Record by Key" on page 301
- "_Rreadl() Read the Last Record" on page 304
- "_Rreadn() Read the Next Record" on page 305
- "_Rreadnc() Read the Next Changed Record in a Subfile" on page 307
- "_Rreadp() Read the Previous Record" on page 309

_Rrelease() — Release a Program Device

Format

```
#include <recio.h>
int _Rrelease(_RFILE *fp, char *dev);
```

Language Level: ILE C Extension

Threadsafe: No.

Job CCSID Interface: All character data sent to this function is expected to be in the CCSID of the job. All character data returned by this function is in the CCSID of the job. See "Understanding CCSIDs and Locales" on page 524 for more information.

Description

The _Rrelease() function releases the program device that is specified by dev from the file that is associated with fp. The device name must be specified in uppercase.

The *dev* parameter is a null-ended C string.

The _Rrelease() function is valid for display and ICF files.

Return Value

The Rrelease() function returns 1 if it is successful or zero if it is unsuccessful. The value of errno may be set to EIOERROR (a non-recoverable I/O error occurred) or EIORECERR (a recoverable I/O error occurred). See Table 12 on page 507 and Table 14 on page 510 for errno settings.

Example that uses Rrelease()

```
#include <stdio.h>
#include <recio.h>
#include <string.h>
#include <stdlib.h>
typedef struct {
    char name[20];
    char address[25];
} format1;
typedef struct {
    char name[8];
    char password[10];
} format2;
typedef union {
    format1 fmt1;
    format2 fmt2;
} formats;
int main(void)
    RFILE *fp; /* File pointer
    RIOFB T *rfb; /*Pointer to the file's feedback structure
    _XXIOFB_T *iofb; /* Pointer to the file's feedback area
    formats buf, in buf, out buf; /* Buffers to hold data
 /* Open the device file.
    if (( fp = _Ropen ( "MYLIB/T1677RD2", "ar+" )) == NULL )
        printf ( "Could not open file\n" );
        exit (1);
    Racquire ( fp,"DEVICE1" );
                                  /* Acquire another device. Replace */
                                  /* with actual device name.
    Rformat ( fp, "FORMAT1" );
                                  /* Set the record format for the
                                  /* display file.
    rfb = _{Rwrite} ( fp, "", 0 );
                                  /* Set up the display.
    _Rpgmdev ( fp,"DEVICE2" ); /* Change the default program device.
                                /* Replace with actual device name.
    Rformat ( fp,"FORMAT2" );
                                /* Set the record format for the
                                                                      */
                                 /* display file.
    rfb = _Rwrite ( fp, "", 0 ); /* Set up the display.
                                                                      */
    rfb = Rwriterd (fp, &buf, sizeof(buf));
    rfb = _Rwrread ( fp, &in_buf, sizeof(in_buf), &out_buf,
                     sizeof(out buf ));
    Rreadindv ( fp, &buf, sizeof(buf), DFT );
```

• "_Racquire() — Acquire a Program Device" on page 256

_RrIsick() — Release a Record Lock

Format

```
#include <recio.h>
int Rrlslck( RFILE *fp);
```

Language Level: ILE C Extension

Threadsafe: Yes.

Description

The _Rrlslck() function releases the lock on the currently locked record for the file specified by *fp*. The file must be open for update, and a record must be locked. If the _NO_POSITION option was specified on the _Rlocate() operation that locked the record, the record released may not be the record currently positioned to.

The Rrlslck() function is valid for database and DDM files.

Return Value

The Rrlslck() function returns 1 if the operation is successful, or zero if the operation is unsuccessful.

The value of errno may be set to:

Value Meaning

ENOTUPD

The file is not open for update operations.

EIOERROR

A non-recoverable I/O error occurred.

EIORECERR

A recoverable I/O error occurred.

See Table 12 on page 507 and Table 14 on page 510 for errno settings.

Example that uses Rrlslck()

```
#include <stdio.h>
#include <stdlib.h>
#include <recio.h>
int main(void)
    char
                buf[21];
    RFILE
                *fp;
    XXOPFB T
                *opfb;
                result;
    /* Open the file for processing in arrival sequence.
                                                                      */
    if (( fp = Ropen ( "MYLIB/T1677RD1", "rr+, arrseq=Y" )) == NULL )
        printf ( "Open failed\n" );
        exit (1);
    };
    /* Get the library and file names of the file opened.
                                                                      */
    opfb = _Ropnfbk ( fp );
    printf ( "Library: %10.10s\nFile:
                                         %10.10s\n",
              opfb->library_name,
              opfb->file name);
                                                                      */
    /* Get the last record.
    _Rreadl ( fp, NULL, 20, _
                             DFT );
    printf ("Last record: \sqrt[8]{10}.10s\n", *(fp->in_buf));
    /* Rrlslck example.
                                                                      */
    result = Rrlslck (fp);
    if (result == 0)
       printf("_Rrlslck failed.\n");
    _Rclose (fp);
```

Related Information

• "_Rdelete() — Delete a Record" on page 260

_Rrollbck() — Roll Back Commitment Control Changes

Format

}

```
#include <recio.h>
int Rrollbck(void);
```

Language Level: ILE C Extension

Threadsafe: No.

Description

The _Rrollbck() function reestablishes the last commitment boundary as the current commitment boundary. All changes that are made to the files under commitment control in the job, are reversed. All locked records are released. Any file that is open under commitment control in the job will be affected. You must specify the keyword parameter commit=y when the file is opened to be under commitment control. A commitment control environment must have been set up prior to this.

The Rrollbck() function is valid for database and DDM files.

Return Value

The _Rrollbck() function returns 1 if the operation is successful or zero if the operation is unsuccessful. The value of errno may be set to EIOERROR (a non-recoverable I/O error occurred) or EIORECERR (a recoverable I/O error occurred). See Table 12 on page 507 and Table 14 on page 510 for errno settings.

```
Example that uses Rrollbck()
#include <stdio.h>
#include <recio.h>
#include <stdlib.h>
#include <string.h>
int main(void)
  char
             buf[40];
             rc = 1;
  int
  RFILE
             *purf;
  RFILE
             *dailyf;
  /* Open purchase display file and daily transaction file
  if ( ( purf = _Ropen ( "MYLIB/T1677RD3", "ar+,indicators=y" )) == NULL )
      printf ( "Display file did not open.\n" );
      exit (1);
  if ( ( dailyf = Ropen ( "MYLIB/T1677RDA", "wr,commit=y") ) == NULL )
      printf ( "Daily transaction file did not open.\n" );
      exit (2);
  /* Select purchase record format */
  _Rformat ( purf, "PURCHASE" );
  /* Invite user to enter a purchase transaction.
  /* The Rwrite function writes the purchase display.
 _Rwrite ( purf, "", 0 );
_Rreadn ( purf, buf, sizeof(buf), __DFT );
  /* Update daily transaction file
  rc = (( _Rwrite ( dailyf, buf, sizeof(buf) ))->num_bytes );
  /* If the databases were updated, then commit the transaction.
  /* Otherwise, rollback the transaction and indicate to the
  /* user that an error has occurred and end the application.
  if ( rc )
   {
        _Rcommit ( "Transaction complete" );
 else
    {
        Rrollbck ( );
        Rformat ( purf, "ERROR" );
  _Rclose ( purf );
  _Rclose ( dailyf );
```

Related Information

- "_Rcommit() Commit Current Record" on page 258
- Recovering your system manual

_Rupdate() — Update a Record

Format

```
#include <recio.h>
    _RIOFB_T *_Rupdate(_RFILE *fp, void *buf, size_t size);
```

Language Level: ILE C Extension

Threadsafe: Yes. However, if the file pointer is passed among threads, the I/O feedback area is shared among those threads.

Description

The _Rupdate() function updates the record that is currently locked for update in the file that is specified by *fp*. The file must be open for update. A record is locked for update by reading or locating to it unless __NO_LOCK is specified on the read or locate operation. If the __NO_POSITION option is specified on a locate operation the record updated may not be the record currently positioned to. After the update operation, the updated record is no longer locked.

The number of bytes that are copied from *buf* to the record is the minimum of *size* and the record length of the file (move mode only). If *size* is greater than the record length, the data is truncated, and errno is set to ETRUNC. One complete record is always written to the file. If the *size* is less than the record length of the file, the remaining data in the record will be the original data that was read into the system buffer by the read that locked the record. If a locate operation locked the record, the remaining data will be what was in the system input buffer prior to the locate.

The _Rupdate() function can be used to update deleted records and key fields. A deleted record that is updated will no longer be marked as a deleted record. In both of these cases any keyed access paths defined for *fp* will be changed.

Note: If locate mode is being used, _Rupdate() works on the data in the file's input buffer.

The Rupdate() function is valid for database, display (subfiles) and DDM files.

Return Value

The _Rupdate() function returns a pointer to the _RIOFB_T structure associated with fp. If the _Rupdate() function is successful, the num_bytes field is set to the number of bytes transferred from the system buffer to the user's buffer (move mode) or the record length of the file (locate mode). If fp is a display file, the sysparm field is updated. If the _Rupdate() function is unsuccessful, the num_bytes field is set to a value less than the size specified (move mode) or zero (locate mode). The errno value will also be changed.

The value of errno may be set to:

Value Meaning

ENOTUPD

The file is not open for update operations.

EIOERROR

A non-recoverable I/O error occurred.

EIORECERR

A recoverable I/O error occurred.

See Table 12 on page 507 and Table 14 on page 510 for errno settings.

Example that uses Rupdate()

```
#include <stdio.h>
#include <stdlib.h>
#include <recio.h>
int main(void)
    RFILE *in;
            new purchase[21] = "PEAR
                                           1002022244";
    char
    /* Open the file for processing in keyed sequence.
                                                                    */
    if ( (in = Ropen("MYLIB/T1677RD4", "rr+, arrseq=N")) == NULL )
        printf("Open failed\n");
        exit(1);
    };
    /* Update the first record in the keyed sequence.
                                                                    */
    Rlocate(in, NULL, 0, FIRST);
    _Rupdate(in, new_purchase, 20);
    /* Force the end of data.
                                                                    */
    Rfeod(in);
    _Rclose(in);
```

Related Information

- "_Rreadd() Read a Record by Relative Record Number" on page 294
- "_Rreadf() Read the First Record" on page 296
- "_Rreadindv() Read from an Invited Device" on page 298
- "_Rreadk() Read a Record by Key" on page 301
- "_Rreadl() Read the Last Record" on page 304
- "_Rreadn() Read the Next Record" on page 305
- "_Rreadnc() Read the Next Changed Record in a Subfile" on page 307
- "_Rreadp() Read the Previous Record" on page 309
- "_Rreads() Read the Same Record" on page 311

_Rupfb() — Provide Information on Last I/O Operation

Format

```
#include <recio.h>
_RIOFB_T *_Rupfb(_RFILE *fp);
```

Language Level: ILE C Extension

Threadsafe: Yes. However, if the file pointer is passed among threads, the I/O feedback area is shared among those threads.

Description

The _Rupfb() function updates the feedback structure associated with the file specified by *fp* with information about the last I/O operation. The _RIOFB_T structure will be updated even if riofb=N was

specified when the file was opened. The num_bytes field of the _RIOFB_T structure will not be updated. See "<recio.h>" on page 9 for a description of the _RIOFB_T structure.

The Rupfb() function is valid for all types of files.

Return Value

The _Rupfb() function returns a pointer to the _RIOFB_T structure specified by *fp*. See Table 12 on page 507 and Table 14 on page 510 for errno settings.

Example that uses _Rupfb()

```
#include <stdio.h>
#include <recio.h>
#include <stdlib.h>
int main(void)
    RFILE *fp;
    RIOFB T *fb;
   /* Create a physical file
                                                                */
   system("CRTPF FILE(QTEMP/MY FILE) RCDLEN(80)");
   /* Open the file for write
   if ( (fp = _Ropen("QTEMP/MY_FILE", "wr")) == NULL )
       printf("open for write fails\n");
       exit(1);
   /* Write some records into the file
                                                                */
    _Rwrite(fp, "This is record 1", 16);
    Rwrite(fp, "This is record 2", 16);
    Rwrite(fp, "This is record 3", 16);
    Rwrite(fp, "This is record 4", 16);
   7* Close the file
                                                                */
    Rclose(fp);
   /* Open the file for read
                                                                */
   if ( (fp = _Ropen("QTEMP/MY_FILE", "rr, blkrcd = y")) == NULL )
       printf("open for read fails\n");
       exit(2);
   /* Read some records
                                                                */
   _Rreadn(fp, NULL, 80, _
    _Rreadn(fp, NULL, 80, __DFT);
   /* Call Rupfb and print feed back information
   fb = Rupfb(fp);
   print\overline{f}("record number ----- %d\n",
          fb->rrn);
   printf("number of bytes read ----- %d\n",
          fb->num bytes);
   printf("number of records remaining in block --- %hd\n",
          fb->blk count);
   if ( fb->blk_filled_by == __READ_NEXT )
   {
       printf("block filled by ----- READ NEXT\n");
   }
   else
       printf("block filled by ----- READ PREV\n");
```

```
}
/* Close the file
_Rclose(fp);
}
```

• "_Ropnfbk() — Obtain Open Feedback Information" on page 292

_Rwrite() — Write the Next Record

Format

```
#include <recio.h>
_RIOFB_T * _Rwrite(_RFILE *fp, void *buf, size_t size);
```

Language Level: ILE C Extension

Threadsafe: Yes. However, if the file pointer is passed among threads, the I/O feedback area is shared among those threads.

Description

The _Rwrite() function has two modes: move and locate. When *buf* points to a user buffer, _Rwrite() is in move mode. When *buf* is NULL, the function is in locate mode.

The _Rwrite() function appends a record to the file specified by *fp*. The number of bytes copied from *buf* to the record is the minimum of *size* and the record length of the file (move mode only). If size is greater than the record length, the data is truncated and errno is set to ETRUNC. One complete record is always written if the operation is successful.

If you are using _Ropen() and then _Rwrite() to output records to a source physical file, the sequence numbers must be manually appended.

The Rwrite() function has no effect on the position of the file for a subsequent read operation.

Records might be lost although the _Rwrite() function indicates success when the following items are true:

- · Record blocking is taking place.
- The file associated with *fp* is approaching the limit of the number of records it can contain and the file cannot be extended.
- Multiple writers are writing to the same file.

Because the output is buffered, the _Rwrite routine returns success that indicates the record is successfully copied to the buffer. However, when the buffer is flushed, the routine might fail because the file has been filled to capacity by another writer. In this case, the _Rwrite() function indicates that an error occurred only on the call to the Rwrite() function that sends the data to the file.

The _Rwrite() function is valid for all types of files.

Return Value

The _Rwrite() function returns a pointer to the _RIOFB_T structure that is associated with *fp*. If the _Rwrite() operation is successful the num_bytes field is set to the number of bytes written for both move mode and locate mode. The function transfers the bytes from the user's buffer to the system buffer. If record blocking is taking place, the function only updates the *rrn* and *key* fields when it sends the block

to the database. If fp is a display, ICF or printer file, the function updates the sysparm field. If it is unsuccessful, the num_bytes field is set to a value less than size specified (move mode) or zero (locate mode) and errno is changed.

The value of errno may be set to:

Value Meaning

ENOTWRITE

The file is not open for write operations.

ETRUNC

Truncation occurred on an I/O operation.

EIOERROR

A non-recoverable I/O error occurred.

EIORECERR

A recoverable I/O error occurred.

See Table 12 on page 507 and Table 14 on page 510 for errno settings.

Example that uses Rwrite()

```
#include <stdio.h>
#include <recio.h>
#include <string.h>
#include <stdlib.h>
typedef struct {
    char name[20];
    char address[25];
} format1;
typedef struct {
    char name[8];
    char password[10];
} format2;
typedef union {
    format1 fmt1;
    format2 fmt2;
} formats;
int main(void)
    RFILE *fp; /* File pointer
    _RIOFB T *rfb; /*Pointer to the file's feedback structure
    _XXIOFB_T *iofb; /* Pointer to the file's feedback area
    formats buf, in_buf, out_buf; /* Buffers to hold data
 /* Open the device file.
    if (( fp = Ropen ( "MYLIB/T1677RD2", "ar+" )) == NULL )
        printf ( "Could not open file\n" );
        exit (1);
    Racquire ( fp,"DEVICE1" );
                                    /* Acquire another device. Replace */
                                    /* with actual device name.
    _Rformat ( fp, "FORMAT1" );
                                    /* Set the record format for the
                                    /* display file.
    rfb = Rwrite (fp, "", 0);
                                   /* Set up the display.
    Rpgmdev (fp, "DEVICE2"); /* Change the default program device.
                                 /* Replace with actual device name.
    Rformat ( fp,"FORMAT2" );
                                 /* Set the record format for the
                                                                        */
                                  /* display file.
                                                                        */
    rfb = _Rwrite ( fp, "", 0 ); /* Set up the display.
rfb = _Rwriterd ( fp, &buf, sizeof(buf) );
                                                                        */
    rfb = Rwrread (fp, &in buf, sizeof(in buf), &out buf,
                     sizeof(out_buf ));
```

- "_Rwrited() Write a Record Directly"
- "_Rwriterd() Write and Read a Record" on page 326
- "_Rwrread() Write and Read a Record (separate buffers)" on page 327

_Rwrited() — Write a Record Directly

Format

```
#include <recio.h>
_RIOFB_T *_Rwrited(_RFILE *fp, void *buf, size_t size, unsigned long rrn);
```

Language Level: ILE C Extension

Threadsafe: Yes. However, if the file pointer is passed among threads, the I/O feedback area is shared among those threads.

Description

The _Rwrited() function writes a record to the file associated with *fp* at the position specified by *rrn*. The _Rwrited() function will only write over deleted records. The number of bytes copied from *buf* to the record is the minimum of *size* and the record length of the file (move mode only). If size is greater than the record length, the data is truncated, and errno is set to ETRUNC. One complete record is always written if the operation is successful.

The _Rwrited() function has no effect on the position of the file for a read operation.

The Rwrited() function is valid for database, DDM and subfiles.

Return Value

The _Rwrited() function returns a pointer to the _RIOFB_T structure associated with fp. If the _Rwrited() operation is successful the num_bytes field is set to the number of bytes transferred from the user's buffer to the system buffer (move mode) or the record length of the file (locate mode). The rrn field is updated. If fp is a display file, the sysparm field is updated. If it is unsuccessful, the num_bytes field is set to a value less than size specified (move mode) or zero (locate mode) and errno is changed.

The value of errno may be set to:

Value Meaning

ENOTWRITE

The file is not open for write operations.

ETRUNC

Truncation occurred on an I/O operation.

EIOERROR

A non-recoverable I/O error occurred.

EIORECERR

A recoverable I/O error occurred.

See Table 12 on page 507 and Table 14 on page 510 for errno settings.

Example that uses _Rwrited()

```
#include <stdio.h>
#include <stdlib.h>
#include <recio.h>
#define LEN
                       10
#define NUM RECS
                       20
#define SUBFILENAME
                       "MYLIB/T1677RD6"
                       "MYLIB/T1677RDB"
#define PFILENAME
typedef struct {
    char name[LEN];
    char phone[LEN];
} pf t;
#define RECLEN sizeof(pf t)
void init_subfile(_RFILE *, _RFILE *);
int main(\overline{void})
     RFILE
                       *pf;
     RFILE
                       *subf;
 /* Open the subfile and the physical file.
    if ((pf = Ropen(PFILENAME, "rr")) == NULL) {
    printf("can't open file %s\n", PFILENAME);
         exit(1);
    if ((subf = Ropen(SUBFILENAME, "ar+")) == NULL) {
        printf("can't open file %s\n", SUBFILENAME);
         exit(2);
 /* Initialize the subfile with records
  * from the physical file.
                                                        */
    init subfile(pf, subf);
 /* Write the subfile to the display by writing
  * a record to the subfile control format.
     _Rformat(subf, "SFLCTL");
_Rwrite(subf, "", 0);
_Rreadnc(subf, "", 0);
 /* \overline{Close} the physical file and the subfile.
                                                        */
    _Rclose(pf);
    _Rclose(subf);
void init subfile( RFILE *pf, RFILE *subf)
         RIOFB_T
                        *fb;
        int
                        i;
         pf t
                        record;
 /* Select the subfile record format.
                                                        */
         _Rformat(subf, "SFL");
         for (i = 1; i <= NUM_RECS; i++)
             fb = Rreadn(pf, &record, RECLEN, __DFT);
             if (fb->num bytes != RECLEN) {
             printf("%d\n", fb->num_bytes);
printf("%d\n", RECLEN);
                 printf("error occurred during read\n");
                 exit(3);
             fb = _Rwrited(subf, &record, RECLEN, i);
             if (fb->num bytes != RECLEN) {
                 printf("error occurred during write\n");
                 exit(4);
             }
         }
    }
```

- "_Rwrite() Write the Next Record" on page 321
- "_Rwriterd() Write and Read a Record" on page 326
- "_Rwrread() Write and Read a Record (separate buffers)" on page 327

_Rwriterd() — Write and Read a Record

Format

#include <recio.h>
_RIOFB_T *_Rwriterd(_RFILE *fp, void *buf, size_t size);

Language Level: ILE C Extension

Threadsafe: No.

Description

The _Rwriterd() function performs a write and then a read operation on the file that is specified by fp. The minimum of size and the length of the current record format determines the amount of data to be copied between the system buffer and buf for both the write and read parts of the operation. If size is greater than the record length of the current format, errno is set to ETRUNC on the write part of the operation. If size is less than the length of the current record format, errno is set to ETRUNC on the read part of the operation.

The _Rwriterd() function is valid for display and ICF files.

Return Value

The _Rwriterd() function returns a pointer to the _RIOFB_T structure that is associated with *fp*. If the _Rwriterd() operation is successful, the num_bytes field is set to the number of bytes transferred from the system buffer to *buf* on the read part of the operation (move mode) or the record length of the file (locate mode).

The value of errno may be set to:

Value Meaning

ENOTUPD

The file is not open for update operations.

ETRUNC

Truncation occurred on an I/O operation.

EIOERROR

A non-recoverable I/O error occurred.

EIORECERR

A recoverable I/O error occurred.

See Table 12 on page 507 and Table 14 on page 510 for errno settings.

Example that uses _Rwriterd()

```
#include <stdio.h>
#include <recio.h>
#include <string.h>
#include <stdlib.h>
typedef struct {
    char name[20];
    char address[25];
} format1;
typedef struct {
    char name[8];
    char password[10];
} format2;
typedef union {
    format1 fmt1;
    format2 fmt2;
} formats;
int main(void)
    RFILE *fp; /* File pointer
    RIOFB T *rfb; /*Pointer to the file's feedback structure
    formats buf, in buf, out buf; /* Buffers to hold data
    /* Open the device file.
                                                                      */
    if (( fp = Ropen ( "MYLIB/T1677RD2", "ar+" )) == NULL )
        printf ( "Could not open file\n" );
       exit ( 1 );
    Rpgmdev (fp, "DEVICE2");/* Change the default program device.
                              /* Replace with actual device name.
    _Rformat ( fp, "FORMAT2" );
                               /* Set the record format for the
                                                                      */
                                /* display file.
    rfb = Rwrite (fp, "", 0); /* Set up the display.
                                                                      */
    rfb = Rwriterd (fp, &buf, sizeof(buf));
    rfb = Rwrread (fp, &in buf, sizeof(in buf), &out buf,
                    sizeof(out buf ));
    /* Continue processing.
                                                                      */
    _Rclose ( fp );
```

- "_Rwrite() Write the Next Record" on page 321
- "_Rwrited() Write a Record Directly" on page 323
- "_Rwrread() Write and Read a Record (separate buffers)"

_Rwrread() — Write and Read a Record (separate buffers)

Format

Language Level: ILE C Extension

Threadsafe: No.

Description

The _Rwrread() function performs a write and then a read operation on the file that is specified by fp. Separate buffers may be specified for the input and output data. The minimum of size and the length of the current record format determines the amount of data to be copied between the system buffer and the buffers for both the write and read parts of the operation. If <code>out_buf_size</code> is greater than the record length of the current format, errno is set to ETRUNC on the write part of the operation. If <code>in_buf_size</code> is less than the length of the current record format, errno is set to ETRUNC on the read part of the operation.

The _Rwrread() function is valid for display and ICF files.

Return Value

The _Rwrread() function returns a pointer to the _RIOFB_T structure that is associated with *fp*. If the _Rwrread() operation is successful, the num_bytes field is set to the number of bytes transferred from the system buffer to *in_buf* in the read part of the operation (move mode) or the record length of the file (locate mode).

The value of errno may be set to:

Value Meaning

ENOTUPD

The file is not open for update operations.

ETRUNC

Truncation occurred on an I/O operation.

EIOERROR

A non-recoverable I/O error occurred.

EIORECERR

A recoverable I/O error occurred.

See Table 12 on page 507 and Table 14 on page 510 for errno settings.

Example that uses _Rwrread()

```
#include <stdio.h>
#include <recio.h>
#include <string.h>
#include <stdlib.h>
typedef struct {
    char name[20];
    char address[25];
} format1;
typedef struct {
    char name [8];
    char password[10];
} format2;
typedef union {
    format1 fmt1;
    format2 fmt2;
} formats;
int main(void)
    RFILE *fp; /* File pointer
    RIOFB T *rfb; /*Pointer to the file's feedback structure
   formats buf, in buf, out buf; /* Buffers to hold data
    /* Open the device file.
                                                                      */
    if (( fp = Ropen ( "MYLIB/T1677RD2", "ar+" )) == NULL )
        printf ( "Could not open file\n" );
       exit (1);
    Rpgmdev (fp, "DEVICE2");/* Change the default program device.
                              /* Replace with actual device name.
    _Rformat ( fp, "FORMAT2" ); /* Set the record format for the
                                                                      */
                                /* display file.
    rfb = _Rwrite ( fp, "", 0 ); /* Set up the display.
                                                                      */
    rfb = Rwriterd (fp, &buf, sizeof(buf));
    rfb = Rwrread (fp, &in buf, sizeof(in buf), &out buf,
                    sizeof(out buf ));
    /* Continue processing.
                                                                      */
    Rclose (fp);
```

- "_Rwrite() Write the Next Record" on page 321
- "_Rwrited() Write a Record Directly" on page 323
- "_Rwriterd() Write and Read a Record" on page 326

scanf() — Read Data

Format

```
#include <stdio.h>
int scanf(const char *format-string, argument-list);
```

Language Level: ANSI

Threadsafe: Yes.

Locale Sensitive: The behavior of this function might be affected by the LC_CTYPE and LC_NUMERIC categories of the current locale. The behavior might also be affected by the LC_UNI_CTYPE category of the current locale if LOCALETYPE(*LOCALEUCS2) or LOCALETYPE(*LOCALEUTF) is specified on the compilation command. For more information, see "Understanding CCSIDs and Locales" on page 524.

Description

The scanf() function reads data from the standard input stream stdin into the locations given by each entry in argument-list. Each argument must be a pointer to a variable with a type that corresponds to a type specifier in format-string. The format-string controls the interpretation of the input fields, and is a multibyte character string that begins and ends in its initial shift state.

The format-string can contain one or more of the following:

- · White-space characters, as specified by the isspace() function (such as blanks and new-line characters). A white-space character causes the scanf() function to read, but not to store, all consecutive white-space characters in the input up to the next character that is not white space. One white-space character in *format-string* matches any combination of white-space characters in the input.
- Characters that are not white space, except for the percent sign character (%). A non-whitespace character causes the scanf() function to read, but not to store, a matching non-whitespace character. If the next character in stdin does not match, the scanf() function ends.
- Format specifications, introduced by the percent sign (%). A format specification causes the scanf() function to read and convert characters in the input into values of a specified type. The value is assigned to an argument in the argument list.

The scanf() function reads format-string from left to right. Characters outside of format specifications are expected to match the sequence of characters in stdin; the matched characters in stdin are scanned but not stored. If a character in stdin conflicts with *format-string*, scanf() ends. The conflicting character is left in stdin as if it had not been read.

When the first format specification is found, the value of the first input field is converted according to the format specification and stored in the location specified by the first entry in argument-list. The second format specification converts the second input field and stores it in the second entry in argument-list, and so on through the end of format-string.

An input field is defined as all characters up to the first white-space character (space, tab, or new line), up to the first character that cannot be converted according to the format specification, or until the field width is reached, whichever comes first. If there are too many arguments for the format specifications, the extra arguments are ignored. The results are undefined if there are not enough arguments for the format specifications.

A format specification has the following form:



Each field of the format specification is a single character or a number signifying a particular format option. The type character, which appears after the last optional format field, determines whether the input field is interpreted as a character, a string, or a number. The simplest format specification contains only the percent sign and a *type* character (for example, %s).

Each field of the format specification is discussed in detail below. If a percent sign (%) is followed by a character that has no meaning as a format control character, that character and following characters up to the next percent sign are treated as an ordinary sequence of characters; that is, a sequence of characters that must match the input. For example, to specify a percent-sign character, use %%.

The following restrictions apply to pointer printing and scanning:

- If a pointer is printed out and scanned back from the same activation group, the scanned back pointer will be compared equal to the pointer that is printed out.
- If a scanf() family function scans a pointer that was printed out by a different activation group, the scanf() family function will set the pointer to NULL.

See the *IBM Rational Development Studio for i: ILE C/C++ Programmer's Guide* for more information about using i5/OS pointers.

An asterisk (*) following the percent sign suppresses assignment of the next input field, which is interpreted as a field of the specified *type*. The field is scanned but not stored.

The *width* is a positive decimal integer controlling the maximum number of characters to be read from stdin. No more than *width* characters are converted and stored at the corresponding *argument*. Fewer than *width* characters are read if a white-space character (space, tab, or new line), or a character that cannot be converted according to the given format occurs before *width* is reached.

The optional size modifiers h, l, ll, L, H, D, and DD indicate the size of the receiving object. The conversion characters d, i, and n must be preceded by h if the corresponding argument is a pointer to a short int rather than a pointer to an int, by l if it is a pointer to a long int, or by ll if it is a pointer to a long long int. Similarly, the conversion characters o, u, x, and X must be preceded by h if the corresponding argument is a pointer to an unsigned short int rather than a pointer to an unsigned int, by l if it is a pointer to an unsigned long int, or by ll if it is a pointer to an unsigned long long int. The conversion characters e, E, f, F, g, and G must be preceded by l if the corresponding argument is a pointer to a double rather than a pointer to a float, by L if it is a pointer to a long double, by H if it is a pointer to a _Decimal32, by D if it is a pointer to a _Decimal64, or by DD if it is a pointer to a _Decimal128. Finally, the conversion characters c, s, and [must be preceded by l if the corresponding argument is a pointer to a wchar_t rather than a pointer to a single-byte character type. If an h, l, L, ll, H, D, or DD appears with any other conversion character, the behavior is undefined.

The *type* characters and their meanings are in the following table:

Character	Type of Input Expected	Type of Argument
d	Signed decimal integer	Pointer to int.
О	Unsigned octal integer	Pointer to unsigned int.
x, X	Unsigned hexadecimal integer	Pointer to unsigned int.
i	Decimal, hexadecimal, or octal integer	Pointer to int.
u	Unsigned decimal integer	Pointer to unsigned int.
e, E, f, F, g, G	Floating-point value consisting of an optional sign (+ or -); a series of one or more decimal digits possibly containing a decimal point; and an optional exponent (e or E) followed by a possibly signed integer value.	Pointer to floating point.

Character	Type of Input Expected	Type of Argument
D(n,p)	Packed decimal value consisting of an optional sign (+ or -); then a non-empty sequence of digits, optionally a series of one or more decimal digits possibly containing a decimal point, but not a decimal suffix. The subject sequence is defined as the longest initial subsequence of the input string, starting with the first non-whitespace character, in the expected form. It contains no characters if the input string is empty or consists entirely of white space, or if the first non-whitespace character is anything other than a sign, a digit, or a decimal point character.	Pointer to decimal(n,p). Since the internal representation of the binary coded decimal object is the same as the internal representation of the packed decimal data type, you can use the type character D(n,p).
С	Character; white-space characters that are ordinarily skipped are read when c is specified	Pointer to char large enough for input field.
S	String	Pointer to character array large enough for input field plus a ending null character (\0), which is automatically appended.
n	No input read from stream or buffer	Pointer to int, into which is stored the number of characters successfully read from the <i>stream</i> or buffer up to that point in the call to scanf().
p	Pointer to void converted to series of characters	Pointer to void.
lc	Multibyte character constant	Pointer to wchar_t.
ls	Multibyte string constant	Pointer to wchar_t string.

To read strings not delimited by space characters, substitute a set of characters in brackets ([]) for the s (string) type character. The corresponding input field is read up to the first character that does not appear in the bracketed character set. If the first character in the set is a caret (^), the effect is reversed: the input field is read up to the first character that does appear in the rest of the character set.

To store a string without storing an ending null character (\setminus 0), use the specification %ac, where a is a decimal integer. In this instance, the c type character means that the argument is a pointer to a character array. The next a characters are read from the input stream into the specified location, and no null character is added.


The input for a %*x* format specifier is interpreted as a hexadecimal number.

The scanf() function scans each input field character by character. It might stop reading a particular input field either before it reaches a space character, when the specified width is reached, or when the next character cannot be converted as specified. When a conflict occurs between the specification and the input character, the next input field begins at the first unread character. The conflicting character, if there was one, is considered unread and is the first character of the next input field or the first character in subsequent read operations on stdin.

For %lc and %ls, specifies the data that is read is a multibyte string and is converted to wide characters as if by calls to mbtowc.

For the %e, %E, %f, %F, %g, and %G format specifiers, a character sequence of INFINITY or NAN (ignoring case) is allowed and yields a value of INFINITY or Quiet Not-A-Number (NaN), respectively.

Alternative format specification has the following form:



As an alternative, specific entries in the argument-list may be assigned by using the format specification outlined in the diagram above. This format specification and the previous format specification may not be mixed in the same call to scanf(). Otherwise, unpredictable results may occur.

The arg-number is a positive integer constant where 1 refers to the first entry in the argument-list. Arg-number may not be greater than the number of entries in the argument-list, or else the results are undefined. Arg-number also may not be greater than NL_ARGMAX.

Return Value

The scanf() function returns the number of fields that were successfully converted and assigned. The return value does not include fields that were read but not assigned.

The return value is EOF for an attempt to read at end-of-file if no conversion was performed. A return value of 0 means that no fields were assigned.

Error Conditions

If the type of the argument that is to be assigned into is different than the format specification, unpredictable results can occur. For example, reading a floating-point value, but assigning it into a variable of type int, is incorrect and would have unpredictable results.

If there are more arguments than format specifications, the extra arguments are ignored. The results are undefined if there are not enough arguments for the format specifications.

If the format string contains an invalid format specification, and positional format specifications are being used, errno will be set to EILSEQ.

If positional format specifications are used and there are not enough arguments, errno will be set to EINVAL.

If a conversion error occurs, errno may be set to ECONVERT.

Examples using scanf()

This example scans various types of data.

```
#include <stdio.h>
int main(void)
  int i;
  float fp;
  char c, s[81];
  printf("Enter an integer, a real number, a character "
  "and a string : \n");
if (scanf("%d %f %c %s", &i, &fp, &c, s) != 4)
     printf("Not all fields were assigned\n");
  else
     printf("integer = %d\n", i);
     printf("real number = %f\n", fp);
     printf("character = %c\n", c);
     printf("string = %s\n",s);
}
/******* If input is: 12 2.5 a yes, ***********
****** then output should be similar to: ********
Enter an integer, a real number, a character and a string :
integer = 12
real number = 2.500000
character = a
string = yes
*/
```

This example converts a hexadecimal integer to a decimal integer. The while loop ends if the input value is not a hexadecimal integer.

```
#include <stdio.h>
int main(void)
  int number;
  printf("Enter a hexadecimal number or anything else to quit:\n");
  while (scanf("%x",&number))
     printf("Hexadecimal Number = %x\n",number);
     printf("Decimal Number = %d\n", number);
}
/******* If input is: 0x231 0xf5e 0x1 q, **********
                                                                  **
****** then output should be similar to: ********
Enter a hexadecimal number or anything else to quit:
Hexadecimal Number = 231
Decimal Number = 561
Hexadecimal Number = f5e
Decimal Number = 3934
Hexadecimal Number = 1
Decimal Number
*/
```

This example reads from stdin and assigns data by using the alternative positional format string.

```
#include <stdio.h>
int main(int argc, char *argv[])
{
int i;
char s[20];
float f;

scanf("%2$s %3$f %1$d",&i, s, &f);

printf("The data read was %i\n%s\n%f\n,i,s,f);

return 0;
}

/* If the input is : test 0.2 100
    then the output will be similar to: */
    The data read was
100
    test
0.20000
```

This example reads in a multibyte character string into a wide Unicode string. The example can be compiled with either LOCALETYPE(*LOCALEUCS2) or LOCALETYPE(*LOCALEUTF).

```
#include <locale.h>
#include <stdio.h>
#include <wchar.h>

void main(void)
{
wchar_t uString[20];
setlocale(LC_UNI_ALL, "");
scanf("Enter a string %1s",uString);

printf("String read was %1s\n",uString);
}
/* if the input is : ABC
    then the output will be similiar to:
    String read was ABC
*/
```

Related Information

- "fscanf() Read Formatted Data" on page 132
- "printf() Print Formatted Characters" on page 228
- "sscanf() Read Data" on page 354
- "wscanf() Read Data Using Wide-Character Format String" on page 503
- "fwscanf() Read Data from Stream Using Wide Character" on page 146
- "swscanf() Read Wide Character Data" on page 406
- "<stdio.h>" on page 16

setbuf() — Control Buffering

Format

```
#include <stdio.h>
void setbuf(FILE *, char *buffer);
```

Language Level: ANSI

Threadsafe: Yes.

Description

If the operating system supports user-defined buffers, setbuf() controls buffering for the specified *stream*. The setbuf() function only works in ILE C when using the integrated file system. The *stream* pointer must refer to an open file before any I/O or repositioning has been done.

If the *buffer* argument is NULL, the *stream* is unbuffered. If not, the *buffer* must point to a character array of length BUFSIZ, which is the buffer size that is defined in the <stdio.h> include file. The system uses the *buffer*, which you specify, for input/output buffering instead of the default system-allocated buffer for the given *stream*. stdout, stderr, and stdin do not support user-defined buffers.

The setvbuf() function is more flexible than the setbuf() function.

Return Value

There is no return value.

Example that uses setbuf()

This example opens the file setbuf.dat for writing. It then calls the setbuf() function to establish a buffer of length BUFSIZ. When string is written to the stream, the buffer buf is used and contains the string before it is flushed to the file.

```
#include <stdio.h>
int main(void)
{
    char buf[BUFSIZ];
    char string[] = "hello world";
    FILE *stream;

    memset(buf,'\0',BUFSIZ); /* initialize buf to null characters */
    stream = fopen("setbuf.dat", "wb");
    setbuf(stream,buf); /* set up buffer */
    fwrite(string, sizeof(string), 1, stream);
    printf("%s\n",buf); /* string is found in buf now */
    fclose(stream); /* buffer is flushed out to myfile.dat */
}
```

Related Information

- "fclose() Close Stream" on page 91
- "fflush() Write Buffer to File" on page 96
- "fopen() Open Files" on page 109
- "setvbuf() Control Buffering" on page 343
- "<stdio.h>" on page 16

setjmp() — Preserve Environment

Format

#include <setjmp.h>
int setjmp(jmp_buf env);

Language Level: ANSI

Threadsafe: Yes.

Description

The setjmp() function saves a stack environment that can subsequently be restored by the longjmp() function. The setjmp() and longjmp() functions provide a way to perform a non-local goto. They are often used in signal handlers.

A call to the setjmp() function causes it to save the current stack environment in *env*. A subsequent call to the longjmp() function restores the saved environment and returns control to a point corresponding to the setjmp() call. The values of all variables (except register variables) available to the function receiving control contain the values they had when the longjmp() function was called. The values of register variables are unpredictable. Nonvolatile auto variables that are changed between calls to the setjmp() function and the longjmp() function are also unpredictable.

Return Value

The setjmp() function returns the value 0 after saving the stack environment. If the setjmp() function returns as a result of a longjmp() call, it returns the *value* argument of the longjmp() function, or 1 if the *value* argument of the longjmp() function is 0. There is no error return value.

Example that uses setjmp()

This example saves the stack environment at the statement:

```
if(setimp(mark) != 0) ...
```

When the system first performs the if statement, it saves the environment in mark and sets the condition to FALSE because the setjmp() function returns a 0 when it saves the environment. The program prints the message:

```
setjmp has been called
```

The subsequent call to function p() causes it to call the longjmp() function. Control is transferred to the point in the main() function immediately after the call to the setjmp() function using the environment saved in the *mark* variable. This time, the condition is TRUE because -1 is specified in the second parameter on the longjmp() function call as the return value to be placed on the stack. The example then performs the statements in the block, prints the message "longjmp() has been called", calls the recover() function, and leaves the program.

```
#include <stdio.h>
#include <setjmp.h>
#include <stdlib.h>
jmp buf mark;
void p(void);
void recover(void);
int main(void)
  if (setjmp(mark) != 0)
    printf("longjmp has been called\n");
    recover();
    exit(1);
  printf("setjmp has been called\n");
  printf("Calling function p()\n");
  p();
  printf("This point should never be reached\n");
}
void p(void)
  printf("Calling longjmp() from inside function p()\n");
  longjmp(mark, -1);
  printf("This point should never be reached\n");
void recover(void)
  printf("Performing function recover()\n");
setjmp has been called
Calling function p()
Calling longjmp() from inside function p()
longjmp has been called
Performing function recover()
```

- "longjmp() Restore Stack Environment" on page 192
- "<setjmp.h>" on page 13

setlocale() — Set Locale

Format

```
#include <locale.h>
char *setlocale(int category, const char *locale);
```

Language Level: ANSI

Threadsafe: No.

Locale Sensitive: For more information, see "Understanding CCSIDs and Locales" on page 524.

Description

The setlocale() function changes or queries variables that are defined in the <locale.h> include file, that indicate location. The values for *category* are listed below.

Category	Purpose		
LC_ALL	Names entire locale of program.		
LC_COLLATE	Affects behavior of the strcoll() and strxfrm() functions.		
LC_CTYPE	Affects behavior of character handling functions.		
LC_MONETARY	Affects monetary information returned by localeconv() and nl_langinfo() functions.		
LC_NUMERIC	Affects the decimal-point character for the formatted input/output and string conversion functions, and the non-monetary formatting information returned by the localeconv() and nl_langinfo() functions.		
LC_TIME	Affects behavior of the strftime() function and the time formatting information returned by the nl_langinfo() function.		
LC_TOD	Affects the behavior of the time functions.		
	The category LC_TOD has several fields in it. The TNAME field is the time zone name. The TZDIFF field is the difference between local time and Greenwich Meridian time. If the TNAME field is nonblank, then the TZDIFF field is used when determining the values that are returned by some of the time functions. This value takes precedence over the system value, QUTCOFFSET.		
LC_UNI_ALL*	This category causes setlocale() to load all of the the LC_UNI_ categories from the locale specified. This category accepts only a locale with a UCS-2 or UTF-32 CCSID.		
LC_UNI_COLLATE*	Affects behavior of the wcscoll() and wcsxfrm() functions. This category accepts only a locale with a UCS-2 or UTF-32 CCSID. Note: This category is not supported for UCS-2.		
LC_UNI_CTYPE*	Affects the behavior of the wide character handling functions. This category accepts only a locale with a UCS-2 or UTF-32 CCSID.		
LC_UNI_MESSAGES*	Affects the message formatting information returned by the _WCS_n1_langinfo() function. This category accepts only a locale with a UCS-2 or UTF-32 CCSID.		
LC_UNI_MONETARY*	Affects the monetary information returned by the wcslocaleconv() and _WCS_nl_langinfo() functions. This category accepts only a locale with a UCS-2 or UTF-32 CCSID.		
LC_UNI_NUMERIC*	Affects the decimal-point character for the wide character formatted input/output and wide character string conversion functions, and the non-monetary information returned by the wcslocaleconv() and _WCS_nl_langinfo() functions. This category accepts only a locale with a UCS-2 or UTF-32 CCSID.		
LC_UNI_TIME*	Affects the behavior of the wcsftime() function and the time formatting information returned by the _WCS_nl_langinfo() functions. This category accepts only a locale with a UCS-2 or UTF-32 CCSID.		
LC_UNI_TOD*	Affects the behavior of the wide character time functions. This category accepts only a locale with a UCS-2 or UTF-32 CCSID.		
To use categories with UNI in the name, LOCALETYPE(*LOCALEUCS2) or LOCALETYPE(*LOCALEUTF) must be specified on the compilation command. If LOCALETYPE(*LOCALEUCS2) is used, the locale specified must be a UCS-2 locale. If LOCALETYPE(*LOCALEUTF) is used, the locale specified must be a UTF-32 locale.			

Note: There are two ways of defining setlocale() and other locale-sensitive C functions on the System i platform. The original way to define setlocale() uses *CLD locale objects to set the locale and retrieve locale-sensitive data. The second way to define setlocale() uses *LOCALE objects to set the locale and retrieve locale-sensitive data. The original way is accessed by specifying LOCALETYPE(*CLD) on the compilation command. The second way is accessed by specifying LOCALETYPE(*LOCALE), LOCALETYPE(*LOCALEUCS2), or LOCALETYPE(*LOCALEUTF) on

the compilation command. For more information about the two methods of locale definition in ILE C, see the International Locale Support section in the IBM Rational Development Studio for i: ILE C/C++ Programmer's Guide.

Setlocale using *CLD locale objects

You can set the value of locale to "C", "", LC_C, LC_C_GERMANY, LC_C_FRANCE, LC_C_SPAIN, LC_C_ITALY, LC_C_USA or LC_C_UK. A locale value of "C" indicates the default C environment. A locale value of "" tells the setlocale() function to use the default locale for the implementation.

Setlocale with *LOCALE objects.

You can set the value of locale to "", "C", "POSIX", or the fully qualified Integrated File System path name of a *LOCALE object enclosed in double quotes. A locale value of "C" or "POSIX" indicates the default C *LOCALE object. A locale value of "" tells the setlocale() function to use the default locale for the process.

The default locale for the process is determined using the following table:

LC_ALL	1. Check the LC_ALL environment variable ¹ . If it is defined and not null, use the specified locale ² for all POSIX locale categories. Otherwise, go to the next step.
	2. For each POSIX locale category (LC_CTYPE, LC_COLLATE, LC_TIME, LC_NUMERIC, LC_MESSAGES, LC_MONETARY, and LC_TOD), check the environment variable with the same name ¹ . If it is defined and not null, use the locale specified ² .
	3. Check the LANG environment variable ¹ . For every locale category that was not set in the previous step, if the LANG environment variable is defined and not null, set the locale category to the specified locale ² . Otherwise, set it to the default C *LOCALE object.
LC_CTYPE LC_COLLATE LC_TIME LC_NUMERIC LC_MESSAGES LC_MONETARY LC_TOD	 Check the LC_ALL environment variable¹. If it is defined and not null, use the specified locale². Otherwise, go to the next step. Check the environment variable with the same name¹ as the specified locale category. If it is defined and not null, use the locale specified². Otherwise, go to the next step. Check the LANG environment variable¹. If it is defined and not null,
LC_10D	set the locale category to the specified locale ² . Otherwise, go to the next step.
	4. Set the locale category to the default C *LOCALE object.

LC_UNI_ALL	If your module is compiled with the LOCALETYPE(*LOCALEUCS2) option:
	1. Check the LC_UCS2_ALL environment variable ¹ . If it is defined and not null, use the specified locale for all Unicode locale categories. Otherwise, go to the next step.
	2. For each Unicode locale category check the corresponding environment variable ¹ (LC_UCS2_CTYPE, LC_UCS2_COLLATE, LC_UCS2_TIME, LC_UCS2_NUMERIC, LC_UCS2_MESSAGES, LC_UCS2_MONETARY, or LC_UCS2_TOD) ³ . If it is defined and not null, use the locale specified.
	3. Set the locale category to the default UCS-2 *LOCALE object.
	If your module is compiled with the LOCALETYPE(*LOCALEUTF) option:
	1. Check the LC_UTF_ALL environment variable ¹ . If it is defined and not null, use the specified locale for all Unicode locale categories. Otherwise, go to the next step.
	2. For each Unicode locale category check the corresponding environment variable ¹ (LC_UTF_CTYPE, LC_UTF_COLLATE, LC_UTF_TIME, LC_UTF_NUMERIC, LC_UTF_MESSAGES, LC_UTF_MONETARY, or LC_UTF_TOD) ³ . If it is defined and not null, use the locale specified.
	3. Check the LANG environment variable ¹ . For every locale category that was not set in the previous step, if the LANG environment variable is defined and not null, set the locale category to the specified locale. Otherwise, set it to the default UTF *LOCALE object.
LC_UNI_CTYPE LC_UNI_COLLATE	If your module is compiled with the LOCALETYPE(*LOCALEUCS2) option:
LC_UNI_TIME LC_UNI_NUMERIC LC_UNI_MESSAGES LC_UNI_MONETARY LC_UNI_TOD	1. Check the environment variable corresponding to the specified locale category ¹ (LC_UCS2_CTYPE, LC_UCS2_COLLATE, LC_UCS2_TIME, LC_UCS2_NUMERIC, LC_UCS2_MESSAGES, LC_UCS2_MONETARY, or LC_UCS2_TOD) ³ . If it is defined and not null, use the locale specified. Otherwise, go to the next step.
	2. Check the LC_UCS2_ALL environment variable ¹ . If it is defined and not null, use the specified locale. Otherwise, go to the next step.
	3. Set the locale category to the default UCS-2 *LOCALE object.
	If your module is compiled with the LOCALETYPE(*LOCALEUTF) option:
	1. Check the environment variable corresponding to the specified locale category¹ (LC_UTF_CTYPE, LC_UTF_COLLATE, LC_UTF_TIME, LC_UTF_NUMERIC, LC_UTF_MESSAGES, LC_UTF_MONETARY, or LC_UTF_TOD)³. If it is defined and not null, use the locale specified. Otherwise, go to the next step.
	2. Check the LC_UTF_ALL environment variable ¹ . If it is defined and not null, use the specified locale. Otherwise, go to the next step.
	3. Check the LANG environment variable ¹ . If the LANG environment variable is defined and not null, set the locale category to the specified locale. Otherwise, set it to the default UTF *LOCALE object.

Note: ¹ The environment variables with names corresponding to locale categories are created by the user. The LANG environment variable is automatically created during job initiation when you specify a locale path name for either of the following:

• the LOCALE parameter in your user profile (see the CHGUSRPRF (Change User Profile) command information in the i5/OS Information Center).

 the QLOCALE system value (see the QLOCALE system value information in the i5/OS Information Center).

The locale environment variables are expected to contain a locale path name of the form /QSYS.LIB/<locname>.LOCALE or /QSYS.LIB/<libname>.LIB/<locname>.LOCALE. If your module is compiled with the LOCALETYPE(*LOCALEUTF) option, the environment variable will be ignored if the <locname> portion of the path exceeds 8 characters. This restriction exists because a 2 character suffix must be appended to the locale name to get the name of the corresponding UTF locale.

Note: ² When LOCALETYPE(*LOCALEUTF) is specified on the compilation command, the setlocale() function appends a trailing _8 to the LC_ALL, LC_CTYPE, LC_COLLATE, LC_TIME, LC_NUMERIC, LC_MESSAGES, LC_MONETARY, LC_TOD, and LANG environment variables. If this locale is not found, the UTF default locale object is used. For example, setlocale(LC ALL, "") when LANG is set to /QSYS.LIB/EN_US.LOCALE causes setlocale() to attempt to load the locale /OSYS.LIB/EN US 8.LOCALE. If the LANG environment variable is used to set one of the Unicode locale categories (LC_UNI_ALL, LC_UNI_CTYPE, LC_UNI_COLLATE, LC_UNI_TIME, LC_UNI_NUMERIC, LC_UNI_MESSAGES, LC_UNI_MONETARY, or LC_UNI_TOD), setlocale() appends a trailing 4 to the locale name stored in the environment variable. This is an attempt to locate the corresponding UTF-32 locale. If this locale is not found, the default UTF-32 locale object is used. For example, setlocale(LC UNI TIME, "") when LANG is set to /QSYS.LIB/EN US.LOCALE causes setlocale() to attempt to load the locale /QSYS.LIB/EN US 4.LOCALE. Locale names ending in 4 and 8 follow a naming convention introduced by the CRTLOCALE CL command (see the CRTLOCALE (Create Locale) command information in the i5/OS Information Center) for locales created with CCSID(*UTF).

Note: ³ The LC_UNI_ALL, LC_UNI_COLLATE, LC_UNI_CTYPE, LC_UNI_TIME, LC_UNI_NUMERIC, LC_UNI_MESSAGES, LC_UNI_MONETARY, and LC_UNI_TOD locale category names are shared between UCS-2 and UTF. The environment variables corresponding to these categories cannot be shared, so the names of the environment variables do not exactly match the locale category names. For UCS-2 environment variable names, UNI is replaced with UCS2 (for example, LC_UNI_ALL locale category becomes LC_UCS2_ALL environment variable). For UTF environment variable names, UNI is replaced with UTF (for example, LC_UNI_ALL locale category becomes LC_UTF_ALL environment variable).

If compiled with LOCALETYPE(*LOCALEUCS2) or LOCALETYPE(*LOCALEUTF), the locale must be a pointer to a valid Unicode locale for the categories starting with LC_UNI_, and must not be a Unicode locale for the other categories.

Return Value

The setlocale() function returns a pointer to a string that represents the current locale setting. If the returned string is stored, the stored string value can be used as input to the setlocale() function to restore the locale setting at any time. However, you need to copy the string to a user-defined buffer; otherwise, the string is overwritten on subsequent calls to setlocale().

Note: Because the string to which a successful call to setlocale() points may be overwritten by subsequent calls to the setlocale() function, you should copy the string if you plan to use it later. The exact format of the locale string is different between locale types of *CLD, *LOCALE, *LOCALEUCS2, and *LOCALEUTF.

To query the locale, give a NULL as the second parameter. For example, to query all the categories of your locale, enter the following statement:

```
char *string = setlocale(LC_ALL, NULL);
```

Error Conditions

On error, the setlocale() function returns NULL, and the program's locale is not changed.

```
Example that uses *CLD locale objects
```

```
/******************************
This example sets the locale of the program to
LC\_C\_FRANCE *CLD and prints the string
that is associated with the locale. This example must be compiled with
the LOCALETYPE(*CLD) parameter on the compilation command.
#include <stdio.h>
#include <locale.h>
char *string;
int main(void)
  string = setlocale(LC ALL, LC C FRANCE);
  if (string != NULL)
    printf(" %s \n", string);
Example that uses *LOCALE objects
This example sets the locale of the program to be "POSIX" and prints
the string that is associated with the locale. This example must be
compiled with the LOCALETYPE(*LOCALE) parameter on the CRTCMOD or
CRTBNDC command.
#include <stdio.h>
#include <locale.h>
char *string;
int main(void)
  string = setlocale(LC ALL, "POSIX");
  if (string != NULL)
  printf(" %s \n", string);
```

Related Information

- "getenv() Search for Environment Variables" on page 153
- "localeconv() Retrieve Information from the Environment" on page 180
- "nl_langinfo() —Retrieve Locale Information" on page 223
- "<locale.h>" on page 8

setvbuf() — Control Buffering

Format

```
#include <stdio.h>
int setvbuf(FILE *stream, char *buf, int type, size t size);
```

Language Level: ANSI

Threadsafe: Yes.

Description

The setvbuf() function allows control over the buffering strategy and buffer size for a specified stream. The setvbuf() function only works in ILE C when using the integrated file system. The stream must refer to a file that has been opened, but not read or written to.

The array pointed to by buf designates an area that you provide that the C library may choose to use as a buffer for the stream. A buf value of NULL indicates that no such area is supplied and that the C library is to assume responsibility for managing its own buffers for the stream. If you supply a buffer, it must exist until the stream is closed.

The *type* must be one of the following:

Value Meaning

IONBF

No buffer is used.

IOFBF

Full buffering is used for input and output. Use buf as the buffer and size as the size of the buffer.

IOLBF

Line buffering is used. The buffer is deleted when a new-line character is written, when the buffer is full, or when input is requested.

If type is _IOFBF or _IOLBF, size is the size of the supplied buffer. If buf is NULL, the C library takes size as the suggested size for its own buffer. If type is _IONBF, both buf and size are ignored.

The value for *size* must be greater than 0.

Return Value

The setvbuf() function returns 0 if successful. It returns nonzero if a value that is not valid was specified in the parameter list, or if the request cannot be performed.

The setvbuf() function has no effect on stdout, stdin, or stderr.

Warning: The array that is used as the buffer must still exist when the specified *stream* is closed. For example, if the buffer is declared within the scope of a function block, the stream must be closed before the function is ended and frees the storage allocated to the buffer.

Example that uses setvbuf()

This example sets up a buffer of buf for stream1 and specifies that input to stream2 is to be unbuffered.

```
#include <stdio.h>
#define BUF_SIZE 1024

char buf[BUF_SIZE];
FILE *stream1, *stream2;

int main(void)
{
    stream1 = fopen("myfile1.dat", "r");
    stream2 = fopen("myfile2.dat", "r");

    /* stream1 uses a user-assigned buffer of BUF_SIZE bytes */
    if (setvbuf(stream1, buf, _IOFBF, sizeof(buf)) != 0)
        printf("Incorrect type or size of buffer\n");

    /* stream2 is unbuffered
    if (setvbuf(stream2, NULL, _IONBF, 0) != 0)
        printf("Incorrect type or size of buffer\n");

/* This is a program fragment and not a complete function example */
}
```

Related Information

- "fclose() Close Stream" on page 91
- "fflush() Write Buffer to File" on page 96
- "fopen() Open Files" on page 109
- "setbuf() Control Buffering" on page 335
- "<stdio.h>" on page 16

signal() — Handle Interrupt Signals

Format

```
#include <signal.h>
void ( *signal (int sig, void(*func)(int)) )(int);
```

Language Level: ANSI

Threadsafe: Yes.

Description

The signal() function allows a program to choose one of several ways to handle an interrupt signal from the operating system or from the raise() function. If compiled with the SYSIFCOPT(*ASYNCSIGNAL) option, this function uses asynchronous signals. The asynchronous version of this function behaves like sigaction() with SA_NODEFER and SA_RESETHAND options. Asynchronous signal handlers may not call abort() or exit(). The remainder of this function description will describe synchronous signals.

The *sig* argument must be one of the macros SIGABRT, SIGALL, SIGILL, SIGINT, SIGFPE, SIGIO, SIGOTHER, SIGSEGV, SIGTERM, SIGUSR1, or SIGUSR2, defined in the signal.h include file. SIGALL, SIGIO, and SIGOTHER are only supported by the ILE C/C++ runtime library. The *func* argument must be one of the macros SIG_DFL or SIG_IGN, defined in the <signal.h> include file, or a function address.

The meaning of the values of sig is as follows:

Value Meaning

SIGABRT

Abnormal termination

SIGALL

Catch-all for signals whose current handling action is SIG_DFL.

When SYSIFCOPT(*ASYNCSIGNAL) is specified, SIGALL is not a catch-all signal. A signal handler for SIGALL is only invoked for a user-raised SIGALL signal.

SIGILL

Detection of a function image that was not valid

SIGFPE

Arithmetic exceptions that are not masked, such as overflow, division by zero, and operations that are not valid

SIGINT

Interactive attention

SIGIO

Record file I/O error

SIGOTHER

ILE C signal

SIGSEGV

Access to memory that was not valid

SIGTERM

End request sent to the program

SIGUSR1

Intended for use by user applications. (extension to ANSI)

SIGUSR2

Intended for use by user applications. (extension to ANSI)

The action that is taken when the interrupt signal is received depends on the value of *func*.

Value Meaning

SIG_DFL

Default handling for the signal will occur.

SIG_IGN

The signal is to be ignored.

Return Value

A return value of SIG_ERR indicates an error in the call to signal(). If successful, the call to signal() returns the most recent value of *func*. The value of errno may be set to EINVAL (the signal is not valid).

Example that uses signal()

This example shows you how to establish a signal handler.

```
#include <signal.h>
#include <stdio.h>
#include <stdlib.h>
#define ONE K 1024
#define OUT OF STORAGE
                             (SIGUSR1)
/* The SIGNAL macro does a signal() checking the return code */
#define SIGNAL(SIG, StrCln)
  if (signal((SIG), (StrCln)) == SIG_ERR) {
    perror("Could not signal user signal");
    abort();
}
void StrCln(int);
void DoWork(char **, int);
int main(int argc, char *argv[]) {
  int size;
  char *buffer;
  SIGNAL(OUT_OF_STORAGE, StrCln);
  if (argc != 2) {
    printf("Syntax: %s size \n", argv[0]);
    return(-1);
  size = atoi(argv[1]);
  DoWork(&buffer, size);
  return(0);
void StrCln(int SIG_TYPE) {
  printf("Failed trying to malloc storage\n");
  SIGNAL(SIG_TYPE, SIG_DFL);
  exit(0);
void DoWork(char **buffer, int size) {
  int rc;
  *buffer = malloc(size*ONE K);
                                   /* get the size in number of K */
  if (*buffer == NULL) {
     if (raise(OUT OF STORAGE)) {
        perror("Could not raise user signal");
        abort();
     }
  }
  return;
/* This is a program fragment and not a complete function example */
Related Information

    "abort() — Stop a Program" on page 36
```

- "atexit() Record Program Ending Function" on page 45
- "exit() End Program" on page 88
- "raise() Send Signal" on page 254
- "<signal.h>" on page 13
- signal() API in the APIs topic in the i5/OS Information Center.

sin() — Calculate Sine

Format

```
#include <math.h>
double sin(double x);
```

Language Level: ANSI

Threadsafe: Yes.

Description

The sin() function calculates the sine of x, with x expressed in radians. If x is too large, a partial loss of significance in the result may occur.

Return Value

The sin() function returns the value of the sine of x. The value of errno may be set to either EDOM or ERANGE.

Example that uses sin()

This example computes y as the sine of $\pi/2$.

```
#include <math.h>
#include <stdio.h>
int main(void)
  double pi, x, y;
  pi = 3.1415926535;
  x = pi/2;
  y = sin(x);
  printf("sin(%lf) = %lf\n", x, y);
/****************** Output should be similar to: ********
sin(1.570796) = 1.000000
```

Related Information

- "acos() Calculate Arccosine" on page 38
- "asin() Calculate Arcsine" on page 42
- "atan() atan2() Calculate Arctangent" on page 44
- "cos() Calculate Cosine" on page 64
- "cosh() Calculate Hyperbolic Cosine" on page 65
- "sinh() Calculate Hyperbolic Sine"
- "tan() Calculate Tangent" on page 408
- "tanh() Calculate Hyperbolic Tangent" on page 409
- "<math.h>" on page 8

sinh() — Calculate Hyperbolic Sine

Format

```
#include <math.h>
double sinh(double x);
```

Language Level: ANSI

Threadsafe: Yes.

Description

The sinh() function calculates the hyperbolic sine of x, with x expressed in radians.

Return Value

The sinh() function returns the value of the hyperbolic sine of x. If the result is too large, the sinh() function sets errno to ERANGE and returns the value HUGE_VAL (positive or negative, depending on the value of x).

Example that uses sinh()

This example computes y as the hyperbolic sine of $\pi/2$.

Related Information

- "acos() Calculate Arccosine" on page 38
- "asin() Calculate Arcsine" on page 42
- "atan() atan2() Calculate Arctangent" on page 44
- "cos() Calculate Cosine" on page 64
- "cosh() Calculate Hyperbolic Cosine" on page 65
- "sin() Calculate Sine" on page 347
- "tan() Calculate Tangent" on page 408
- "tanh() Calculate Hyperbolic Tangent" on page 409
- "<math.h>" on page 8

snprintf() — Print Formatted Data to Buffer

Format

Language Level: ANSI

Threadsafe: Yes.

Locale Sensitive: The behavior of this function might be affected by the LC_CTYPE and LC_NUMERIC categories of the current locale. The behavior might also be affected by the LC_UNI_CTYPE category of the current locale if LOCALETYPE(*LOCALEUCS2) or LOCALETYPE(*LOCALEUTF) is specified on the compilation command. For more information, see "Understanding CCSIDs and Locales" on page 524.

Description

The snprintf() function formats and stores a series of characters and values in the array *buffer*. Any *argument-list* is converted and put out according to the corresponding format specification in the *format-string*. The snprintf() function is identical to the sprintf() function with the addition of the *n* argument, which indicates the maximum number of characters (including the ending null character) to be written to *buffer*.

The *format-string* consists of ordinary characters and has the same form and function as the format string for the printf() function.

Return Value

The snprintf() function returns the number of bytes that are written in the array, not counting the ending null character.

Example that uses snprintf()

This example uses snprintf() to format and print various data.

```
#include <stdio.h>
char buffer[200];
int i, j;
double fp;
char *s = "baltimore";
char c;
int main(void)
   c = '1';
   i = 35;
   fp = 1.7320508;
   /* Format and print various data */
   j = snprintf(buffer, 6, "%s\n", s);
   j += snprintf(buffer+j, 6, "%c\n", c);
j += snprintf(buffer+j, 6, "%d\n", i);
j += snprintf(buffer+j, 6, "%f\n", fp);
   printf("string:\n%s\ncharacter count = %d\n", buffer, j);
/******* Output should be similar to: ********
string:
baltil
35
1.732
character count = 15
                                    */
```

Related Information

- "fprintf() Write Formatted Data to a Stream" on page 116
- "printf() Print Formatted Characters" on page 228
- "sprintf() Print Formatted Data to Buffer" on page 351
- "vsnprintf() Print Argument Data to Buffer" on page 434

sprintf() — Print Formatted Data to Buffer

Format

#include <stdio.h>
int sprintf(char *buffer, const char *format-string, argument-list);

Language Level: ANSI

Threadsafe: Yes.

Locale Sensitive: The behavior of this function might be affected by the LC_CTYPE and LC_NUMERIC categories of the current locale. The behavior might also be affected by the LC_UNI_CTYPE category of the current locale if LOCALETYPE(*LOCALEUCS2) or LOCALETYPE(*LOCALEUTF) is specified on the compilation command. For more information, see "Understanding CCSIDs and Locales" on page 524.

Description

The sprintf() function formats and stores a series of characters and values in the array *buffer*. Any *argument-list* is converted and put out according to the corresponding format specification in the *format-string*.

The *format-string* consists of ordinary characters and has the same form and function as the *format-string* argument for the printf() function.

Return Value

The sprintf() function returns the number of bytes that are written in the array, not counting the ending null character.

Example that uses sprintf()

This example uses sprintf() to format and print various data.

```
#include <stdio.h>
char buffer[200];
int i, j;
double fp;
char *s = "baltimore";
char c;
int main(void)
   c = '1';
   i = 35;
   fp = 1.7320508;
   /* Format and print various data */
   j = sprintf(buffer, "%s\n", s);
   j = Sprint(buffer, %3\,\n, 5,,
j += sprintf(buffer+j, "%c\n", c);
j += sprintf(buffer+j, "%d\n", i);
j += sprintf(buffer+j, "%f\n", fp);
   printf("string:\n%s\ncharacter count = %d\n", buffer, j);
/******* Output should be similar to: ********
string:
baltimore
35
1.732051
character count = 24
                                     */
```

Related Information

- "fprintf() Write Formatted Data to a Stream" on page 116
- "printf() Print Formatted Characters" on page 228
- "sscanf() Read Data" on page 354
- "swprintf() Format and Write Wide Characters to Buffer" on page 404
- "vfprintf() Print Argument Data to Stream" on page 424
- "vprintf() Print Argument Data" on page 431
- "vsprintf() Print Argument Data to Buffer" on page 435
- "<stdio.h>" on page 16

sqrt() — Calculate Square Root

Format

```
#include <math.h>
double sqrt(double x);
```

Language Level: ANSI

Threadsafe: Yes.

Description

The sqrt() function calculates the nonnegative value of the square root of x.

Return Value

The sqrt() function returns the square root result. If x is negative, the function sets errno to EDOM, and returns 0.

Example that uses sqrt()

This example computes the square root of the quantity that is passed as the first argument to main. It prints an error message if you pass a negative value.

```
#include <stdio.h>
#include <stdlib.h>
#include <math.h>
int main(int argc, char ** argv)
 char * rest;
 double value;
 if ( argc != 2 )
   printf( "Usage: %s value\n", argv[0] );
 else
   value = strtod( argv[1], &rest);
   if (value < 0.0)
      printf( "sqrt of a negative number\n" );
      printf("sqrt( %lf ) = %lf\n", value, sqrt( value ));
/************** If the input is 45, ******************
******* then the output should be similar to: ********
sqrt( 45.000000 ) = 6.708204
```

Related Information

- "exp() Calculate Exponential Function" on page 89
- "hypot() Calculate Hypotenuse" on page 167
- "log() Calculate Natural Logarithm" on page 190
- "log10() Calculate Base 10 Logarithm" on page 190
- "pow() Compute Power" on page 227
- "<math.h>" on page 8

srand() — Set Seed for rand() Function

Format

```
#include <stdlib.h>
void srand(unsigned int seed);
```

Language Level: ANSI

Threadsafe: No.

Description

The srand() function sets the starting point for producing a series of pseudo-random integers. If srand() is not called, the rand() seed is set as if srand(1) were called at program start. Any other value for *seed* sets the generator to a different starting point.

The rand() function generates the pseudo-random numbers.

Return Value

There is no return value.

Example that uses srand()

This example first calls srand() with a value other than 1 to initiate the random value sequence. Then the program computes five random values for the array of integers that are called ranvals.

```
#include <stdlib.h>
#include <stdio.h>
int main(void)
  int i, ranvals[5];
  srand(17);
  for (i = 0; i < 5; i++)
     ranvals[i] = rand();
     printf("Iteration %d ranvals [%d] = %d\n", i+1, i, ranvals[i]);
}
/****** Output should be similar to: *********
Iteration 1 ranvals [0] = 24107
Iteration 2 ranvals [1] = 16552
Iteration 3 ranvals [2] = 12125
Iteration 4 ranvals [3] = 9427
Iteration 5 ranvals [4] = 13152
```

Related Information

- "rand(), rand r() Generate Random Number" on page 255
- "<stdlib.h>" on page 17

sscanf() — Read Data

Format

```
#include <stdio.h>
int sscanf(const char *buffer, const char *format, argument-list);
```

Language Level: ANSI

Threadsafe: Yes.

Locale Sensitive: The behavior of this function might be affected by the LC CTYPE and LC NUMERIC categories of the current locale. The behavior might also be affected by the LC_UNI_CTYPE category of the current locale if LOCALETYPE(*LOCALEUCS2) or LOCALETYPE(*LOCALEUTF) is specified on the compilation command. For more information, see "Understanding CCSIDs and Locales" on page 524.

Description

The sscanf() function reads data from buffer into the locations that are given by argument-list. Each argument must be a pointer to a variable with a type that corresponds to a type specifier in the format-string.

Return Value

The sscanf() function returns the number of fields that were successfully converted and assigned. The return value does not include fields that were read but not assigned.

The return value is EOF when the end of the string is encountered before anything is converted.

Example that uses sscanf()

This example uses sscanf() to read various data from the string *tokenstring*, and then displays that data. #include <stdio.h>

```
#include <stddef.h>
int main(void)
         *tokenstring = "15 12 14";
   char
   char *string = "ABC Z";
   wchar t ws[81];
   wchar t wc;
   int i;
   float fp;
   char s[81];
   char c;
   /* Input various data
   /* In the first invocation of sscanf, the format string is
   /* "%s %c%d%f". If there were no space between %s and %c,
   /* sscanf would read the first character following the
   /* string, which is a blank space.
   sscanf(tokenstring, "%s %c%d%f", s, &c, &i, &fp);
   sscanf(string, "%ls %lc", ws,&wc);
   /* Display the data */
   printf("\nstring = %s\n",s);
   printf("character = %c\n",c);
   printf("integer = %d\n",i);
   printf("floating-point number = %f\n",fp);
   printf("wide-character string = %S\n",ws);
   printf("wide-character = %C\n",wc);
/****** Output should be similar to: *********
string = 15
character = 1
integer = 2
floating-point number = 14.000000
wide-character string = ABC
wide-character = Z
```

Related Information

- "fscanf() Read Formatted Data" on page 132
- "scanf() Read Data" on page 329
- "swscanf() Read Wide Character Data" on page 406
- "fwscanf() Read Data from Stream Using Wide Character" on page 146
- "wscanf() Read Data Using Wide-Character Format String" on page 503
- "sprintf() Print Formatted Data to Buffer" on page 351

strcasecmp() — Compare Strings without Case Sensitivity

Format

```
#include <strings.h>
int srtcasecmp(const char *string1, const char *string2);
```

Language Level: XPG4

Threadsafe: Yes.

Locale Sensitive: The behavior of this function might be affected by the LC_CTYPE category of the current locale. This function is not available when LOCALETYPE(*CLD) is specified on the compilation command. For more information, see "Understanding CCSIDs and Locales" on page 524.

Description

The strcasecmp() function compares *string1* and *string2* without sensitivity to case. All alphabetic characters in *string1* and *string2* are converted to lowercase before comparison.

The strcasecmp() function operates on null terminated strings. The string arguments to the function are expected to contain a null character ('\0') marking the end of the string.

Return Value

The strcasecmp() function returns a value indicating the relationship between the two strings, as follows:

Table 6. Return values of strcasecmp()

Value	Meaning
Less than 0	string1 less than string2
0	string1 equivalent to string2
Greater than 0	string1 greater than string2

Example that uses strcasecmp()

This example uses strcasecmp() to compare two strings.

```
#include <stdio.h>
#include <strings.h>

int main(void)
{
    char_t *str1 = "STRING";
    char_t *str2 = "string";
    int result;

    result = strcasecmp(str1, str2);

    if (result == 0)
        printf("Strings compared equal.\n");
    else if (result < 0)
        printf("\"%s\" is less than \"%s\".\n", str1, str2);
    else
        printf("\"%s\" is greater than \"%s\".\n", str1, str2);
    return 0;
}</pre>
```

Related Information

- "strncasecmp() Compare Strings without Case Sensitivity" on page 375
- "strncmp() Compare Strings" on page 378
- "stricmp() Compare Strings without Case Sensitivity" on page 373
- "wcscmp() Compare Wide-Character Strings" on page 452
- "wcsncmp() Compare Wide-Character Strings" on page 463
- "_wcsicmp() Compare Wide Character Strings without Case Sensitivity" on page 459
- "_wcsnicmp() Compare Wide Character Strings without Case Sensitivity" on page 466
- "<strings.h>" on page 18

strcat() — Concatenate Strings

Format

```
#include <string.h>
char *strcat(char *string1, const char *string2);
```

Language Level: ANSI

Threadsafe: Yes.

Description

The strcat() function concatenates *string2* to *string1* and ends the resulting string with the null character.

The strcat() function operates on null-ended strings. The string arguments to the function should contain a null character (\0) that marks the end of the string. No length checking is performed. You should not use a literal string for a *string1* value, although *string2* may be a literal string.

If the storage of *string1* overlaps the storage of *string2*, the behavior is undefined.

Return Value

The strcat() function returns a pointer to the concatenated string (string1).

Example that uses strcat()

This example creates the string "computer program" using strcat().

Related Information

- "strchr() Search for Character"
- "strcmp() Compare Strings" on page 359
- "strcpy() Copy Strings" on page 363
- "strcspn() Find Offset of First Character Match" on page 364
- "strncat() Concatenate Strings" on page 376
- "wcscat() Concatenate Wide-Character Strings" on page 450
- "wcsncat() Concatenate Wide-Character Strings" on page 462
- "<string.h>" on page 17

strchr() — Search for Character

Format

```
#include <string.h>
char *strchr(const char *string, int c);
```

Language Level: ANSI

Threadsafe: Yes.

Locale Sensitive: The behavior of this function might be affected by the LC_CTYPE category of the current locale. For more information, see "Understanding CCSIDs and Locales" on page 524.

Description

The strchr() function finds the first occurrence of a character in a string. The character c can be the null character (0); the ending null character of *string* is included in the search.

The strchr() function operates on null-ended strings. The string arguments to the function should contain a null character (\0) that marks the end of the string.

Return Value

The strchr() function returns a pointer to the first occurrence of *c* that is converted to a character in *string*. The function returns NULL if the specified character is not found.

Example that uses strchr()

This example finds the first occurrence of the character "p" in "computer program".

Related Information

- "strcat() Concatenate Strings" on page 357
- "strcmp() Compare Strings"
- "strcpy() Copy Strings" on page 363
- "strcspn() Find Offset of First Character Match" on page 364
- "strncmp() Compare Strings" on page 378
- "strpbrk() Find Characters in String" on page 383
- "strrchr() Locate Last Occurrence of Character in String" on page 388
- "strspn() —Find Offset of First Non-matching Character" on page 389
- "wcschr() Search for Wide Character" on page 451
- "wcsspn() Find Offset of First Non-matching Wide Character" on page 473
- "<string.h>" on page 17

strcmp() — Compare Strings

Format

```
#include <string.h>
int strcmp(const char *string1, const char *string2);
```

Language Level: ANSI

Threadsafe: Yes.

Description

The strcmp() function compares *string1* and *string2*. The function operates on null-ended strings. The string arguments to the function should contain a null character (\0) that marks the end of the string.

Return Value

The strcmp() function returns a value indicating the relationship between the two strings, as follows:

Value	Meaning
Less than 0	string1 less than string2
0	string1 identical to string2
Greater than 0	string1 greater than string2

Example that uses strcmp()

This example compares the two strings that are passed to main() using strcmp().

```
#include <stdio.h>
#include <string.h>
int main(int argc, char ** argv)
 int result;
 if ( argc != 3 )
   printf( "Usage: %s string1 string2\n", argv[0] );
 else
   result = strcmp( argv[1], argv[2] );
   if ( result == 0 )
    printf( "\"s\" is identical to \"s\"\n", argv[1], argv[2] );
   else if ( result < 0 )
    printf( "\"s\" is less than \"s\"\n", argv[1], argv[2] );
    printf( "\"s\" is greater than \"s\"\n", argv[1], argv[2] );
}
****** "is this first?" and "is this before that one?", *******
****** then the expected output is: **********
"is this first?" is greater than "is this before that one?"
```

Related Information

- "strcat() Concatenate Strings" on page 357
- "strchr() Search for Character" on page 358
- "strcpy() Copy Strings" on page 363
- "strcspn() Find Offset of First Character Match" on page 364
- "strncmp() Compare Strings" on page 378
- "strpbrk() Find Characters in String" on page 383
- "strrchr() Locate Last Occurrence of Character in String" on page 388
- "strspn() —Find Offset of First Non-matching Character" on page 389
- "wcschr() Search for Wide Character" on page 451
- "wcsspn() Find Offset of First Non-matching Wide Character" on page 473
- "<string.h>" on page 17

strcmpi() - Compare Strings Without Case Sensitivity

Format

```
#include <string.h>
int strcmpi(const char *string1, const char *string2);
```

Note: The strcmpi function is available for C++ programs. It is available for C only when the program defines the __cplusplus__strings__ macro.

Language Level: Extension

Threadsafe: Yes.

Locale Sensitive: The behavior of this function might be affected by the LC_CTYPE category of the current locale. For more information, see "Understanding CCSIDs and Locales" on page 524.

Description

strcmpi compares *string1* and *string2* without sensitivity to case. All alphabetic characters in the two arguments *string1* and *string2* are converted to lowercase before the comparison.

The function operates on null-ended strings. The string arguments to the function are expected to contain a null character (\0) marking the end of the string.

Return Value

strcmpi returns a value indicating the relationship between the two strings, as follows:

Value	Meaning
Less than 0	string1 less than string2
0	string1 equivalent to string2
Greater than 0	string1 greater than string2

Example that uses strcmpi()

This example uses strcmpi to compare two strings.

```
#include <stdio.h>
#include <string.h>
int main(void)
{
    /* Compare two strings without regard to case
    if (0 == strcmpi("hello", "HELLO"))
        printf("The strings are equivalent.\n");
    else
        printf("The strings are not equivalent.\n");
    return 0;
}
```

The output should be:

The strings are equivalent.

Related Information:

- "strcoll() Compare Strings" on page 362
- "strcspn() Find Offset of First Character Match" on page 364
- "strdup Duplicate String" on page 365

*/

- "stricmp() Compare Strings without Case Sensitivity" on page 373
- "strncmp() Compare Strings" on page 378
- "strnicmp Compare Substrings Without Case Sensitivity" on page 381
- "wcscmp() Compare Wide-Character Strings" on page 452
- "wcsncmp() Compare Wide-Character Strings" on page 463
- "strcasecmp() Compare Strings without Case Sensitivity" on page 356
- "strncasecmp() Compare Strings without Case Sensitivity" on page 375
- "<string.h>" on page 17

strcoll() — Compare Strings

Format

#include <string.h> int strcoll(const char *string1, const char *string2);

Language Level: ANSI

Threadsafe: Yes.

Locale Sensitive: The behavior of this function might be affected by the LC_COLLATE category of the current locale. For more information, see "Understanding CCSIDs and Locales" on page 524.

Description

The strcoll() function compares two strings using the collating sequence that is specified by the program's locale.

Return Value

The strcoll() function returns a value indicating the relationship between the strings, as listed below:

Value	Meaning
Less than 0	string1 less than string2
0	string1 equivalent to string2
Greater than 0	string1 greater than string2

If strcoll() is unsuccessful, errno is changed. The value of errno may be set to EINVAL (the string1 or string2 arguments contain characters that are not available in the current locale).

Example that uses strcoll()

This example compares the two strings that are passed to main() using strcoll():

```
#include <stdio.h>
#include <string.h>
int main(int argc, char ** argv)
 int result;
 if ( argc != 3 )
   printf( "Usage: %s string1 string2\n", argv[0] );
 else
   result = strcoll( argv[1], argv[2] );
   if (result == 0)
     printf( "\"s\" is identical to \"s\"\n", argv[1], argv[2] );
   else if (result < 0)
     printf( "\"%s\" is less than \"%s\"\n", argv[1], argv[2] );
     printf( "\"s\" is greater than \"s\"\n", argv[1], argv[2] );
}
/************* If the input is the strings *****************
******* "firststring" and "secondstring", **********
****** then the expected output is: *********
"firststring" is less than "secondstring"
```

Related Information

- "setlocale() Set Locale" on page 338
- "strcmp() Compare Strings" on page 359
- "strncmp() Compare Strings" on page 378
- "wcscoll() —Language Collation String Comparison" on page 454
- "<string.h>" on page 17

strcpy() — Copy Strings

Format

```
#include <string.h>
char *strcpy(char *string1, const char *string2);
```

Language Level: ANSI

Threadsafe: Yes.

Description

The strcpy() function copies *string*2, including the ending null character, to the location that is specified by *string*1.

The strcpy() function operates on null-ended strings. The string arguments to the function should contain a null character (\0) that marks the end of the string. No length checking is performed. You should not use a literal string for a *string1* value, although *string2* may be a literal string.

Return Value

The strcpy() function returns a pointer to the copied string (*string1*).

Example that uses strcpy()

This example copies the contents of source to destination.

Related Information

- "strcat() Concatenate Strings" on page 357
- "strchr() Search for Character" on page 358
- "strcmp() Compare Strings" on page 359
- "strcspn() Find Offset of First Character Match"
- "strncpy() Copy Strings" on page 379
- "strpbrk() Find Characters in String" on page 383
- "strrchr() Locate Last Occurrence of Character in String" on page 388
- "strspn() —Find Offset of First Non-matching Character" on page 389
- "wcscpy() Copy Wide-Character Strings" on page 455
- "wcsncpy() Copy Wide-Character Strings" on page 465
- "<string.h>" on page 17

strcspn() — Find Offset of First Character Match

Format

```
#include <string.h>
size_t strcspn(const char *string1, const char *string2);
```

Language Level: ANSI

Threadsafe: Yes.

Locale Sensitive: The behavior of this function might be affected by the LC_CTYPE category of the current locale. For more information, see "Understanding CCSIDs and Locales" on page 524.

Description

The strcspn() function finds the first occurrence of a character in *string1* that belongs to the set of characters that is specified by *string2*. Null characters are not considered in the search.

The strcspn() function operates on null-ended strings. The string arguments to the function should contain a null character (\0) marking the end of the string.

Return Value

The strcspn() function returns the index of the first character found. This value is equivalent to the length of the initial substring of *string1* that consists entirely of characters not in *string2*.

Example that uses strcspn()

This example uses strcspn() to find the first occurrence of any of the characters "a", "x", "l", or "e" in *string*.

Related Information

- "strcat() Concatenate Strings" on page 357
- "strchr() Search for Character" on page 358
- "strcmp() Compare Strings" on page 359
- "strcpy() Copy Strings" on page 363
- "strncmp() Compare Strings" on page 378
- "strpbrk() Find Characters in String" on page 383
- "strrchr() Locate Last Occurrence of Character in String" on page 388
- "strspn() —Find Offset of First Non-matching Character" on page 389
- "<string.h>" on page 17

strdup - Duplicate String

Format

```
#include <string.h>
char *strdup(const char *string);
```

Note: The strdup function is available for C++ programs. It is available for C only when the program defines the __cplusplus__strings__ macro.

Language Level: XPG4, Extension

Threadsafe: Yes.

Description

strdup reserves storage space for a copy of *string* by calling malloc. The string argument to this function is expected to contain a null character (\setminus 0) marking the end of the string. Remember to free the storage reserved with the call to strdup.

Return Value

strdup returns a pointer to the storage space containing the copied string. If it cannot reserve storage strdup returns NULL.

Example that uses strdup()

```
This example uses strdup to duplicate a string and print the copy.
```

```
#include <stdio.h>
#include <string.h>
int main(void)
{
    char *string = "this is a copy";
    char *newstr;
    /* Make newstr point to a duplicate of string
    if ((newstr = strdup(string)) != NULL)
        printf("The new string is: %s\n", newstr);
    return 0;
}
```

The output should be:

The new string is: this is a copy

Related Information:

- "strcpy() Copy Strings" on page 363
- "strncpy() Copy Strings" on page 379
- "wcscpy() Copy Wide-Character Strings" on page 455
- "wcsncpy() Copy Wide-Character Strings" on page 465
- "wcscspn() Find Offset of First Wide-Character Match" on page 456
- "<string.h>" on page 17

strerror() — Set Pointer to Runtime Error Message

Format

```
#include <string.h>
char *strerror(int errnum);
```

Language Level: ANSI

Threadsafe: Yes.

Description

The strerror() function maps the error number in *errnum* to an error message string.

Return Value

The strerror() function returns a pointer to the string. It does not return a NULL value. The value of errno may be set to **ECONVERT** (conversion error).

Example that uses strerror()

This example opens a file and prints a runtime error message if an error occurs.

```
#include <stdlib.h>
#include <string.h>
#include <errno.h>

int main(void)
{
    FILE *stream;
    if ((stream = fopen("mylib/myfile", "r")) == NULL)
        printf(" %s \n", strerror(errno));
}
/* This is a program fragment and not a complete function example */
```

Related Information

- "clearerr() Reset Error Indicators" on page 62
- "ferror() Test for Read/Write Errors" on page 95
- "perror() Print Error Message" on page 226
- "<string.h>" on page 17

strfmon() — Convert Monetary Value to String

Format

```
#include <monetary.h>
int strfmon(char *s, size_t maxsize, const char *format, argument_list);
```

Language Level: XPG4

Threadsafe: Yes.

Locale Sensitive: The behavior of this function might be affected by the LC_CTYPE and LC_MONETARY categories of the current locale. This function is not available when LOCALETYPE(*CLD) is specified on the compilation command. For more information, see "Understanding CCSIDs and Locales" on page 524.

Description

The strfmon() function places characters into the array pointed to by s as controlled by the string pointed to by *format*. No more than *maxsize* characters are placed into the array.

The character string *format* contains two types of objects: plain characters, which are copied to the output stream, and directives, each of which results in the fetching of zero or more arguments, which are converted and formatted. The results are undefined if there are insufficient arguments for the format. If the format is exhausted while arguments remain, the excess arguments are simply ignored. Only 15 significant digits are guaranteed on conversions involving double values.

A directive consists of a % character, optional conversion specifications, and a ending character that determines the directive's behavior.

A directive consists of the following sequence:

- · A % character.
- · Optional flags.
- · Optional field width.
- · Optional left precision.
- · Optional right precision.
- A required conversion character indicating the type of conversion to be performed.

Table 7. Flags

Flag	Meaning
=f	An = followed by a single character f which is used as the numeric fill character. By default the numeric fill character is a space character. This flag does not affect field width filling, which always uses a space character. This flag is ignored unless left precision is specified.
^	Do not use grouping characters when formatting the currency value. Default is to insert grouping characters as defined in the current locale.
+ or (Specify the style representing positive and negative currency amounts. If + is specified, the locale's equivalent of + and – for monetary quantities will be used. If (is specified, negative amounts are enclosed within parenthesis. Default is +.
!	Do not output the currency symbol. Default is to output the currency symbol.
-	Use left justification for double arguments. Default is right justification.

Field Width

w A decimal digit string *w* specifying a minimum field width in bytes in which the result of the conversion is right-justified (or left-justified if the flag - is specified). The default is 0.

Left Precision

#n A # followed by a decimal digit string *n* specifying a maximum number of digits expected to be formatted to the left of the radix character. This option can be used to keep the formatted output from multiple calls to strfmon() aligned in the same columns. It can also be used to fill unused positions with a special character as in \$***123.45. This option causes an amount to be formatted as if it has the number of digits specified by *n*. If more than *n* digit positions are required, this conversion specification is ignored. Digit positions in excess of those actually required are filled with the numeric fill character (see the =f flag above).

If grouping has not been suppressed with the ^ flag, and it is defined for the current locale, grouping separators are inserted before the fill characters (if any) are added. Grouping separators are not applied to fill characters even if the fill character is a digit. To ensure alignment, any characters appearing before or after the number in the formatted output, such as currency or sign symbols, are padded as necessary with space characters to make their positive and negative formats an equal length.

Right Precision

.p A period followed by a decimal digit string p specifies the number of digits after the radix character. If the value of the right precision p is 0, no radix character appears. If a right precision is not specified, a default specified by the current locale is used. The amount being formatted is rounded to the specified number of digits prior to formatting.

Table 8. Conversion Characters

Specifier	Meaning
%i	The double argument is formatted according to the locale's international currency format.
%n	The double argument is formatted according to the locale's national currency format.
%%	Is replaced by %. No argument is converted.

Return Value

If the total number of resulting bytes including the ending null character is not more than *maxsize*, the strfmon() function returns the number of bytes placed into the array pointed to by *s*, but excludes the ending null character. Otherwise, zero is returned, and the contents of the array are undefined.

The value of errno may be set to:

E2BIG Conversion stopped due to lack of space in the buffer.

Example that uses strfmon()

```
#include <stdio.h>
#include <monetary.h>
#include <locale.h>
int main(void)
   char string[100];
   double money = 1234.56;
   if (setlocale(LC_ALL, "/qsys.lib/en_us.locale") == NULL) {
      printf("Unable to setlocale().\n");
      exit(1);
   }
   strfmon(string, 100, "%i", money); /* USD 1,234.56 */
   printf("%s\n", string);
   strfmon(string, 100, "%n", money); /* $1,234.56 */
   printf("%s\n", string);
/***********************
       The output should be similar to:
       USD 1,234.56
       $1,234.56
```

Related Information

- "localeconv() Retrieve Information from the Environment" on page 180
- "<monetary.h>" on page 9

strftime() — Convert Date/Time to String

Format

Language Level: ANSI

Threadsafe: Yes.

Locale Sensitive: The behavior of this function might be affected by the LC_CTYPE, LC_TIME, and LC_TOD categories of the current locale. For more information, see "Understanding CCSIDs and Locales" on page 524.

Description

The strftime() function places bytes into the array pointed to by *s* as controlled by the string pointed to by *format*. The format string consists of zero or more conversion specifications and ordinary characters. A conversion specification consists of a % character and a terminating conversion character that determines the behavior of the conversion. All ordinary characters (including the terminating null byte, and multi-byte chars) are copied unchanged into the array. If copying takes place between objects that overlap, then the behavior is undefined. No more than *maxsize* bytes are placed in the array. The appropriate characters are determined by the values contained in the structure pointed to by *timeptr*, and by the values stored in the current locale.

Each standard conversion specification is replaced by appropriate characters as described in the following table:

Specifier	Meaning	
%a	Abbreviated weekday name.	
%A	Full weekday name.	
%b	Abbreviated month name.	
%B	Full month name.	
%с	Date/Time in the format of the locale.	
%C	Century number [00-99], the year divided by 100 and truncated to an integer.	
%d	Day of the month [01-31].	
%D	Date Format, same as %m/%d/%y.	
%e	Same as %d, except single digit is preceded by a space [1-31].	
%g	2 digit year portion of ISO week date [00,99].	
%G	4 digit year portion of ISO week date. Can be negative.	
%h	Same as %b.	
%Н	Hour in 24-hour format [00-23].	
%I	Hour in 12-hour format [01-12].	
%j	Day of the year [001-366].	
%m	Month [01-12].	
%M	Minute [00-59].	
%n	Newline character.	
%p	AM or PM string.	
%r	Time in AM/PM format of the locale. If not available in the locale time format, defaults to the POSIX time AM/PM format: %I:%M:%S %p.	
%R	24-hour time format without seconds, same as %H:%M.	
%S	Second [00-61]. The range for seconds allows for a leap second and a double leap second.	
%t	Tab character.	
%T	24-hour time format with seconds, same as %H:%M:%S.	
%u	Weekday [1,7]. Monday is 1 and Sunday is 7.	
%U	Week number of the year [00-53]. Sunday is the first day of the week.	

Specifier	Meaning
%V	ISO week number of the year [01-53]. Monday is the first day of the week. If the week containing January 1st has four or more days in the new year then it is considered week 1. Otherwise, it is the last week of the previous year, and the next year is week 1 of the new year.
%w	Weekday [0,6], Sunday is 0.
%W	Week number of the year [00-53]. Monday is the first day of the week.
%x	Date in the format of the locale.
%X	Time in the format of the locale.
%y	2 digit year [00,99].
%Y	4-digit year. Can be negative.
%Z	UTC offset. Output is a string with format +HHMM or -HHMM, where + indicates east of GMT, - indicates west of GMT, HH indicates the number of hours from GMT, and MM indicates the number of minutes from GMT.
%Z	Time zone name.
%%	% character.

Modified Conversion Specifiers

Some conversion specifiers can be modified by the E or O modifier characters to indicate that an alternate format or specification should be used rather than the one normally used by the unmodified conversion specifier. If a modified conversion specifier uses a field in the current locale that is unavailable, then the behavior will be as if the unmodified conversion specification were used. For example, if the *era* string is the empty string "", which means that the string is unavailable, then "EY would act like "Y.

Specifier	Meaning	
%Ec	Date/time for current era.	
%EC	Era name.	
%Ex	Date for current era.	
%EX	Time for current era.	
%Ey	Era year. This is the offset from the base year.	
%EY	Year for current era.	
%Od	Day of the month using alternate digits.	
%Oe	Same as %Od.	
%ОН	Hour in 24 hour format using alternate digits.	
%OI	Hour in 12 hour format using alternate digits.	
%Om	Month using alternate digits.	
%OM	Minutes using alternate digits.	
%OS	Seconds using alternate digits.	
%Ou	Weekday using alternate digits. Monday is 1 and Sunday is 7.	
%OU	Week number of the year using alternate digits. Sunday is the first day of the week.	
%OV	ISO week number of the year using alternate digits. See %V for explanation of ISO week number.	
%Ow	Weekday using alternate digits. Sunday is 0.	
%OW	Week number of the year using alternate digits. Monday is the first day of the week.	

Specifier	Meaning
%Oy	2-digit year using alternate digits.
%OZ	If the time zone name exists in the current locale, this is the same as %Z; otherwise, the abbreviated time zone name of the current job is returned.

Note: %C, %D, %e, %h, %n, %r, %R, %t, %T, %u, %V, and the modified conversion specifiers are not available when LOCALETYPE(*CLD) is specified on the compilation command.

Return Value

If the total number of resulting bytes including the terminating null byte is not more than maxsize, strftime() returns the number of bytes placed into the array pointed to by s, not including the terminating null byte. Otherwise, 0 is returned and the contents of the array are indeterminate.

If a conversion error occurs, errno may be set to ECONVERT.

Example that uses strftime()

```
#include <stdio.h>
#include <time.h>
int main(void)
    char s[100];
   int rc;
    time t temp;
    struct tm *timeptr;
    temp = time(NULL);
    timeptr = localtime(&temp);
    rc = strftime(s,sizeof(s),"Today is %A, %b %d.\nTime: %r", timeptr);
    printf("%d characters written.\n%s\n",rc,s);
    return 0;
/***************
    The output should be similar to:
    46 characters written
   Today is Wednesday, Oct 24.
    Time: 01:01:15 PM
```

Related Information

- "asctime() Convert Time to Character String" on page 39
- "asctime_r() Convert Time to Character String (Restartable)" on page 41
- "ctime() Convert Time to Character String" on page 71
- "ctime64() Convert Time to Character String" on page 73
- "ctime64_r() Convert Time to Character String (Restartable)" on page 76
- "ctime_r() Convert Time to Character String (Restartable)" on page 74
- "gmtime() Convert Time" on page 160
- "gmtime64() Convert Time" on page 162
- "gmtime64_r() Convert Time (Restartable)" on page 166
- "gmtime_r() Convert Time (Restartable)" on page 164
- "localtime() Convert Time" on page 184

- "localtime64() Convert Time" on page 186
- "localtime64_r() Convert Time (Restartable)" on page 188
- "localtime_r() Convert Time (Restartable)" on page 187
- "setlocale() Set Locale" on page 338
- "strptime()— Convert String to Date/Time" on page 384
- "time() Determine Current Time" on page 410
- "time64() Determine Current Time" on page 411
- "<time.h>" on page 18

stricmp() - Compare Strings without Case Sensitivity

Format

```
#include <string.h>
int stricmp(const char *string1, const char *string2);
```

Note: The stricmp function is available for C++ programs. It is available for C only when the program defines the __cplusplus_strings_ macro.

Language Level: Extension

Threadsafe: Yes.

Locale Sensitive: The behavior of this function might be affected by the LC_CTYPE category of the current locale. For more information, see "Understanding CCSIDs and Locales" on page 524.

Description

stricmp compares *string1* and *string2* without sensitivity to case. All alphabetic characters in the two arguments *string1* and *string2* are converted to lowercase before the comparison.

The function operates on null-ended strings. The string arguments to the function are expected to contain a null character (\0) marking the end of the string.

Return Value

stricmp returns a value indicating the relationship between the two strings, as follows:

Value	Meaning
Less than 0	string1 less than string2
0	string1 equivalent to string2
Greater than 0	string1 greater than string2

Example that uses stricmp()

```
This example uses stricmp to compare two strings.

#include <stdio.h>
#include <string.h>
int main(void)

{
    /* Compare two strings as lowercase
    if (0 == stricmp("hello", "HELLO"))
        printf("The strings are equivalent.\n");
```

```
else
      printf("The strings are not equivalent.\n");
   return 0;
}
```

The output should be:

The strings are equivalent.

Related Information:

- "strcmpi() Compare Strings Without Case Sensitivity" on page 361
- "strcoll() Compare Strings" on page 362
- "strcspn() Find Offset of First Character Match" on page 364
- "strdup Duplicate String" on page 365
- "strncmp() Compare Strings" on page 378
- "strcasecmp() Compare Strings without Case Sensitivity" on page 356
- "strncasecmp() Compare Strings without Case Sensitivity" on page 375
- "strnicmp Compare Substrings Without Case Sensitivity" on page 381
- "wcscmp() Compare Wide-Character Strings" on page 452
- "wcsncmp() Compare Wide-Character Strings" on page 463
- "<string.h>" on page 17

strlen() — Determine String Length

Format

```
#include <string.h>
size t strlen(const char *string);
```

Language Level: ANSI

Threadsafe: Yes.

Description

The strlen() function determines the length of string excluding the ending null character.

Return Value

The strlen() function returns the length of *string*.

Example that uses strlen()

This example determines the length of the string that is passed to main().

Related Information

- "mblen() Determine Length of a Multibyte Character" on page 196
- "strncat() Concatenate Strings" on page 376
- "strncmp() Compare Strings" on page 378
- "strncpy() Copy Strings" on page 379
- "wcslen() Calculate Length of Wide-Character String" on page 460
- "<string.h>" on page 17

strncasecmp() — Compare Strings without Case Sensitivity

Format

```
#include <strings.h>
int strncasecmp(const char *string1, const char *string2, size t count);
```

Language Level: XPG4

Threadsafe: Yes.

Locale Sensitive: The behavior of this function might be affected by the LC_CTYPE category of the current locale. This function is not available when LOCALETYPE(*CLD) is specified on the compilation command. For more information, see "Understanding CCSIDs and Locales" on page 524.

Description

The strncasecmp() function compares up to *count* characters of *string1* and *string2* without sensitivity to case. All alphabetic characters in *string1* and *string2* are converted to lowercase before comparison.

The strncasecmp() function operates on null terminated strings. The string arguments to the function are expected to contain a null character ('\0') marking the end of the string.

Return Value

The strncasecmp() function returns a value indicating the relationship between the two strings, as follows:

Table 9. Return values of strncasecmp()

Value	Meaning
Less than 0	string1 less than string2

Table 9. Return values of strncasecmp() (continued)

0	string1 equivalent to string2
Greater than 0	string1 greater than string2

Example that uses strncasecmp()

```
This example uses strncasecmp() to compare two strings.
#include <stdio.h>
#include <strings.h>
int main(void)
 char t *str1 = "STRING ONE";
 char t *str2 = "string TWO";
 int result;
 result = strncasecmp(str1, str2, 6);
 if (result == 0)
   printf("Strings compared equal.\n");
 else if (result < 0)
   printf("\"%s\" is less than \"%s\".\n", str1, str2);
   printf("\"%s\" is greater than \"%s\".\n", str1, str2);
 return 0;
/***** The output should be similar to: ********
Strings compared equal.
************
```

Related Information

- "strcasecmp() Compare Strings without Case Sensitivity" on page 356
- "strncmp() Compare Strings" on page 378
- "stricmp() Compare Strings without Case Sensitivity" on page 373
- "wcscmp() Compare Wide-Character Strings" on page 452
- "wcsncmp() Compare Wide-Character Strings" on page 463
- "_wcsicmp() Compare Wide Character Strings without Case Sensitivity" on page 459
- "_wcsnicmp() Compare Wide Character Strings without Case Sensitivity" on page 466
- "<strings.h>" on page 18

strncat() — Concatenate Strings

Format

```
#include <string.h>
char *strncat(char *string1, const char *string2, size_t count);
```

Language Level: ANSI

Threadsafe: Yes.

Description

The strncat() function appends the first *count* characters of *string2* to *string1* and ends the resulting string with a null character (\0). If *count* is greater than the length of *string2*, the length of *string2* is used in place of *count*.

The strncat() function operates on null-ended strings. The string argument to the function should contain a null character (\0) marking the end of the string.

Return Value

The strncat() function returns a pointer to the joined string (*string1*).

Example that uses strncat()

This example demonstrates the difference between strcat() and strncat(). The strcat() function appends the entire second string to the first, whereas strncat() appends only the specified number of characters in the second string to the first.

```
#include <stdio.h>
#include <string.h>
#define SIZE 40
int main(void)
 char buffer1[SIZE] = "computer";
 char * ptr;
 /* Call strcat with buffer1 and " program" */
 ptr = strcat( buffer1, " program" );
 printf( "strcat : buffer1 = \"%s\"\n", buffer1 );
 /* Reset buffer1 to contain just the string "computer" again */
 memset( buffer1, '\0', sizeof( buffer1 ));
 ptr = strcpy( buffer1, "computer" );
 /* Call strncat with buffer1 and " program" */
 ptr = strncat( buffer1, " program", 3 );
 printf( "strncat: buffer1 = \"%s\"\n", buffer1 );
/****** Output should be similar to: *********
strcat : buffer1 = "computer program"
strncat: buffer1 = "computer pr"
```

Related Information

- "strcat() Concatenate Strings" on page 357
- "strncmp() Compare Strings" on page 378
- "strncpy() Copy Strings" on page 379
- "strpbrk() Find Characters in String" on page 383
- "strrchr() Locate Last Occurrence of Character in String" on page 388
- "strspn() —Find Offset of First Non-matching Character" on page 389
- "wcscat() Concatenate Wide-Character Strings" on page 450
- "wcsncat() Concatenate Wide-Character Strings" on page 462
- "<string.h>" on page 17

strncmp() — Compare Strings

Format

#include <string.h>
int strncmp(const char *string1, const char *string2, size_t count);

Language Level: ANSI

Threadsafe: Yes.

Description

The strncmp() function compares *string1* and *string2* to the maximum of *count*.

Return Value

The strncmp() function returns a value indicating the relationship between the strings, as follows:

Value	Meaning
Less than 0	string1 less than string2
0	string1 equivalent to string2
Greater than 0	string1 greater than string2

Example that uses strncmp()

This example demonstrates the difference between the strcmp() function and the strncmp() function.

```
#include <stdio.h>
#include <string.h>
#define SIZE 10
int main(void)
 int result;
 int index = 3;
 char buffer1[SIZE] = "abcdefg";
 char buffer2[SIZE] = "abcfg";
 void print result( int, char *, char * );
 result = strcmp( buffer1, buffer2 );
 printf( "Comparison of each character\n" );
 printf( " strcmp: ");
 print_result( result, buffer1, buffer2 );
 result = strncmp( buffer1, buffer2, index);
 printf( "\nComparison of only the first %i characters\n", index );
 printf( " strncmp: ");
 print result( result, buffer1, buffer2 );
void print result( int res, char * p buffer1, char * p buffer2 )
 if (res == 0)
   printf( "\"%s\" is identical to \"%s\"\n", p buffer1, p buffer2);
 else if (res < 0)
   printf( "\"%s\" is less than \"%s\"\n", p_buffer1, p_buffer2 );
   printf( "\"%s\" is greater than \"%s\"\n", p buffer1, p buffer2 );
/******* Output should be similar to: *********
Comparison of each character
 strcmp: "abcdefg" is less than "abcfg"
Comparison of only the first 3 characters
 strncmp: "abcdefg" is identical to "abcfg"
Related Information

    "strcmp() — Compare Strings" on page 359

    "strcspn() — Find Offset of First Character Match" on page 364

• "strncat() — Concatenate Strings" on page 376

    "strncpy() — Copy Strings"

    "strpbrk() — Find Characters in String" on page 383

    "strrchr() — Locate Last Occurrence of Character in String" on page 388

• "strspn() —Find Offset of First Non-matching Character" on page 389
• "wcscmp() — Compare Wide-Character Strings" on page 452
• "wcsncmp() — Compare Wide-Character Strings" on page 463
"<string.h>" on page 17

    "_wcsicmp() — Compare Wide Character Strings without Case Sensitivity" on page 459

    "_wcsnicmp() — Compare Wide Character Strings without Case Sensitivity" on page 466
```

strncpy() — Copy Strings

Format

```
#include <string.h>
char *strncpy(char *string1, const char *string2, size t count);
```

Language Level: ANSI

Threadsafe: Yes.

Description

The strncpy() function copies *count* characters of *string2* to *string1*. If *count* is less than or equal to the length of *string2*, a null character (\setminus 0) is *not* appended to the copied string. If *count* is greater than the length of *string2*, the *string1* result is padded with null characters (\setminus 0) up to length *count*.

Return Value

The strncpy() function returns a pointer to *string1*.

Example that uses strncpy()

This example demonstrates the difference between strcpy() and strncpy().

```
#include <stdio.h>
#include <string.h>
#define SIZE
int main(void)
 char source[ SIZE ] = "123456789";
 char source1[ SIZE ] = "123456789";
 char destination[ SIZE ] = "abcdefg";
 char destination1[ SIZE ] = "abcdefg";
 char * return_string;
 int index = 5;
 /* This is how strcpy works */
 printf( "destination is originally = '%s'\n", destination );
 return_string = strcpy( destination, source );
 printf( "After strcpy, destination becomes '%s'\n\n", destination );
 /* This is how strncpy works */
 printf( "destination1 is originally = '%s'\n", destination1 );
 return_string = strncpy( destination1, source1, index );
 printf( "After strncpy, destination1 becomes '%s'\n", destination1 );
/******* Output should be similar to: *********
destination is originally = 'abcdefg'
After strcpy, destination becomes '123456789'
destination1 is originally = 'abcdefg'
After strncpy, destination1 becomes '12345fg'
```

Related Information

- "strcpy() Copy Strings" on page 363
- "strcspn() Find Offset of First Character Match" on page 364
- "strncat() Concatenate Strings" on page 376
- "strncmp() Compare Strings" on page 378

- "strpbrk() Find Characters in String" on page 383
- "strrchr() Locate Last Occurrence of Character in String" on page 388
- "strspn() —Find Offset of First Non-matching Character" on page 389
- "<string.h>" on page 17

strnicmp - Compare Substrings Without Case Sensitivity

Format

```
#include <string.h>
int strnicmp(const char *string1, const char *string2, int n);
```

Note: The strnset and strset functions are available for C++ programs. They are available for C only when the program defines the __cplusplus__strings__ macro.

Language Level: Extension

Threadsafe: Yes.

Locale Sensitive: The behavior of this function might be affected by the LC_CTYPE category of the current locale. For more information, see "Understanding CCSIDs and Locales" on page 524.

Description

strnicmp compares, at most, the first *n* characters of *string1* and *string2* without sensitivity to case.

The function operates on null terminated strings. The string arguments to the function are expected to contain a null character (\0) marking the end of the string.

Return Value

strnicmp returns a value indicating the relationship between the substrings, as follows:

Value	Meaning
Less than 0	substring1 less than substring2
0	substring1 equivalent to substring2
Greater than 0	substring1 greater than substring2

Example that uses strnicmp()

This example uses strnicmp to compare two strings.

```
#include <stdio.h>
#include <string.h>
int main(void)
{
    char *str1 = "THIS IS THE FIRST STRING";
    char *str2 = "This is the second string";
    int numresult;
    /* Compare the first 11 characters of str1 and str2
        without regard to case
    numresult = strnicmp(str1, str2, 11);
    if (numresult < 0)
        printf("String 1 is less than string2.\n");
    else
        if (numresult > 0)
            printf("String 1 is greater than string2.\n");
```

*/

```
else
         printf("The two strings are equivalent.\n");
   return 0;
}
```

The output should be:

The two strings are equivalent.

Related Information:

- "strcmp() Compare Strings" on page 359
- "strcmpi() Compare Strings Without Case Sensitivity" on page 361
- "stricmp() Compare Strings without Case Sensitivity" on page 373
- "strncmp() Compare Strings" on page 378
- "wcscmp() Compare Wide-Character Strings" on page 452
- "wcsncmp() Compare Wide-Character Strings" on page 463
- "<string.h>" on page 17

strnset - strset - Set Characters in String

Format

```
#include <string.h>
char *strnset(char *string, int c, size t n);
char *strset(char *string, int c);
```

Note: The strnset and strset functions are available for C++ programs. They are available for C only when the program defines the __cplusplus__strings__ macro.

Language Level: Extension

Threadsafe: Yes.

Description

strnset sets, at most, the first *n* characters of *string* to *c* (converted to a char). If *n* is greater than the length of string, the length of string is used in place of n. strset sets all characters of string, except the ending null character (\setminus 0), to c (converted to a char). For both functions, the string is a null-terminated string.

Return Value

Both strset and strnset return a pointer to the altered string. There is no error return value.

Example that uses strnset() and strset()

In this example, strnset sets not more than four characters of a string to the character 'x'. Then the strset function changes any non-null characters of the string to the character 'k'.

```
#include <stdio.h>
#include <string.h>
int main(void)
    char str[] = "abcdefghi";
    printf("This is the string: %s\n", str);
   printf("This is the string after strnset: %s\n", strnset((char*)str, 'x', 4));
printf("This is the string after strset: %s\n", strset((char*)str, 'k'));
    return 0;
```

The output should be:

```
This is the string: abcdefghi
This is the string after strnset: xxxxefghi
This is the string after strset: kkkkkkkkk
```

Related Information:

- "strchr() Search for Character" on page 358
- "strpbrk() Find Characters in String"
- "wcschr() Search for Wide Character" on page 451
- "wcspbrk() Locate Wide Characters in String" on page 467
- "<string.h>" on page 17

strpbrk() — Find Characters in String

Format

```
#include <string.h>
char *strpbrk(const char *string1, const char *string2);
```

Language Level: ANSI

Threadsafe: Yes.

Locale Sensitive: The behavior of this function might be affected by the LC_CTYPE category of the current locale. For more information, see "Understanding CCSIDs and Locales" on page 524.

Description

The strpbrk() function locates the first occurrence in the string pointed to by *string1* of any character from the string pointed to by *string2*.

Return Value

The strpbrk() function returns a pointer to the character. If *string1* and *string2* have no characters in common, a NULL pointer is returned.

Example that uses strpbrk()

This example returns a pointer to the first occurrence in the array *string* of either a or b.

- "strchr() Search for Character" on page 358
- "strcmp() Compare Strings" on page 359
- "strcspn() Find Offset of First Character Match" on page 364
- "strncmp() Compare Strings" on page 378
- "strrchr() Locate Last Occurrence of Character in String" on page 388
- "strspn() —Find Offset of First Non-matching Character" on page 389
- "wcschr() Search for Wide Character" on page 451
- "wcscspn() Find Offset of First Wide-Character Match" on page 456
- "wcspbrk() Locate Wide Characters in String" on page 467
- "wcsrchr() Locate Last Occurrence of Wide Character in String" on page 470
- "wcswcs() Locate Wide-Character Substring" on page 487
- "<string.h>" on page 17

strptime()— Convert String to Date/Time

Format

#include <time.h> char *strptime(const char *buf, const char *format, struct tm *tm);

Language Level: XPG4

Threadsafe: Yes.

Locale Sensitive: The behavior of this function might be affected by the LC_CTYPE, LC_TIME, and LC_TOD categories of the current locale. This function is not available when LOCALETYPE(*CLD) is specified on the compilation command. For more information, see "Understanding CCSIDs and Locales" on page 524.

Description

The strptime() function converts the character string pointed to by buf to values that are stored in the tm structure pointed to by tm, using the format specified by format.

The format contains zero or more directives. A directive contains either an ordinary character (not % or a white space), or a conversion specification. Each conversion specification is composed of a % character followed by one or more conversion characters, which specify the replacement required. There must be a white space or other delimiter in both buf and format to be guaranteed that the function will behave as expected. There must be a delimiter between two string-to-number conversions, or the first number conversion may convert characters that belong to the second conversion specifier.

Any whitespace (as specified by isspace()) encountered before a directive is scanned in either the format string or the input string will be ignored. A directive that is an ordinary character must exactly match the next scanned character in the input string. Case is relevant when matching ordinary character directives. If the ordinary character directive in the format string does not match the character in the input string, strptime is not successful. No more characters will be scanned.

Any other conversion specification is matched by scanning characters in the input string until a character that is not a possible character for that specification is found or until no more characters can be scanned. If the specification was string-to-number, the possible character range is +,- or a character specified by isdigit(). Number specifiers do not require leading zeros. If the specification needs to match a field in the current locale, scanning is repeated until a match is found. Case is ignored when matching fields in

the locale. If a match is found, the structure pointed to by tm will be updated with the corresponding locale information. If no match is found, strptime is not successful. No more characters will be scanned.

Missing fields in the tm structure may be filled in by strftime if given enough information. For example, if a date is given, tm_y day can be calculated.

Each standard conversion specification is replaced by appropriate characters as described in the following table:

Specifier	Meaning
%a	Name of day of the week, can be either the full name or an abbreviation.
%A	Same as %a.
%b	Month name, can be either the full name or an abbreviation.
%B	Same as %b.
%с	Date/time, in the format of the locale.
%C	Century number [00-99]. Calculates the year if a two-digit year is used.
%d	Day of the month [1–31].
%D	Date format, same as %m/%d/%y.
%e	Same as %d.
%g	2 digit year portion of ISO week date [00-99].
%G	4 digit year portion of ISO week date. Can be negative.
%h	Same as %b.
%Н	Hour in 24-hour format [0–23].
%I	Hour in 12-hour format [1-12].
%j	Day of the year [1-366].
%m	Month [1-12].
%M	Minute [0-59].
%n	Skip all whitespaces until a newline character is found.
%p	AM or PM string, used for calculating the hour if 12-hour format is used.
%r	Time in AM/PM format of the locale. If not available in the locale time format, defaults to the POSIX time AM/PM format: %I:%M:%S %p.
%R	24-hour time format without seconds, same as %H:%M.
%S	Second [00-61]. The range for seconds allows for a leap second and a double leap second.
%t	Skip all whitespaces until a tab character is found.
%T	24 hour time format with seconds, same as %H:%M:%S .
%u	Weekday [1–7]. Monday is 1 and Sunday is 7.
%U	Week number of the year [0-53], Sunday is the first day of the week. Used in calculating the day of the year.
%V	ISO week number of the year [1-53]. Monday is the first day of the week. If the week containing January 1st has four or more days in the new year, it is considered week 1. Otherwise, it is the last week of the previous year, and the next week is week 1 of the new year. Used in calculating the day of the year.
%w	Weekday [0 -6]. Sunday is 0.
%W	Week number of the year [0-53]. Monday is the first day of the week. Used in calculating the day of the year.
%x	Date in the format of the locale.

Specifier	Meaning
%X	Time in the format of the locale.
%y	2-digit year [0-99].
%Y	4-digit year. Can be negative.
%z	UTC offset. Output is a string with format +HHMM or -HHMM, where + indicates east of GMT, - indicates west of GMT, HH indicates the number of hours from GMT, and MM indicates the number of minutes from GMT.
%Z	Time zone name.
%%	% character.

Modified Conversion Specifiers

Some conversion specifiers can be modified by the E or O modifier characters to indicate that an alternate format or specification should be used. If a modified conversion specifier uses a field in the current locale that is unavailable, then the behavior will be as if the unmodified conversion specification were used. For example, if the *era* string is the empty string "", which means that *era* is unavailable, then %EY would act like %Y.

Specifier	Meaning
%Ec	Date/time for current era.
%EC	Era name.
%Ex	Date for current era.
%EX	Time for current era.
%Ey	Era year. This is the offset from the base year.
%EY	Year for the current era.
%Od	Day of the month using alternate digits.
%Oe	Same as %Od.
%ОН	Hour in 24-hour format using alternate digits.
%OI	Hour in 12-hour format using alternate digits.
%Om	Month using alternate digits.
%OM	Minutes using alternate digits.
%OS	Seconds using alternate digits.
%Ou	Day of the week using alternate digits. Monday is 1 and Sunday is 7.
%OU	Week number of the year using alternate digits. Sunday is the first day of the week.
%OV	ISO week number of the year using alternate digits. See %V for explanation of ISO week number.
%Ow	Weekday using alternate digit. Sunday is 0 and Saturday is 6.
%OW	Week number of the year using alternate digits. Monday is the first day of the week.
%Oy	2-digit year using alternate digits.
%OZ	Abbreviated time zone name.

Return Value

On successful completion, the strptime() function returns a pointer to the character following the last character parsed. Otherwise, a null pointer is returned. The value of errno may be set to **ECONVERT** (conversion error).

```
Example that uses strptime()
#include <stdio.h>
#include <locale.h>
#include <time.h>
int main(void)
   char buf[100];
   time_t t;
   struct tm *timeptr,result;
   setlocale(LC ALL,"/QSYS.LIB/EN US.LOCALE");
   t = time(NULL);
   timeptr = localtime(&t);
   strftime(buf, sizeof(buf), "%a %m/%d/%Y %r", timeptr);
   if(strptime(buf, "%a %m/%d/%Y %r",&result) == NULL)
         printf("\nstrptime failed\n");
  else
         printf("tm_hour: %d\n",result.tm hour);
         printf("tm min: %d\n",result.tm min);
         printf("tm sec: %d\n",result.tm_sec);
         printf("tm mon: %d\n",result.tm mon);
         printf("tm_mday: %d\n",result.tm_mday);
         printf("tm_year: %d\n",result.tm_year);
         printf("tm_yday: %d\n",result.tm_yday);
         printf("tm_wday: %d\n",result.tm_wday);
  }
  return 0;
/**********************************
    The output should be similar to:
    Tue 10/30/2001 10:59:10 AM
    tm hour: 10
    tm min: 59
    tm sec: 10
    tm mon: 9
    tm_mday: 30
    tm year: 101
    tm yday: 302
    tm wday: 2
```

- "asctime() Convert Time to Character String" on page 39
- "asctime_r() Convert Time to Character String (Restartable)" on page 41
- "ctime() Convert Time to Character String" on page 71
- "ctime64() Convert Time to Character String" on page 73
- "ctime64_r() Convert Time to Character String (Restartable)" on page 76
- "ctime_r() Convert Time to Character String (Restartable)" on page 74
- "gmtime() Convert Time" on page 160
- "gmtime64() Convert Time" on page 162
- "gmtime64_r() Convert Time (Restartable)" on page 166
- "gmtime_r() Convert Time (Restartable)" on page 164
- "localtime() Convert Time" on page 184
- "localtime64() Convert Time" on page 186
- "localtime64_r() Convert Time (Restartable)" on page 188

- "localtime_r() Convert Time (Restartable)" on page 187
- "setlocale() Set Locale" on page 338
- "strftime() Convert Date/Time to String" on page 369
- "time() Determine Current Time" on page 410
- "time64() Determine Current Time" on page 411
- "<time.h>" on page 18
- "wcsptime()— Convert Wide Character String to Date/Time" on page 468

strrchr() — Locate Last Occurrence of Character in String

Format

#include <string.h>
char *strrchr(const char *string, int c);

Language Level: ANSI

Threadsafe: Yes.

Locale Sensitive: The behavior of this function might be affected by the LC_CTYPE category of the current locale. For more information, see "Understanding CCSIDs and Locales" on page 524.

Description

The strrchr() function finds the last occurrence of c (converted to a character) in *string*. The ending null character is considered part of the *string*.

Return Value

The strrchr() function returns a pointer to the last occurrence of c in string. If the given character is not found, a NULL pointer is returned.

Example that uses strrchr()

This example compares the use of strchr() and strrchr(). It searches the string for the first and last occurrence of p in the string.

```
#include <stdio.h>
#include <string.h>
#define SIZE 40
int main(void)
 char buf[SIZE] = "computer program";
 char * ptr;
 int ch = 'p';
 /* This illustrates strchr */
 ptr = strchr( buf, ch );
 printf( "The first occurrence of %c in '%s' is '%s'\n", ch, buf, ptr );
 /* This illustrates strrchr */
 ptr = strrchr( buf, ch );
 printf( "The last occurrence of %c in '%s' is '%s'\n", ch, buf, ptr );
/****** Output should be similar to: *********
The first occurrence of p in 'computer program' is 'puter program'
The last occurrence of p in 'computer program' is 'program'
```

- "strchr() Search for Character" on page 358
- "strcmp() Compare Strings" on page 359
- "strcspn() Find Offset of First Character Match" on page 364
- "strncmp() Compare Strings" on page 378
- "strpbrk() Find Characters in String" on page 383
- "strspn() —Find Offset of First Non-matching Character"
- "<string.h>" on page 17

strspn() —Find Offset of First Non-matching Character

Format

```
#include <string.h>
size_t strspn(const char *string1, const char *string2);
```

Language Level: ANSI

Threadsafe: Yes.

Locale Sensitive: The behavior of this function might be affected by the LC_CTYPE category of the current locale. For more information, see "Understanding CCSIDs and Locales" on page 524.

Description

The strspn() function finds the first occurrence of a character in *string1* that is not contained in the set of characters that is specified by *string2*. The null character (\0) that ends *string2* is not considered in the matching process.

Return Value

The strspn() function returns the index of the first character found. This value is equal to the length of the initial substring of string1 that consists entirely of characters from string2. If string1 begins with a character not in string2, the strspn() function returns 0. If all the characters in string1 are found in string2, the length of string1 is returned.

Example that uses strspn()

This example finds the first occurrence in the array string of a character that is not an a, b, or c. Because the string in this example is cabbage, the strspn() function returns 5, the length of the segment of cabbage before a character that is not an a, b, or c.

```
#include <stdio.h>
#include <string.h>
int main(void)
 char * string = "cabbage";
 char * source = "abc";
 int index;
 index = strspn( string, "abc" );
 printf( "The first %d characters of \"%s\" are found in \"%s\"\n",
         index, string, source );
}
/****** Output should be similar to: *********
The first 5 characters of "cabbage" are found in "abc"
```

Related Information

- "strcat() Concatenate Strings" on page 357
- "strchr() Search for Character" on page 358
- "strcmp() Compare Strings" on page 359
- "strcpy() Copy Strings" on page 363
- "strcspn() Find Offset of First Character Match" on page 364
- "strpbrk() Find Characters in String" on page 383
- "strrchr() Locate Last Occurrence of Character in String" on page 388
- "wcschr() Search for Wide Character" on page 451
- "wcscspn() Find Offset of First Wide-Character Match" on page 456
- "wcspbrk() Locate Wide Characters in String" on page 467
- "wcsspn() Find Offset of First Non-matching Wide Character" on page 473
- "wcswcs() Locate Wide-Character Substring" on page 487
- "wcsrchr() Locate Last Occurrence of Wide Character in String" on page 470
- "<string.h>" on page 17

strstr() — Locate Substring

Format

```
#include <string.h>
char *strstr(const char *string1, const char *string2);
```

Language Level: ANSI

Threadsafe: Yes.

Description

The strstr() function finds the first occurrence of *string2* in *string1*. The function ignores the null character (\0) that ends *string2* in the matching process.

Return Value

The strstr() function returns a pointer to the beginning of the first occurrence of *string2* in *string1*. If *string2* does not appear in *string1*, the strstr() function returns NULL. If *string2* points to a string with zero length, the strstr() function returns *string1*.

Example that uses strstr()

This example locates the string "haystack" in the string "needle in a haystack".

Related Information

- "strchr() Search for Character" on page 358
- "strcmp() Compare Strings" on page 359
- "strcspn() Find Offset of First Character Match" on page 364
- "strncmp() Compare Strings" on page 378
- "strpbrk() Find Characters in String" on page 383
- "strrchr() Locate Last Occurrence of Character in String" on page 388
- "strspn() —Find Offset of First Non-matching Character" on page 389
- "wcschr() Search for Wide Character" on page 451
- "wcscspn() Find Offset of First Wide-Character Match" on page 456
- "wcspbrk() Locate Wide Characters in String" on page 467
- "wcsrchr() Locate Last Occurrence of Wide Character in String" on page 470
- "wcsspn() Find Offset of First Non-matching Wide Character" on page 473
- "wcswcs() Locate Wide-Character Substring" on page 487
- "<string.h>" on page 17

strtod() — strtof() — strtold — Convert Character String to Double, Float, and Long Double

Format

```
#include <stdlib.h>
double strtod(const char *nptr, char **endptr);
float strtof(const char *nptr, char **endptr);
long double strtold(const char *nptr, char **endptr);
```

Language Level: ANSI

Threadsafe: Yes.

Locale Sensitive: The behavior of these functions might be affected by the LC_CTYPE and LC_NUMERIC categories of the current locale. For more information, see "Understanding CCSIDs and Locales" on page 524.

Description

The strtod(), strtof(), and strtold() functions convert a character string to a double, float, or long double value. The parameter *nptr* points to a sequence of characters that can be interpreted as a numeric binary floating-point value. These functions stop reading the string at the first character that is not recognized as part of a number. This character can be the null character at the end of the string.

The strtod(), strtof(), and strtold() functions expect *nptr* to point to a string with the following form:



The first character that does not fit this form stops the scan. In addition, a sequence of INFINITY or NAN (ignoring case) is allowed.

Return Value

The strtod(), strtof(), and strtold() functions return the value of the floating-point number, except when the representation causes an underflow or overflow. For an overflow, strtof() returns HUGE_VALF or -HUGE_VALF; strtod() and strtold() return HUGE_VAL or -HUGE_VAL. For an underflow, all functions return 0.

In both cases, errno is set to ERANGE. If the string pointed to by nptr does not have the expected form, no conversion is performed and the value of nptr is stored in the object pointed to by endptr, provided that *endptr* is not a NULL pointer.

The strtod(), strtof(), and strtold() functions do not fail if a character other than a digit follows an E or e that is read as an exponent. For example, 100elf is converted to the floating-point value 100.0.

A character sequence of INFINITY (ignoring case) yields a value of INFINITY. A character value of NAN yields a Quiet Not-A-Number (NAN) value.

Example that uses strtod(), strtof(), and strtold()

This example converts the strings to double, float, and long double values. It prints the converted values and the substring that stopped the conversion.

```
#include <stdlib.h>
#include <stdio.h>
int main(void)
  char *string, *stopstring;
  double x;
  float f;
  long double ld;
  string = "3.1415926This stopped it";
  f = strtof(string, &stopstring);
 printf("string = %s\n", string);
 printf(" strtof = %f\n", f);
 printf("Stopped scan at \"%s\"\n\n", stopstring);
 string = "3.1415926This stopped it";
  x = strtod(string, &stopstring);
  printf("string = %s\n", string);
  printf("
             strtod = %f\n", x);
  printf("
            Stopped scan at %s\n\n", stopstring);
  string = "100ergs";
  x = strtod(string, &stopstring);
  printf("string = \"%s\"\n", string);
  printf("
            strtod = f\n'', x);
  printf("
            Stopped scan at \"%s\"\n\n", stopstring);
 string = "3.1415926This stopped it";
  ld = strtold(string, &stopstring);
  printf("string = %s\n", string);
  printf(" strtold = %lf\n", ld);
  printf(" Stopped scan at %s\n\n", stopstring);
  string = "100ergs";
  ld = strtold(string, &stopstring);
  printf("string = \"%s\"\n", string);
  printf("
             strtold = %lf\n", ld);
  printf("
             Stopped scan at \"%s\"\n\n", stopstring);
/****** Output should be similar to: *********
string = 3.1415926This stopped it
  strtof = 3.141593
  Stopped scan at This stopped it
string = "100ergs
  strtof = 100.000000
  Stopped scan at "erg
string = 3.1415926This stopped it
  strtod = 3.141593
  Stopped scan at This stopped it
string = "100ergs
  strtod = 100.000000
  Stopped scan at "erg
string = 3.1415926This stopped it
  strtold = 3.141593
  Stopped scan at This stopped it
string = "100ergs
  strtold = 100.000000
  Stopped scan at "erg
```

- "atof() Convert Character String to Float" on page 46
- "atoi() Convert Character String to Integer" on page 48
- "atol() atoll() Convert Character String to Long or Long Long Integer" on page 49
- "strtod32() strtod64() strtod128() Convert Character String to Decimal Floating-Point"
- "strtol() strtoll() Convert Character String to Long and Long Long Integer" on page 399
- "strtoul() strtoul() Convert Character String to Unsigned Long and Unsigned Long Long Integer" on page 401
- "wcstod() Convert Wide-Character String to Double" on page 475
- "wcstod32() wcstod64() wcstod128()— Convert Wide-Character String to Decimal Floating-Point" on page 477
- "<stdlib.h>" on page 17

strtod32() — strtod64() — strtod128() — Convert Character String to **Decimal Floating-Point**

Format

```
#include <stdlib.h>
Decimal32 strtod32(const char *nptr, char **endptr);
_Decimal64 strtod64(const char *nptr, char **endptr);
Decimal128 strtod132(const char *nptr, char **endptr);
```

Language Level: ANSI

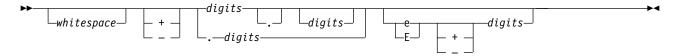
Threadsafe: Yes.

Locale Sensitive: The behavior of these functions might be affected by the LC_CTYPE and LC_NUMERIC categories of the current locale. For more information, see "Understanding CCSIDs and Locales" on page 524.

Description

The strtod32(), strtod64(), and strtod128() functions convert a character string to a single-precision, double-precision, or quad-precision decimal floating-point value. The parameter nptr points to a sequence of characters that can be interpreted as a numeric decimal floating-point value. These functions stop reading the string at the first character that is not recognized as part of a number. This character can be the null character at the end of the string. The *endptr* parameter is updated to point to this character, provided that *endptr* is not a NULL pointer.

The strtod32(), strtod64(), and strtod128() functions expect *nptr* to point to a string with the following form:



The first character that does not fit this form stops the scan. In addition, a sequence of INFINITY or NAN (ignoring case) is allowed.

Return Value

The strtod32(), strtod64(), and strtod128() functions return the value of the floating-point number, except when the representation causes an underflow or overflow. For an overflow, strtod32() returns HUGE_VAL_D32 or -HUGE_VAL_D32; strtod64() returns HUGE_VAL_D64 or -HUGE_VAL_D64; strtod128() returns HUGE_VAL_D128 or -HUGE_VAL_D128. For an underflow, all functions return +0.E0.

In both the overflow and underflow cases, errno is set to ERANGE. If the string pointed to by *nptr* does not have the expected form, a value of +0.E0 is returned and the value of *nptr* is stored in the object pointed to by *endptr*, provided that *endptr* is not a NULL pointer.

The strtod32(), strtod64(), and strtod128() functions do not fail if a character other than a digit follows an E or e that is read as an exponent. For example, 100elf is converted to the floating-point value 100.0.

A character sequence of INFINITY (ignoring case) yields a value of INFINITY. A character value of NAN yields a Quiet Not-A-Number (NaN) value.

If necessary, the return value is rounded using the rounding mode Round to Nearest, Ties to Even.

Example that uses strtod32(), strtod64(), and strtod128()

This example converts the strings to single-precision, double-precision, and quad-precision decimal floating-point values. It prints the converted values and the substring that stopped the conversion.

```
#include <stdlib.h>
#include <stdio.h>
int main(void)
    char *string, *stopstring;
    Decimal32 d32;
    Decimal64 d64;
    Decimal128 d128;
  string = "3.1415926This stopped it";
  d32 = strtod32(string, &stopstring);
   printf("string = %s\n", string);
   printf(" strtod32 = %Hf\n", d32);
  printf(" Stopped scan at %s\n\n", stopstring);
   string = "100ergs";
   d32 = strtod32(string, &stopstring);
   printf("string = \"%s\"\n", string);
   printf(" strtof = %Hf\n", d32);
   printf(" Stopped scan at \"%s\"\n\n", stopstring);
  string = "3.1415926This stopped it";
  d64 = strtod64(string, &stopstring);
  printf("string = %s\n", string);
  printf(" strtod = %Df\n", d64);
  printf(" Stopped scan at %s\n\n", stopstring);
   string = "100ergs";
   d64 = strtod64(string, &stopstring);
   printf("string = \"%s\"\n", string);
   printf(" strtod = %Df\n", d64);
  printf(" Stopped scan at \"%s\"\n\n", stopstring);
  string = "3.1415926This stopped it";
  d128 = strtod128(string, &stopstring);
   printf("string = %s\n", string);
   printf(" strtold = %DDf\n", d128);
   printf(" Stopped scan at %s\n\n", stopstring);
   string = "100ergs";
   d128 = strtod128(string, &stopstring);
  printf("string = \"%s\"\n", string);
  printf(" strtold = %DDf\n", d128);
  printf(" Stopped scan at \"%s\"\n\n", stopstring);
/****** Output should be similar to: *********
string = 3.1415926This stopped it
strtof = 3.141593
Stopped scan at This stopped it
string = "100ergs"
strtof = 100.000000
Stopped scan at "ergs"
string = 3.1415926This stopped it
 strtod= 3.141593
Stopped scan at This stopped it
string = "100ergs"
strtod = 100.000000
Stopped scan at "ergs"
```

```
string = 3.1415926This stopped it
  strtold = 3.141593
  Stopped scan at This stopped it

string = "100ergs"
  strtold = 100.000000
  Stopped scan at "ergs"

*/
```

- "atof() Convert Character String to Float" on page 46
- "atoi() Convert Character String to Integer" on page 48
- "atol() atoll() Convert Character String to Long or Long Long Integer" on page 49
- "strtod() strtof() strtold Convert Character String to Double, Float, and Long Double" on page 391
- "strtol() strtoll() Convert Character String to Long and Long Long Integer" on page 399
- "strtoul() strtoull() Convert Character String to Unsigned Long and Unsigned Long Long Integer" on page 401
- "wcstod() Convert Wide-Character String to Double" on page 475
- "wcstod32() wcstod64() wcstod128()— Convert Wide-Character String to Decimal Floating-Point" on page 477
- "<stdlib.h>" on page 17

strtok() — Tokenize String

Format

```
#include <string.h>
char *strtok(char *string1, const char *string2);
```

Language Level: ANSI

Threadsafe: No. Use strtok r() instead.

Locale Sensitive: The behavior of this function might be affected by the LC_CTYPE category of the current locale. For more information, see "Understanding CCSIDs and Locales" on page 524.

Description

The strtok() function reads *string1* as a series of zero or more tokens, and *string2* as the set of characters serving as delimiters of the tokens in *string1*. The tokens in *string1* can be separated by one or more of the delimiters from *string2*. The tokens in *string1* can be located by a series of calls to the strtok() function.

In the first call to the strtok() function for a given *string1*, the strtok() function searches for the first token in *string1*, skipping over leading delimiters. A pointer to the first token is returned.

When the strtok() function is called with a NULL *string1* argument, the next token is read from a stored copy of the last non-null *string1* parameter. Each delimiter is replaced by a null character. The set of delimiters can vary from call to call, so *string2* can take any value. Note that the initial value of *string1* is not preserved after the call to the strtok() function.

Note that the strtok() function writes data into the buffer. The function should be passed to a non-critical buffer containing the string to be tokenized because the buffer will be damaged by the strtok() function.

Return Value

The first time the strtok() function is called, it returns a pointer to the first token in *string1*. In later calls with the same token string, the strtok() function returns a pointer to the next token in the string. A NULL pointer is returned when there are no more tokens. All tokens are null-ended.

Note: The strtok() function uses an internal static pointer to point to the next token in the string being tokenized. A reentrant version of the strtok() function, strtok_r(), which does not use any internal static storage, can be used in place of the strtok() function.

Example that uses strtok()

Using a loop, this example gathers tokens, separated by commas, from a string until no tokens are left. The example prints the tokens, a string, of, and tokens.

```
#include <stdio.h>
#include <string.h>
int main(void)
  char *token, *string = "a string, of, ,tokens\0, after null terminator";
   /* the string pointed to by string is broken up into the tokens
      "a string", " of", " ", and "tokens" ; the null terminator (\0)
     is encountered and execution stops after the token "tokens"
  token = strtok(string, ",");
     printf("token: %s\n", token);
  while (token = strtok(NULL, ","));
/****** Output should be similar to: *********
token: a string
token: of
token:
token: tokens
*/
```

Related Information

- "strcat() Concatenate Strings" on page 357
- "strchr() Search for Character" on page 358
- "strcmp() Compare Strings" on page 359
- "strcpy() Copy Strings" on page 363
- "strcspn() Find Offset of First Character Match" on page 364
- "strspn() —Find Offset of First Non-matching Character" on page 389
- "strtok_r() Tokenize String (Restartable)"
- "<string.h>" on page 17

strtok_r() — Tokenize String (Restartable)

Format

Language Level: XPG4

Threadsafe: Yes.

Locale Sensitive: The behavior of this function might be affected by the LC_CTYPE category of the current locale. For more information, see "Understanding CCSIDs and Locales" on page 524.

Description

This function is the restartable version of strtok().

The strtok_r() function reads *string* as a series of zero or more tokens, and *seps* as the set of characters serving as delimiters of the tokens in *string*. The tokens in *string* can be separated by one or more of the delimiters from *seps*. The arguments *lasts* points to a user-provided pointer, which points to stored information necessary for the strtok_r() function to continue scanning the same string.

In the first call to the strtok_r() function for a given null-ended *string*, it searches for the first token in *string*, skipping over leading delimiters. It returns a pointer to the first character of the first token, writes a null character into *string* immediately following the returned token, and updates the pointer to which *lasts* points.

- To read the next token from *string*, call the strtok r() function with a NULL *string* argument. This
- causes the strtok_r() function to search for the next token in the previous token string. Each delimiter in
- the original *string* is replaced by a null character, and the pointer to which *lasts* points is updated. The set
- of delimiters in seps can vary from call to call, but lasts must remain unchanged from the previous call.
- When no tokens remain in *string*, a NULL pointer is returned.

Return Value

The first time the strtok_r() function is called, it returns a pointer to the first token in *string*. In later calls with the same token string, the strtok_r() function returns a pointer to the next token in the string. A NULL pointer is returned when there are no more tokens. All tokens are null-ended.

Related Information

- "strcat() Concatenate Strings" on page 357
- "strchr() Search for Character" on page 358
- "strcmp() Compare Strings" on page 359
- "strcpy() Copy Strings" on page 363
- "strcspn() Find Offset of First Character Match" on page 364
- "strspn() —Find Offset of First Non-matching Character" on page 389
- "strtok() Tokenize String" on page 397
- "<string.h>" on page 17

strtol() — strtoll() — Convert Character String to Long and Long Long Integer

```
Format (strtol())
#include <stdlib.h>
long int strtol(const char *nptr, char **endptr, int base);

Format (strtoll())
#include <stdlib.h>
long long int strtoll(char *string, char **endptr, int base);
```

Language Level: ANSI

Threadsafe: Yes.

Locale Sensitive: The behavior of these functions might be affected by the LC_CTYPE category of the current locale. For more information, see "Understanding CCSIDs and Locales" on page 524.

Description

The strtol() function converts a character string to a long integer value. The parameter *nptr* points to a sequence of characters that can be interpreted as a numeric value of type long int.

The strtoll() function converts a character string to a long long integer value. The parameter *nptr* points to a sequence of characters that can be interpreted as a numeric value of type long long int.

When you use these functions, the *nptr* parameter should point to a string with the following form:



If the base parameter is a value between 2 and 36, the subject sequence's expected form is a sequence of letters and digits representing an integer whose radix is specified by the base parameter. This sequence is optionally preceded by a positive (+) or negative (-) sign. Letters from a to z inclusive (either upper or lower case) are ascribed the values 10 to 35; only letters whose ascribed values are less than that of the base parameter are permitted. If the base parameter has a value of 16, the characters 0x or 0X optionally precede the sequence of letters and digits, following the positive (+) or negative (-) sign, if present.

If the value of the base parameter is 0, the string determines the base. After an optional leading sign a leading 0 indicates octal conversion, a leading 0x or 0X indicates hexadecimal conversion, and all other leading characters result in decimal conversion.

These functions scan the string up to the first character that is inconsistent with the base parameter. This character may be the null character ('\0') at the end of the string. Leading white-space characters are ignored, and an optional sign may precede the digits.

If the value of the *endptr* parameter is not null a pointer, a pointer to the character that ended the scan is stored in the value pointed to by endptr. If a value cannot be formed, the value pointed to by endptr is set to the *nptr* parameter

Return Value

If base has an invalid value (less than 0, 1, or greater than 36), errno is set to EINVAL and 0 is returned. The value pointed to by the *endptr* parameter is set to the value of the *nptr* parameter.

If the value is outside the range of representable values, errno is set to ERANGE. If the value is positive, the strtol() function will return LONG_MAX, and the strtoll() function will return LONGLONG_MAX. If the value is negative, the strtol() function will return LONG_MIN, and the strtoll() function will return LONGLONG_MIN.

If no characters are converted, the strtoll() and strtol() functions will set errno to EINVAL and 0 is returned. For both functions, the value pointed to by *endptr* is set to the value of the *nptr* parameter. Upon successful completion, both functions return the converted value.

Example that uses strtol()

This example converts the strings to a long value. It prints out the converted value and the substring that stopped the conversion.

```
#include <stdlib.h>
#include <stdio.h>
int main(void)
  char *string, *stopstring;
  long 1;
  int bs;
  string = "10110134932";
  printf("string = %s\n", string);
  for (bs = 2; bs <= 8; bs *= 2)
     1 = strtol(string, &stopstring, bs);
     printf(" strtol = %1d (base %d)\n", 1, bs);
     printf(" Stopped scan at %s\n\n", stopstring);
}
/****** Output should be similar to: *********
string = 10110134932
  strtol = 45 (base 2)
  Stopped scan at 34932
  strtol = 4423 (base 4)
  Stopped scan at 4932
```

Related Information

- "atof() Convert Character String to Float" on page 46
- "atoi() Convert Character String to Integer" on page 48
- "atol() atoll() Convert Character String to Long or Long Long Integer" on page 49
- "strtod() strtof() strtold Convert Character String to Double, Float, and Long Double" on page 391
- "strtod32() strtod64() strtod128() Convert Character String to Decimal Floating-Point" on page 394
- "strtoul() strtoull() Convert Character String to Unsigned Long and Unsigned Long Long Integer"
- "wcstol() wcstoll() Convert Wide Character String to Long and Long Long Integer" on page 480
- "<stdlib.h>" on page 17

strtoul() — strtoull() — Convert Character String to Unsigned Long and Unsigned Long Integer

```
Format (strtoul())
#include <stdlib.h>
unsigned long int strtoul(const char *nptr, char **endptr, int base);

Format (strtoull())
#include <stdlib.h>
unsigned long long int strtoull(char *string, char **endptr, int base);
```

Language Level: ANSI

Threadsafe: Yes.

Locale Sensitive: The behavior of these functions might be affected by the LC_CTYPE category of the current locale. For more information, see "Understanding CCSIDs and Locales" on page 524.

Description

The strtoul () function converts a character string to an unsigned long integer value. The parameter nptr points to a sequence of characters that can be interpreted as a numeric value of type unsigned long int.

The strtoull() function converts a character string to an unsigned long long integer value. The parameter *nptr* points to a sequence of characters that can be interpreted as a numeric value of type unsigned long long int.

When you use these functions, the *nptr* parameter should point to a string with the following form:



If the base parameter is a value between 2 and 36, the subject sequence's expected form is a sequence of letters and digits representing an integer whose radix is specified by the base parameter. This sequence is optionally preceded by a positive (+) or negative (-) sign. Letters from a to z inclusive (either upper or lower case) are ascribed the values 10 to 35. Only letters whose ascribed values are less than that of the base parameter are permitted. If the base parameter has a value of 16 the characters 0x or 0X optionally precede the sequence of letters and digits, following the positive (+) or negative (-) sign, if present.

If the value of the base parameter is 0, the string determines the base. After an optional leading sign a leading 0 indicates octal conversion, a leading 0x or 0X indicates hexadecimal conversion, and all other leading characters result in decimal conversion.

These functions scan the string up to the first character that is inconsistent with the base parameter. This character may be the null character ('\0') at the end of the string. Leading white-space characters are ignored, and an optional sign may precede the digits.

If the value of the *endptr* parameter is not null a pointer, a pointer to the character that ended the scan is stored in the value pointed to by endptr. If a value cannot be formed, the value pointed to by endptr is set to the *nptr* parameter.

Return Value

If base has an invalid value (less than 0, 1, or greater than 36), errno is set to EINVAL and 0 is returned. The value pointed to by the *endptr* parameter is set to the value of the *nptr* parameter.

If the value is outside the range of representable values, errno is set to ERANGE. The strtoul() function will return ULONG_MAX and the strtoull() function will return ULONGLONG_MAX.

If no characters are converted, the strtoull() function will set errno to EINVAL and 0 is returned. The strtoul () function will return 0 but will not set errno to EINVAL. In both cases the value pointed to by endptr is set to the value of the nptr parameter. Upon successful completion, both functions return the converted value.

Example that uses strtoul()

This example converts the string to an unsigned long value. It prints out the converted value and the substring that stopped the conversion.

```
#include <stdio.h>
#include <stdlib.h>
#define BASE 2
int main(void)
  char *string, *stopstring;
  unsigned long ul;
  string = "1000e13 e";
  printf("string = %s\n", string);
  ul = strtoul(string, &stopstring, BASE);
            strtoul = %ld (base %d)\n", ul, BASE);
  printf("
           Stopped scan at %s\n\n", stopstring);
/****** Output should be similar to: *********
string = 1000e13 e
  strtoul = 8 (base 2)
  Stopped scan at e13 e
```

Related Information

- "atof() Convert Character String to Float" on page 46
- "atoi() Convert Character String to Integer" on page 48
- "atol() atoll() Convert Character String to Long or Long Long Integer" on page 49
- "strtod() strtof() strtold Convert Character String to Double, Float, and Long Double" on page 391
- "strtod32() strtod64() strtod128() Convert Character String to Decimal Floating-Point" on page 394
- "strtol() strtoll() Convert Character String to Long and Long Long Integer" on page 399
- "wcstoul() wcstoull() Convert Wide Character String to Unsigned Long and Unsigned Long Long Integer" on page 485
- "<stdlib.h>" on page 17

strxfrm() — Transform String

Format

```
#include <string.h>
size_t strxfrm(char *string1, const char *string2, size_t count);
```

Language Level: ANSI

Threadsafe: Yes.

Locale Sensitive: The behavior of this function might be affected by the LC_CTYPE and LC_COLLATE categories of the current locale. For more information, see "Understanding CCSIDs and Locales" on page 524.

Description

The strxfrm() function transforms the string pointed to by string2 and places the result into the string pointed to by string1. The transformation is determined by the program's current locale. The transformed string is not necessarily readable, but can be used with the strcmp() or the strncmp() functions.

Return Value

The strxfrm() function returns the length of the transformed string, excluding the ending null character. If the returned value is greater than or equal to count, the contents of the transformed string are indeterminate.

If strxfrm() is unsuccessful, errno is changed. The value of errno may be set to EINVAL (the *string1* or string2 arguments contain characters which are not available in the current locale).

Example that uses strxfrm()

This example prompts the user to enter a string of characters, then uses strxfrm()to transform the string and return its length.

```
#include <stdio.h>
#include <string.h>
int main(void)
   char *string1, buffer[80];
   int length;
   printf("Type in a string of characters.\n ");
   string1 = gets(buffer);
   length = strxfrm(NULL, string1, 0);
  printf("You would need a %d element array to hold the string\n",length);
  printf("\n\n%s\n\n transformed according",string1);
  printf(" to this program's locale. \n");
}
```

Related Information

- "localeconv() Retrieve Information from the Environment" on page 180
- "setlocale() Set Locale" on page 338
- "strcmp() Compare Strings" on page 359
- "strcoll() Compare Strings" on page 362
- "strncmp() Compare Strings" on page 378
- "<string.h>" on page 17

swprintf() — Format and Write Wide Characters to Buffer

Format

```
#include <wchar.h>
int swprintf(wchar t *wcsbuffer, size t n,
             const wchar_t *format, argument-list);
```

Language Level: ANSI

Threadsafe: Yes.

Locale Sensitive: The behavior of this function might be affected by the LC_CTYPE and LC_NUMERIC categories of the current locale. The behavior might also be affected by the LC_UNI_CTYPE and LC_UNI_NUMERIC categories of the current locale if LOCALETYPE(*LOCALEUCS2) or

LOCALETYPE(*LOCALEUTF) is specified on the compilation command. This function is not available when LOCALETYPE(*CLD) is specified on the compilation command. For more information, see "Understanding CCSIDs and Locales" on page 524.

Wide Character Function: See "Wide Characters" on page 527 for more information.

Description

The swprintf() function formats and stores a series of wide characters and values into the wide-character buffer wesbuffer. The swprintf() function is equivalent to the sprintf() function, except that it operates on wide characters.

The value *n* specifies the maximum number of wide characters to be written, including the ending null character. The swprintf()function converts each entry in the argument-list according to the corresponding wide-character format specifier in format. The format has the same form and function as the format string for the printf() function, with the following exceptions:

- %c (without an l prefix) converts a character argument to wchar_t, as if by calling the mbtowc() function.
- %lc and %C copy a wchar_t to wchar_t. %#lc and %#C are equivalent to %lc and %C, respectively.
- %s (without an l prefix) converts an array of multibyte characters to an array of wchar_t, as if by calling the mbstowcs() function. The array is written up to, but not including, the ending null character, unless the precision specifies a shorter output.
- %ls and %S copy an array of wchar_t (no conversion). The array is written up to, but not including, the ending NULL character, unless the precision specifies a shorter output. %#ls and %#S are equivalent to %ls and %S, respectively.

Width and precision always are wide characters.

A null wide character is added to the end of the wide characters written; the null wide character is not counted as part of the returned value. If copying takes place between objects that overlap, the behavior is undefined.

Return Value

The swprintf() function returns the number of wide characters that are written to the output buffer, not counting the ending null wide character or a negative value if an error is encountered. If n or more wide characters are requested to be written, a negative value is returned.

The value of errno may be set to EINVAL, invalid argument.

Example that uses swprintf()

This example uses the swprintf() function to format and print several values to buffer.

- "printf() Print Formatted Characters" on page 228
- "sprintf() Print Formatted Data to Buffer" on page 351
- "vswprintf() Format and Write Wide Characters to Buffer" on page 438
- "<wchar.h>" on page 18

swscanf() — Read Wide Character Data

Format

```
#include <wchar.h>
int swscanf(const wchar_t *buffer, const wchar_t *format, argument-list);
```

Language Level: ANSI

Threadsafe: Yes.

Locale Sensitive: The behavior of this function might be affected by the LC_CTYPE and LC_NUMERIC categories of the current locale. The behavior might also be affected by the LC_UNI_CTYPE and LC_UNI_NUMERIC categories of the current locale if LOCALETYPE(*LOCALEUCS2) or LOCALETYPE(*LOCALEUTF) is specified on the compilation command. This function is not available when LOCALETYPE(*CLD) is specified on the compilation command. For more information, see "Understanding CCSIDs and Locales" on page 524.

Wide Character Function: See "Wide Characters" on page 527 for more information.

Description

The swscanf() function is equivalent of the fwscanf() function, except that the argument buffer specifies a wide string from which the input is to be obtained, rather than from a stream. Reaching the end of the wide string is equivalent to encountering end-of-file for the fwscanf() function.

Return Value

The swscanf() function returns the number of fields that were successfully converted and assigned. The return value does not include fields that were read but not assigned. The return value is EOF when the end of the string is encountered before anything is converted.

The value of errno may be set EINVAL, invalid argument.

Example that uses swscanf()

This example uses the swscanf() function to read various data from the string *ltokenstring*, and then displays that data.

```
#include <wchar.h>
#include <stdio.h>
wchar t *ltokenstring = L"15 12 14";
int i;
float fp;
char s[10];
char c;
int main(void)
   /* Input various data
                                                                    */
  swscanf(ltokenstring, L"%s %c%d%f", s, &c, &i, &fp);
   /* If there were no space between %s and %c,
   /* swscanf would read the first character following */
   /* the string, which is a blank space.
  printf("string = %s\n",s);
  printf("character = %c\n",c);
  printf("integer = %d\n",i);
  printf("floating-point number = %f\n",fp);
}
```

Related Information

- "fscanf() Read Formatted Data" on page 132
- "scanf() Read Data" on page 329
- "fwscanf() Read Data from Stream Using Wide Character" on page 146
- "wscanf() Read Data Using Wide-Character Format String" on page 503
- "sscanf() Read Data" on page 354
- "sprintf() Print Formatted Data to Buffer" on page 351
- "<wchar.h>" on page 18

system() — Execute a Command

Format

```
#include <stdlib.h>
int system(const char *string);
```

Language Level: ANSI

Threadsafe: Yes. However, the CL command processor and all CL commands are NOT threadsafe. Use this function with caution.

Description

The system() function passes the given string to the CL command processor for processing.

Return Value

If passed a non-NULL pointer to a string, the system() function passes the argument to the CL command processor. The system() function returns zero if the command is successful. If passed a NULL pointer to a string, system() returns -1, and the command processor is not called. If the command fails, system() returns 1. If the system() function fails, the global variable _EXCP_MSGID in <stddef.h> is set with the exception message ID. The exception message ID set within the _EXCP_MSGID variable is in job CCSID.

Example that uses system()

```
#include <stdlib.h>
int main(void)
{
  int result;

  /* A data area is created, displayed and deleted: */
  result = system("CRTDTAARA QTEMP/TEST TYPE(*CHAR) VALUE('Test')");
  result = system("DSPDTAARA TEST");
  result = system("DLTDTAARA TEST");
}
```

Related Information

- "exit() End Program" on page 88
- "<stdlib.h>" on page 17

tan() — Calculate Tangent

Format

```
#include <math.h>
double tan(double x);
```

Language Level: ANSI

Threadsafe: Yes.

Description

The tan() function calculates the tangent of x, where x is expressed in radians. If x is too large, a partial loss of significance in the result can occur and sets errno to ERANGE. The value of errno may also be set to EDOM.

Return Value

The tan() function returns the value of the tangent of x.

Example that uses tan()

This example computes x as the tangent of $\pi/4$.

- "acos() Calculate Arccosine" on page 38
- "asin() Calculate Arcsine" on page 42
- "atan() atan2() Calculate Arctangent" on page 44
- "cos() Calculate Cosine" on page 64
- "cosh() Calculate Hyperbolic Cosine" on page 65
- "sin() Calculate Sine" on page 347
- "sinh() Calculate Hyperbolic Sine" on page 348
- "tanh() Calculate Hyperbolic Tangent"
- "<math.h>" on page 8

tanh() — Calculate Hyperbolic Tangent

Format

#include <math.h>
double tanh(double x);

Language Level: ANSI

Threadsafe: Yes.

Description

The tanh() function calculates the hyperbolic tangent of x, where x is expressed in radians.

Return Value

The tanh() function returns the value of the hyperbolic tangent of x. The result of tanh() cannot have a range error.

Example that uses tanh()

This example computes x as the hyperbolic tangent of $\pi/4$.

- "acos() Calculate Arccosine" on page 38
- "asin() Calculate Arcsine" on page 42
- "atan() atan2() Calculate Arctangent" on page 44
- "cos() Calculate Cosine" on page 64
- "cosh() Calculate Hyperbolic Cosine" on page 65
- "sin() Calculate Sine" on page 347
- "sinh() Calculate Hyperbolic Sine" on page 348
- "tan() Calculate Tangent" on page 408
- "<math.h>" on page 8

time() — Determine Current Time

Format

```
#include <time.h>
time_t time(time_t *timeptr);
```

Language Level: ANSI

Threadsafe: Yes.

Description

The time() function determines the current calendar time, in seconds.

Note: Calendar time is the number of seconds that have elapsed since EPOCH, which is 00:00:00, January 1, 1970 Universal Coordinate Time (UTC).

Return Value

The time() function returns the current calendar time. The return value is also stored in the location that is given by *timeptr*. If *timeptr* is NULL, the return value is not stored. If the calendar time is not available, the value (time_t)(-1) is returned.

Example that uses time()

This example gets the time and assigns it to *ltime*. The ctime() function then converts the number of seconds to the current date and time. This example then prints a message giving the current time.

Related Information

- "asctime() Convert Time to Character String" on page 39
- "asctime_r() Convert Time to Character String (Restartable)" on page 41
- "ctime() Convert Time to Character String" on page 71
- "ctime64() Convert Time to Character String" on page 73
- "ctime64_r() Convert Time to Character String (Restartable)" on page 76
- "ctime_r() Convert Time to Character String (Restartable)" on page 74
- "gmtime() Convert Time" on page 160
- "gmtime64() Convert Time" on page 162
- "gmtime64_r() Convert Time (Restartable)" on page 166
- "gmtime_r() Convert Time (Restartable)" on page 164
- "localtime() Convert Time" on page 184
- "localtime64() Convert Time" on page 186
- "localtime64_r() Convert Time (Restartable)" on page 188
- "localtime_r() Convert Time (Restartable)" on page 187
- "mktime() Convert Local Time" on page 217
- "mktime64() Convert Local Time" on page 219
- "time64() Determine Current Time"
- "<time.h>" on page 18

time64() — Determine Current Time

Format

```
#include <time.h>
time64_t time64(time64_t *timeptr);
```

Language Level: ILE C Extension.

Threadsafe: Yes.

Description

The time64() function determines the current calendar time, in seconds.

Note: Calendar time is the number of seconds that have elapsed since EPOCH, which is 00:00:00, January 1, 1970 Universal Coordinate Time (UTC).

Return Value

The time64() function returns the current calendar time. The return value is also stored in the location that is given by *timeptr*. If *timeptr* is NULL, the return value is not stored. If the calendar time is not available, the value (time_t)(-1) is returned.

Example that uses time64()

This example gets the time and assigns it to *ltime*. The ctime64() function then converts the number of seconds to the current date and time. This example then prints a message giving the current time.

Related Information

- "asctime() Convert Time to Character String" on page 39
- "asctime_r() Convert Time to Character String (Restartable)" on page 41
- "ctime() Convert Time to Character String" on page 71
- "ctime64() Convert Time to Character String" on page 73
- "ctime_r() Convert Time to Character String (Restartable)" on page 74
- "ctime() Convert Time to Character String" on page 71
- "gmtime() Convert Time" on page 160
- "gmtime64() Convert Time" on page 162
- "gmtime64_r() Convert Time (Restartable)" on page 166
- "gmtime_r() Convert Time (Restartable)" on page 164
- "localtime() Convert Time" on page 184
- "localtime64() Convert Time" on page 186
- "localtime64 r() Convert Time (Restartable)" on page 188
- "localtime_r() Convert Time (Restartable)" on page 187
- "mktime() Convert Local Time" on page 217
- "mktime64() Convert Local Time" on page 219
- "time() Determine Current Time" on page 410
- "<time.h>" on page 18

tmpfile() — Create Temporary File

Format

```
#include <stdio.h>
FILE *tmpfile(void);
```

Language Level: ANSI

Threadsafe: Yes.

Description

The tmpfile() function creates a temporary binary file. The file is automatically removed when it is closed or when the program is ended.

The tmpfile() function opens the temporary file in wb+ mode.

Return Value

The tmpfile() function returns a stream pointer, if successful. If it cannot open the file, it returns a NULL pointer. On normal end (exit()), these temporary files are removed.

On the i5/OS Data Management system, the tmpfile() function creates a new file that is named QTEMP/QACXxxxx. If you specify the SYSIFCOPT(*IFSIO) option on the compilation command, the tmpfile() function creates a new file that is named /tmp/QACXaaaaaaa. At the end of the job, the file that is created with the filename from the tmpfile() function is discarded. You can use the remove() function to remove files.

Example that uses tmpfile()

This example creates a temporary file, and if successful, writes tmpstring to it. At program end, the file is removed.

```
#include <stdio.h>
FILE *stream;
char tmpstring[] = "This is the string to be temporarily written";
int main(void)

{
   if((stream = tmpfile()) == NULL)
        perror("Cannot make a temporary file");
   else
        fprintf(stream, "%s", tmpstring);
}
```

Related Information

- "fopen() Open Files" on page 109
- "<stdio.h>" on page 16

tmpnam() — Produce Temporary File Name

Format

```
#include <stdio.h>
char *tmpnam(char *string);
```

Language Level: ANSI

Threadsafe: Yes. However, using tmpnam(NULL) is NOT threadsafe.

Description

The tmpnam() function produces a valid file name that is not the same as the name of any existing file. It stores this name in *string*. If *string* is NULL, the tmpnam() function leaves the result in an internal static buffer. Any subsequent calls destroy this value. If *string* is not NULL, it must point to an array of at least L_tmpnam bytes. The value of L_tmpnam is defined in <stdio.h>.

The tmpnam() function produces a different name each time it is called within an activation group up to at least TMP_MAX names. For ILE C, TMP_MAX is 32 767. This is a theoretical limit; the actual number of files that can be opened at the same time depends on the available space in the system.

Return Value

The tmpnam() function returns a pointer to the name. If it cannot create a unique name then it returns NULL.

Example that uses tmpnam()

This example calls tmpnam() to produce a valid file name.

```
#include <stdio.h>
int main(void)
{
   char *name1;
   if ((name1 = tmpnam(NULL)) !=NULL)
        printf("%s can be used as a file name.\n", name1);
   else printf("Cannot create a unique file name\n");
}
```

Related Information

- "fopen() Open Files" on page 109
- "remove() Delete File" on page 273
- "<stdio.h>" on page 16

toascii() — Convert Character to Character Representable by ASCII

Format

```
#include <ctype.h>
int toascii(int c);
```

Threadsafe: Yes.

Locale Sensitive: The behavior of this function might be affected by the LC_CTYPE category of the current locale. This function is not available when LOCALETYPE(*CLD) is specified on the compilation command. For more information, see "Understanding CCSIDs and Locales" on page 524.

Description

The toascii() function determines to what character *c* would be mapped to in a 7–bit US-ASCII locale and returns the corresponding character encoding in the current locale.

Return Value

The toascii() function maps the character *c* according to a 7–bit US-ASCII locale and returns the corresponding character encoding in the current locale.

Example that uses toascii()

This example prints encodings of the 7-bit US-ASCII characters 0x7c to 0x82 are mapped to by toascii().

```
#include <stdio.h>
#include <ctype.h>
void main(void)
  int ch;
  for (ch=0x7c; ch<=0x82; ch++) {
   printf("toascii(%#04x) = %c\n", ch, toascii(ch));
}
/************And the output should be:*******************
toascii(0x7c) = 0
toascii(0x7d) = '
toascii(0x7e) = =
toascii(0x7f) = "
toascii(0x80) = X
toascii(0x81) = a
toascii(0x82) = b
```

Related Information

- "isascii() Test for Character Representable as ASCII Value" on page 170
- "<ctype.h>" on page 3

tolower() - toupper() - Convert Character Case

Format

```
#include <ctype.h>
int tolower(int C);
int toupper(int c);
```

Language Level: ANSI

Threadsafe: Yes.

Locale Sensitive: The behavior of these functions might be affected by the LC_CTYPE category of the current locale. For more information, see "Understanding CCSIDs and Locales" on page 524.

Description

The tolower() function converts the uppercase letter *C* to the corresponding lowercase letter.

The toupper() function converts the lowercase letter c to the corresponding uppercase letter.

Return Value

Both functions return the converted character. If the character c does not have a corresponding lowercase or uppercase character, the functions return c unchanged.

Example that uses toupper() and tolower()

This example uses the toupper() and tolower() functions to change characters between code 0 and code 7f.

```
#include <stdio.h>
#include <ctype.h>

int main(void)
{
   int ch;
   for (ch = 0; ch <= 0x7f; ch++)
    {
      printf("toupper=%#04x\n", toupper(ch));
      printf("tolower=%#04x\n", tolower(ch));
      putchar('\n');
      }
}</pre>
```

Related Information

- "isalnum() isxdigit() Test Integer Value" on page 168
- "towlower() –towupper() Convert Wide Character Case" on page 417
- "<ctype.h>" on page 3

towctrans() — Translate Wide Character

Format

```
#include <wctype.h>
wint_t towctrans(wint_t wc, wctrans_t desc);
```

Language Level: ANSI

Threadsafe: Yes.

Locale Sensitive: The behavior of this function might be affected by the LC_CTYPE category of the current locale if LOCALETYPE(*LOCALE) is specified on the compilation command. It might also be affected by the LC_UNI_CTYPE category of the current locale if either the LOCALETYPE(*LOCALEUCS2) or LOCALETYPE(*LOCALEUTF) option is specified on the compilation command. This function is not available when LOCALETYPE(*CLD) is specified on the compilation command. For more information, see "Understanding CCSIDs and Locales" on page 524.

Wide Character Function: See "Wide Characters" on page 527 for more information.

Description

The towctrans() function maps the wide character wc using the mapping that is described by desc.

A towctrans(wc, wctrans("tolower")) behaves in the same way as the call to the wide-character, case-mapping function towlower().

A towctrans (wc, wctrans ("toupper")) behaves in the same way as the call to the wide-character, case-mapping function towupper().

Return Value

The towctrans() function returns the mapped value of wc using the mapping that is described by desc.

Example that uses towctrans()

```
#include <stdio.h>
#include <stdlib.h>
#include <string.h>
#include <wchar.h>
#include <wctype.h>
int main()
   char *alpha = "abcdefghijklmnopqrstuvwxyz";
  char *tocase[2] = {"toupper", "tolower"};
  wchar t *wcalpha;
   int i, j;
  size_t alphalen;
   alphalen = strlen(alpha)+1;
  wcalpha = (wchar_t *)malloc(sizeof(wchar_t)*alphalen);
  mbstowcs(wcalpha, alpha, 2*alphalen);
   for (i=0; i<2; ++i) {
     printf("Input string: %ls\n", wcalpha);
      for (j=0; j<strlen(alpha); ++j) {
  wcalpha[j] = (wchar t)towctrans((wint t)wcalpha[j], wctrans(tocase[i]));
     printf("Output string: %ls\n", wcalpha);
     printf("\n");
   return 0;
```

Related Information

- "wctrans() —Get Handle for Character Mapping" on page 492
- "<wchar.h>" on page 18

towlower() -towupper() - Convert Wide Character Case

Format

```
#include <wctype.h>
wint_t towlower(wint_t wc);
wint_t towupper(wint_t wc);
```

Language Level: ANSI

Threadsafe: Yes.

Locale Sensitive: The behavior of these functions might be affected by the LC_CTYPE category of the current locale if LOCALETYPE(*LOCALE) is specified on the compilation command. The behavior of these functions might also be affected by the LC_UNI_CTYPE category of the current locale if either the LOCALETYPE(*LOCALEUCS2) or LOCALETYPE(*LOCALEUTF) option is specified on the compilation command. These functions are not available when LOCALETYPE(*CLD) is specified on the compilation command. For more information, see "Understanding CCSIDs and Locales" on page 524.

Wide Character Function: See "Wide Characters" on page 527 for more information.

Description

The towupper() function converts the lowercase character wc to the corresponding uppercase letter. The towlower() function converts the uppercase character wc to the corresponding lowercase letter.

Return Value

If wc is a wide character for which iswupper() (or iswlower()) is true and there is a corresponding wide character for which iswlower() (or iswupper()) is true, towlower() (or towupper()) returns the corresponding wide character. Otherwise, the argument is returned unchanged.

Example that uses towlower() and towupper()

This example uses towlower() and towupper() to convert characters between 0 and 0x7f.

```
#include <wctvpe.h>
#include <stdio.h>
int main(void)
     wint_t w_ch;
     for (w ch = 0; w ch \leftarrow 0xff; w ch++) {
        printf ("towupper : %#04x %#04x, ", w_ch, towupper(w_ch));
printf ("towlower : %#04x %#04x\n", w_ch, towlower(w_ch));
     return 0;
The output should be similar to:
towupper : 0xc1 0xc1, towlower : 0xc1 0x81
towupper: 0xc2 0xc2, towlower: 0xc2 0x82
towupper: 0xc3 0xc3, towlower: 0xc3 0x83
towupper: 0xc4 0xc4, towlower: 0xc4 0x84
towupper: 0xc5 0xc5, towlower: 0xc5 0x85
towupper: 0x81 0xc1, towlower: 0x81 0x81
towupper: 0x82 0xc2, towlower: 0x82 0x82
towupper: 0x83 0xc3, towlower: 0x83 0x83
towupper: 0x84 0xc4, towlower: 0x84 0x84
towupper: 0x85 0xc5, towlower: 0x85 0x85
```

Related Information

- "iswalnum() to iswxdigit() Test Wide Integer Value" on page 172
- "tolower() toupper() Convert Character Case" on page 415
- "<wctype.h>" on page 19

_ultoa - Convert Unsigned Long Integer to String

Format

```
#include <stdlib.h>
char *_ultoa(unsigned long value, char *string, int radix);
```

Note: The _ultoa function is supported only for C++, not for C.

Language Level: Extension

Threadsafe: Yes.

Description

_ultoa converts the digits of the given unsigned long *value* to a character string that ends with a null character and stores the result in *string*. The *radix* argument specifies the base of *value*; it must be in the range 2 to 36.

Note: The space allocated for *string* must be large enough to hold the returned string. The function can return up to 33 bytes including the null character (\0).

Return Value

_ultoa returns a pointer to *string*. There is no error return value.

When the string argument is NULL or the *radix* is outside the range 2 to 36, errno will be set to EINVAL.

Example that uses _ultoa()

This example converts the integer value 255 to a decimal, binary, and hexadecimal representation.

```
#include <stdio.h>
#include <stdlib.h>
int main(void)
{
    char buffer[35];
    char *p;
    p = _ultoa(255UL, buffer, 10);
    printf("The result of _ultoa(255) with radix of 10 is %s\n", p);
    p = _ultoa(255UL, buffer, 2);
    printf("The result of _ultoa(255) with radix of 2\n is %s\n", p);
    p = _ultoa(255UL, buffer, 16);
    printf("The result of _ultoa(255) with radix of 16 is %s\n", p);
    return 0;
}
```

The output should be:

```
The result of _ultoa(255) with radix of 10 is 255
The result of _ultoa(255) with radix of 2
   is 11111111
The result of ultoa(255) with radix of 16 is ff
```

Related Information

- "_gcvt Convert Floating-Point to String" on page 150
- "_itoa Convert Integer to String" on page 175
- "_ltoa Convert Long Integer to String" on page 191
- "<stdlib.h>" on page 17

ungetc() — Push Character onto Input Stream

Format

```
#include <stdio.h>
int ungetc(int c, FILE *stream);
```

Language Level: ANSI

Threadsafe: Yes.

Description

The ungetc() function pushes the unsigned character c back onto the given input stream. However, only one consecutive character is guaranteed to be pushed back onto the input stream if you call ungetc() consecutively. The stream must be open for reading. A subsequent read operation on the stream starts with c. The character c cannot be the EOF character.

Characters placed on the stream by ungetc() will be erased if fseek(), fsetpos(), rewind(), or fflush() is called before the character is read from the *stream*.

Return Value

The ungetc() function returns the integer argument c converted to an unsigned char, or EOF if c cannot be pushed back.

The value of errno may be set to:

Value Meaning

ENOTREAD

The file is not open for read operations.

EIOERROR

A non-recoverable I/O error occurred.

EIORECERR

A recoverable I/O error occurred.

The ungetc() function is not supported for files opened with type=record.

Example that uses ungetc()

In this example, the while statement reads decimal digits from an input data stream by using arithmetic statements to compose the numeric values of the numbers as it reads them. When a non-digit character appears before the end of the file, ungetc() replaces it in the input stream so that later input functions can process it.

Related Information

- "getc() getchar() Read a Character" on page 151
- "fflush() Write Buffer to File" on page 96

- "fseek() fseeko() Reposition File Position" on page 133
- "fsetpos() Set File Position" on page 136
- "putc() putchar() Write a Character" on page 238
- "rewind() Adjust Current File Position" on page 275
- "<stdio.h>" on page 16

ungetwc() — Push Wide Character onto Input Stream

Format

#include <wchar.h>
#include <stdio.h>
wint t ungetwc(wint t wc, FILE *stream);

Language Level: ANSI

Threadsafe: Yes.

Locale Sensitive: The behavior of this function might be affected by the LC_CTYPE category of the current locale. The behavior might also be affected by the LC_UNI_CTYPE category of the current locale if LOCALETYPE(*LOCALEUCS2) or LOCALETYPE(*LOCALEUTF) is specified on the compilation command. This function is not available when LOCALETYPE(*CLD) is specified on the compilation command. For more information, see "Understanding CCSIDs and Locales" on page 524.

Integrated File System Interface: This function is not available when SYSIFCOPT(*NOIFSIO) is specified on the compilation command.

Wide Character Function: See "Wide Characters" on page 527 for more information.

Description

The ungetwc() function pushes the wide character wc back onto the input stream. The pushed-back wide characters will be returned by subsequent reads on that stream in the reverse order of their pushing. A successful intervening call (on the stream) to a file positioning function (fseek(), fsetpos(), or rewind()) discards any pushed-back wide characters for the stream. The external storage corresponding to the stream is unchanged. There is always at least one wide character of push-back. If the value of wc is WEOF, the operation fails and the input stream is unchanged.

A successful call to the ungetwc() function clears the EOF indicator for the stream. The value of the file position indicator for the stream after reading or discarding all pushed-back wide characters is the same as it was before the wide characters were pushed back. However, only one consecutive wide character is guaranteed to be pushed back onto the input stream if you call ungetwc() consecutively.

For a text stream, the file position indicator is backed up by one wide character. This affects the ftell(), fflush(), fseek() (with SEEK_CUR), and fgetpos() function. For a binary stream, the position indicator is unspecified until all characters are read or discarded, unless the last character is pushed back, in which case the file position indicator is backed up by one wide character. This affects the ftell(), fseek() (with SEEK_CUR), fgetpos(), and fflush() function.

Return Value

The ungetwc() function returns the wide character pushed back after conversion, or WEOF if the operation fails.

Example that uses ungetwc()

```
#include <wchar.h>
#include <wctype.h>
#include <stdio.h>
#include <stdlib.h>
int main(void)
  FILE
              *stream;
  wint_t
              wc;
  wint_t
              wc2;
  unsigned int result = 0;
  if (NULL == (stream = fopen("ungetwc.dat", "r+"))) {
     printf("Unable to open file.\n");
     exit(EXIT_FAILURE);
  while (WEOF != (wc = fgetwc(stream)) && iswdigit(wc))
     result = result * 10 + wc - L'0';
  if (WEOF != wc)
                          /* Push the nondigit wide character back */
     ungetwc(wc, stream);
  /* get the pushed back character */
  if (WEOF != (wc2 = fgetwc(stream))) {
     if (wc != wc2) {
       printf("Subsequent fgetwc does not get the pushed back character.\n");
       exit(EXIT FAILURE);
     printf("The digits read are '%i'\n"
           "The character being pushed back is '%lc'", result, wc2);
  }
  return 0;
  /******************************
     Assuming the file ungetwc.dat contains:
     12345ABCDE67890XYZ
     The output should be similar to:
     The digits read are '12345'
     The character being pushed back is 'A'
  }
```

- "fflush() Write Buffer to File" on page 96
- "fseek() fseeko() Reposition File Position" on page 133
- "fsetpos() Set File Position" on page 136
- "getwc() Read Wide Character from Stream" on page 156
- "putwc() Write Wide Character" on page 241
- "ungetc() Push Character onto Input Stream" on page 419
- "<wchar.h>" on page 18

va_arg() - va_end() - va_start() - Access Function Arguments

Format

```
#include <stdarg.h>
var_type va_arg(va_list arg_ptr, var_type);
void va_end(va_list arg_ptr);
void va_start(va_list arg_ptr, variable_name);
```

Language Level: ANSI

Threadsafe: Yes.

Description

The va_arg(), va_end(), and va_start() functions access the arguments to a function when it takes a fixed number of required arguments and a variable number of optional arguments. You declare required arguments as ordinary parameters to the function and access the arguments through the parameter names.

va_start() initializes the *arg_ptr* pointer for subsequent calls to va_arg() and va_end().

The argument *variable_name* is the identifier of the rightmost named parameter in the parameter list (preceding , ...). Use va_start() before va_arg(). Corresponding va_start() and va_end() macros must be in the same function.

The va_arg() function retrieves a value of the given *var_type* from the location given by *arg_ptr*, and increases *arg_ptr* to point to the next argument in the list. The va_arg() function can retrieve arguments from the list any number of times within the function. The *var_type* argument must be one of int, long, decimal, double, struct, union, or pointer, or a typedef of one of these types.

The va_end() function is needed to indicate the end of parameter scanning.

Because it is not always possible for the called routine to determine how many arguments there are, the calling routine should communicate the number of arguments to the called routine. To determine the number of arguments, a routine can use a null pointer to signal the end of the list or pass the count of the optional arguments as one of the required arguments. The printf() function, for instance, can tell how many arguments there are through the *format-string* argument.

Return Value

The va_arg() function returns the current argument. The va_end and va_start() functions do not return a value.

Example that uses va_arg() - va_end() - va_start()

This example passes a variable number of arguments to a function, stores each argument in an array, and prints each argument.

```
#include <stdio.h>
#include <stdarg.h>
int vout(int max, ...);
int main(void)
  vout(3, "Sat", "Sun", "Mon");
printf("\n");
  vout(5, "Mon", "Tues", "Wed", "Thurs", "Fri");
int vout(int max, ...)
  va list arg_ptr;
   int args = 0;
  char *days[7];
  va_start(arg_ptr, max);
  while(args < max)
     days[args] = va_arg(arg_ptr, char *);
     printf("Day: %s \n", days[args++]);
   va_end(arg_ptr);
/******* Output should be similar to: *********
Day: Sat
Day: Sun
Day: Mon
Day: Mon
Day: Tues
Day: Wed
Day: Thurs
Day: Fri
```

- "vfprintf() Print Argument Data to Stream"
- "vprintf() Print Argument Data" on page 431
- "vfwprintf() Format Argument Data as Wide Characters and Write to a Stream" on page 427
- "vsprintf() Print Argument Data to Buffer" on page 435
- "<stdarg.h>" on page 14

vfprintf() — Print Argument Data to Stream

Format

```
#include <stdarg.h>
#include <stdio.h>
int vfprintf(FILE *stream, const char *format, va_list arg_ptr);
```

Language Level: ANSI

Threadsafe: Yes.

Locale Sensitive: The behavior of this function might be affected by the LC_CTYPE and LC_NUMERIC categories of the current locale. The behavior might also be affected by the LC_UNI_CTYPE category of the current locale if LOCALETYPE(*LOCALEUCS2) or LOCALETYPE(*LOCALEUTF) is specified on the

compilation command. This function is not available when LOCALETYPE(*CLD) is specified on the compilation command. For more information, see "Understanding CCSIDs and Locales" on page 524.

Description

The vfprintf() function formats and writes a series of characters and values to the output *stream*. The vfprintf() function works just like the fprintf() function, except that *arg_ptr* points to a list of arguments whose number can vary from call to call in the program. These arguments should be initialized by va_start for each call. In contrast, the fprintf() function can have a list of arguments, but the number of arguments in that list is fixed when you compile the program.

The vfprintf() function converts each entry in the argument list according to the corresponding format specifier in *format*. The *format* has the same form and function as the format string for the printf() function.

Return Value

If successful, vfprintf() returns the number of bytes written to *stream*. If an error occurs, the function returns a negative value.

Example that uses vfprintf()

This example prints out a variable number of strings to the file myfile.

Related Information

- "fprintf() Write Formatted Data to a Stream" on page 116
- "printf() Print Formatted Characters" on page 228
- "va_arg() va_end() va_start() Access Function Arguments" on page 422
- "vprintf() Print Argument Data" on page 431
- "vsprintf() Print Argument Data to Buffer" on page 435

- "vwprintf() Format Argument Data as Wide Characters and Print" on page 442
- "<stdarg.h>" on page 14
- "<stdio.h>" on page 16

vfscanf() — Read Formatted Data

Format

#include <stdarg.h>
#include <stdio.h>
int vfscanf(FILE *stream, const char *format, va list arg ptr);

Language Level: ANSI

Threadsafe: Yes.

Locale Sensitive: The behavior of this function might be affected by the LC_CTYPE and LC_NUMERIC categories of the current locale. The behavior might also be affected by the LC_UNI_CTYPE category of the current locale if LOCALETYPE(*LOCALEUCS2) or LOCALETYPE(*LOCALEUTF) is specified on the compilation command. This function is not available when LOCALETYPE(*CLD) is specified on the compilation command. For more information, see "Understanding CCSIDs and Locales" on page 524.

Description

The vfscanf() function reads data from a stream into locations specified by a variable number of arguments. The vfscanf() function works just like the fscanf()function, except that *arg_ptr* points to a list of arguments whose number can vary from call to call in the program. These arguments should be initialized by va_start for each call. In contrast, the fscanf() function can have a list of arguments, but the number of arguments in that list is fixed when you compile the program.

Each argument must be a pointer to a variable with a type that corresponds to a type specifier in format-string. The *format* has the same form and function as the format string for the scanf() function.

Return Value

The vfscanf() function returns the number of fields that were successfully converted and assigned. The return value does not include fields that were read but not assigned. The return value is EOF for an attempt to read at end-of-file if no conversion was performed. A return value of 0 means that no fields were assigned.

Example that uses vfscanf()

This example opens the file *myfile* for input, and then scans this file for a string, a long integer value, and a floating-point value.

```
#include <stdio.h>
#include <stdarg.h>
int vread(FILE *stream, char *fmt, ...)
int rc;
va list arg ptr;
va start(arg ptr, fmt);
rc = vfscanf(stream, fmt, arg_ptr);
va_end(arg_ptr);
return(rc);
#define MAX LEN 80
int main(void)
FILE *stream;
long 1;
float fp;
char s[MAX_LEN + 1];
stream = fopen("mylib/myfile", "r");
/* Put in various data. */
vread(stream, "%s", &s[0]);
vread(stream, "%ld", &l);
vread(stream, "%c", &c);
vread(stream, "%f", &fp);
printf("string = %s\n", s);
printf("long double = %ld\n", 1);
printf("char = %c\n", c);
printf("float = %f\n", fp);
/******* If myfile contains ***********
****** abcdefghijklmnopgrstuvwxyz 343.2 *******
****** expected output is: **********
string = abcdefghijklmnopqrstuvwxyz
long double = 343
char = .
float = 2.000000
Related Information
• "fprintf() — Write Formatted Data to a Stream" on page 116
• "fscanf() — Read Formatted Data" on page 132
• "fwscanf() — Read Data from Stream Using Wide Character" on page 146
• "scanf() — Read Data" on page 329
• "sscanf() — Read Data" on page 354
```

- "swscanf() Read Wide Character Data" on page 406
- "wscanf() Read Data Using Wide-Character Format String" on page 503
- "<stdio.h>" on page 16

vfwprintf() — Format Argument Data as Wide Characters and Write to a Stream

Format

```
#include <stdarg.h>
#include <stdio.h>
#include <wchar.h>
int vfwprintf(FILE *stream, const wchar_t *format, va_list arg);
```

Language Level: ANSI

Threadsafe: Yes.

Locale Sensitive: The behavior of this function might be affected by the LC_CTYPE and LC_NUMERIC categories of the current locale. The behavior might also be affected by the LC_UNI_CTYPE and LC_UNI_NUMERIC categories of the current locale if LOCALETYPE(*LOCALEUCS2) or LOCALETYPE(*LOCALEUTF) is specified on the compilation command. This function is not available when LOCALETYPE(*CLD) is specified on the compilation command. For more information, see "Understanding CCSIDs and Locales" on page 524.

Integrated File System Interface: This function is not available when SYSIFCOPT(*NOIFSIO) is specified on the compilation command.

Wide Character Function: See "Wide Characters" on page 527 for more information.

Description

The vfwprintf() function is equivalent to the fwprintf() function, except that the variable argument list is replaced by arg, which the va_start macro (and possibly subsequent va_arg calls) will have initialized. The vfwprintf() function does not invoke the va_end macro.

Because the functions vfwprintf(), vswprintf(), and vwprintf()invoke the va arg macro, the value of arg after the return is unspecified.

Return Value

The vfwprintf() function returns the number of wide characters that are written to the output buffer, not counting the ending null wide character or a negative value if an error was encountered. If n or more wide characters are requested to be written, a negative value is returned.

Example that uses vfwprintf()

This example prints the wide character a to a file. The printing is done from the vout () function, which takes a variable number of arguments and uses vfwprintf() to print them to a file.

```
#include <wchar.h>
#include <stdarg.h>
#include <locale.h>
void vout (FILE *stream, wchar t *fmt, ...);
const char ifs_path [] = "tmp/myfile";
int main(void) {
 FILE *stream;
 wchar_t format [] = L"%1c";
 setlocale(LC ALL, "POSIX");
  if ((stream = fopen (ifs_path, "w")) == NULL) {
   printf("Could not open file.\n");
   return (-1);
 vout (stream, format, L'a');
 fclose (stream);
 /****************
   The contents of output file tmp/myfile.dat should
   be a wide char 'a' which in the "POSIX" locale
   is '0081'x.
```

```
*/
return (0);

void vout (FILE *stream, wchar_t *fmt, ...)

va_list arg_ptr;
va_start (arg_ptr, fmt);
vfwprintf (stream, fmt, arg_ptr);
va_end (arg_ptr);
}
```

- "printf() Print Formatted Characters" on page 228
- "fprintf() Write Formatted Data to a Stream" on page 116
- "vfprintf() Print Argument Data to Stream" on page 424
- "vprintf() Print Argument Data" on page 431
- "btowc() Convert Single Byte to Wide Character" on page 53
- "mbrtowc() Convert a Multibyte Character to a Wide Character (Restartable)" on page 200
- "fwprintf() Format Data as Wide Characters and Write to a Stream" on page 142
- "vswprintf() Format and Write Wide Characters to Buffer" on page 438
- "vwprintf() Format Argument Data as Wide Characters and Print" on page 442
- "<stdarg.h>" on page 14
- "<stdio.h>" on page 16
- "<wchar.h>" on page 18

vfwscanf() — Read Formatted Wide Character Data

Format

```
#include <stdarg.h>
#include <stdio.h>
int vfwscanf(FILE *stream, const wchar_t *format, va_list arg_ptr);
```

Language Level: ANSI

Threadsafe: Yes.

Locale Sensitive: The behavior of this function might be affected by the LC_CTYPE and LC_NUMERIC categories of the current locale. The behavior might also be affected by the LC_UNI_CTYPE and LC_UNI_NUMERIC categories of the current locale if LOCALETYPE(*LOCALEUCS2) or LOCALETYPE(*LOCALEUTF) is specified on the compilation command. This function is not available when LOCALETYPE(*CLD) is specified on the compilation command. For more information, see "Understanding CCSIDs and Locales" on page 524.

Integrated File System Interface: See "Wide Characters" on page 527 for more information.

Wide Character Function: This function is not available when SYSIFCOPT(*NOIFSIO) is specified on the compilation command.

Description

The vfwscanf() function reads wide data from a stream into locations specified by a variable number of arguments. The vfwscanf() function works just like the fwscanf() function, except that *arg_ptr* points to a list of arguments whose number can vary from call to call in the program. These arguments should be initialized by va_start for each call. In contrast, the fwscanf() function can have a list of arguments, but the number of arguments in that list is fixed when you compile the program.

Each argument must be a pointer to a variable with a type that corresponds to a type specifier in format-string. The *format* has the same form and function as the format string for the fwscanf() function.

Return Value

The vfwscanf() function returns the number of fields that were successfully converted and assigned. The return value does not include fields that were read but not assigned. The return value is EOF for an attempt to read at end-of-file if no conversion was performed. A return value of 0 means that no fields were assigned.

Example that uses vfwscanf()

This example opens the file *myfile* for input, and then scans this file for a string, a long integer value, and a floating-point value.

```
#include <stdio.h>
#include <stdarg.h>
#include <wchar.h>
int vread(FILE *stream, wchar t *fmt, ...)
int rc;
va list arg ptr;
va_start(arg_ptr, fmt);
rc = vfwscanf(stream, fmt, arg_ptr);
va end(arg ptr);
return(rc);
#define MAX LEN 80
int main(void)
FILE *stream;
long 1;
float fp;
char s[MAX LEN + 1];
char c;
stream = fopen("mylib/myfile", "r");
/* Put in various data. */
vread(stream, L"%s", &s [0]);
vread(stream, L"%ld", &l);
vread(stream, L"%c", &c);
vread(stream, L"%f", &fp);
printf("string = %s\n", s);
printf("long double = %ld\n", 1);
printf("char = %c\n", c);
printf("float = %f\n", fp);
/****** If myfile contains ***********
****** abcdefghijklmnopqrstuvwxyz 343.2 ********
******* expected output is: **********
string = abcdefghijklmnopqrstuvwxyz
long double = 343
char = .
float = 2.000000
*/
```

- "fscanf() Read Formatted Data" on page 132
- "fwprintf() Format Data as Wide Characters and Write to a Stream" on page 142
- "fwscanf() Read Data from Stream Using Wide Character" on page 146
- "scanf() Read Data" on page 329
- "sscanf() Read Data" on page 354
- "swprintf() Format and Write Wide Characters to Buffer" on page 404
- "swscanf() Read Wide Character Data" on page 406
- "vfscanf() Read Formatted Data" on page 426
- "vfwscanf() Read Formatted Wide Character Data" on page 429
- "vscanf() Read Formatted Data" on page 432
- "vsscanf() Read Formatted Data" on page 436
- "vswscanf() Read Formatted Wide Character Data" on page 440
- "vwscanf() Read Formatted Wide Character Data" on page 444
- "wprintf() Format Data as Wide Characters and Print" on page 502
- "wscanf() Read Data Using Wide-Character Format String" on page 503
- "<wchar.h>" on page 18

vprintf() — Print Argument Data

Format

#include <stdarg.h>
#include <stdio.h>
int vprintf(const char *format, va list arg ptr);

Language Level: ANSI

Threadsafe: Yes.

Locale Sensitive: The behavior of this function might be affected by the LC_CTYPE and LC_NUMERIC categories of the current locale. The behavior might also be affected by the LC_UNI_CTYPE category of the current locale if LOCALETYPE(*LOCALEUCS2) or LOCALETYPE(*LOCALEUTF) is specified on the compilation command. For more information, see "Understanding CCSIDs and Locales" on page 524.

Description

The vprintf() function formats and prints a series of characters and values to stdout. The vprintf() function works just like the printf()function, except that arg_ptr points to a list of arguments whose number can vary from call to call in the program. These arguments should be initialized by va_start for each call. In contrast, the printf() function can have a list of arguments, but the number of arguments in that list is fixed when you compile the program.

The vprintf() function converts each entry in the argument list according to the corresponding format specifier in *format*. The *format* has the same form and function as the format string for the printf() function.

Return Value

If successful, the vprintf() function returns the number of bytes written to stdout. If an error occurs, the vprintf() function returns a negative value. The value of errno may be set to ETRUNC.

Example that uses vprintf()

This example prints out a variable number of strings to stdout.

```
#include <stdarg.h>
#include <stdio.h>
void vout(char *fmt, ...);
char fmt1 [] = "%s %s %s %s %s \n";
int main(void)
  FILE *stream;
  stream = fopen("mylib/myfile", "w");
  vout(fmt1, "Mon", "Tues", "Wed", "Thurs", "Fri");
void vout(char *fmt, ...)
  va list arg ptr;
  va_start(arg_ptr, fmt);
  vprintf(fmt, arg ptr);
  va_end(arg_ptr);
/******* Output should be similar to: ********
Mon Tues Wed Thurs Fri
```

Related Information

- "printf() Print Formatted Characters" on page 228
- "va_arg() va_end() va_start() Access Function Arguments" on page 422
- "vfprintf() Print Argument Data to Stream" on page 424
- "vsprintf() Print Argument Data to Buffer" on page 435
- "<stdarg.h>" on page 14
- "<stdio.h>" on page 16

vscanf() — Read Formatted Data

Format

```
#include <stdarg.h>
#include <stdio.h>
int vscanf(const char *format, va list arg ptr);
```

Language Level: ANSI

Threadsafe: Yes.

Locale Sensitive: The behavior of this function might be affected by the LC_CTYPE and LC_NUMERIC categories of the current locale. The behavior might also be affected by the LC_UNI_CTYPE category of the current locale if LOCALETYPE(*LOCALEUCS2) or LOCALETYPE(*LOCALEUTF) is specified on the compilation command. For more information, see "Understanding CCSIDs and Locales" on page 524.

Description

The vscanf() function reads data from stdin into locations specified by a variable number of arguments. The vscanf() function works just like the scanf() function, except that arg_ptr points to a list of arguments whose number can vary from call to call in the program. These arguments should be

initialized by va_start for each call. In contrast, the scanf() function can have a list of arguments, but the number of arguments in that list is fixed when you compile the program.

Each argument must be a pointer to a variable with a type that corresponds to a type specifier in format-string. The *format* has the same form and function as the format string for the scanf() function.

Return Value

The vscanf() function returns the number of fields that were successfully converted and assigned. The return value does not include fields that were read but not assigned. The return value is EOF for an attempt to read at end-of-file if no conversion was performed. A return value of 0 means that no fields were assigned.

Example that uses vscanf()

This example uses the vscanf() function to read an integer, a floating-point value, a character, and a string from stdin and then displays these values.

```
#include <stdio.h>
#include <stdarg.h>
int vread(char *fmt, ...)
int rc;
va_list arg_ptr;
va_start(arg_ptr, fmt);
rc = vscanf(fmt, arg_ptr);
va end(arg_ptr);
return(rc);
int main(void)
int i, rc;
float fp;
char c, s[81];
printf("Enter an integer, a real number, a character "
"and a string : n");
rc = vread("%d %f %c %s", &i, &fp, &c, s);
if (rc != 4)
 printf("Not all fields are assigned\n");
 printf("integer = %d\n", i);
 printf("real number = %f\n", fp);
 printf("character = %c\n", c);
 printf("string = %s\n",s);
/******* If input is: 12 2.5 a yes, ***********
****** then output should be similar to: ********
Enter an integer, a real number, a character and a string :
integer = 12
real number = 2.500000
character = a
string = yes
*/
```

Related Information

- "fscanf() Read Formatted Data" on page 132
- "fwprintf() Format Data as Wide Characters and Write to a Stream" on page 142
- "fwscanf() Read Data from Stream Using Wide Character" on page 146

- "scanf() Read Data" on page 329
- "sscanf() Read Data" on page 354
- "swprintf() Format and Write Wide Characters to Buffer" on page 404
- "swscanf() Read Wide Character Data" on page 406
- "vfscanf() Read Formatted Data" on page 426
- "vfwscanf() Read Formatted Wide Character Data" on page 429
- "vscanf() Read Formatted Data" on page 432
- "vsscanf() Read Formatted Data" on page 436
- "vswscanf() Read Formatted Wide Character Data" on page 440
- "vwscanf() Read Formatted Wide Character Data" on page 444
- "wprintf() Format Data as Wide Characters and Print" on page 502
- "wscanf() Read Data Using Wide-Character Format String" on page 503
- "<wchar.h>" on page 18

vsnprintf() — Print Argument Data to Buffer

Format

```
#include <stdarg.h>
#include <stdio.h>
int vsnprintf(char *target-string, size_t n, const char *format, va_list arg_ptr);
```

Language Level: ANSI

Threadsafe: Yes.

Locale Sensitive: The behavior of this function might be affected by the LC_CTYPE and LC_NUMERIC categories of the current locale. The behavior might also be affected by the LC_UNI_CTYPE category of the current locale if LOCALETYPE(*LOCALEUCS2) or LOCALETYPE(*LOCALEUTF) is specified on the compilation command. For more information, see "Understanding CCSIDs and Locales" on page 524.

Description

The vsnprintf() function formats and stores a series of characters and values in the buffer target-string. The vsnprintf() function works just like the snprintf() function, except that arg_ptr points to a list of arguments whose number can vary from call to call in the program. These arguments should be initialized by the va_start function for each call. In contrast, the snprintf() function can have a list of arguments, but the number of arguments in that list is fixed when you compile the program.

The vsnprintf() function converts each entry in the argument list according to the corresponding format specifier in *format*. The *format* has the same form and function as the format string for the printf() function.

Return Value

The vsnprintf() function returns the number of bytes that are written in the array, not counting the ending null character.

Example that uses vsnprintf()

This example assigns a variable number of strings to *string* and prints the resultant string. #include <stdarg.h> #include <stdio.h>

- "printf() Print Formatted Characters" on page 228
- "sprintf() Print Formatted Data to Buffer" on page 351
- "snprintf() Print Formatted Data to Buffer" on page 349
- "va_arg() va_end() va_start() Access Function Arguments" on page 422
- "vfprintf() Print Argument Data to Stream" on page 424
- "vsprintf() Print Argument Data to Buffer"
- "<stdarg.h>" on page 14
- "<stdio.h>" on page 16

vsprintf() — Print Argument Data to Buffer

Format

```
#include <stdarg.h>
#include <stdio.h>
int vsprintf(char *target-string, const char *format, va_list arg_ptr);
```

Language Level: ANSI

Threadsafe: Yes.

Locale Sensitive: The behavior of this function might be affected by the LC_CTYPE and LC_NUMERIC categories of the current locale. The behavior might also be affected by the LC_UNI_CTYPE category of the current locale if LOCALETYPE(*LOCALEUCS2) or LOCALETYPE(*LOCALEUTF) is specified on the compilation command. For more information, see "Understanding CCSIDs and Locales" on page 524.

Description

The vsprintf() function formats and stores a series of characters and values in the buffer *target-string*. The vsprintf() function works just like the sprintf() function, except that *arg_ptr* points to a list of arguments whose number can vary from call to call in the program. These arguments should be initialized by the va_start function for each call. In contrast, the sprintf() function can have a list of arguments, but the number of arguments in that list is fixed when you compile the program.

The vsprintf() function converts each entry in the argument list according to the corresponding format specifier in *format*. The *format* has the same form and function as the format string for the printf() function.

Return Value

If successful, the vsprintf() function returns the number of bytes written to *target-string*. If an error occurs, the vsprintf() function returns a negative value.

Example that uses vsprintf()

This example assigns a variable number of strings to string and prints the resultant string.

```
#include <stdarg.h>
#include <stdio.h>
void vout(char *string, char *fmt, ...);
char fmt1 [] = "%s %s %s\n";
int main(void)
  char string[100];
  vout(string, fmt1, "Sat", "Sun", "Mon");
  printf("The string is: %s\n", string);
void vout(char *string, char *fmt, ...)
  va list arg ptr;
  va_start(arg_ptr, fmt);
  vsprintf(string, fmt, arg ptr);
  va_end(arg_ptr);
/****** Output should be similar to: *********
The string is: Sat Sun Mon
*/
```

Related Information

- "printf() Print Formatted Characters" on page 228
- "sprintf() Print Formatted Data to Buffer" on page 351
- "va_arg() va_end() va_start() Access Function Arguments" on page 422
- "vfprintf() Print Argument Data to Stream" on page 424
- "vprintf() Print Argument Data" on page 431
- "vswprintf() Format and Write Wide Characters to Buffer" on page 438
- "<stdarg.h>" on page 14
- "<stdio.h>" on page 16

vsscanf() — Read Formatted Data

Format

```
#include <stdarg.h>
#include <stdio.h>
int vsscanf(const char *buffer, const char *format, va_list arg_ptr);
```

Language Level: ANSI

Threadsafe: Yes.

Locale Sensitive: The behavior of this function might be affected by the LC_CTYPE and LC_NUMERIC categories of the current locale. The behavior might also be affected by the LC_UNI_CTYPE category of the current locale if LOCALETYPE(*LOCALEUCS2) or LOCALETYPE(*LOCALEUTF) is specified on the compilation command. For more information, see "Understanding CCSIDs and Locales" on page 524.

Description

The vsscanf() function reads data from a buffer into locations specified by a variable number of arguments. The vsscanf() function works just like the sscanf() function, except that *arg_ptr* points to a list of arguments whose number can vary from call to call in the program. These arguments should be initialized by va_start for each call. In contrast, the sscanf() function can have a list of arguments, but the number of arguments in that list is fixed when you compile the program.

Each argument must be a pointer to a variable with a type that corresponds to a type specifier in format-string. The *format* has the same form and function as the format string for the scanf() function.

Return Value

The vsscanf() function returns the number of fields that were successfully converted and assigned. The return value does not include fields that were read but not assigned. The return value is EOF for an attempt to read at end-of-file if no conversion was performed. A return value of 0 means that no fields were assigned.

Example that uses vsscanf()

This example uses vsscanf() to read various data from the string tokenstring and then displays that data.

```
#include <stdio.h>
#include <stdarg.h>
#include <stddef.h>
int vread(const char *buffer, char *fmt, ...)
int rc;
va list arg_ptr;
va_start(arg_ptr, fmt);
rc = vsscanf(buffer, fmt, arg_ptr);
va end(arg ptr);
return(rc);
int main(void)
char *tokenstring = "15 12 14";
wchar_t * idestring = L"ABC Z";
wchar t ws[81];
wchar_t wc;
int i;
float fp;
char s[81];
char c;
/* Input various data */
/* In the first invocation of vsscanf, the format string is */
/* "%s %c%d%f". If there were no space between %s and %c, */
/* vsscanf would read the first character following the */
/* string, which is a blank space. */
vread(tokenstring, "%s %c%d%f", s, &c, &i, &fp);
vread((char *) idestring, "%S %C", ws,&wc);
 /* Display the data */
printf("\nstring = %s\n",s);
printf("character = %c\n",c);
printf("integer = %d\n",i);
printf("floating-point number = %f\n",fp);
printf("wide-character string = %S\n", ws);
printf("wide-character = %C\n", wc);
/******* Output should be similar to: *********
string = 15
character = 1
integer = 2
floating-point number = 14.000000
wide-character string = ABC
wide-character = Z
Related Information
```

- "fscanf() Read Formatted Data" on page 132
- "fwscanf() Read Data from Stream Using Wide Character" on page 146
- "scanf() Read Data" on page 329
- "sscanf() Read Data" on page 354
- "sprintf() Print Formatted Data to Buffer" on page 351
- "<stdio.h>" on page 16
- "swscanf() Read Wide Character Data" on page 406
- "wscanf() Read Data Using Wide-Character Format String" on page 503

vswprintf() — Format and Write Wide Characters to Buffer

Format

Language Level: ANSI

Threadsafe: Yes.

Locale Sensitive: The behavior of this function might be affected by the LC_CTYPE and LC_NUMERIC categories of the current locale. It might also be affected by the LC_UNI_CTYPE and LC_UNI_NUMERIC categories of the current locale if LOCALETYPE(*LOCALEUCS2) or LOCALETYPE(*LOCALEUTF) is specified on the compilation command. This function is not available when LOCALETYPE(*CLD) is specified on the compilation command. For more information, see "Understanding CCSIDs and Locales" on page 524.

Wide Character Function: See "Wide Characters" on page 527 for more information.

Description

The vswprintf() function formats and stores a series of wide characters and values in the buffer wcsbuffer. The vswprintf() function works just like the swprintf() function, except that argptr points to a list of wide-character arguments whose number can vary from call to call. These arguments should be initialized by va_start for each call. In contrast, the swprintf() function can have a list of arguments, but the number of arguments in that list are fixed when you compile the program.

The value *n* specifies the maximum number of wide characters to be written, including the ending null character. The vswprintf() function converts each entry in the argument list according to the corresponding wide-character format specifier in format. The format has the same form and function as the format string for the printf() function, with the following exceptions:

- %c (without an l prefix) converts an integer argument to wchar_t, as if by calling the mbtowc() function.
- %lc converts a wint_t to wchar_t.
- %s (without an l prefix) converts an array of multibyte characters to an array of wchar_t, as if by calling the mbrtowc() function. The array is written up to, but not including, the ending null character, unless the precision specifies a shorter output.
- %ls writes an array of wchar_t. The array is written up to, but not including, the ending null character, unless the precision specifies a shorter output.

A null wide character is added to the end of the wide characters written; the null wide character is not counted as part of the returned value. If copying takes place between objects that overlap, the behavior is undefined.

Return Value

The vswprintf() function returns the number of bytes written in the array, not counting the ending null wide character.

Example that uses vswprintf()

This example creates a function vout() that takes a variable number of wide-character arguments and uses vswprintf() to print them to westr.

```
#include <stdio.h>
#include <stdarg.h>
#include <wchar.h>
wchar t *format3 = L"%ls %d %ls";
wchar t *format5 = L"%1s %d %1s %d %1s";
void vout(wchar t *wcs, size t n, wchar t *fmt, ...)
  va_list arg_ptr;
  va start(arg ptr, fmt);
  vswprintf(wcs, n, fmt, arg_ptr);
  va_end(arg_ptr);
  return;
int main(void)
  wchar_t wcstr[100];
  vout(wcstr, 100, format3, L"ONE", 2L, L"THREE");
  printf("%ls\n", wcstr);
  vout(wcstr, 100, format5, L"ONE", 2L, L"THREE", 4L, L"FIVE");
  printf("%1s\n", wcstr);
  return 0;
  /***********************
     The output should be similar to:
     ONE 2 THREE
     ONE 2 THREE 4 FIVE
}
```

- "swprintf() Format and Write Wide Characters to Buffer" on page 404
- "vfprintf() Print Argument Data to Stream" on page 424
- "vprintf() Print Argument Data" on page 431
- "vsprintf() Print Argument Data to Buffer" on page 435
- "<stdarg.h>" on page 14
- "<wchar.h>" on page 18

vswscanf() — Read Formatted Wide Character Data

Format

```
#include <stdarg.h>
#include <wchar.h>
int vswscanf(const wchar_t *buffer, const wchar_t *format, va_list arg_ptr);
```

Language Level: ANSI

Threadsafe: Yes.

Locale Sensitive: The behavior of this function might be affected by the LC_CTYPE and LC_NUMERIC categories of the current locale. It might also be affected by the LC_UNI_CTYPE and LC_UNI_NUMERIC categories of the current locale if LOCALETYPE(*LOCALEUCS2) or LOCALETYPE(*LOCALEUTF) is

specified on the compilation command. This function is not available when LOCALETYPE(*CLD) is specified on the compilation command. For more information, see "Understanding CCSIDs and Locales" on page 524.

Wide Character Function: See "Wide Characters" on page 527 for more information.

Description

The vswscanf() function reads wide data from a buffer into locations specified by a variable number of arguments. The vswscanf() function works just like the swscanf() function, except that *arg_ptr* points to a list of arguments whose number can vary from call to call in the program. These arguments should be initialized by va_start for each call. In contrast, the swscanf() function can have a list of arguments, but the number of arguments in that list is fixed when you compile the program.

Each argument must be a pointer to a variable with a type that corresponds to a type specifier in format-string. The *format* has the same form and function as the format string for the swscanf() function.

Return Value

The vswscanf() function returns the number of fields that were successfully converted and assigned. The return value does not include fields that were read but not assigned. The return value is EOF for an attempt to read at end-of-file if no conversion was performed. A return value of 0 means that no fields were assigned.

Example that uses vswscanf()

This example uses the vswscanf() function to read various data from the string *tokenstring* and then displays that data.

```
#include <stdio.h>
#include <stdarg.h>
#include <wchar.h>
int vread(const wchar_t *buffer, wchar_t *fmt, ...)
int rc;
va list arg ptr;
va_start(arg_ptr, fmt);
rc = vswscanf(buffer, fmt, arg_ptr);
va_end(arg_ptr);
 return(rc);
int main(void)
wchar t *tokenstring = L"15 12 14";
char s[81];
char c;
int i;
float fp;
/* Input various data */
vread(tokenstring, L"%s %c%d%f", s, &c, &i, &fp);
 /* Display the data */
printf("\nstring = %s\n",s);
printf("character = %c\n",c);
printf("integer = %d\n",i);
printf("floating-point number = %f\n",fp);
/************* Output should be similar to: *********
string = 15
character = 1
integer = 2
floating-point number = 14.000000
```

- "fscanf() Read Formatted Data" on page 132
- "scanf() Read Data" on page 329
- "fwscanf() Read Data from Stream Using Wide Character" on page 146
- "wscanf() Read Data Using Wide-Character Format String" on page 503
- "sscanf() Read Data" on page 354
- "sprintf() Print Formatted Data to Buffer" on page 351
- "swscanf() Read Wide Character Data" on page 406
- "<wchar.h>" on page 18

vwprintf() — Format Argument Data as Wide Characters and Print

Format

```
#include <stdarg.h>
#include <wchar.h>
int vwprintf(const wchar_t *format, va_list arg);
```

Language Level: ANSI

Threadsafe: Yes.

Locale Sensitive: The behavior of this function might be affected by the LC_CTYPE and LC_NUMERIC categories of the current locale. It might also be affected by the LC_UNI_CTYPE and LC_UNI_NUMERIC categories of the current locale if LOCALETYPE(*LOCALEUCS2) or LOCALETYPE(*LOCALEUTF) is specified on the compilation command. This function is not available when LOCALETYPE(*CLD) is specified on the compilation command. For more information, see "Understanding CCSIDs and Locales" on page 524.

Integrated File System Interface: This function is not available when SYSIFCOPT(*NOIFSIO) is specified on the compilation command.

Wide Character Function: See "Wide Characters" on page 527 for more information.

Description

The vwprintf() function is equivalent to the wprintf() function, except that the variable argument list is replaced by *arg*, which the va_start macro (and possibly subsequent va_arg calls) will have initialized. The vwprintf() function does not invoke the va_end macro.

Return Value

The vwprintf() function returns the number of wide characters transmitted. If an output error occurred, the vwprintf() returns a negative value.

Example that uses vwprintf()

This example prints the wide character *a*. The printing is done from the vout() function, which takes a variable number of arguments and uses the vwprintf()function to print them to stdout.

```
#include <wchar.h>
#include <stdarg.h>
#include <locale.h>
void vout (wchar t *fmt, ...);
const char ifs path[] = "tmp/mytest";
int main(void)
FILE *stream;
wchar t format[] = L"%1c";
setlocale(LC_ALL, "POSIX");
vout (format, L'a');
return(0);
/* A long a is written to stdout, if stdout is written to the screen
   it may get converted back to a single byte 'a'. */
void vout (wchar t *fmt, ...) {
va list arg_ptr;
va_start (arg_ptr, fmt);
vwprintf (fmt, arg_ptr);
va end (arg ptr);
```

Related Information

- "printf() Print Formatted Characters" on page 228
- "vfprintf() Print Argument Data to Stream" on page 424
- "vprintf() Print Argument Data" on page 431

- "btowc() Convert Single Byte to Wide Character" on page 53
- "mbrtowc() Convert a Multibyte Character to a Wide Character (Restartable)" on page 200
- "fwprintf() Format Data as Wide Characters and Write to a Stream" on page 142
- "vswprintf() Format and Write Wide Characters to Buffer" on page 438
- "vfwprintf() Format Argument Data as Wide Characters and Write to a Stream" on page 427
- "<stdarg.h>" on page 14
- "<wchar.h>" on page 18

vwscanf() — Read Formatted Wide Character Data

Format

```
#include <stdarg.h>
#include <stdio.h>
int vwscanf(const wchar_t *format, va_list arg_ptr);
```

Language Level: ANSI

Threadsafe: Yes.

Locale Sensitive: The behavior of this function might be affected by the LC_CTYPE and LC_NUMERIC categories of the current locale. It might also be affected by the LC_UNI_CTYPE and LC_UNI_NUMERIC categories of the current locale if LOCALETYPE(*LOCALEUCS2) or LOCALETYPE(*LOCALEUTF) is specified on the compilation command. This function is not available when LOCALETYPE(*CLD) is specified on the compilation command. For more information, see "Understanding CCSIDs and Locales" on page 524.

Integrated File System Interface: This function is not available when SYSIFCOPT(*NOIFSIO) is specified on the compilation command.

Wide Character Function: See "Wide Characters" on page 527 for more information.

Description

The vwscanf() function reads data from stdin into locations specified by a variable number of arguments. The vwscanf() function works just like the wscanf() function, except that arg_ptr points to a list of arguments whose number can vary from call to call in the program. These arguments should be initialized by va_start for each call. In contrast, the wscanf() function can have a list of arguments, but the number of arguments in that list is fixed when you compile the program.

Each argument must be a pointer to a variable with a type that corresponds to a type specifier in format-string. The *format* has the same form and function as the format string for the wscanf() function.

Return Value

The vwscanf() function returns the number of fields that were successfully converted and assigned. The return value does not include fields that were read but not assigned. The return value is EOF for an attempt to read at end-of-file if no conversion was performed. A return value of 0 means that no fields were assigned.

Example that uses vwscanf()

This example scans various types of data from stdin.

```
#include <stdio.h</pre>
#include <stdarg.h</pre>
int vread(wchar_t *fmt, ...)
int rc;
va list arg ptr;
va start(arg ptr, fmt);
rc = vwscanf(fmt, arg_ptr);
va_end(arg_ptr);
return(rc);
int main(void)
int i, rc;
float fp;
char c, s[81];
printf("Enter an integer, a real number, a character "
 "and a string : \n");
rc = vread(L"%d %f %c %s",&i,&fp,&c, s);
if (rc != 4)
 printf("Not all fields are assigned\n");
else
 printf("integer = %d\n", i);
 printf("real number = %f\n", fp);
 printf("character = %c\n", c);
 printf("string = %s\n",s);
/******* If input is: 12 2.5 a yes, ***********
****** then output should be similar to: ********
Enter an integer, a real number, a character and a string :
integer = 12
real number = 2.500000
character = a
string = yes
*/
```

- "fscanf() Read Formatted Data" on page 132
- "scanf() Read Data" on page 329
- "sscanf() Read Data" on page 354
- "swscanf() Read Wide Character Data" on page 406
- "fwscanf() Read Data from Stream Using Wide Character" on page 146
- "wscanf() Read Data Using Wide-Character Format String" on page 503
- "sprintf() Print Formatted Data to Buffer" on page 351
- "<stdio.h>" on page 16

wcrtomb() — Convert a Wide Character to a Multibyte Character (Restartable)

Format

```
#include <wchar.h>
size_t wcrtomb (char *s, wchar_t wc, mbstate_t *ps);
```

Language Level: ANSI

Threadsafe: Yes, except when *ps* is NULL.

Locale Sensitive: The behavior of this function might be affected by the LC_CTYPE category of the current locale. The behavior might also be affected by the LC UNI CTYPE category of the current locale if LOCALETYPE(*LOCALEUCS2) or LOCALETYPE(*LOCALEUTF) is specified on the compilation command. This function is not available when LOCALETYPE(*CLD) is specified on the compilation command. For more information, see "Understanding CCSIDs and Locales" on page 524.

Wide Character Function: See "Wide Characters" on page 527 for more information.

Description

This function is the restartable version of the wctomb() function.

The wcrtomb() function converts a wide character to a multibyte character.

If s is a null pointer, the wortomb() function determines the number of bytes necessary to enter the initial shift state (zero if encodings are not state-dependent or if the initial conversion state is described). The resulting state described will be the initial conversion stated.

If s is not a null pointer, the wortomb() function determines the number of bytes needed to represent the multibyte character that corresponds to the wide character given by wc (including any shift sequences), and stores the resulting bytes in the array whose first element is pointed to by s. At most MB_CUR_MAX bytes will be stored. If wc is a null wide character, the resulting state described will be the initial conversions state.

This function differs from its corresponding internal-state multibyte character function in that it has an extra parameter, ps of type pointer to mbstate_t that points to an object that can completely describe the current conversion state of the associated multibyte character sequence. If ps is NULL, an internal static variable will be used to keep track of the conversion state. Using the internal static variable is not threadsafe.

Return Value

If s is a null pointer, the wortomb() function returns the number of bytes needed to enter the initial shift state. The value returned will not be greater than that of the MB_CUR_MAX macro.

If s is not a null pointer, the wortomb() function returns the number of bytes stored in the array object (including any shift sequences) when wc is a valid wide character; otherwise (when wc is not a valid wide character), an encoding error occurs, the value of the macro EILSEQ shall be stored in errno and -1 will be returned, but the conversion state will be unchanged.

If a conversion error occurs, errno may be set to **ECONVERT**.

Examples that use wcrtomb()

This program is compiled with LOCALETYPE(*LOCALE) and SYSIFCOPT(*IFSIO):

```
#include <stdio.h>
#include <locale.h>
#include <wchar.h>
#include <errno.h>
#define STRLENGTH
#define LOCNAME
                    "qsys.lib/JA JP.locale"
#define LOCNAME EN "qsys.lib/EN_US.locale"
int main(void)
             string[STRLENGTH];
   char
   int length, s1 = 0;
```

```
wchar_t wc = 0x4171;
wchar_t wc2 = 0x00C1;
wchar t wc string[10];
mbsta\overline{t}e\_t ps = 0;
memset(string, '\0', STRLENGTH);
wc_string[0] = 0x00C1;
wc string[1] = 0x4171;
wc string[2] = 0x4172;
wc_string[3] = 0x00C2;
wc string[4] = 0x0000;
/* In this first example we will convert a wide character */
/* to a single byte character. We first set the locale */
/* to a single byte locale. We choose a locale with
/* CCSID 37. For single byte cases the state will always */
/* remain in the initial state 0
if (setlocale(LC ALL, LOCNAME EN) == NULL)
    printf("setlocale failed.\n");
length = wcrtomb(string, wc, &ps);
/* In this case since wc > 256 hex, lenth is -1 and */
/* errno is set to EILSEQ (3492) */
printf("errno = %d, length = %d\n\n", errno, length);
length = wcrtomb(string, wc2, &ps);
/* In this case wc2 00C1 is converted to C1 */
printf("string = %s\n\n", string);
/* Now lets try a multibyte example. We first must set the */
/* locale to a multibyte locale. We choose a locale with
/* CCSID 5026 */
if (setlocale(LC_ALL, LOCNAME) == NULL)
    printf("setlocale failed.\n");
length = wcrtomb(string, wc string[0], &ps);
/* The first character is < 256 hex so is converted to */</pre>
/st single byte and the state is still the initial state 0 st/
printf("length = %d, state = %d\n\n", length, ps);
s1 += length;
length = wcrtomb(&string[s1], wc string[1], &ps);
/* The next character is > 256 hex so we get a shift out
/* 0x0e followed by the double byte character. State is
                                                            */
/* changed to double byte state. Length is 3.
printf("length = %d, state = %d\n\n", length, ps);
sl += length;
length = wcrtomb(&string[s1], wc_string[2], &ps);
/* The next character is > 256 hex so we get another
/* double byte character. The state is left in
/* double byte state. Length is 2.
printf("length = %d, state = %d\n\n", length, ps);
sl += length;
```

```
length = wcrtomb(&string[s1], wc string[3], &ps);
    /* The next character is < 256 hex so we close off the
    /* double byte characters with a shift in 0x0f and then
    /* get a single byte character. Length is 2.
    /* The hex look at string would now be:
    /* C10E417141720FC2
    /* You would need a device capable of displaying multibyte */
    /* characters to see this string.
    printf("length = %d, state = %d\n\n", length, ps);
    /* In the last example we will show what happens if NULL
    /* is passed in for the state.
   memset(string, '\0', STRLENGTH);
    length = wcrtomb(string, wc_string[1], NULL);
    /* The second character is > 256 hex so a shift out
    /* followed by the double character is produced but since
    /* the state is NULL, the double byte character is closed */
    /* off with a shift in right away. So string we look
    /* like this: OE41710F and length is 4 and the state is
   /* left in the initial state.
    printf("length = %d, state = %d\n\n", length, ps);
   The output should look like this:
errno = 3492, length = -1
string = A
length = 1, state = 0
length = 3, state = 2
length = 2, state = 2
length = 2, state = 0
length = 4, state = 0
                                  */
This program is compiled with LOCALETYPE(*LOCALEUCS2) and SYSIFCOPT(*IFSIO):
#include <stdio.h>
#include <locale.h>
#include <wchar.h>
#include <errno.h>
#define STRLENGTH
#define LOCNAME
                     "qsys.lib/JA_JP.locale"
#define LOCNAME_EN "qsys.lib/EN_US.locale"
int main(void)
{
             string[STRLENGTH];
    char
   int length, sl = 0;
    wchar_t wc = 0x4171;
    wchar_t
            wc2 = 0x0041;
   wchar t wc string[10];
   mbstate_t ps = 0;
   memset(string, '\0', STRLENGTH);
    wc string[0] = 0x0041;
    wc string[1] = 0xFF31;
```

```
wc string[2] = 0xFF32;
wc string[3] = 0x0042;
wc string[4] = 0x0000;
/* In this first example we will convert a UNICODE character */
/* to a single byte character. We first set the locale */
/* to a single byte locale. We choose a locale with
/* CCSID 37. For single byte cases the state will always */
/* remain in the initial state 0
if (setlocale(LC ALL, LOCNAME EN) == NULL)
    printf("setlocale failed.\n");
length = wcrtomb(string, wc2, &ps);
/* In this case wc2 0041 is converted to C1 */
/* 0041 is UNICODE A, C1 is CCSID 37 A
printf("string = %s\n\n", string);
/* Now lets try a multibyte example. We first must set the */
/* locale to a multibyte locale. We choose a locale with
/* CCSID 5026 */
if (setlocale(LC ALL, LOCNAME) == NULL)
    printf("setlocale failed.\n");
length = wcrtomb(string, wc_string[0], &ps);
/* The first character UNICODE character is converted to a */
/st single byte and the state is still the initial state 0 st/
printf("length = %d, state = %d\n\n", length, ps);
sl += length;
length = wcrtomb(&string[s1], wc_string[1], &ps);
/* The next UNICODE character is converted to a shift out
/* 0x0e followed by the double byte character. State is
/* changed to double byte state. Length is 3.
printf("length = %d, state = %d\n\n", length, ps);
sl += length;
length = wcrtomb(&string[s1], wc_string[2], &ps);
/* The UNICODE character is converted to another
/* double byte character. The state is left in
/* double byte state. Length is 2.
printf("length = %d, state = %d\n\n", length, ps);
sl += length;
length = wcrtomb(&string[s1], wc string[3], &ps);
/* The next UNICODE character converts to single byte so
/* we close off the
                                                           */
/* double byte characters with a shiftin 0x0f and then
                                                           */
/* get a single byte character. Length is 2.
                                                           */
/* The hex look at string would now be:
                                                           */
/* C10E42D842D90FC2
                                                           */
/* You would need a device capable of displaying multibyte */
/* characters to see this string.
printf("length = %d, state = %d\n\n", length, ps);
```

```
}
/* The output should look like this:
string = A
length = 1, state = 0
length = 3, state = 2
length = 2, state = 2
length = 2, state = 0
*/
```

- "mblen() Determine Length of a Multibyte Character" on page 196
- "mbrlen() Determine Length of a Multibyte Character (Restartable)" on page 198
- "mbrtowc() Convert a Multibyte Character to a Wide Character (Restartable)" on page 200
- "mbsrtowcs() Convert a Multibyte String to a Wide Character String (Restartable)" on page 205
- "wcsrtombs() Convert Wide Character String to Multibyte String (Restartable)" on page 472
- "wctomb() Convert Wide Character to Multibyte Character" on page 491
- "<wchar.h>" on page 18

wcscat() — Concatenate Wide-Character Strings

Format

```
#include <wchar.h>
wchar_t *wcscat(wchar_t *string1, const wchar_t *string2);
```

Language Level: XPG4

Threadsafe: Yes.

Wide Character Function: See "Wide Characters" on page 527 for more information.

Description

The wcscat() function appends a copy of the string pointed to by *string2* to the end of the string pointed to by *string1*.

The wcscat() function operates on null-ended wchar_t strings. The string arguments to this function should contain a wchar_t null character marking the end of the string. Boundary checking is not performed.

Return Value

The wcscat() function returns a pointer to the concatenated *string1*.

Example that uses wcscat()

This example creates the wide character string "computer program" using the wcscat() function.

- "strcat() Concatenate Strings" on page 357
- "strncat() Concatenate Strings" on page 376
- "wcschr() Search for Wide Character"
- "wcscmp() Compare Wide-Character Strings" on page 452
- "wcscpy() Copy Wide-Character Strings" on page 455
- "wcscspn() Find Offset of First Wide-Character Match" on page 456
- "wcslen() Calculate Length of Wide-Character String" on page 460
- "wcsncat() Concatenate Wide-Character Strings" on page 462
- "<wchar.h>" on page 18

wcschr() — Search for Wide Character

Format

```
#include <wchar.h>
wchar_t *wcschr(const wchar_t *string, wchar_t character);
```

Language Level: XPG4

Threadsafe: Yes.

Wide Character Function: See "Wide Characters" on page 527 for more information.

Description

The wcschr() function searches the wide-character *string* for the occurrence of *character*. The *character* can be a wchar_t null character (\0); the wchar_t null character at the end of *string* is included in the search.

The wcschr() function operates on null-ended wchar_t strings. The string argument to this function should contain a wchar_t null character marking the end of the string.

Return Value

The wcschr() function returns a pointer to the first occurrence of *character* in *string*. If the character is not found, a NULL pointer is returned.

Example that uses wcschr()

This example finds the first occurrence of the character "p" in the wide-character string "computer program".

Related Information

- "strchr() Search for Character" on page 358
- "strcspn() Find Offset of First Character Match" on page 364
- "strpbrk() Find Characters in String" on page 383
- "strrchr() Locate Last Occurrence of Character in String" on page 388
- "strspn() —Find Offset of First Non-matching Character" on page 389
- "wcscat() Concatenate Wide-Character Strings" on page 450
- "wcscmp() Compare Wide-Character Strings"
- "wcscpy() Copy Wide-Character Strings" on page 455
- "wcscspn() Find Offset of First Wide-Character Match" on page 456
- "wcslen() Calculate Length of Wide-Character String" on page 460
- "wcsncmp() Compare Wide-Character Strings" on page 463
- "wcspbrk() Locate Wide Characters in String" on page 467
- "wcsrchr() Locate Last Occurrence of Wide Character in String" on page 470
- "wcsspn() Find Offset of First Non-matching Wide Character" on page 473
- "wcswcs() Locate Wide-Character Substring" on page 487
- "<wchar.h>" on page 18

wcscmp() — Compare Wide-Character Strings

Format

```
#include <wchar.h>
int wcscmp(const wchar_t *string1, const wchar_t *string2);
```

Language Level: ANSI

Threadsafe: Yes.

Wide Character Function: See "Wide Characters" on page 527 for more information.

Description

The wcscmp() function compares two wide-character strings. The wcscmp()function operates on null-ended wchar_t strings; string arguments to this function should contain a wchar_t null character marking the end of the string. Boundary checking is not performed when a string is added to or copied.

Return Value

The wcscmp() function returns a value indicating the relationship between the two strings, as follows:

Value Meaning

Less than 0

string1 less than string2

0 string1 identical to string2

Greater than 0

string1 greater than string2.

Example that uses wcscmp()

This example compares the wide-character string *string1* to *string2* using wcscmp().

Related Information

- "strcmp() Compare Strings" on page 359
- "strncmp() Compare Strings" on page 378
- "wcscat() Concatenate Wide-Character Strings" on page 450
- "wcschr() Search for Wide Character" on page 451
- "wcscpy() Copy Wide-Character Strings" on page 455
- "wcscspn() Find Offset of First Wide-Character Match" on page 456
- "wcslen() Calculate Length of Wide-Character String" on page 460
- "wcsncmp() Compare Wide-Character Strings" on page 463
- "_wcsicmp() Compare Wide Character Strings without Case Sensitivity" on page 459

- "_wcsnicmp() Compare Wide Character Strings without Case Sensitivity" on page 466
- "<wchar.h>" on page 18

wcscoll() —Language Collation String Comparison

Format

```
#include <wchar.h>
int wcscoll (const wchar t *wcs1, const wchar t *wcs2);
```

Language Level: XPG4

Threadsafe: Yes.

Locale Sensitive: The behavior of this function might be affected by the LC_COLLATE category of the current locale if LOCALETYPE(*LOCALE) is specified on the compilation command. The behavior of this function might also be affected by the LC_UNI_COLLATE category of the current locale if LOCALETYPE(*LOCALEUCS2) or LOCALETYPE(*LOCALEUTF) is specified on the compilation command. This function is not available when LOCALETYPE(*CLD) is specified on the compilation command. For more information, see "Understanding CCSIDs and Locales" on page 524.

Wide Character Function: See "Wide Characters" on page 527 for more information.

Description

The wcscoll() function compares the wide-character strings pointed to by wcs1 and wcs2, both interpreted as appropriate to the LC_COLLATE category of the current locale (or the LC_UNI_COLLATE category if a UNICODE LOCALETYPE was specified).

Return Value

The wcscoll() function returns an integer value indicating the relationship between the strings, as follows:

Value Meaning

Less than 0

wcs1 less than wcs2

0 wcs1 equivalent to wcs2

Greater than 0

wcs1 greater than wcs2

If wcs1 or wcs2 contain characters outside the domain of the collating sequence, the wcscoll() function sets errno to EINVAL. If an error occurs, the wcscoll () function sets errno to an nonzero value. There is no error return value.

Example that uses wcscoll()

This example uses the default locale.

```
#include <stdio.h>
#include <wchar.h>

int main(void)
{
    int result;
    wchar_t *wcs1 = L"first_wide_string";
    wchar_t *wcs2 = L"second_wide_string";

    result = wcscoll(wcs1, wcs2);

    if ( result == 0)
        printf("\"%S\" is identical to \"%S\"\n", wcs1, wcs2);
    else if ( result < 0)
        printf("\"%S\" is less than \"%S\"\n", wcs1, wcs2);
    else
        printf("\"%S\" is greater than \"%S\"\n", wcs1, wcs2);
}</pre>
```

- "strcoll() Compare Strings" on page 362
- "setlocale() Set Locale" on page 338
- "<wchar.h>" on page 18

wcscpy() — Copy Wide-Character Strings

Format

```
#include <wchar.h>
wchar_t *wcscpy(wchar_t *string1, const wchar_t *string2);
```

Language Level: XPG4

Threadsafe: Yes.

Wide Character Function: See "Wide Characters" on page 527 for more information.

Description

The wcscpy() function copies the contents of *string2* (including the ending wchar_t null character) into *string1*.

The wcscpy() function operates on null-ended wchar_t strings; string arguments to this function should contain a wchar_t null character marking the end of the string. Only *string2* needs to contain a null character. Boundary checking is not performed.

Return Value

The wcscpy() function returns a pointer to *string1*.

Example that uses wcscpy()

This example copies the contents of source to destination.

- "strcpy() Copy Strings" on page 363
- "strncpy() Copy Strings" on page 379
- "wcscat() Concatenate Wide-Character Strings" on page 450
- "wcschr() Search for Wide Character" on page 451
- "wcscmp() Compare Wide-Character Strings" on page 452
- "wcscspn() Find Offset of First Wide-Character Match"
- "wcslen() Calculate Length of Wide-Character String" on page 460
- "wcsncpy() Copy Wide-Character Strings" on page 465
- "<wchar.h>" on page 18

wcscspn() — Find Offset of First Wide-Character Match

Format

```
#include <wchar.h>
size_t wcscspn(const wchar_t *string1, const wchar_t *string2);
```

Language Level: XPG4

Threadsafe: Yes.

Wide Character Function: See "Wide Characters" on page 527 for more information.

Description

The wcscspn() function determines the number of wchar_t characters in the initial segment of the string pointed to by *string1* that do not appear in the string pointed to by *string2*.

The wcscspn() function operates on null-ended wchar_t strings; string arguments to this function should contain a wchar_t null character marking the end of the string.

Return Value

The wcscspn() function returns the number of wchar_t characters in the segment.

Example that uses wcscspn()

This example uses wcscspn() to find the first occurrence of any of the characters a, x, l, or e in string.

Related Information

- "strcspn() Find Offset of First Character Match" on page 364
- "strspn() —Find Offset of First Non-matching Character" on page 389
- "wcscat() Concatenate Wide-Character Strings" on page 450
- "wcschr() Search for Wide Character" on page 451
- "wcscmp() Compare Wide-Character Strings" on page 452
- "wcscpy() Copy Wide-Character Strings" on page 455
- "wcslen() Calculate Length of Wide-Character String" on page 460
- "wcsspn() Find Offset of First Non-matching Wide Character" on page 473
- "wcswcs() Locate Wide-Character Substring" on page 487
- "<wchar.h>" on page 18

wcsftime() — Convert to Formatted Date and Time

Format

Language Level: ANSI

Threadsafe: Yes.

Locale Sensitive: The behavior of this function might be affected by the LC_CTYPE, LC_TIME, and LC_TOD categories of the current locale if LOCALETYPE(*LOCALE) is specified on the compilation command. The behavior of this function might also be affected by the LC_UNI_CTYPE, LC_UNI_TIME, and LC_UNI_TOD categories of the current locale if LOCALETYPE(*LOCALEUCS2) or LOCALETYPE(*LOCALEUTF) is specified on the compilation command. This function is not available when LOCALETYPE(*CLD) is specified on the compilation command. For more information, see "Understanding CCSIDs and Locales" on page 524.

Wide Character Function: See "Wide Characters" on page 527 for more information.

Description

The wcsftime() function converts the time and date specification in the *timeptr* structure into a wide-character string. It then stores the null-ended string in the array pointed to by *wdest* according to the format string pointed to by format. The *maxsize* value specifies the maximum number of wide characters that can be copied into the array. This function is equivalent to strftime(), except that it uses wide characters.

The wcsftime() function works just like the strftime() function, except that it uses wide characters. The format string is a wide-character character string that contains:

- Conversion-specification characters.
- Ordinary wide characters, which are copied into the array unchanged.

This function uses the time structure pointed to by *timeptr*, and if the specifier is locale sensitive, then it will also use the LC_TIME category of the current locale to determine the appropriate replacement value of each valid specifier. The time structure pointed to by *timeptr* is usually obtained by calling the gmtime() or localtime() function.

Return Value

If the total number of wide characters in the resulting string, including the ending null wide character, does not exceed *maxsize*, wcsftime() returns the number of wide characters placed into *wdest*, not including the ending null wide character. Otherwise, the wcsftime() function returns 0 and the contents of the array are indeterminate.

If a conversion error occurs, errno may be set to ECONVERT.

Example that uses wcsftime()

This example obtains the date and time using localtime(), formats the information with the wcsftime(), and prints the date and time.

```
#include <stdio.h>
#include <time.h>
#include <wchar.h>
int main(void)
  struct tm *timeptr;
  wchar t dest[100];
  time \overline{t}
          temp;
  size_t
          rc;
  temp = time(NULL);
  timeptr = localtime(&temp);
  rc = wcsftime(dest, sizeof(dest), L" Today is %A,"
              L" %b %d.\n Time: %I:%M %p", timeptr);
  printf("%d characters placed in string to make:\n\n%ls\n", rc, dest);
  return 0;
  /**********************************
     The output should be similar to:
     43 characters placed in string to make:
     Today is Thursday, Nov 10.
     Time: 04:56 PM
  }
```

Related Information

- "ctime() Convert Time to Character String" on page 71
- "ctime64() Convert Time to Character String" on page 73
- "ctime64_r() Convert Time to Character String (Restartable)" on page 76
- "ctime_r() Convert Time to Character String (Restartable)" on page 74
- "gmtime() Convert Time" on page 160
- "gmtime64() Convert Time" on page 162
- "gmtime64_r() Convert Time (Restartable)" on page 166
- "gmtime_r() Convert Time (Restartable)" on page 164
- "localtime() Convert Time" on page 184
- "localtime64() Convert Time" on page 186
- "localtime64_r() Convert Time (Restartable)" on page 188
- "localtime_r() Convert Time (Restartable)" on page 187
- "strftime() Convert Date/Time to String" on page 369
- "strptime()— Convert String to Date/Time" on page 384
- "time() Determine Current Time" on page 410
- "time64() Determine Current Time" on page 411
- "<wchar.h>" on page 18

_wcsicmp() — Compare Wide Character Strings without Case Sensitivity

Format

#include <wchar.h>
int __wcsicmp(const wchar_t *string1, const wchar_t *string2);

Language Level: Extension

Threadsafe: Yes.

Locale Sensitive: The behavior of this function might be affected by the LC_CTYPE category of the current locale if LOCALETYPE(*LOCALE) is specified on the compilation command. The behavior of this function might also be affected by the LC_UNI_CTYPE category of the current locale if LOCALETYPE(*LOCALEUCS2) or LOCALETYPE(*LOCALEUTF) is specified on the compilation command. This function is not available when LOCALETYPE(*CLD) is specified on the compilation command. For more information, see "Understanding CCSIDs and Locales" on page 524.

Wide Character Function: See "Wide Characters" on page 527 for more information.

Description

The _wcsicmp() function compares *string1* and *string2* without sensitivity to case. All alphabetic wide characters in *string1* and *string2* are converted to lowercase before comparison. The function operates on null terminated wide character strings. The string arguments to the function are expected to contain a wchar_t null character (L'\0') marking the end of the string.

Return Value

The wcsicmp() function returns a value indicating the relationship between the two strings as follows:

Table 10. Return values of _wcsicmp()

Value	Meaning
	•

Table 10. Return values of _wcsicmp() (continued)

Less than 0	string1 less than string2
0	string1 equivalent to string2
Greater than 0	string1 greater than string2

.

```
Example that uses __wcsicmp()
```

```
This example uses _wcsicmp() to compare two wide character strings.
#include <stdio.h>
#include <wchar.h>
int main(void)
 wchar t *str1 = L"STRING";
 wchar t *str2 = L"string";
 int result;
 result = wcsicmp(str1, str2);
 if (result == 0)
   printf("Strings compared equal.\n");
 else if (result < 0)
   printf("\"%ls\" is less than \"%ls\".\n", str1, str2);
   printf("\"%ls\" is greater than \"%ls\".\n", str1, str2);
  return 0;
/***** The output should be similar to: ********
Strings compared equal.
************
```

Related Information

- "strcmp() Compare Strings" on page 359
- "strncmp() Compare Strings" on page 378
- "wcscat() Concatenate Wide-Character Strings" on page 450
- "wcschr() Search for Wide Character" on page 451
- "wcscspn() Find Offset of First Wide-Character Match" on page 456
- "wcslen() Calculate Length of Wide-Character String"
- "wcsncmp() Compare Wide-Character Strings" on page 463
- "_wcsnicmp() Compare Wide Character Strings without Case Sensitivity" on page 466
- "<wchar.h>" on page 18

wcslen() — Calculate Length of Wide-Character String

Format

```
#include <wchar.h>
size_t wcslen(const wchar_t *string);
```

Language Level: XPG4

Threadsafe: Yes.

Wide Character Function: See "Wide Characters" on page 527 for more information.

Description

The wcslen() function computes the number of wide characters in the string pointed to by *string*.

Return Value

The wcslen() function returns the number of wide characters in *string*, excluding the ending wchar_t null character.

Example that uses wcslen()

This example computes the length of the wide-character string string.

Related Information

- "mblen() Determine Length of a Multibyte Character" on page 196
- "strlen() Determine String Length" on page 374
- "wcsncat() Concatenate Wide-Character Strings" on page 462
- "wcsncmp() Compare Wide-Character Strings" on page 463
- "wcsncpy() Copy Wide-Character Strings" on page 465
- "<wchar.h>" on page 18

wcslocaleconv() — Retrieve Wide Locale Information

Format

```
#include <locale.h>
struct wcslconv *wcslocaleconv(void);
```

Language Level: Extended

Threadsafe: Yes.

Locale Sensitive: The behavior of this function might be affected by the LC_UNI_NUMERIC and LC_UNI_MONETARY categories of the current locale. This function is only available when LOCALETYPE(*LOCALEUCS2) or LOCALETYPE(*LOCALEUTF) is specified on the compilation command. For more information, see "Understanding CCSIDs and Locales" on page 524.

Wide Character Function: See "Wide Characters" on page 527 for more information.

Description

The wcslocaleconv() function is the same as the localeconv function, except that it returns a pointer to a wcslconv structure, which is the wide version of a lconv structure. These elements are determined by the LC_UNI_MONETARY and LC_UNI_NUMERIC categories of the current locale.

Return Value

The wcslocaleconv() function returns a pointer to a *wcslconv* structure.

Example that uses wcslocaleconv()

This example prints out the Unicode currency symbol for a French locale.

```
This example prints out the Unicode currency symbol for a French
locale. You first must create a Unicode French locale. You can do
this with this command:
CRTLOCALE LOCALE('QSYS.LIB/MYLIB.LIB/LC UNI FR.LOCALE') +
SRCFILE('QSYS.LIB/QSYSLOCALE.LIB/QLOCALESRC.FILE/ +
FR FR.MBR') CCSID(13488)
Then you must compile your c program with LOCALETYPE(*LOCALEUCS2)
#include <stdio.h>
#include <locale.h>
int main(void) {
char * string;
struct wcslconv * mylocale;
if (NULL != (string = setlocale(LC UNI ALL,
"QSYS.LIB/MYLIB.LIB/LC UNI FR.LOCALE"))) {
mylocale = wcslocaleconv();
/* Display the Unicode currency symbol in a French locale */
printf("French Unicode currency symbol is a %ls\n", mylocale->currency symbol);
} else {
printf("setlocale(LC UNI ALL, \"QSYS.LIB/MYLIB.LIB/LC UNI FR.LOCALE\") \
returned <NULL>\n");
return 0;
```

Related Information

- "setlocale() Set Locale" on page 338
- "<locale.h>" on page 8
- "localeconv() Retrieve Information from the Environment" on page 180

wcsncat() — Concatenate Wide-Character Strings

Format

```
#include <wchar.h>
wchar t *wcsncat(wchar t *string1, const wchar t *string2, size t count);
```

Language Level: XPG4

Threadsafe: Yes.

Wide Character Function: See "Wide Characters" on page 527 for more information.

Description

The wcsncat() function appends up to *count* wide characters from *string2* to the end of *string1*, and appends a wchar_t null character to the result.

The wcsncat() function operates on null-ending wide-character strings; string arguments to this function should contain a wchar_t null character marking the end of the string.

Return Value

The wcsncat() function returns *string1*.

Example that uses wcsncat()

This example demonstrates the difference between the wcscat() and wcsncat()functions. The wcscat() function appends the entire second string to the first; the wcsncat()function appends only the specified number of characters in the second string to the first.

```
#include <stdio.h>
#include <wchar.h>
#include <string.h>
#define SIZE 40
int main(void)
 wchar t buffer1[SIZE] = L"computer";
 wchar t * ptr;
 /* Call wcscat with buffer1 and " program" */
 ptr = wcscat( buffer1, L" program" );
 printf( "wcscat : buffer1 = \"%ls\"\n", buffer1 );
 /* Reset buffer1 to contain just the string "computer" again */
 memset( buffer1, L'\0', sizeof( buffer1 ));
 ptr = wcscpy( buffer1, L"computer" );
 /* Call wcsncat with buffer1 and " program" */
 ptr = wcsncat( buffer1, L" program", 3 );
 printf( "wcsncat: buffer1 = \"%ls\"\n", buffer1 );
/****** Output should be similar to: *********
wcscat : buffer1 = "computer program"
wcsncat: buffer1 = "computer pr"
```

Related Information

- "strcat() Concatenate Strings" on page 357
- "strncat() Concatenate Strings" on page 376
- "wcscat() Concatenate Wide-Character Strings" on page 450
- "wcsncmp() Compare Wide-Character Strings"
- "wcsncpy() Copy Wide-Character Strings" on page 465
- "<wchar.h>" on page 18

wcsncmp() — Compare Wide-Character Strings

Format

```
#include <wchar.h>
int wcsncmp(const wchar t *string1, const wchar t *string2, size t count);
```

Language Level: XPG4

Threadsafe: Yes.

Wide Character Function: See "Wide Characters" on page 527 for more information.

Description

The wcsncmp() function compares up to *count* wide characters in *string1* to *string2*.

The wcsncmp() function operates on null-ended wide-character strings; string arguments to this function should contain a wchar_t null character marking the end of the string.

Return Value

The wcsncmp() function returns a value indicating the relationship between the two strings, as follows:

Value Meaning

Less than 0

string1 less than string2

0 string1 identical to string2

Greater than 0

string1 greater than string2.

Example that uses wcsncmp()

This example demonstrates the difference between the wcscmp() function, which compares the entire strings, and the wcsncmp() function, which compares only a specified number of wide characters in the strings.

```
#include <stdio.h>
#include <wchar.h>
#define SIZE 10
int main(void)
 int result;
 int index = 3;
 wchar_t buffer1[SIZE] = L"abcdefg";
 wchar t buffer2[SIZE] = L"abcfg";
 void print result( int, wchar t *, wchar t * );
 result = wcscmp( buffer1, buffer2 );
 printf( "Comparison of each character\n" );
 printf( " wcscmp: ");
 print_result( result, buffer1, buffer2 );
 result = wcsncmp( buffer1, buffer2, index);
 printf( "\nComparison of only the first %i characters\n", index );
 printf( " wcsncmp: " );
 print result( result, buffer1, buffer2 );
void print result( int res, wchar t * p buffer1, wchar t * p buffer2 )
 if (res == 0)
   printf( "\"%1s\" is identical to \"%1s\"\n", p buffer1, p buffer2);
 else if ( res < 0 )
   printf( "\"%ls\" is less than \"%ls\"\n", p_buffer1, p_buffer2 );</pre>
   printf( "\"%ls\" is greater than \"%ls\"\n", p buffer1, p buffer2 );
/******* Output should be similar to: *********
Comparison of each character
 wcscmp: "abcdefg" is less than "abcfg"
Comparison of only the first 3 characters
 wcsncmp: "abcdefg" is identical to "abcfg"
Related Information
• "strcmp() — Compare Strings" on page 359
• "strcoll() — Compare Strings" on page 362
• "strncmp() — Compare Strings" on page 378
• "wcscmp() — Compare Wide-Character Strings" on page 452
• "wcsncat() — Concatenate Wide-Character Strings" on page 462

    "wcsncpy() — Copy Wide-Character Strings"
```

wcsncpy() — Copy Wide-Character Strings

Format

```
#include <wchar.h>
wchar_t *wcsncpy(wchar_t *string1, const wchar_t *string2, size_t count);
```

Language Level: XPG4

• "<wchar.h>" on page 18

Threadsafe: Yes

Wide Character Function: See "Wide Characters" on page 527 for more information.

Description

The wcsncpy() function copies up to *count* wide characters from *string2* to *string1*. If *string2* is shorter than *count* characters, *string1* is padded out to *count* characters with wchar_t null characters.

The wcsncpy() function operates on null-ended wide-character strings; string arguments to this function should contain a wchar_t null character marking the end of the string. Only *string2* needs to contain a null character.

Return Value

The wcsncpy() returns a pointer to string1.

Related Information

- "strcpy() Copy Strings" on page 363
- "strncpy() Copy Strings" on page 379
- "wcscpy() Copy Wide-Character Strings" on page 455
- "wcsncat() Concatenate Wide-Character Strings" on page 462
- "wcsncmp() Compare Wide-Character Strings" on page 463
- "<wchar.h>" on page 18

_wcsnicmp() — Compare Wide Character Strings without Case Sensitivity

Format

```
#include <wchar.h>;
int __wcsnicmp(const wchar_t *string1, const wchar_t *string2, size_t count);
```

Language Level: Extension

Threadsafe: Yes.

Locale Sensitive: The behavior of this function might be affected by the LC_CTYPE category of the current locale if LOCALETYPE(*LOCALE) is specified on the compilation command. The behavior of this function might also be affected by the LC_UNI_CTYPE category of the current locale if LOCALETYPE(*LOCALEUCS2) or LOCALETYPE(*LOCALEUTF) is specified on the compilation command. This function is not available when LOCALETYPE(*CLD) is specified on the compilation command. For more information, see "Understanding CCSIDs and Locales" on page 524.

Wide Character Function: See "Wide Characters" on page 527 for more information.

Description

The _wcsnicmp() function compares up to count characters of *string1* and *string2* without sensitivity to case. All alphabetic wide characters in *string1* and *string2* are converted to lowercase before comparison.

The _wcsnicmp() function operates on null terminated wide character strings. The string arguments to the function are expected to contain a wchar_t null character $(L'\setminus 0')$ marking the end of the string.

Return Value

The wcsnicmp() function returns a value indicating the relationship between the two strings, as follows:

Table 11. Return values of _wcsicmp()

Value	Meaning
Less than 0	string1 less than string2
0	string1 equivalent to string2
Greater than 0	string1 greater than string2

.

Example that uses wcsnicmp()

```
This example uses __wcsnicmp() to compare two wide character strings.
#include <stdio.h>
#include <wchar.h>
int main(void)
 wchar t *str1 = L"STRING ONE";
 wchar t *str2 = L"string TWO";
 int result:
 result = __wcsnicmp(str1, str2, 6);
 if (result == 0)
   printf("Strings compared equal.\n");
 else if (result < 0)
   printf("\"%ls\" is less than \"%ls\".\n", str1, str2);
   printf("\"%ls\" is greater than \"%ls\".\n", str1, str2);
 return 0;
/****** The output should be similar to: ********
Strings compared equal.
```

Related Information

• "strcmp() — Compare Strings" on page 359

- "strncmp() Compare Strings" on page 378
- "wcscat() Concatenate Wide-Character Strings" on page 450
- "wcschr() Search for Wide Character" on page 451
- "wcscspn() Find Offset of First Wide-Character Match" on page 456
- "wcslen() Calculate Length of Wide-Character String" on page 460
- "wcsncmp() Compare Wide-Character Strings" on page 463
- "_wcsicmp() Compare Wide Character Strings without Case Sensitivity" on page 459
- "<wchar.h>" on page 18

wcspbrk() — Locate Wide Characters in String

Format

```
#include <wchar.h>
wchar t *wcspbrk(const wchar t *string1, const wchar t *string2);
```

Language Level: XPG4

Threadsafe: Yes.

Wide Character Function: See "Wide Characters" on page 527 for more information.

Description

The wcspbrk() function locates the first occurrence in the string pointed to by *string1* of any wide character from the string pointed to by *string2*.

Return Value

The wcspbrk() function returns a pointer to the character. If *string1* and *string2* have no wide characters in common, the wcspbrk() function returns NULL.

Example that uses wcspbrk()

This example uses wcspbrk() to find the first occurrence of either "a" or "b" in the array string.

Related Information

- "strchr() Search for Character" on page 358
- "strcspn() Find Offset of First Character Match" on page 364
- "strpbrk() Find Characters in String" on page 383
- "strspn() —Find Offset of First Non-matching Character" on page 389
- "wcschr() Search for Wide Character" on page 451
- "wcscmp() Compare Wide-Character Strings" on page 452
- "wcscspn() Find Offset of First Wide-Character Match" on page 456
- "wcsncmp() Compare Wide-Character Strings" on page 463
- "wcsrchr() Locate Last Occurrence of Wide Character in String" on page 470
- "wcswcs() Locate Wide-Character Substring" on page 487
- "<wchar.h>" on page 18

wcsptime()— Convert Wide Character String to Date/Time

Format

```
#include <wchar.h>
wchar t *wcsptime(const wchar t *buf, const wchar t *format, struct tm *tm);
```

Language Level: Extended.

Threadsafe: Yes.

Locale Sensitive: The behavior of this function might be affected by the LC_UNI_CTYPE, LC_UNI_TIME, and LC_UNI_TOD categories of the current locale. This function is only available when LOCALETYPE(*LOCALEUTF) is specified on the compilation command. For more information, see "Understanding CCSIDs and Locales" on page 524.

Wide Character Function: See "Wide Characters" on page 527 for more information.

Description

The wcsptime() function converts the wide character string pointed to by *buf* to values that are stored in the *tm* structure pointed to by *tm*, using the format specified by *format*. This function is equivalent to strptime(), except that it uses wide characters.

See "strptime()— Convert String to Date/Time" on page 384 for a description of the format string.

Return Value

On successful completion, the wcsptime() function returns a pointer to the character following the last wide character parsed. Otherwise, a null pointer is returned. The value of errno may be set to **ECONVERT** (conversion error).

```
Example that uses wcsptime()
```

```
#include <stdio.h>
#include <time.h>
#include <wchar.h>
int main(void)
   wchar_t buf[100];
   time t t:
   struct tm *timeptr,result;
   t = time(NULL);
   timeptr = localtime(&t);
   wcsftime(buf, 100, L"%a %m/%d/%Y %r", timeptr);
   if (wcsptime(buf, L"%a %m/%d/%Y %r", &result) == NULL)
         printf("\nwcsptime failed\n");
  else
         printf("tm hour: %d\n",result.tm hour);
         printf("tm_min: %d\n",result.tm_min);
         printf("tm_sec: %d\n",result.tm_sec);
         printf("tm mon: %d\n",result.tm mon);
         printf("tm mday: %d\n",result.tm mday);
         printf("tm year: %d\n",result.tm year);
         printf("tm_yday: %d\n",result.tm_yday);
         printf("tm_wday: %d\n",result.tm_wday);
  return 0;
/***********************************
```

469

The output should be similar to:

tm hour: 14

tm_min: 25 tm_sec: 34 tm_mon: 7 tm_mday: 19 tm_year: 103 tm_yday: 230

Related Information

- "asctime() Convert Time to Character String" on page 39
- "asctime_r() Convert Time to Character String (Restartable)" on page 41
- "ctime() Convert Time to Character String" on page 71
- "ctime64() Convert Time to Character String" on page 73
- "ctime64_r() Convert Time to Character String (Restartable)" on page 76
- "ctime_r() Convert Time to Character String (Restartable)" on page 74
- "gmtime() Convert Time" on page 160
- "gmtime64() Convert Time" on page 162
- "gmtime64_r() Convert Time (Restartable)" on page 166
- "gmtime_r() Convert Time (Restartable)" on page 164
- "localtime() Convert Time" on page 184
- "localtime64() Convert Time" on page 186
- "localtime64_r() Convert Time (Restartable)" on page 188
- "localtime_r() Convert Time (Restartable)" on page 187
- "setlocale() Set Locale" on page 338
- "strftime() Convert Date/Time to String" on page 369
- "strptime()— Convert String to Date/Time" on page 384
- "time() Determine Current Time" on page 410
- "time64() Determine Current Time" on page 411
- "<time.h>" on page 18

wcsrchr() — Locate Last Occurrence of Wide Character in String

Format

```
#include <wchar.h>
wchar_t *wcsrchr(const wchar_t *string, wchar_t character);
```

Language Level: ANSI

Threadsafe: Yes

Wide Character Function: See "Wide Characters" on page 527 for more information.

Description

The wcsrchr() function locates the last occurrence of *character* in the string pointed to by *string*. The ending wchar_t null character is considered to be part of the string.

Return Value

The wcsrchr() function returns a pointer to the character, or a NULL pointer if *character* does not occur in the string.

Example that uses wcsrchr()

This example compares the use of wcschr() and wcsrchr(). It searches the string for the first and last occurrence of p in the wide character string.

```
#include <stdio.h>
#include <wchar.h>
#define SIZE 40
int main(void)
 wchar t buf[SIZE] = L"computer program";
 wchar_t * ptr;
 int
       ch = 'p';
 /* This illustrates wcschr */
 ptr = wcschr( buf, ch );
 printf( "The first occurrence of %c in '%ls' is '%ls'\n", ch, buf, ptr );
 /* This illustrates wcsrchr */
 ptr = wcsrchr( buf, ch );
 printf( "The last occurrence of %c in '%ls' is '%ls'\n", ch, buf, ptr );
/****** Output should be similar to: *********
The first occurrence of p in 'computer program' is 'puter program'
The last occurrence of p in 'computer program' is 'program'
*/
```

Related Information

- "strchr() Search for Character" on page 358
- "strrchr() Locate Last Occurrence of Character in String" on page 388
- "strcspn() Find Offset of First Character Match" on page 364
- "strspn() —Find Offset of First Non-matching Character" on page 389
- "wcschr() Search for Wide Character" on page 451
- "wcscmp() Compare Wide-Character Strings" on page 452
- "wcscspn() Find Offset of First Wide-Character Match" on page 456
- "wcsncmp() Compare Wide-Character Strings" on page 463
- "wcswcs() Locate Wide-Character Substring" on page 487
- "wcspbrk() Locate Wide Characters in String" on page 467
- "<wchar.h>" on page 18

wcsrtombs() — Convert Wide Character String to Multibyte String (Restartable)

Format

```
#include <wchar.h>
size t wcsrtombs (char *dst, const wchar t **src, size t len,
                 mbstate t *ps);
```

Language Level: ANSI

Threadsafe: Yes, if the fourth parameter, ps, is not NULL.

Locale Sensitive: The behavior of this function might be affected by the LC_CTYPE category of the current locale. The behavior might also be affected by the LC_UNI_CTYPE category of the current locale if LOCALETYPE(*LOCALEUCS2) or LOCALETYPE(*LOCALEUTF) is specified on the compilation command. This function is not available when LOCALETYPE(*CLD) is specified on the compilation command. For more information, see "Understanding CCSIDs and Locales" on page 524.

Wide Character Function: See "Wide Characters" on page 527 for more information.

Description

This function is the restartable version of wcstombs().

The wcsrtombs() function converts a sequence of wide characters from the array indirectly pointed to by src into a sequence of corresponding multibyte characters that begins in the shift state described by ps, which, if dst is not a null pointer, are then stored into the array pointed to by dst. Conversion continues up to and including the ending null wide character, which is also stored. Conversion will stop earlier in two cases: when a code is reached that does not correspond to a valid multibyte character, or (if dst is not a null pointer) when the next multibyte element would exceed the limit of len total bytes to be stored into the array pointed to by dst. Each conversion takes place as if by a call to wcrtomb().

If dst is not a null pointer, the object pointed to by src will be assigned either a null pointer (if conversion stopped due to reaching a ending null character) or the address of the code just past the last wide character converted. If conversion stopped due to reaching a ending null wide character, the resulting state described will be the initial conversion state.

Return Value

If the first code is not a valid wide character, an encoding error will occur. wcsrtombs() stores the value of the macro EILSEQ in errno and returns (size_t) -1, but the conversion state will be unchanged. Otherwise it returns the number of bytes in the resulting multibyte character sequence, which is the same as the number of array elements changed when dst is not a null pointer.

If a conversion error occurs, errno may be set to ECONVERT.

Example that uses wcsrtombs()

```
#include <stdio.h>
#include <wchar.h>
#include <string.h>
#define SIZE 20
int main(void)
  char
          dest[SIZE];
  wchar_t *wcs = L"string";
  wchar t *ptr;
  size_t count = SIZE;
size_t length;
  mbstate_t ps = 0;
  ptr = (wchar t *) wcs;
   length = wcsrtombs(dest, ptr, count, &ps);
  printf("%d characters were converted.\n", length);
  printf("The converted string is \"%s\"\n\n", dest);
   /* Reset the destination buffer */
  memset(dest, '\0', sizeof(dest));
   /* Now convert only 3 characters */
  ptr = (wchar t *) wcs;
   length = wcsrtombs(dest, ptr, 3, &ps);
  printf("%d characters were converted.\n", length);
  printf("The converted string is \"%s\"\n\n", dest);
/****** Output should be similar to: ***********
6 characters were converted.
The converted string is "string"
3 characters were converted.
The converted string is "str"
```

- "mblen() Determine Length of a Multibyte Character" on page 196
- "mbrlen() Determine Length of a Multibyte Character (Restartable)" on page 198
- "mbrtowc() Convert a Multibyte Character to a Wide Character (Restartable)" on page 200
- "mbsrtowcs() Convert a Multibyte String to a Wide Character String (Restartable)" on page 205
- "wcrtomb() Convert a Wide Character to a Multibyte Character (Restartable)" on page 445
- "wcstombs() Convert Wide-Character String to Multibyte String" on page 482
- "<wchar.h>" on page 18

wcsspn() — Find Offset of First Non-matching Wide Character

Format

```
#include <wchar.h>
size_t wcsspn(const wchar_t *string1, const wchar_t *string2);
```

Language Level: ANSI

Threadsafe: Yes

Wide Character Function: See "Wide Characters" on page 527 for more information.

Description

The wcsspn() function computes the number of wide characters in the initial segment of the string pointed to by *string1*, which consists entirely of wide characters from the string pointed to by *string2*.

Return Value

The wcsspn() function returns the number of wide characters in the segment.

Example that uses wcsspn()

This example finds the first occurrence in the array string of a wide character that is not an a, b, or c. Because the string in this example is cabbage, the wcsspn() function returns 5, the index of the segment of cabbage before a character that is not an a, b, or c.

```
#include <stdio.h>
#include <wchar.h>
int main(void)
 wchar t * string = L"cabbage";
 wchar t * source = L"abc";
 int index;
 index = wcsspn( string, L"abc" );
 printf( "The first %d characters of \"%ls\" are found in \"%ls\"\n",
             index, string, source );
/****** Output should be similar to: *********
The first 5 characters of "cabbage" are found in "abc"
```

Related Information

- "strchr() Search for Character" on page 358
- "strcspn() Find Offset of First Character Match" on page 364
- "strpbrk() Find Characters in String" on page 383
- "strrchr() Locate Last Occurrence of Character in String" on page 388
- "strspn() —Find Offset of First Non-matching Character" on page 389
- "wcscat() Concatenate Wide-Character Strings" on page 450
- "wcschr() Search for Wide Character" on page 451
- "wcscmp() Compare Wide-Character Strings" on page 452
- "wcscspn() Find Offset of First Wide-Character Match" on page 456
- "wcsncmp() Compare Wide-Character Strings" on page 463
- "wcspbrk() Locate Wide Characters in String" on page 467
- "wcsrchr() Locate Last Occurrence of Wide Character in String" on page 470
- "wcsspn() Find Offset of First Non-matching Wide Character" on page 473
- "wcswcs() Locate Wide-Character Substring" on page 487
- "<wchar.h>" on page 18

wcsstr() — Locate Wide-Character Substring

Format

```
#include <wchar.h>
wchar_t *wcsstr(const wchar_t *wcs1, const wchar_t *wcs2);
```

Language Level: ANSI

Threadsafe: Yes.

Wide Character Function: See "Wide Characters" on page 527 for more information.

Description

The wcsstr() function locates the first occurrence of wcs2 in wcs1.

Return Value

The wcsstr() function returns a pointer to the beginning of the first occurrence of wcs2 in wcs1. If wcs2 does not appear in wcs1, the wcsstr() function returns NULL. If wcs2 points to a wide-character string with zero length, it returns wcs1.

Example that uses wcsstr()

This example uses the wcsstr() function to find the first occurrence of "hay" in the wide-character string "needle in a haystack".

Related Information

- "strstr() Locate Substring" on page 390
- "wcschr() Search for Wide Character" on page 451
- "wcsrchr() Locate Last Occurrence of Wide Character in String" on page 470
- "wcswcs() Locate Wide-Character Substring" on page 487
- "<wchar.h>" on page 18

wcstod() — Convert Wide-Character String to Double

Format

```
#include <wchar.h>
double wcstod(const wchar t *nptr, wchar t **endptr);
```

Language Level: XPG4

Threadsafe: Yes.

Locale Sensitive: The behavior of this function might be affected by the LC_CTYPE and LC_NUMERIC categories of the current locale if LOCALETYPE(*LOCALE) is specified on the compilation command. The behavior of this function might also be affected by the LC_UNI_CTYPE and LC_UNI_NUMERIC categories of the current locale if LOCALETYPE(*LOCALEUCS2) or LOCALETYPE(*LOCALEUTF) is specified on the compilation command. This function is not available when LOCALETYPE(*CLD) is specified on the compilation command. For more information, see "Understanding CCSIDs and Locales" on page 524.

Wide Character Function: See "Wide Characters" on page 527 for more information.

Description

The wcstod() function converts the initial portion of the wide-character string pointed to by *nptr* to a double value. The *nptr* parameter points to a sequence of characters that can be interpreted as a numeric binary floating-point value. The wcstod() function stops reading the string at the first character that it cannot recognize as part of a number. This character can be the wchar_t null character at the end of the string.

The wcstod() function expects *nptr* to point to a string with the following form:



The first character that does not fit this form stops the scan. In addition, a sequence of INFINITY or NAN (ignoring case) is allowed.

Return Value

The wcstod() function returns the converted double value. If no conversion could be performed, the wcstod() function returns 0. If the correct value is outside the range of representable values, the wcstod() function returns +HUGE_VAL or -HUGE_VAL (according to the sign of the value), and sets errno to ERANGE. If the correct value would cause underflow, the wcstod() function returns 0 and sets errno to ERANGE. If the string *nptr* points to is empty or does not have the expected form, no conversion is performed, and the value of nptr is stored in the object pointed to by endptr, provided that endptr is not a null pointer.

The wcstod() function does not fail if a character other than a digit follows an E or e that is read as an exponent. For example, 100elf is converted to the floating-point value 100.0.

The value of errno may be set to **ERANGE**, range error.

A character sequence of INFINITY (ignoring case) yields a value of INFINITY. A character value of NAN yields a Quiet Not-A-Number (NAN) value.

Example that uses wcstod()

This example uses the wcstod() function to convert the string wcs to a binary floating-point value.

```
#include <stdio.h>
#include <wchar.h>
int main(void)
  wchar t *wcs = L"3.1415926This stopped it";
  wchar_t *stopwcs;
```

- "strtod() strtof() strtold Convert Character String to Double, Float, and Long Double" on page 391
- "strtod32() strtod64() strtod128() Convert Character String to Decimal Floating-Point" on page 394
- "strtol() strtoll() Convert Character String to Long and Long Long Integer" on page 399
- "wcstod32() wcstod64() wcstod128()— Convert Wide-Character String to Decimal Floating-Point"
- "wcstol() wcstoll() Convert Wide Character String to Long and Long Long Integer" on page 480
- "wcstoul() wcstoull() Convert Wide Character String to Unsigned Long and Unsigned Long Long Integer" on page 485
- "<wchar.h>" on page 18

wcstod32() — wcstod64() — wcstod128()— Convert Wide-Character String to Decimal Floating-Point

Format

```
#include <wchar.h>
   _Decimal32 wcstod32(const wchar_t *nptr, wchar_t **endptr);
   _Decimal64 wcstod64(const wchar_t *nptr, wchar_t **endptr);
   _Decimal128 wcstod128(const wchar_t *nptr, wchar_t **endptr);
```

Language Level: XPG4

Threadsafe: Yes.

Locale Sensitive: The behavior of these functions might be affected by the LC_CTYPE and LC_NUMERIC categories of the current locale if LOCALETYPE(*LOCALE) is specified on the compilation command. The behavior of these functions might also be affected by the LC_UNI_CTYPE and LC_UNI_NUMERIC categories of the current locale if LOCALETYPE(*LOCALEUCS2) or LOCALETYPE(*LOCALEUTF) is specified on the compilation command. These functions are not available when LOCALETYPE(*CLD) is specified on the compilation command. For more information, see "Understanding CCSIDs and Locales" on page 524.

Wide Character Function: See "Wide Characters" on page 527 for more information.

Description

The wcstod32(), wcstod64(), and wcstod128() functions convert the initial portion of the wide-character string pointed to by *nptr* to a single-precision, double-precision, or quad-precision decimal floating-point value. The parameter *nptr* points to a sequence of characters that can be interpreted as a numeric decimal floating-point value. The wcstod32(), wcstod64(), and wcstod128() functions stop reading the string at

the first character that is not recognized as part of a number. This character can be the wchar_t null character at the end of the string. The endptr parameter is updated to point to this character, provided that endptr is not a NULL pointer.

The wcstod32(), wcstod64(), and wcstod128() functions expect nptr to point to a string with the following form:



The first character that does not fit this form stops the scan. In addition, a sequence of INFINITY or NAN (ignoring case) is allowed.

Return Value

The wcstod32(), wcstod64(), and wcstod128() functions return the value of the floating-point number, except when the representation causes an underflow or overflow. For an overflow, wcstod32() returns HUGE_VAL_D32 or -HUGE_VAL_D32; wcstod64() returns HUGE_VAL_D64 or -HUGE_VAL_D64; wcstod128() returns HUGE_VAL_D128 or -HUGE_VAL_D128. For an underflow, all functions return +0.E0.

In both the overflow and underflow cases, errno is set to ERANGE. If the string pointed to by nptr does not have the expected form, a value of +0.E0 is returned and the value of nptr is stored in the object pointed to by endptr, provided that endptr is not a NULL pointer.

The wcstod32(), wcstod64(), and wcstod128() functions do not fail if a character other than a digit follows an E or e that is read as an exponent. For example, 100elf is converted to the floating-point value 100.0.

A character sequence of INFINITY (ignoring case) yields a value of INFINITY. A character value of NAN (ignoring case) yields a Quiet Not-A-Number (NaN) value.

If necessary, the return value is rounded using the rounding mode Round to Nearest, Ties to Even.

Example that uses wcstod32(), wcstod64(), and wcstod128()

This example converts the string wcs to single-precision, double-precision, and quad-precision decimal floating-point values.

```
#include <stdio.h>
#include <wchar.h>
int main(void)
    wchar t *wcs = L"3.1415926This stopped it";
    wchar_t *stopwcs;
    printf("wcs = \"%ls\"\n", wcs);
   printf("wcstod32 = %Hf\n", wcstod32(wcs, &stopwcs));
printf(" Stopped scan at \"%1s\"\n", stopwcs);
   printf("wcs = \"%ls\"\n", wcs);
   printf("wcstod64 = %Df\n", wcstod64(wcs, &stopwcs));
   printf(" Stopped scan at \"%ls\"\n", stopwcs);
   printf("wcs = \"%ls\"\n", wcs);
   printf("wcstod128 = %DDf\n", wcstod128(wcs, &stopwcs));
   printf(" Stopped scan at \"%1s\"\n", stopwcs);
```

```
/****************************
wcs = "3.1415926This stopped it"
wcstod = 3.141593
Stopped scan at "This stopped it"
wcs = "3.1415926This stopped it"
wcstod = 3.141593
Stopped scan at "This stopped it"
wcstod = 3.141593
Stopped scan at "This stopped it"
wcs = "3.1415926This stopped it"
wcstod = 3.141593
Stopped scan at "This stopped it"
*/
```

- "strtod() strtof() strtold Convert Character String to Double, Float, and Long Double" on page 391
- "strtod32() strtod64() strtod128() Convert Character String to Decimal Floating-Point" on page 394
- "strtol() strtoll() Convert Character String to Long and Long Long Integer" on page 399
- "wcstod() Convert Wide-Character String to Double" on page 475
- "wcstol() wcstoll() Convert Wide Character String to Long and Long Long Integer" on page 480
- "wcstoul() wcstoull() Convert Wide Character String to Unsigned Long and Unsigned Long Long Integer" on page 485
- "<wchar.h>" on page 18

wcstok() — Tokenize Wide-Character String

Format

```
#include <wchar.h>
wchar_t *wcstok(wchar_t *wcs1, const wchar_t *wcs2, wchar_t **ptr);
```

Language Level: ANSI

Threadsafe: Yes.

Wide Character Function: See "Wide Characters" on page 527 for more information.

Description

The wcstok() function reads wcs1 as a series of zero or more tokens and wcs2 as the set of wide characters serving as delimiters for the tokens in wcs1. A sequence of calls to the wcstok() function locates the tokens inside wcs1. The tokens can be separated by one or more of the delimiters from wcs2. The third argument points to a wide-character pointer that you provide where the wcstok() function stores information necessary for it to continue scanning the same string.

When the wcstok() function is first called for the wide-character string wcs1, it searches for the first token in wcs1, skipping over leading delimiters. The wcstok() function returns a pointer to the first token. To read the next token from wcs1, call the wcstok() function with NULL as the first parameter (wcs1). This NULL parameter causes the wcstok() function to search for the next token in the previous token string. Each delimiter is replaced by a null character to end the token.

The wcstok() function always stores enough information in the pointer *ptr* so that subsequent calls, with NULL as the first parameter and the unmodified pointer value as the third, will start searching right after the previously returned token. You can change the set of delimiters (*wcs*2) from call to call.

Return Value

The wcstok() function returns a pointer to the first wide character of the token, or a null pointer if there is no token. In later calls with the same token string, the wcstok() function returns a pointer to the next token in the string. When there are no more tokens, the wcstok() function returns NULL.

Example that uses wcstok()

```
This example uses the wcstok() function to locate the tokens in the wide-character string str1.
#include <stdio.h>
#include <wchar.h>
int main(void)
  static wchar t str1[] = L"?a??b,,,#c";
  static wchar t str2[] = L"\t \t";
  wchar_t *t, *ptr1, *ptr2;
  t = wcstok(str1, L"?", &ptr1); /* t points to the token L"a" */
  printf("t = '%ls'\n", t);
t = wcstok(NULL, L",", &p
  t = wcstok(NULL, L",", &ptr1); /* t points to the token L"?b"*/printf("t = '%1s'\n", t);
  t = wcstok(str2, L" \t,", &ptr2); /* t is a null pointer
  printf("t = '%ls'\n", t);
  t = wcstok(NULL, L"#,", &ptr1); /* t points to the token L"c" */
  printf("t = '%ls'\n", t);
  t = wcstok(NULL, L"?", &ptr1);
                                   /* t is a null pointer
                                                                 */
  printf("t = '%ls'\n", t);
  return 0;
  /***************************
     The output should be similar to:
         t = 'a'
         t = '?b'
         t = ''
         t = 'c'
```

Related Information

}

- "strtok() Tokenize String" on page 397
- "<wchar.h>" on page 18

wcstol() — wcstoll() — Convert Wide Character String to Long and Long Long Integer

```
Format (wcstol())
#include <wchar.h>
long int wcstol(const wchar_t *nptr, wchar_t **endptr, int base);

Format (wcstoll())
#include <wchar.h>
long long int wcstoll(const wchar_t *nptr, wchar_t **endptr, int base);

Language Level: ANSI
```

Threadsafe: Yes.

Locale Sensitive: The behavior of these functions might be affected by the LC_CTYPE category of the current locale if LOCALETYPE(*LOCALE) is specified on the compilation command. The behavior of these functions might also be affected by the LC_UNI_CTYPE category of the current locale if LOCALETYPE(*LOCALEUCS2) or LOCALETYPE(*LOCALEUTF) is specified on the compilation command. These functions are not available when LOCALETYPE(*CLD) is specified on the compilation command. For more information, see "Understanding CCSIDs and Locales" on page 524.

Wide Character Function: See "Wide Characters" on page 527 for more information.

Description

The wcstol() function converts the initial portion of the wide-character string pointed to by *nptr* to a long integer value. The *nptr* parameter points to a sequence of wide characters that can be interpreted as a numerical value of type long int. The wcstol() function stops reading the string at the first wide character that it cannot recognize as part of a number. This character can be the wchar_t null character at the end of the string. The ending character can also be the first numeric character greater than or equal to the base.

The wcstoll() subroutine converts a wide-character string to a long long integer. The wide-character string is parsed to skip the initial space characters (as determined by the iswspace subroutine). Any non-space character signifies the start of a subject string that may form a long long int in the radix specified by the *base* parameter. The subject sequence is defined to be the longest initial substring that is a long long int of the expected form.

If the value of the *endptr* parameter is not null, then a pointer to the character that ended the scan is stored in *endptr*. If a long long integer cannot be formed, the value of the *endptr* parameter is set to that of the *nptr* parameter.

If the *base* parameter is a value between 2 and 36, the subject sequence's expected form is a sequence of letters and digits representing a long long integer whose radix is specified by the *base* parameter. This sequence optionally is preceded by a positive (+) or negative (-) sign. Letters from a (or A) to z (or Z) inclusive are ascribed the values 10 to 35; only letters whose ascribed values are less than that of the *base* parameter are permitted. If the *base* parameter has a value of 16, the characters 0x or 0X optionally precede the sequence of letters and digits, following the positive (+) or negative (-) sign, if present.

If the value of the *base* parameter is 0, the string determines the base. Therefore, after an optional leading sign, a leading 0 indicates octal conversion, and a leading 0x or 0X indicates hexadecimal conversion.

Return Value

The wcstol() function returns the converted long integer value. If no conversion could be performed, the wcstol() function returns 0. If the correct value is outside the range of representable values, the wcstol()function returns LONG_MAX or LONG_MIN (according to the sign of the value), and sets errno to ERANGE. If the string *nptr* points to is empty or does not have the expected form, no conversion is performed, and the value of *nptr* is stored in the object pointed to by *endptr*, provided that *endptr* is not a null pointer.

Upon successful completion, the wcstoll() subroutine returns the converted value. If no conversion could be performed, 0 is returned, and the errno global variable is set to indicate the error. If the correct value is outside the range of representable values, the wcstoll() subroutine returns a value of LONG_LONG_MAX or LONG_LONG_MIN.

The value of errno may be set to **ERANGE** (range error), or **EINVAL** (invalid argument).

Example that uses wcstol()

This example uses the wcstol () function to convert the wide-character string wcs to a long integer value. #include <stdio.h>

```
#include <wchar.h>
int main(void)
  wchar_t *wcs = L"10110134932";
  wchar_t *stopwcs;
  long
        1;
        base;
  printf("wcs = \"%ls\"\n", wcs);
  for (base=2; base<=8; base*=2) {
    1 = wcstol(wcs, &stopwcs, base);
    return 0;
  /*****************
    The output should be similar to:
    wcs = "10110134932"
      wcstol = 45
      Stopped scan at "34932"
      wcstol = 4423
      Stopped scan at "4932"
      wcstol = 2134108
      Stopped scan at "932"
```

Related Information

}

- "strtod() strtof() strtold Convert Character String to Double, Float, and Long Double" on page
- "strtod32() strtod64() strtod128() Convert Character String to Decimal Floating-Point" on page 394
- "strtol() strtoll() Convert Character String to Long and Long Long Integer" on page 399
- "strtoul() strtoull() Convert Character String to Unsigned Long and Unsigned Long Long Integer" on page 401
- "wcstod() Convert Wide-Character String to Double" on page 475
- "wcstod32() wcstod64() wcstod128()— Convert Wide-Character String to Decimal Floating-Point" on page 477
- "wcstoul() wcstoull() Convert Wide Character String to Unsigned Long and Unsigned Long Long Integer" on page 485
- "<wchar.h>" on page 18

wcstombs() — Convert Wide-Character String to Multibyte String

Format

```
#include <stdlib.h>
size_t wcstombs(char *dest, const wchar_t *string, size_t count);
```

Language Level: ANSI

Threadsafe: Yes.

Locale Sensitive: The behavior of this function might be affected by the LC_CTYPE category of the current locale. The behavior might also be affected by the LC_UNI_CTYPE category of the current locale if LOCALETYPE(*LOCALEUCS2) or LOCALETYPE(*LOCALEUTF) is specified on the compilation command. For more information, see "Understanding CCSIDs and Locales" on page 524.

Wide Character Function: See "Wide Characters" on page 527 for more information.

Description

The wcstombs() function converts the wide-character string pointed to by *string* into the multibyte array pointed to by *dest*. The converted string begins in the initial shift state. The conversion stops after *count* bytes in *dest* are filled up or a wchar_t null character is encountered.

Only complete multibyte characters are stored in dest. If the lack of space in dest would cause a partial multibyte character to be stored, wcstombs() stores fewer than n bytes and discards the invalid character.

Return Value

The wcstombs() function returns the length in bytes of the multibyte character string, not including a ending null character. The value (size_t)-1 is returned if an invalid multibyte character is encountered.

The value of errno may be set to **EILSEQ** (conversion stopped due to input character), or **ECONVERT** (conversion error).

Examples that use wcstombs()

This program is compiled with LOCALETYPE(*LOCALE) and SYSIFCOPT(*IFSIO):

```
#include <stdio.h>
#include <stdlib.h>
#include <locale.h>
#include <wchar.h>
#define STRLENGTH
#define LOCNAME
                    "qsys.lib/JA_JP.locale"
#define LOCNAME EN "gsys.lib/EN US.locale"
int main(void)
             string[STRLENGTH];
    char
    int length, s1 = 0;
   wchar t wc2[] = L"ABC";
   wchar_t wc_string[10];
   mbstate_t ps = 0;
   memset(string, '\0', STRLENGTH);
    wc string[0] = 0x00C1;
    wc string[1] = 0x4171;
   wc string[2] = 0x4172;
   wc_string[3] = 0x00C2;
   wc string[4] = 0x0000;
    /* In this first example we will convert a wide character string */
    /* to a single byte character string. We first set the locale
    /* to a single byte locale. We choose a locale with
                                                                     */
    /* CCSID 37.
    if (setlocale(LC ALL, LOCNAME EN) == NULL)
       printf("setlocale failed.\n");
    length = wcstombs(string, wc2, 10);
    /* In this case wide characters ABC are converted to */
```

```
/* single byte characters ABC, length is 3. */
    printf("string = %s, length = %d\n\n", string, length);
    /* Now lets try a multibyte example. We first must set the */
    /* locale to a multibyte locale. We choose a locale with
    /* CCSID 5026 */
    if (setlocale(LC_ALL, LOCNAME) == NULL)
       printf("setlocale failed.\n");
    length = wcstombs(string, wc string, 10);
   /* The hex look at string would now be:
    /* C10E417141720FC2 length will be 8
    /* You would need a device capable of displaying multibyte */
    /* characters to see this string.
    printf("length = %d\n\n", length);
/* The output should look like this:
string = ABC, length = 3
length = 8
                                  */
This program is compiled with LOCALETYPE(*LOCALEUCS2) and SYSIFCOPT(*IFSIO):
#include <stdio.h>
#include <stdlib.h>
#include <locale.h>
#include <wchar.h>
#define STRLENGTH
#define LOCNAME
                     "qsys.lib/JA JP.locale"
#define LOCNAME_EN "qsys.lib/EN_US.locale"
int main(void)
             string[STRLENGTH];
    int length, sl = 0;
   wchar_t wc2[] = L"ABC";
   wchar_t wc_string[10];
   mbstate t ps = 0;
    memset(string, '\0', STRLENGTH);
   wc_string[0] = 0x0041;
                                /* UNICODE A */
    wc_string[1] = 0xFF41;
   wc string[2] = 0xFF42;
   wc string[3] = 0x0042;
                                 /* UNICODE B */
   wc string[4] = 0x0000;
    /* In this first example we will convert a wide character string */
    /* to a single byte character string. We first set the locale
                                                                    */
    /* to a single byte locale. We choose a locale with
    /* CCSID 37.
                                                                    */
    if (setlocale(LC_ALL, LOCNAME_EN) == NULL)
        printf("setlocale failed.\sqrt{n}");
    length = wcstombs(string, wc2, 10);
    /* In this case wide characters ABC are converted to */
    /* single byte characters ABC, length is 3.
    printf("string = %s, length = %d\n\n", string, length);
```

- "mbstowcs() Convert a Multibyte String to a Wide Character String" on page 206
- "wcslen() Calculate Length of Wide-Character String" on page 460
- "wcsrtombs() Convert Wide Character String to Multibyte String (Restartable)" on page 472
- "wctomb() Convert Wide Character to Multibyte Character" on page 491
- "<stdlib.h>" on page 17

wcstoul() — wcstoull() — Convert Wide Character String to Unsigned Long and Unsigned Long Long Integer

```
Format (wcstoul())
#include <wchar.h>
```

```
unsigned long int wcstoul(const wchar_t *nptr, wchar_t **endptr, int base);
Format (wcstoull())
```

#include <wchar.h>
unsigned long long int wcstoull(const wchar_t *nptr, wchar_t **endptr, int base);

Language Level: ANSI

Threadsafe: Yes.

Locale Sensitive: The behavior of these functions might be affected by the LC_CTYPE category of the current locale if LOCALETYPE(*LOCALE) is specified on the compilation command. The behavior of these functions might also be affected by the LC_UNI_CTYPE category of the current locale if LOCALETYPE(*LOCALEUCS2) or LOCALETYPE(*LOCALEUTF) is specified on the compilation command. These functions are not available when LOCALETYPE(*CLD) is specified on the compilation command. For more information, see "Understanding CCSIDs and Locales" on page 524.

Wide Character Function: See "Wide Characters" on page 527 for more information.

Description

The wcstoul () function converts the initial portion of the wide-character string pointed to by nptr to an unsigned long integer value. The nptr parameter points to a sequence of wide characters that can be interpreted as a numerical value of type unsigned long int. The wcstoul () function stops reading the string at the first wide character that it cannot recognize as part of a number. This character can be the wchar_t null character at the end of the string. The ending character can also be the first numeric character greater than or equal to the base.

The wcstoull() subroutine converts a wide-character string to an unsigned long long integer. The wide-character string is parsed to skip the initial space characters (as determined by the iswspace subroutine). Any non-space character signifies the start of a subject string that may form an unsigned long long int in the radix specified by the base parameter. The subject sequence is defined to be the longest initial substring that is an unsigned long long int of the expected form.

If the value of the *endptr* parameter is not null, then a pointer to the character that ended the scan is stored in *endptr*. If an unsigned long long integer cannot be formed, the value of the *endptr* parameter is set to that of the *nptr* parameter.

If the base parameter is a value between 2 and 36, the subject sequence's expected form is a sequence of letters and digits representing an unsigned long long integer whose radix is specified by the base parameter. This sequence optionally is preceded by a positive (+) or negative (-) sign. Letters from a (or A) to z (or Z) inclusive are ascribed the values 10 to 35; only letters whose ascribed values are less than that of the base parameter are permitted. If the base parameter has a value of 16, the characters 0x or 0X optionally precede the sequence of letters and digits, following the positive (+) or negative (-) sign, if present.

If the value of the base parameter is 0, the string determines the base. Therefore, after an optional leading sign, a leading 0 indicates octal conversion, and a leading 0x or 0X indicates hexadecimal conversion.

The value of errno may be set to EINVAL (endptr is null, no numbers are found, or base is invalid), or **ERANGE** (converted value is outside the range).

Return Value

The wcstoul () function returns the converted unsigned long integer value. If no conversion could be performed, the wcstoul () function returns 0. If the correct value is outside the range of representable values, the wcstoul () function returns ULONG_MAX and sets errno to ERANGE. If the string *nptr* points to is empty or does not have the expected form, no conversion is performed, and the value of nptr is stored in the object pointed to by endptr, provided that endptr is not a null pointer.

Upon successful completion, the wcstoull() subroutine returns the converted value. If no conversion could be performed, 0 is returned, and the error global variable is set to indicate the error. If the correct value is outside the range of representable values, wcstoull() subroutine returns a value of ULONG_LONG_MAX.

Example that uses wcstoul()

This example uses the wcstoul () function to convert the string wcs to an unsigned long integer value.

```
#include <stdio.h>
#include <wchar.h>
#define BASE 2
int main(void)
  wchar t *wcs = L"1000e13 camels";
  wchar t *endptr;
  unsigned long int answer;
```

- "strtod() strtof() strtold Convert Character String to Double, Float, and Long Double" on page 391
- "strtod32() strtod64() strtod128() Convert Character String to Decimal Floating-Point" on page 394
- "strtol() strtoll() Convert Character String to Long and Long Long Integer" on page 399
- "wcstod() Convert Wide-Character String to Double" on page 475
- "wcstod32() wcstod64() wcstod128()— Convert Wide-Character String to Decimal Floating-Point" on page 477
- "wcstol() wcstoll() Convert Wide Character String to Long and Long Long Integer" on page 480
- "<wchar.h>" on page 18

wcswcs() — Locate Wide-Character Substring

Format

```
#include <wchar.h>
wchar_t *wcswcs(const wchar_t *string1, const wchar_t *string2);
```

Language Level: XPG4

Threadsafe: Yes.

Wide Character Function: See "Wide Characters" on page 527 for more information.

Description

The wcswcs() function locates the first occurrence of *string2* in the wide-character string pointed to by *string1*. In the matching process, the wcswcs() function ignores the wchar_t null character that ends *string2*.

Return Value

The wcswcs() function returns a pointer to the located string or NULL if the string is not found. If *string2* points to a string with zero length, wcswcs() returns *string1*.

Example that uses wcswcs()

This example finds the first occurrence of the wide character string pr in buffer1.

Related Information

- "strchr() Search for Character" on page 358
- "strcspn() Find Offset of First Character Match" on page 364
- "strpbrk() Find Characters in String" on page 383
- "strrchr() Locate Last Occurrence of Character in String" on page 388
- "strspn() —Find Offset of First Non-matching Character" on page 389
- "strstr() Locate Substring" on page 390
- "wcschr() Search for Wide Character" on page 451
- "wcscmp() Compare Wide-Character Strings" on page 452
- "wcscspn() Find Offset of First Wide-Character Match" on page 456
- "wcspbrk() Locate Wide Characters in String" on page 467
- "wcsrchr() Locate Last Occurrence of Wide Character in String" on page 470
- "wcsspn() Find Offset of First Non-matching Wide Character" on page 473
- "<wchar.h>" on page 18

wcswidth() — Determine the Display Width of a Wide Character String

Format

```
#include <wchar.h>
int wcswidth (const wchar_t *wcs, size_t n);
```

Language Level: XPG4

Threadsafe: Yes.

Locale Sensitive: The behavior of this function might be affected by the LC_CTYPE category of the current locale if LOCALETYPE(*LOCALE) is specified on the compilation command. The behavior of this function might also be affected by the LC_UNI_CTYPE category of the current locale if LOCALETYPE(*LOCALEUCS2) or LOCALETYPE(*LOCALEUTF) is specified on the compilation command. This function is not available when LOCALETYPE(*CLD) is specified on the compilation command. For more information, see "Understanding CCSIDs and Locales" on page 524.

Wide Character Function: See "Wide Characters" on page 527 for more information.

Description

The wcswidth() function determines the number of printing positions that a graphic representation of n wide characters (or fewer than n wide characters if a null wide character is encountered before n wide characters have been exhausted) in the wide string pointed to by wcs occupies on a display device. The number is independent of its location on the device.

The value of errno may be set to EINVAL (non-printing wide character).

Return Value

The wcswidth() function either returns:

- 0, if wcs points to a null wide character; or
- the number of printing positions occupied by the wide string pointed to by wcs; or
- -1, if any wide character in the wide string pointed to by wcs is not a printing wide character.

Example that uses wcswidth()

Related Information

- "wcswidth() Determine the Display Width of a Wide Character String" on page 488
- "<wchar.h>" on page 18

wcsxfrm() — Transform a Wide-Character String

Format

```
#include <wchar.h>
size_t wcsxfrm (wchar_t *wcs1, const wchar_t *wcs2, size_t n);
```

Language Level: XPG4

Threadsafe: Yes.

Locale Sensitive: The behavior of this function might be affected by the LC_COLLATE category of the current locale if LOCALETYPE(*LOCALE) is specified on the compilation command. The behavior of this function might also be affected by the LC_UNI_COLLATE category of the current locale if LOCALETYPE(*LOCALEUTF) is specified on the compilation command. This function is not supported when LOCALETYPE(*LOCALEUCS2) is specified on the compilation command. This function is not available when LOCALETYPE(*CLD) is specified on the compilation command. For more information, see "Understanding CCSIDs and Locales" on page 524.

Wide Character Function: See "Wide Characters" on page 527 for more information.

Description

The wcsxfrm() function transforms the wide-character string pointed to by wcs2 to values which represent character collating weights and places the resulting wide-character string into the array pointed to by wcs1.

Return Value

The wcsxfrm() function returns the length of the transformed wide-character string (not including the ending null wide character code). If the value returned is n or more, the contents of the array pointed to by wcs1 are indeterminate.

If wcsxfrm() is unsuccessful, errno is changed. The value of errno may be set to EINVAL (the *wcs1* or *wcs2* arguments contain characters which are not available in the current locale).

Example that uses wcsxfrm()

```
#include <stdio.h>
#include <wchar.h>

int main(void)
{
    wchar_t *wcs;
    wchar_t buffer[80];
    int length;

    printf("Type in a string of characters.\n ");
    wcs = fgetws(buffer, 80, stdin);
    length = wcsxfrm(NULL, wcs, 0);
    printf("You would need a %d element array to hold the wide string\n", length);
    printf("\n\n%S\n\n transformed according", wcs);
    printf(" to this program's locale. \n");
}
```

Related Information

- "strxfrm() Transform String" on page 403
- "<wchar.h>" on page 18

wctob() — Convert Wide Character to Byte

Format

```
#include <stdio.h>
#include <wchar.h>
int wctob(wint_t wc);
```

Language Level: ANSI

Threadsafe: Yes.

Locale Sensitive: The behavior of this function might be affected by the LC_CTYPE category of the current locale. The behavior might also be affected by the LC_UNI_CTYPE category of the current locale if LOCALETYPE(*LOCALEUCS2) or LOCALETYPE(*LOCALEUTF) is specified on the compilation command. This function is not available when LOCALETYPE(*CLD) is specified on the compilation command. For more information, see "Understanding CCSIDs and Locales" on page 524.

Wide Character Function: See "Wide Characters" on page 527 for more information.

Description

The wctob() function determines whether *wc* corresponds to a member of the extended character set, whose multibyte character has a length of 1 byte when in the initial shift state.

Return Value

If c corresponds to a multibyte character with a length of 1 byte, the wctob() function returns the single-byte representation. Otherwise, it returns EOF.

If a conversion error occurs, errno may be set to ECONVERT.

Example that uses wctob()

This example uses the wctob() function to test if the wide character A is a valid single-byte character.

Related Information

- "mbtowc() Convert Multibyte Character to a Wide Character" on page 210
- "wctomb() Convert Wide Character to Multibyte Character"
- "wcstombs() Convert Wide-Character String to Multibyte String" on page 482
- "<wchar.h>" on page 18

wctomb() — Convert Wide Character to Multibyte Character

Format

```
#include <stdlib.h>
int wctomb(char *string, wchar_t character);
```

Language Level: ANSI

Threadsafe: No. Use wcrtomb() instead.

Locale Sensitive: The behavior of this function might be affected by the LC_CTYPE category of the current locale. The behavior might also be affected by the LC_UNI_CTYPE category of the current locale if LOCALETYPE(*LOCALEUCS2) or LOCALETYPE(*LOCALEUTF) is specified on the compilation command. For more information, see "Understanding CCSIDs and Locales" on page 524.

Wide Character Function: See "Wide Characters" on page 527 for more information.

Description

The wctomb() function converts the wchar_t value of *character* into a multibyte array pointed to by *string*. If the value of *character* is 0, the function is left in the initial shift state. At most, the wctomb() function stores MB_CUR_MAX characters in string.

The conversion of the wide character is the same as described in wcstombs(). See this function for a Unicode example.

Return Value

The wctomb() function returns the length in bytes of the multibyte character. The value -1 is returned if character is not a valid multibyte character. If string is a NULL pointer, the wctomb() function returns nonzero if shift-dependent encoding is used, or 0 otherwise.

If a conversion error occurs, errno may be set to ECONVERT.

Example that uses wctomb()

This example converts the wide character c to a multibyte character.

```
#include <stdio.h>
#include <stdlib.h>
#include <wchar.h>
#define SIZE 40
int main(void)
 static char buffer[ SIZE ];
 wchar t wch = L'c';
 int length;
 length = wctomb( buffer, wch );
 printf( "The number of bytes that comprise the multibyte "
            "character is %i\n", length );
 printf( "And the converted string is \"%s\"\n", buffer );
/******* Output should be similar to: **********
The number of bytes that comprise the multibyte character is 1
And the converted string is "c"
```

Related Information

- "mbtowc() Convert Multibyte Character to a Wide Character" on page 210
- "wcslen() Calculate Length of Wide-Character String" on page 460
- "wcrtomb() Convert a Wide Character to a Multibyte Character (Restartable)" on page 445
- "wcstombs() Convert Wide-Character String to Multibyte String" on page 482
- "wcsrtombs() Convert Wide Character String to Multibyte String (Restartable)" on page 472
- "<stdlib.h>" on page 17

wctrans() —Get Handle for Character Mapping

Format

```
#include <wctype.h>
wctrans t wctrans(const char *property);
```

Language Level: ANSI

Threadsafe: Yes.

Description

The wctrans() function returns a value with type wctrans_t. This value describes a mapping between wide characters. The string argument *property* is a wide character mapping name. The wctrans_t equivalent of the wide character mapping name is returned by this function. The toupper and tolower wide character mapping names are defined in all locales.

Return Value

If property is a valid wide character mapping name, the wctrans() function returns a nonzero value that is valid as the second argument to the towctrans() function. Otherwise, it returns 0.

Example that uses wctrans()

This example translates the lowercase alphabet to uppercase, and back to lowercase.

```
#include <stdio.h>
#include <stdlib.h>
#include <string.h>
#include <wchar.h>
#include <wctype.h>
int main()
  char *alpha = "abcdefghijklmnopqrstuvwxyz";
  char *tocase[2] = {"toupper", "tolower"};
  wchar t *wcalpha;
  int i, j;
  size_t alphalen;
  alphalen = strlen(alpha)+1;
  wcalpha = (wchar t *)malloc(sizeof(wchar t)*alphalen);
  mbstowcs(wcalpha, alpha, 2*alphalen);
  for (i=0; i<2; ++i) {
     printf("Input string: %ls\n", wcalpha);
     for (j=0; j<strlen(alpha); ++j) {</pre>
  wcalpha[j] = (wchar_t)towctrans((wint_t)wcalpha[j], wctrans(tocase[i]));
 printf("Output string: %ls\n", wcalpha);
 printf("\n");
return 0;
Input string: abcdefghijklmnopqrstuvwxyz
Output string: ABCDEFGHIJKLMNOPQRSTUVWXYZ
Input string: ABCDEFGHIJKLMNOPQRSTUVWXYZ
Output string: abcdefghijklmnopqrstuvwxyz
```

Related Information

- "towctrans() Translate Wide Character" on page 416
- "<wctype.h>" on page 19

wctype() — Get Handle for Character Property Classification

Format

#include <wctype.h> wctype t wctype(const char *property);

Language Level: XPG4

Threadsafe: Yes.

Description

The wctype() function is defined for valid character class names. The property is a string that identifies a generic character class. These character class names are defined in all locales: alnum, alpha, blank, cntrl, digit, graph, lower, print, punct, space, upper, xdigit. The function returns a value of type wctype_t, which can be used as the second argument to a call of the iswctype() function.

The wctype() function determines values of wctype_t according to rules of the coded character set that are defined by character type information in the program's locale (category LC_CTYPE). Values that are returned by the wctype() are valid until a call to setlocale() that changes the category LC_CTYPE.

Return Value

The wctype() function returns zero if the given property name is not valid. Otherwise, it returns a value of type wctype_t that can be used in calls to iswctype().

Example that uses wctype()

```
#include <wchar.h>
          UPPER_LIMIT
#define
                         0xFF
      int main(void)
         int
               WC;
                                         UPPER LIMIT;
                (wc
                     =
                          0;
                               WC <=
                                                        wc++)
            printf("%#4x ",
                               wc);
            printf("%c",
                            iswctype(wc,
                                            wctype("print")) ?
                                                                          : "
                                                                   WC
");
            printf("%s",
                            iswctype(wc,
                                            wctype("alnum")) ?
                                                                   "AN"
");
            printf("%s",
                                                                   "A"
                                            wctype("alpha"))
                            iswctype(wc,
");
            printf("%s",
                            iswctype(wc,
                                            wctype("blank"))
                                                                   "B"
");
            printf("%s",
                                            wctype("cntrl")) ?
                                                                   "C"
                            iswctype(wc,
");
            printf("%s",
                                            wctype("digit")) ?
                                                                   "D"
                            iswctype(wc,
");
            printf("%s",
                                            wctype("graph")) ?
                                                                   "G"
                            iswctype(wc,
");
            printf("%s",
                            iswctype(wc,
                                            wctype("lower")) ?
                                                                   "L"
");
                                                                   "PU"
            printf("%s",
                            iswctype(wc,
                                            wctype("punct"))
");
                                                                   "S"
            printf("%s",
                            iswctype(wc,
                                            wctype("space")) ?
");
            printf("%s",
                            iswctype(wc,
                                            wctype("print")) ?
                                                                   "PR"
");
                                                                   "U"
            printf("%s",
                                            wctype("upper")) ?
                            iswctype(wc,
");
            printf("%s",
                            iswctype(wc,
                                            wctype("xdigit")) ?
                                                                   "Х"
");
            putchar('\n');
         return
                  0;
                            should
                                           similar
            0x1f
                               С
                                                 S
            0x20
                            В
                                                       PR
            0x21
                                        G
                                                PU
                                                         PR
                                                PU
                                                         PR
            0x22
                                        G
                                        G
                                                PU
                                                         PR
            0x23
                                        G
                                                PU
                                                         PR
            0x24
                    $
            0x25
                                        G
                                                PU
                                                         PR
            0x26
                                        G
                                                PU
                                                         PR
                                                         PR
            0x27
                                        G
                                                PU
            0x28
                                        G
                                                PU
                                                         PR
            0x29
                                        G
                                                PU
                                                         PR
            0x2a
                                        G
                                                PU
                                                         PR
            0x2b
                                        G
                                                PU
                                                         PR
                                        G
                                                         PR
            0x2c
                                                 PU
                                        G
                                                         PR
            0x2d
                                                PU
            0x2e
                                         G
                                                          PR
            0x2f
                                                 PU
                                                          PR
                                            G
                                                                   Χ
            0x30
                    0
                        AN
                                      D
                                                           PR
                        AN
            0x31
                    1
                                      D
                                            G
                                                           PR
                                                                   Χ
            0x32
                    2
                        AN
                                      D
                                            G
                                                                   Χ
                                            G
                                                                   Χ
            0x33
                    3
                        AN
                                       D
                                                           PR
            0x34
                    4
                        ΑN
                                       D
                                            G
                                                           PR
                                                                   Χ
                                            G
                                                           PR
                                                                   Χ
            0x35
                        AN
                                       D
      }
```

Related Information

- "<wchar.h>" on page 18
- "<wctype.h>" on page 19

wcwidth() — Determine the Display Width of a Wide Character

Format

```
#include <wchar.h>
int wcwidth (const wint t wc);
```

Language Level: XPG4

Threadsafe: Yes.

Locale Sensitive: The behavior of this function might be affected by the LC_CTYPE category of the current locale. The behavior might also be affected by the LC_UNI_CTYPE category of the current locale if LOCALETYPE(*LOCALEUCS2) or LOCALETYPE(*LOCALEUTF) is specified on the compilation command. This function is not available when LOCALETYPE(*CLD) is specified on the compilation command. For more information, see "Understanding CCSIDs and Locales" on page 524.

Wide Character Function: See "Wide Characters" on page 527 for more information.

Description

The wcwidth() function determines the number of printing positions that a graphic representation of wc occupies on a display device. Each of the printing wide characters occupies its own number of printing positions on a display device. The number is independent of its location on the device.

The value of errno may be set to **EINVAL** (non-printing wide character).

Return Value

The wcwidth() function either returns:

- 0, if wc is a null wide character; or
- the number of printing position occupied by wc; or
- -1, if wc is not a printing wide character.

Example that uses wcwidth()

```
#include <stdio.h>
#include <wchar.h>
int main(void)
 wint t wc = L'A';
 printf("%lc has a width of %d\n", wc, wcwidth(wc));
 return 0;
 The output should be similar to :
 A has a width of 1
 }
```

Related Information

- "wcswidth() Determine the Display Width of a Wide Character String" on page 488
- "<wchar.h>" on page 18

wfopen() —Open Files

Format

```
#include <ifs.h>
FILE * wfopen(const wchar t *filename,const wchar t *mode);
```

Language Level: ILE C Extension

Threadsafe: Yes

Locale Sensitive: This function is only available when LOCALETYPE(*LOCALEUCS2) or LOCALETYPE(*LOCALEUTF) is specified on the compilation command. For more information, see "Understanding CCSIDs and Locales" on page 524.

Integrated File System Interface: This function is not available when SYSIFCOPT(*NOIFSIO) is specified on the compilation command.

Wide Character Function: See "Wide Characters" on page 527 for more information.

Description

The wfopen() function works like the fopen() function, except:

- wfopen() accepts file name and mode as wide characters.
- The default CCSID for files opened with wfopen() (used when the ccsid=value, o_ccsid=value, and codepage=value keywords are not specified) is UCS2 when LOCALETYPE(*LOCALEUCS2) is specified on the compilation command. The default CCSID is UTF-32 when LOCALETYPE(*LOCALEUTF) is specified on the compilation command.

wmemchr() —Locate Wide Character in Wide-Character Buffer

Format

```
#include <wchar.h>
wchar_t *wmemchr(const wchar_t *s, wchar_t c, size_t n);
```

Language Level: ANSI

Threadsafe: Yes.

Wide Character Function: See "Wide Characters" on page 527 for more information.

Description

The wmemchr() function locates the first occurrence of c in the initial n wide characters of the object pointed to by s. If n has the value 0, the wmemchr() function finds no occurrence of c, and returns a NULL pointer.

Return Value

The wmemchr() function returns a pointer to the located wide character, or a NULL pointer if the wide character does not occur in the object.

Example that uses wmemchr()

This example finds the first occurrence of 'A' in the wide-character string.

```
#include <stdio.h>
#include <wchar.h>

main()
{
    wchar_t *in = L"1234ABCD";
    wchar_t *ptr;
    wchar_t fnd = L'A';

    printf("\nEXPECTED: ABCD");
    ptr = wmemchr(in, L'A', 6);
    if (ptr == NULL)
        printf("\n** ERROR ** ptr is NULL, char L'A' not found\n");
    else
        printf("\nRECEIVED: %ls \n", ptr);
}
```

Related Information

- "memchr() Search Buffer" on page 211
- "strchr() Search for Character" on page 358
- "wcschr() Search for Wide Character" on page 451
- "wmemcmp() —Compare Wide-Character Buffers"
- "wmemcpy() —Copy Wide-Character Buffer" on page 499
- "wmemmove() Copy Wide-Character Buffer" on page 500
- "wmemset() Set Wide Character Buffer to a Value" on page 501
- "<wchar.h>" on page 18

wmemcmp() —Compare Wide-Character Buffers

Format

```
#include <wchar.h>
int wmemcmp(const wchar_t *s1, const wchar_t *s2, size_t n);
```

Language Level: ANSI

Threadsafe: Yes.

Wide Character Function: See "Wide Characters" on page 527 for more information.

Description

The wmemcmp() function compares the first n wide characters of the object pointed to by s1 to the first n wide characters of the object pointed to by s2. If n has the value 0, the wmemcmp() function returns 0.

Return Value

The wmemcmp() function returns a value according to the relationship between the two strings, s1 and s2:

Integer Value	Meaning
Less than 0	s1 less than s2
0	s1 equal to s2
Greater than 0	s1 greater than s2

Example that uses wmemcmp()

This example compares the wide-character string in to out using the wmemcmp() function.

```
#include <wchar.h>
#include <stdio.h>
#include <locale.h>
main()
   int rc;
  wchar_t *in = L"12345678";
  wchar_t *out = L"12AAAAAB";
  setlocale(LC ALL, "POSIX");
  printf("\nGREATER is the expected result");
   rc = wmemcmp(in, out, 3);
   if (rc == 0)
     printf("\nArrays are EQUAL %ls %ls \n", in, out);
   if (rc > 0)
     printf("\nArray %ls GREATER than %ls \n", in, out);
     printf("\nArray %ls LESS than %ls \n", in, out);
   /*****************
     The output should be:
     GREATER is the expected result
     Array 12345678 GREATER than 12AAAAAB
```

Related Information

- "memcmp() Compare Buffers" on page 212
- "strcmp() Compare Strings" on page 359
- "wcscmp() Compare Wide-Character Strings" on page 452
- "wcsncmp() Compare Wide-Character Strings" on page 463
- "wmemchr() —Locate Wide Character in Wide-Character Buffer" on page 497
- "wmemcpy() —Copy Wide-Character Buffer"
- "wmemmove() Copy Wide-Character Buffer" on page 500
- "wmemset() Set Wide Character Buffer to a Value" on page 501
- "<wchar.h>" on page 18

wmemcpy() —Copy Wide-Character Buffer

Format

```
#include <wchar.h>
wchar_t *wmemcpy(wchar_t *s1, const wchar_t *s2, size_t n);
```

Language Level: ANSI

Threadsafe: Yes.

Wide Character Function: See "Wide Characters" on page 527 for more information.

Description

The wmemcpy() function copies n wide characters from the object pointed to by s2 to the object pointed to by s1. If s1 and s2 overlap, the result of the copy is unpredictable. If n has the value 0, the wmemcpy() function copies 0 wide characters.

Return Value

The wmemcpy() function returns the value of s1.

Example that uses wmemcpy()

This example copies the first four characters from out to in. In the expected output, the first four characters in both strings will be "ABCD".

```
#include <wchar.h>
#include <stdio.h>

main()
{
    wchar_t *in = L"12345678";
    wchar_t *out = L"ABCDEFGH";
    wchar_t *ptr;

    printf("\nExpected result: First 4 chars of in change");
    printf(" and are the same as first 4 chars of out");
    ptr = wmemcpy(in, out, 4);
    if (ptr == in)
        printf("\nArray in %ls array out %ls \n", in, out);
    else
    {
    printf("\n*** ERROR ***");
    printf(" returned pointer wrong");
    }
}
```

Related Information

- "memcpy() Copy Bytes" on page 213
- "strcpy() Copy Strings" on page 363
- "strncpy() Copy Strings" on page 379
- "wcscpy() Copy Wide-Character Strings" on page 455
- "wcsncpy() Copy Wide-Character Strings" on page 465
- "wmemchr() —Locate Wide Character in Wide-Character Buffer" on page 497
- "wmemcmp() —Compare Wide-Character Buffers" on page 498
- "wmemmove() Copy Wide-Character Buffer"
- "wmemset() Set Wide Character Buffer to a Value" on page 501
- "<wchar.h>" on page 18

wmemmove() — Copy Wide-Character Buffer

Format

```
#include <wchar.h>
wchar_t *wmemmove(wchar_t *s1, const wchar_t *s2, size_t n);
```

Language Level: ANSI

Threadsafe: Yes.

Wide Character Function: See "Wide Characters" on page 527 for more information.

Description

The wmemmove() function copies n wide characters from the object pointed to by s2 to the object pointed to by s1. Copying takes place as if the n wide characters from the object pointed to by s2 are first copied into a temporary array, of n wide characters, that does not overlap the objects pointed to by s1 or s2. Then, the wmemmove() function copies the n wide characters from the temporary array into the object pointed to by s1. If n has the value 0, the wmemmove() function copies 0 wide characters.

Return Value

The wmemmove() function returns the value of *s*1.

Example that uses wmemmove()

This example copies the first five characters in a string to overlay the last five characters in the same string. Since the string is only nine characters long, the source and target overlap.

Related Information

- "memmove() Copy Bytes" on page 216
- "wmemchr() —Locate Wide Character in Wide-Character Buffer" on page 497
- "wmemcpy() —Copy Wide-Character Buffer" on page 499
- "wmemcmp() —Compare Wide-Character Buffers" on page 498
- "wmemset() Set Wide Character Buffer to a Value"
- "<wchar.h>" on page 18

wmemset() — Set Wide Character Buffer to a Value

Format

```
#include <wchar.h>
wchar_t *wmemset(wchar_t *s, wchar_t c, size_t n);
```

Language Level: ANSI

Threadsafe: Yes.

Wide Character Function: See "Wide Characters" on page 527 for more information.

Description

The wmemset () function copies the value of c into each of the first n wide characters of the object pointed to by s. If n has the value 0, the wmemset () function copies 0 wide characters.

Return Value

The wmemset () function returns the value of s.

Example that uses wmemset()

This example sets the first 6 wide characters to the wide character 'A'.

```
#include <wchar.h>
#include <stdio.h>
void main()
  wchar t * in = L"1234ABCD";
  wchar t *ptr;
  printf("\nEXPECTED: AAAAAACD");
  ptr = wmemset(in, L'A', 6);
   if (ptr == in)
      printf("\nResults returned - %ls \n", ptr);
  else
      printf("\n** ERROR ** wrong pointer returned\n");
}
```

Related Information

- "memset() Set Bytes to Value" on page 217
- "wmemchr() —Locate Wide Character in Wide-Character Buffer" on page 497
- "wmemcpy() —Copy Wide-Character Buffer" on page 499
- "wmemcmp() —Compare Wide-Character Buffers" on page 498
- "wmemmove() Copy Wide-Character Buffer" on page 500
- "<wchar.h>" on page 18

wprintf() — Format Data as Wide Characters and Print

Format

```
#include <stdio.h>
int wprintf(const wchar t *format,...);
```

Language Level: ANSI

Threadsafe: Yes.

Locale Sensitive: The behavior of this function might be affected by the LC CTYPE and LC NUMERIC categories of the current locale. The behavior might also be affected by the LC_UNI_CTYPE and LC_UNI_NUMERIC categories of the current locale if LOCALETYPE(*LOCALEUCS2) or LOCALETYPE(*LOCALEUTF) is specified on the compilation command. This function is not available when LOCALETYPE(*CLD) is specified on the compilation command. For more information, see "Understanding CCSIDs and Locales" on page 524.

Integrated File System Interface: This function is not available when SYSIFCOPT(*NOIFSIO) is specified on the compilation command.

Wide Character Function: See "Wide Characters" on page 527 for more information.

Description

```
A wprintf(format, ...) is equivalent to fwprintf(stdout, format, ...).
```

Return Value

The wprintf() function returns the number of wide characters transmitted. If an output error occurred, the wprintf() function returns a negative value.

Example that uses wprintf()

This example prints the wide character *a*. Date and time may be formatted according to your locale's representation. The output goes to stdout.

```
#include <wchar.h>
#include <stdarg.h>
#include <locale.h>

int main(void)

{
    setlocale(LC_ALL, "POSIX");
    wprintf (L"%c\n", L'a');
    return(0);
}

/* A long 'a' is written to stdout */
```

Related Information

- "printf() Print Formatted Characters" on page 228
- "btowc() Convert Single Byte to Wide Character" on page 53
- "mbrtowc() Convert a Multibyte Character to a Wide Character (Restartable)" on page 200
- "vfwprintf() Format Argument Data as Wide Characters and Write to a Stream" on page 427
- "fwprintf() Format Data as Wide Characters and Write to a Stream" on page 142
- "vswprintf() Format and Write Wide Characters to Buffer" on page 438
- "<wchar.h>" on page 18

wscanf() — Read Data Using Wide-Character Format String

Format

```
#include <stdio.h>
int wscanf(const wchar_t *format,...);
```

Language Level: ANSI

Threadsafe: Yes.

Locale Sensitive: The behavior of this function might be affected by the LC_CTYPE and LC_NUMERIC categories of the current locale. The behavior might also be affected by the LC_UNI_CTYPE and LC_UNI_NUMERIC categories of the current locale if LOCALETYPE(*LOCALEUCS2) or

LOCALETYPE(*LOCALEUTF) is specified on the compilation command. This function is not available when LOCALETYPE(*CLD) is specified on the compilation command. For more information, see "Understanding CCSIDs and Locales" on page 524.

Integrated File System Interface: This function is not available when SYSIFCOPT(*NOIFSIO) is specified on the compilation command.

Wide Character Function: See "Wide Characters" on page 527 for more information.

Description

The wscanf() function is equivalent to the fwscanf() function with the argument stdin interposed before the arguments of the wscanf() function.

Return Value

If an input failure occurs before any conversion, the wscanf() function returns the value of the macro EOF.

Otherwise, the wscanf() function returns the number of input items assigned. It can be fewer than provided for, or even zero, in the event of an early matching failure.

Example that uses wscanf()

This example scans various types of data.

```
#include <stdio.h>
#include <wchar.h>
int main(void)
  int i;
  float fp;
  char c,s[81];
  printf("Enter an integer, a real number, a character and a string : \n"); if (wscanf(L"%d %f %c %s", &i, &fp,&c, s) != 4)
     printf("Some fields were not assigned\n");
     printf("integer = %d\n", i);
     printf("real number = %f\n", fp);
     printf("character = %c\n", c);
     printf("string = %s\n", s);
  return 0;
  /***********************************
     The output should be similar to:
     Enter an integer, a real number, a character and a string :
     12 2.5 a yes
     integer = 12
     real number = 2.500000
     character = a
     string = yes
  }
```

Related Information

- "fscanf() Read Formatted Data" on page 132
- "fwprintf() Format Data as Wide Characters and Write to a Stream" on page 142

- "fwscanf() Read Data from Stream Using Wide Character" on page 146
- "scanf() Read Data" on page 329
- "sscanf() Read Data" on page 354
- "swprintf() Format and Write Wide Characters to Buffer" on page 404
- "swscanf() Read Wide Character Data" on page 406
- "vfscanf() Read Formatted Data" on page 426
- "vfwscanf() Read Formatted Wide Character Data" on page 429
- "vscanf() Read Formatted Data" on page 432
- "vsscanf() Read Formatted Data" on page 436
- "vswscanf() Read Formatted Wide Character Data" on page 440
- "vwscanf() Read Formatted Wide Character Data" on page 444
- "wprintf() Format Data as Wide Characters and Print" on page 502
- "<wchar.h>" on page 18

Chapter 3. Runtime Considerations

This chapter provides the following information:

- Exception and condition management
- Interlanguage data type compatibility
- CCSID (Coded Character Set Identifier) source file conversion
- Heap memory

errno Macros

The following table lists which error macros the ILE C library functions can set.

Table 12. errno Macros

Error Macro	Description	Set by Function	
EBADDATA	The message data is not valid. perror, strerror		
EBADF	The catalog descriptor is not valid. catclose, catgets, clearerr, fget fgetpos, fgets, fileno, freopen, fsetpos, getc, rewind		
EBADKEYLN	The key length specified is not valid.	_Rreadk, _Rlocate	
EBADMODE	The file mode specified is not valid.	fopen, freopen, _Ropen	
EBADNAME	Bad file name specified.	fopen, freopen, _Ropen	
EBADPOS	The position specified is not valid.	fsetpos	
EBADSEEK	Bad offset for a seek operation.	fgetpos, fseek	
EBUSY	The record or file is in use.	perror, strerror	
ECONVERT	Conversion error.	wcstomb, wcswidth	
EDOM	Domain error in math function.	acos, asin, atan2, cos, exp, fmod, gamma, hypot, j0, j1, jn, y0, y1, yn, log, log10, pow, sin, strtol, strtoul, sqrt, tan	
EGETANDPUT	An illegal read operation occurred after a write operation.	fgetc, fread, getc, getchar	
EILSEQ	The character sequence does not form a valid multibyte character. fgetwc, fgetws, getwc, m mbrtowc, mbsrtowcs, mb mbtowc, printf, scanf, ur wcrtomb, wcsrtombs, wcwtomb, wcswidth, wcw		
EINVAL	The signal is not valid.	printf, scanf, signal, swprintf, swscanf, wcstol, wcstoll, wcstoul, wcstoull	
EIO	Consecutive calls of I/O occurred. I/O		
EIOERROR	A non-recoverable I/O error All I/O functions occurred.		
EIORECERR	A recoverable I/O error occurred. All I/O functions		
ENODEV	Operation attempted on a wrong device. fgetpos, fsetpos, fseek, ftell,		
ENOENT	File or library is not found. perror, strerror		

Table 12. errno Macros (continued)

Error Macro Description		Set by Function
ENOPOS	No record at specified position.	fsetpos
ENOREC	Record not found.	fread, perror, strerror
ENOTDLT	File is not opened for delete operations.	_Rdelete
ENOTOPEN	File is not opened.	clearerr, fclose, fflush, fgetpos, fopen, freopen, fseek, ftell, setbuf, setvbuf, _Ropen, _Rclose
ENOTREAD	File is not opened for read operations.	fgetc, fread, ungetc, _Rreadd, _Rreadf, _Rreadindv, _Rreadk, _Rreadl, _Rreadn, _Rreadnc, _Rreadp, _Rreads, _Rlocate
ENOTUPD	File is not opened for update operations.	_Rrlslck, _Rupdate
ENOTWRITE	File is not opened for write operations.	fputc, fwrite, _Rwrite, _Rwrited, _Rwriterd
ENUMMBRS	More than 1 member.	ftell
ENUMRECS	Too many records.	ftell
EPAD	Padding occurred on a write operation.	fwrite
EPERM	Insufficient authorization for access.	perror, strerror
EPUTANDGET	An illegal write operation occurred after a read operation.	fputc, fwrite, fputs, putc, putchar
ERANGE	Range error in math function.	cos, cosh, gamma, exp, j0, j1, jn, y0, y1, yn, log, log10, ldexp, pow, sin, sinh, strtod, strtol, strtoul, tan, wcstol, wcstoll, wcstoul, wcstoul, wcstod
ERECIO	File is opened for record I/O, so character-at-a-time processing functions cannot be used.	fgetc, fgetpos, fputc, fread, fseek, fsetpos, ftell
ESTDERR	stderr cannot be opened.	feof, ferror, fgetpos, fputc, fseek, fsetpos, ftell, fwrite
ESTDIN	stdin cannot be opened.	fgetc, fgetpos, fread, fseek, fsetpos, ftell
ESTDOUT	stdout cannot be opened.	fgetpos, fputc, fseek, fsetpos, ftell, fwrite
ETRUNC	Truncation occurred on I/O operation.	Any I/O function that reads or writes a record sets errno to ETRUNC.

errno Values for Integrated File System Enabled C Stream I/O

The following table describes the possible settings when using integrated file system enabled stream I/O.

Table 13. errno Values for Integrated File System Enabled C Stream I/O

C Stream Function	Possible errno Values
clearerr	EBADF

Table 13. errno Values for Integrated File System Enabled C Stream I/O (continued)

C Stream Function	Possible errno Values	
fclose	EAGAIN, EBADF, EIO, ESCANFAILURE, EUNKNOWN	
feof	EBADF	
ferror	EBADF	
fflush	EACCES, EAGAIN, EBADF, EBUSY, EDAMAGE, EFAULT, EFBIG, EINVAL, EIO, ENOMEM, ENOSPC, ETRUNC, EUNKNOWN, EPUTANDGET, ENOTWRITE, EPAD	
fgetc	EBADF, EACCES, EAGAIN, EBUSY, EDAMAGE, EFAULT, EINVAL, EIO, ENOMEM, EUKNOWN, EGETANDPUT, EDOM, ENOTREAD,	
fgetpos	EACCESS, EAGAIN, EBADF, EBUSY, EDAMAGE, EFAULT, EINVAL, EIO, ENOSYSRSC, EUNATCH, EUNKNOWN	
fgets	EBADF, EACCES, EAGAIN, EBUSY, EDAMAGE, EFAULT, EINVAL, EIO, ENOMEM, EUKNOWN, EGETANDPUT, EDOM, ENOTREAD	
fgetwc	EBADF, EILSEQ	
fgetws	EBADF, EILSEQ	
fopen	EAGAIN, EBADNAME, EBADF, ECONVERT, EDAMAGE, EEXITS, EFAULT, EINVAL, EIO, EISDIR, ELOOP, ENOENT, ENOMEM, ENOSPC, ENOSYS, ENOSYSRSC, ENOTDIR, ESCANFAILURE	
fprintf	EACCES, EAGAIN, EBADF, EBUSY, EDAMAGE, EFAULT, EFBIG, EINVAL, EIO, ENOMEM, ENOSPC, ETRUNC, EUNKNOWN, EPUTANDGET, ENOTWRITE, EPAD	
fputc	EACCES, EAGAIN, EBADF, EBUSY, EDAMAGE, EFAULT, EFBIG, EINVAL, EIO, ENOMEM, ENOSPC, ETRUNC, EUNKNOWN, EPUTANDGET, ENOTWRITE, EPAD	
fputs	EACCES, EAGAIN, EBADF, EBUSY, EDAMAGE, EFAULT, EFBIG, EINVAL, EIO, ENOMEM, ENOSPC, ETRUNC, EUNKNOWN, EPUTANDGET, ENOTWRITE, EPAD	
fread	EBADF, EACCES, EAGAIN, EBUSY, EDAMAGE, EFAULT, EINVAL, EIO, ENOMEM, EUKNOWN, EGETANDPUT, EDOM, ENOTREAD	
freopen	EACCES, EAGAIN, EBADNAME, EBADF, EBUSY, ECONVERT, EDAMAGE, EEXITS, EFAULT EINVAL, EIO, EISDIR, ELOOP, EMFILE, ENAMETOOLONG, ENFILE, ENOENT, ENOMEM, ENOSPC, ENOSYS, ENOSYSRSC, ENOTDIR	
fscanf	EBADF, EACCES, EAGAIN, EBUSY, EDAMAGE, EFAULT, EINVAL, EIO, ENOMEM, EUKNOWN, EGETANDPUT, EDOM, ENOTREAD	
fseek	EACCES, EAGAIN, EBADF, EBUSY, EDAMAGE, EINVAL, EIO, ENOENT, ENOSPC, ENOSYSRSC, ESPIPE, EUNKNOWN, EFAULT, EPERM, EUNATCH, EUNKNOWN	
fsetpos	EACCES, EAGAIN, ABADF, EBUSY, EDAMAGE, EINVAL, EIO, ENOENT, ENOSPC, ENOSYSRSC, ESPIPE, EUNKNOWN, EFAULT, EPERM, EUNATCH, EUNKNOWN	
ftell	EACCESS, EAGAIN, EBADF, EBUSY, EDAMAGE, EFAULT, EINVAL, EIO, ENOSYSRSC, EUNATCH, EUNKNOWN	
fwrite	EACCESS, EAGAIN, EBADF, EBUSY, EDAMAGE, EFAULT, EINVAL, EIO, ENOSYSRSC, EUNATCH, EUNKNOWN	
getc	EBADF, EACCES, EAGAIN, EBUSY, EDAMAGE, EFAULT, EINVAL, EIO, ENOMEM, EUKNOWN, EGETANDPUT, EDOM, ENOTREAD	
getchar	EBADF, EACCES, EAGAIN, EBUSY, EDAMAGE, EFAULT, EINVAL, EIO, ENOMEM, EUKNOWN, EGETANDPUT, EDOM, ENOTREAD	
gets	EBADF, EACCES, EAGAIN, EBUSY, EDAMAGE, EFAULT, EINVAL, EIO, ENOMEM, EUKNOWN, EGETANDPUT, EDOM, ENOTREAD	
getwc	EBADF, EILSEQ	
perror	EBADF	

Table 13. errno Values for Integrated File System Enabled C Stream I/O (continued)

C Stream Function	Possible errno Values
printf	EACCES, EAGAIN, EBADF, EBUSY, EDAMAGE, EFAULT, EFBIG, EILSEQ, EINVAL, EIO, ENOMEM, ENOSPC, ETRUNC, EUNKNOWN, EPUTANDGET, ENOTWRITE, EPAD
putc	EACCES, EAGAIN, EBADF, EBUSY, EDAMAGE, EFAULT, EFBIG, EINVAL, EIO, ENOMEM, ENOSPC, ETRUNC, EUNKNOWN, EPUTANDGET, ENOTWRITE, EPAD
putchar	EACCES, EAGAIN, EBADF, EBUSY, EDAMAGE, EFAULT, EFBIG, EINVAL, EIO, ENOMEM, ENOSPC, ETRUNC, EUNKNOWN, EPUTANDGET, ENOTWRITE, EPAD
puts	EACCES, EAGAIN, EBADF, EBUSY, EDAMAGE, EFAULT, EFBIG, EINVAL, EIO, ENOMEM, ENOSPC, ETRUNC, EUNKNOWN, EPUTANDGET, ENOTWRITE, EPAD
remove	EACCES, EAGAIN, EBADNAME, EBADF, EBUSY, ECONVERT, EDAMAGE, EEXITS, EFAULT, EINVAL, EIO, EISDIR, ELOOP, ENAMETOOLONG, ENOENT, ENOMEM, ENOSPC, ENOTDIR, EPERM, EROOBJ, EUNKNOWN, EXDEV
rename	EACCES, EAGAIN, EBADNAME, EBUSY, ECONVERT, EDAMAGE, EEXIST, EFAULT, EINVAL, EIO, EISDIR, ELOOP, ENAMETOOLONG, ENOTEMPTY, ENOENT, ENOMEM, ENOSPC, ENOTDIR, EMLINK, EPERM, EUNKNOWN, EXDEV
rewind	EACCES, EAGAIN, EBADF, EBUSY, EDAMAGE, EINVAL, EIO, ENOENT, ENOSPC, ENOSYSRSC, ESPIPE, EUNKNOWN, EFAULT, EPERM, EUNATCH, EUNKNOWN
scanf	EBADF, EACCES, EAGAIN, EBUSY, EDAMAGE, EFAULT, EILSEQ, EINVAL, EIO, ENOMEM, EUKNOWN, EGETANDPUT, EDOM, ENOTREAD
setbuf	EBADF, EINVAL, EIO
setvbuf	EBADF, EINVAL, EIO
tmpfile	EACCES, EAGAIN, EBADNAME, EBADF, EBUSY, ECONVERT, EDAMAGE, EEXITS, EFAULT, EINVAL, EIO, EISDIR, ELOOP, EMFILE, ENAMETOOLONG, ENFILE, ENOENT, ENOMEM, ENOSPC, ENOSYS, ENOSYSRSC, ENOTDIR, EPERM, EROOBJ, EUNKNOW N, EXDEV
tmpnam	EACCESS, EAGAIN, EBADF, EBUSY, EDAMAGE, EFAULT, EINVAL, EIO, ENOENT, ENOSYSRSC, EUNATCH, EUNKNOWN
ungetc	EBADF, EIO
ungetwc	EBADF, EILSEQ
vfprintf	EACCES, EAGAIN, EBADF, EBUSY, EDAMAGE, EFAULT, EFBIG, EINVAL, EIO, ENOMEM, ENOSPC, ETRUNC, EUNKNOWN, EPUTANDGET, ENOTWRITE, EPAD
vprintf	EACCES, EAGAIN, EBADF, EBUSY, EDAMAGE, EFAULT, EFBIG, EINVAL, EIO, ENOMEM, ENOSPC, ETRUNC, EUNKNOWN, EPUTANDGET, ENOTWRITE, EPAD

Record Input and Output Error Macro to Exception Mapping

The following table describes what occurs if the signal SIGIO is raised. Only *ESCAPE, *NOTIFY, and *STATUS messages are monitored.

Table 14. Record Input and Output Error Macro to Exception Mapping

Description	Messages (_EXCP_MSGID)	errno setting
*STATUS and *NOTIFY	CPF4001 to CPF40FF, CPF4401 to CPF44FF, CPF4901 to CPF49FF, CPF5004	errno is not set, a default reply is returned to the operating system.
Recoverable I/O error	CPF4701 to CPF47FF, CPF4801 to CPF48FF, CPF5001 to CPF5003, CPF5005 to CPF50FF,	EIORECERR

Table 14. Record Input and Output Error Macro to Exception Mapping (continued)

Description	Messages (_EXCP_MSGID)	errno setting
Non-recoverable I/O error ²	CPF4101 to CPF41FF, CPF4201 to CPF42FF, CPF4301 to CPF43FF, CPF4501 to CPF45FF, CPF4601 to CPF46FF, CPF5101 to CPF51FF, CPF5201 to CPF52FF, CPF5301 to CPF53FF, CPF5401 to CPF55FF, CPF5601 to CPF56FF	EIOERROR
Truncation occurred at I/O operation	C2M3003	ETRUNC
File is not opened	C2M3004	ENOTOPEN
File is not opened for read operations	C2M3005	ENOTREAD
File is not opened for write operations	C2M3009	ENOTWRITE
Bad file name specified	C2M3014	EBADNAME
The file mode specified is not valid	C2M3015	EBADMODE
File is not opened for update operations	C2M3041	ENOTUPD
File is not opened for delete operations	C2M3042	ENOTDLT
The key length specified is not valid	C2M3044	EBADKEYLN
A non-recoverable I/O error occurred	C2M3101	EIOERROR
A recoverable I/O error occurred	C2M3102	EIORECERR

Note:

- ¹ The error is percolated to the user, therefore the user's direct monitor handlers, ILE C condition handlers and signal handler may get control. The initial setting for SIGIO is SIG_IGN.
- ² The type of device determines whether the error is recoverable or not recoverable. The following IBM publications contain information about recoverable and non-recoverable system exceptions for each specific file type:
 - ICF Programming
 - ADTS/400: Advanced Printer Function
 - Application Display Programming
 - Database Programming

Signal Handling Action Definitions

The following table shows the initial state of the C signal values and their handling action definitions when SYSIFCOPT(*NOASYNCSIGNAL) is specified on the compilation command. SIG_DFL always percolates the condition to the handler. Resume indicates the exception is handled, and the application continues.

Table 15. Handling Action Definitions for Signal Values

Signal Value	Initial State	SIG_DFL	SIG_IGN	Return from Handler
SIGABRT ¹	SIG_DFL	Percolate	Ignore	Resume
SIGALL ²	SIG_DFL	Percolate	Ignore	Resume
SIGFPE	SIG_DFL	Percolate	Ignore ³	Resume ⁴
SIGILL	SIG_DFL	Percolate	Ignore ³	Resume ⁴

Table 15. Handling Action Definitions for Signal Values (continued)

Signal Value	Initial State	SIG_DFL	SIG_IGN	Return from Handler
SIGINT	SIG_DFL	Percolate	Ignore	Resume
SIGIO	SIG_IGN	Percolate	Ignore	Resume
SIGOTHER	SIG_DFL	Percolate	Ignore ³	Resume ⁴
SIGSEGV	SIG_DFL	Percolate	Ignore ³	Resume ⁴
SIGTERM	SIG_DFL	Percolate	Ignore	Resume
SIGUSR1	SIG_DFL	Percolate	Ignore	Resume
SIGUSR2	SIG_DFL	Percolate	Ignore	Resume

Note:

- ¹ Can only be signaled by the raise() function or the abort() function
- ² SIGALL cannot be signaled by the raise() function.
- ³ If the value of the signal is SIGFPE, SIGILL or SIGSEGV the behavior is undefined.
- 4 If the signal is hardware-generated, then the behavior undefined.

The following table shows the initial state of the C signal values and their handling action definitions when SYSIFCOPT(*ASYNCSIGNAL) is specified on the compilation command.

Table 16. Default Actions for Signal Values

Value	Default Action	Meaning
SIGABRT	2	Abnormal termination.
SIGFPE	2	Arithmetic exceptions that are not masked, such as overflow, division by zero, and incorrect operation.
SIGILL	2	Detection of an incorrect function image.
SIGINT	2	Interactive attention.
SIGSEGV	2	Incorrect access to storage.
SIGTERM	2	Termination request sent to the program.
SIGUSR1	2	Intended for use by user applications.
SIGUSR2	2	Intended for use by user applications.
SIGALRM	2	A timeout signal that is sent by alarm().
SIGHUP	2	A controlling terminal is hung up, or the controlling process ended.
SIGKILL	1	A termination signal that cannot be caught or ignored.
SIGPIPE	3	A write to a pipe that is not being read.
SIGQUIT	2	A quit signal for a terminal.
SIGCHLD	3	An ended or stopped child process. SIGCLD is an alias name for this signal.
SIGCONT	5	If stopped, continue.
SIGSTOP	4	A stop signal that cannot be caught or ignored.
SIGTSTP	4	A stop signal for a terminal.
SIGTTIN	4	A background process attempted to read from a controlling terminal.
SIGTTOU	4	A background process attempted to write to a controlling terminal.
SIGIO	3	Completion of input or output.

Table 16. Default Actions for Signal Values (continued)

SIGURG	3	High bandwidth data is available at a socket.
SIGPOLL	2	Pollable event.
SIGBUS	2	Specification exception.
SIGPRE	2	Programming exception.
SIGSYS	2	Bad system call.
SIGTRAP	2	Trace or breakpoint trap.
SIGPROF	2	Profiling timer expired.
SIGVTALRM	2	Virtual timer expired.
SIGXCPU	2	Processor time limit exceeded.
SIGXFSZ	2	File size limit exceeded.
SIGDANGER	2	System crash is imminent.
SIGPCANCEL	2	Thread termination signal that cannot be caught or ignored.

Default Actions:

- 1 End the process immediately.
- **2** End the request.
- 3 Ignore the signal.
- 4 Stop the process.
- Continue the process if it is currently stopped. Otherwise, ignore the signal.

Signal to i5/OS Exception Mapping

The following table shows the system exception messages that are mapped to a signal. All *ESCAPE exception messages are mapped to signals. The *STATUS and *NOTIFY messages that map to SIGIO as defined in Table 14 on page 510 are mapped to signals.

Table 17. Signal to i5/OS Exception Mapping

Signal	Message		
SIGABRT	C2M1601		
SIGALL	C2M1610 (if explicitly raised)		
SIGFPE	C2M1602, MCH1201 to MCH1204, MCH1206 to MCH1215, MCH1221 to MCH1224, MCH1838 to MCH1839		
SIGILL	C2M1603, MCH0401, MCH1002, MCH1004, MCH1205, MCH1216 to MCH1219, MCH1801 to MCH1802, MCH1807 to MCH1808, MCH1819 to MCH1820, MCH1824 to MCH1825, MCH1832, MCH1837, MCH1852, MCH1854 to MCH1857, MCH1867, MCH2003 to MCH2004, MCH2202, MCH2602, MCH2604, MCH2808, MCH2810 to MCH2811, MCH3201 to MCH3203, MCH4201 to MCH4211, MCH4213, MCH4296 to MCH4298, MCH4401 to MCH4403, MCH4406 to MCH4408, MCH4421, MCH4427 to MCH4428, MCH4801, MCH4804 to MCH4805, MCH5001 to MCH5003, MCH5401 to MCH5402, MCH5601, MCH6001 to MCH6002, MCH6201, MCH6208, MCH6216, MCH6220, MCH6403, MCH6601 to MCH6602, MCH6609 to MCH6612		
SIGINT	C2M1604		
SIGIO	C2M1609, See Table 14 on page 510 for the exception mappings.		
SIGOTHER	C2M1611 (if explicitly raised)		

Table 17. Signal to i5/OS Exception Mapping (continued)

Signal	Message
SIGSEGV	C2M1605, MCH0201, MCH0601 to MCH0606, MCH0801 to MCH0803, MCH1001, MCH1003, MCH1005 to MCH1006, MCH1220, MCH1401 to MCH1402, MCH1602, MCH1604 to MCH1605, MCH1668, MCH1803 to MCH1806, MCH1809 to MCH1811, MCH1813 to MCH1815, MCH1821 to MCH1823, MCH1826 to MCH1829, MCH1833, MCH1836, MCH1848, MCH1850, MCH1851, MCH1864 to MCH1866, MCH1898, MCH2001 to MCH2002, MCH2005 to MCH2006, MCH2201, MCH2203 to MCH2205, MCH2401, MCH2601, MCH2603, MCH2605, MCH2801 to MCH2804, MCH2806 to MCH2809, MCH3001, MCH3401 to MCH3408, MCH3410, MCH3601 to MCH3602, MCH3603 to MCH3604, MCH3802, MCH4001 to MCH4002, MCH4010, MCH4212, MCH4404 to MCH4405, MCH4416 to MCH4420, MCH4422 to MCH4426, MCH4429 to MCH4437, MCH4601, MCH4802 to MCH4803, MCH4806 to MCH4812, MCH5201 to MCH5204, MCH5602 to MCH5603, MCH5801 to MCH5804, MCH6203 to MCH6206, MCH6217 to MCH6219, MCH6221 to MCH6222, MCH6401 to MCH6402, MCH6404, MCH6603 to MCH6608, MCH6801
SIGTERM	C2M1606
SIGUSR1	C2M1607
SIGUSR2	C2M1608

Cancel Handler Reason Codes

The following table lists the bits that are set in the reason code. If the activation group is to be stopped, then the activation group is stopped bit is also set in the reason code. These bits must be correlated to _CNL_MASK_T in _CNL_Hndlr_Parms_T in <except.h>. Column 2 contains the macro constant defined for the cancel reason mask in <except.h>.

Table 18. Determining Canceled Invocation Reason Codes

Function	Bits set in reason code	Rationale			
Library routines	Library routines				
exit	_EXIT_VERB	The definition of exit is normal end of processing, and therefore invocations canceled by this function is done with a reason code of <i>normal</i> .			
abort	_ABNORMAL_TERM _EXIT_VERB	The definition of abort is abnormal end of processing, and therefore invocations canceled by this function are done with a reason code of abnormal.			
longjmp	_JUMP	The general use of the longjmp() function is to return from an exception handler, although it may be used in non-exception situations as well. It is used as part of the "normal" path for a program, and therefore any invocations canceled because of it are cancelled with a reason code of <i>normal</i> .			
Unhandled function check	_ABNORMAL_TERM_ UNHANDLED_EXCP	Not handling an exception which is an abnormal situation.			
System APIs					
CEEMRCR	_ABNORMAL_TERM _EXCP_SENT	This API is only used during exception processing. It is typically used to cancel invocations where a resume is not possible, or at least the behavior would be undefined if control was resumed in them. Also, these invocations have had a chance to handle the exception but did not do so. Invocations canceled by this API are done with reason code of abnormal.			

Table 18. Determining Canceled Invocation Reason Codes (continued)

Function	Bits set in reason code	Rationale
QMHSNDPM /QMHRSNEM (escape messages) Message Handler APIs	_ABNORMAL_TERM _EXCP_SENT	All invocations down to the target invocation are canceled without any chance of handling the exception. The API topic contains information about these APIs.
i5/OS commands		
Process end	_ABNORMAL_TERM _PROCESS_TERM _AG_TERMINATING	Any externally initiated shutdown of an activation group is considered abnormal.
RCLACTGRP	_ABNORMAL_TERM _RCLRSC	The default is abnormal termination. The termination could be normal if a normal/abnormal flag is added to the command.

Table 19. Common Reason Code for Cancelling Invocations

Bit	Description	Header File Constant <except.h></except.h>
Bits 0	Reserved	
Bits 1	Invocation canceled due to sending exception message	_EXCP_SENT
Bits 2-15	Reserved	
Bit 16	0 - normal end of process 1 - abnormal end of process	_ABNORMAL_TERM
Bit 17	Activation Group is ending.	_AG_TERMINATING
Bit 18	Initiated by Reclaim Activation Group (RCLACTGRP)	_RCLRSC
Bit 19	Initiated by the process end.	_PROCESS_TERM
Bit 20	Initiated by an exit() function.	_EXIT_VERB
Bit 21	Initiated by an unhandled function check.	_UNHANDLED_EXCP
Bit 22	Invocation canceled due to a longjmp() function.	_JUMP
Bit 23	Invocation canceled due to a jump because of exception processing.	_JUMP_EXCP
Bits 24-31	Reserved (0)	

Exception Classes

In a CL program, you can monitor for a selected group of exceptions, or a single exception, based on the **exception identifier**. The only class2 values the exception handler will monitor for are _C2_MH_ESCAPE, _C2_MH_STATUS, _C2_MH_NOTIFY, and _C2_MH_FUNCTION_CHECK. For more information about using the #pragma exception handler directive, see the *IBM Rational Development Studio for i: ILE C/C++ Compiler Reference*. This table defines all the exception classes you can specify.

Table 20. Exception Classes

Bit position	Header File Constant in <except.h></except.h>	Exception class
0	_C1_BINARY_OVERFLOW	Binary overflow or divide by zero
1	_C1_DECIMAL_OVERFLOW	Decimal overflow or divide by zero
2	_C1_DECIMAL_DATA_ERROR	Decimal data error
3	_C1_FLOAT_OVERFLOW	Floating-point overflow or divide by zero

Table 20. Exception Classes (continued)

Bit position	Header File Constant in <except.h></except.h>	Exception class
4	_C1_FLOAT_UNDERFLOW	Floating-point underflow or inexact result
5	_C1_INVALID_FLOAT_OPERAND	Floating-point invalid operand or conversion error
6	_C1_OTHER_DATA_ERROR	Other data error, for example edit mask
7	_C1_SPECIFICATION_ERROR	Specification (operand alignment) error
8	_C1_POINTER_NOT_VALID	Pointer not set/pointer type invalid
9	_C1_OBJECT_NOT_FOUND	Object not found
10	_C1_OBJECT_DESTROYED	Object destroyed
11	_C1_ADDRESS_COMP_ERROR	Address computation underflow or overflow
12	_C1_SPACE_ALLOC_ERROR	Space not allocated at specified offset
13	_C1_DOMAIN_OR_STATE_VIOLATION	Domain/State protection violation
14	_C1_AUTHORIZATION_VIOLATION	Authorization violation
15	_C1_JAVA_THROWN_CLASS	Exception thrown for a Java class.
16-28	_C1_VLIC_RESERVED	VLIC reserved
29	_C1_OTHER_MI_EXCEPTION	Remaining MI-generated exceptions (other than function check)
30	_C1_MI_GEN_FC_OR_MC	MI-generated function check or machine check
31	_C1_MI_SIGEXP_EXCEPTION	Message generated via Signal Exception instruction
32-39	n/a	reserved
40	_C2_MH_ESCAPE	*ESCAPE
41	_C2_MH_NOTIFY	*NOTIFY
42	_C2_MH_STATUS	*STATUS
43	_C2_MH_FUNCTION_CHECK	function check
44-63	n/a	reserved

Data Type Compatibility

Each high-level language has different data types. When you want to pass data between programs that are written in different languages, you must be aware of these differences.

Some data types in the ILE C programming language have no direct equivalent in other languages. However, you can simulate data types in other languages that use ILE C data types.

The following table shows the ILE C data type compatibility with ILE RPG.

Table 21. ILE C Data Type Compatibility with ILE RPG

ILE C declaration in prototype	ILE RPG D spec, columns 33 to 39	Length	Comments
char[n] char *	nA	n	An array of characters where n=1 to 32766.
char	1A	1	An Indicator that is a variable starting with *IN.
char[n]	nS 0	n	A zoned decimal.
char[2n]	nG	2n	A graphic added.
char[2n+2]	Not supported.	2n+2	A graphic data type.
_Packed struct {short i; char[n]}	Not supported.	n+2	A variable length field where i is the intended length and n is the maximum length.
char[n]	D	8, 10	A date field.
char[n]	Т	8	A time field.
char[n]	Z	26	A timestamp field.
short int	51 0	2	An integer field.
short unsigned int	5U 0	2	An unsigned integer field.
int	101 0	4	An integer field.
unsigned int	10U 0	4	An unsigned integer field
long int	101 0	4	An integer field.
long unsigned int	10U 0	4	An unsigned integer field.
struct {unsigned int : n}x;	Not supported.	4	A 4-byte unsigned integer, a bitfield.
float	Not supported.	4	A 4-byte floating point.
double	Not supported.	8	An 8-byte double.
long double	Not supported.	8	An 8-byte long double.
enum	Not supported.	1, 2, 4	Enumeration.
*	*	16	A pointer.
decimal(n,p)	nP p	n/2+1	A packed decimal. n must be less than or equal to 30.
union.element	<type> with keyword OVERLAY(longest field)</type>	element length	An element of a union.
data_type[n]	<type> with keyword DIM(n)</type>	16	An array to which C passes a pointer.
struct	data structure	n	A structure. Use the _Packed qualifier on the struct.
pointer to function	*	16	A 16-byte pointer.
	with keyword PROCPTR		

The following table shows the ILE C data type compatibility with ILE COBOL.

Table 22. ILE C Data Type Compatibility with ILE COBOL

ILE C declaration in prototype	ILE COBOL LINKAGE SECTION	Length	Comments
char[n] char *	PIC X(n).	n	An array of characters where n=1 to 3,000,000
char	PIC 1 INDIC	1	An indicator.
char[n]	PIC S9(n) DISPLAY	n	A zoned decimal.
wchar_t[n]	PIC G(n)	2n	A graphic data type.
_Packed struct {short i; char[n]}	05 VL-FIELD. 10 i PIC S9(4) COMP-4. 10 data PIC X(n).	n+2	A variable length field where i is the intended length and n is the maximum length.
char[n]	PIC X(n).	6	A date field.
char[n]	PIC X(n).	5	A day field.
char	PIC X.	1	A day-of-week field.
char[n]	PIC X(n).	8	A time field.
char[n]	PIC X(n).	26	A time stamp field.
short int	PIC S9(4) COMP-4.	2	A 2-byte signed integer with a range of -9999 to +9999.
short int	PIC S9(4) BINARY.	2	A 2-byte signed integer with a range of -9999 to +9999.
int	PIC S9(9) COMP-4.	4	A 4-byte signed integer with a range of -999999999 to +99999999.
int	PIC S9(9) BINARY.	4	A 4-byte signed integer with a range of -999999999 to +999999999.
int	USAGE IS INDEX	4	A 4-byte integer.
long int	PIC S9(9) COMP-4.	4	A 4-byte signed integer with a range of -999999999 to +999999999.
long int	PIC S9(9) BINARY.	4	A 4-byte signed integer with a range of -999999999 to +999999999.
struct {unsigned int : n}x;	PIC 9(9) COMP-4. PIC X(4).	4	Bitfields can be manipulated using hex literals.
float	Not supported.	4	A 4-byte floating point.
double	Not supported.	8	An 8-byte double.
long double	Not supported.	8	An 8-byte long double.
enum	Not supported.	1, 2, 4	Enumeration.
*	USAGE IS POINTER	16	A pointer.
decimal(n,p)	PIC S9(n-p)V9(p) COMP-3	n/2+1	A packed decimal.
decimal(n,p)	PIC S9(n-p) 9(p) PACKED-DECIMAL	n/2+1	A packed decimal.
union.element	REDEFINES	element length	An element of a union.
data_type[n]	OCCURS	16	An array to which C passes a pointer.

Table 22. ILE C Data Type Compatibility with ILE COBOL (continued)

ILE C declaration in prototype	ILE COBOL LINKAGE SECTION	Length	Comments
struct	01 record 05 field1 05 field2	n	A structure. Use the _Packed qualifier on the struct. Structures passed should be passed as a pointer to the structure if you want to change the contents of the structure.
pointer to function	PROCEDURE-POINTER	16	A 16 byte pointer to a procedure.
Not supported.	PIC S9(18) COMP-4.	8	An 8 byte integer.
Not supported.	PIC S9(18) BINARY.	8	An 8 byte integer.

The following table shows the ILE C data type compatibility with ILE CL.

Table 23. ILE C Data Type Compatibility with ILE CL

ILE C declaration in prototype	CL	Length	Comments
char[n] char *	*CHAR LEN(&N)	n	An array of characters where n=1 to 32766. A null-terminated string. For example, CHGVAR &V1 VALUE (&V *TCAT X'00') where &V1 is one byte bigger than &V.
char	*LGL	1	Holds '1' or '0'.
_Packed struct {short i; char[n]}	Not supported.	n+2	A variable length field where i is the intended length and n is the maximum length.
integer types	Not supported.	1, 2, 4	A 1-, 2-, or 4- byte signed or unsigned integer.
float constants	CL constants only.	4	A 4- or 8- byte floating point.
decimal(n,p)	*DEC	n/2+1	A packed decimal. The limit of n is 15 and p is 9.
union.element	Not supported.	element length	An element of a union.
struct	Not supported.	n	A structure. Use the _Packed qualifier on the struct.
pointer to function	Not supported.	16	A 16-byte pointer.

The following table shows the ILE C data type compatibility with OPM RPG/400[®].

Table 24. ILE C Data Type Compatibility with OPM RPG/400

ILE C declaration in prototype	OPM RPG/400 I spec, DS subfield columns spec	Length	Comments
char[n] char *	1 10	n	An array of characters where n=1 to 32766.
char	*INxxxx	1	An Indicator that is a variable starting with *IN.
char[n]	1 nd (d>=0)	n	A zoned decimal. The limit of n is 30.
char[2n+2]	Not supported.	2n+2	A graphic data type.

Table 24. ILE C Data Type Compatibility with OPM RPG/400 (continued)

ILE C declaration in prototype	OPM RPG/400 I spec, DS subfield columns spec	Length	Comments
_Packed struct {short i; char[n]}	Not supported.	n+2	A variable length field where i is the intended length and n is the maximum length.
char[n]	Not supported.	6, 8, 10	A date field.
char[n]	Not supported.	8	A time field.
char[n]	Not supported.	26	A time stamp field.
short int	B 1 20	2	A 2-byte signed integer with a range of -9999 to +9999.
int	B 1 40	4	A 4-byte signed integer with a range of -999999999 to +99999999.
long int	B 1 40	4	A 4-byte signed integer with a range of -999999999 to +99999999.
struct {unsigned int : n}x;	Not supported.	4	A 4-byte unsigned integer, a bitfield.
float	Not supported.	4	A 4-byte floating point.
double	Not supported.	8	An 8-byte double.
long double	Not supported.	8	An 8-byte long double.
enum	Not supported.	1, 2, 4	Enumeration.
*	Not supported.	16	A pointer.
decimal(n,p)	P 1 n/2+1d	n/2+1	A packed decimal. n must be less than or equal to 30.
union.element	data structure subfield	element length	An element of a union.
data_type[n]	E-SPEC array	16	An array to which C passes a pointer.
struct	data structure	n	A structure. Use the _Packed qualifier on the struct.
pointer to function	Not supported.	16	A 16 byte pointer.

The following table shows the ILE C data type compatibility with OPM COBOL/400.

Table 25. ILE C Data Type Compatibility with OPM COBOL/400

ILE C declaration in prototype	OPM COBOL LINKAGE SECTION	Length	Comments
char[n] char *	PIC X(n).	n	An array of characters where n=1 to 3,000,000
char	PIC 1 INDIC	1	An indicator.
char[n]	PIC S9(n) USAGE IS DISPLAY	n	A zoned decimal. The limit of n is 18.
_Packed struct {short i; char[n]}	05 VL-FIELD. 10 i PIC S9(4) COMP-4. 10 data PIC X(n).	n+2	A variable length field where i is the intended length and n is the maximum length.
char[n]	PIC X(n).	6, 8, 10	A date field.
char[n]	PIC X(n).	8	A time field.
char[n]	PIC X(n).	26	A time stamp field.

Table 25. ILE C Data Type Compatibility with OPM COBOL/400 (continued)

ILE C declaration in prototype	OPM COBOL LINKAGE SECTION	Length	Comments
short int	PIC S9(4) COMP-4.	2	A 2 byte signed integer with a range of -9999 to +9999.
int	PIC S9(9) COMP-4.	4	A 4-byte signed integer with a range of -999999999 to +99999999.
long int	PIC S9(9) COMP-4.	4	A 4-byte signed integer with a range of -999999999 to +99999999.
struct {unsigned int : n}x;	PIC 9(9) COMP-4. PIC X(4).	4	Bitfields can be manipulated using hex literals.
float	Not supported.	4	A 4-byte floating point.
double	Not supported.	8	An 8-byte double.
long double	Not supported.	8	An 8-byte long double.
enum	Not supported.	1, 2, 4	Enumeration.
*	USAGE IS POINTER	16	A pointer.
decimal(n,p)	PIC S9(n-p)V9(p) COMP-3	n/2+1	A packed decimal. The limits of n and p are 18.
union.element	REDEFINES	element length	An element of a union.
data_type[n]	OCCURS	16	An array to which C passes a pointer.
struct	01 record	n	A structure. Use the _Packed qualifier on the struct. Structures passed should be passed as a pointer to the structure if you want to change the contents of the structure.
pointer to function	Not supported.	16	A 16-byte pointer.
Not supported.	PIC S9(18) COMP-4.	8	An 8 byte integer.

The following table shows the ILE C data type compatibility with CL.

Table 26. ILE C Data Type Compatibility with CL

ILE C declaration in prototype	CL	Length	Comments				
char[n] char *	*CHAR LEN(&N)	n	An array of characters where n=1 to 32766. A null terminated string. For example, CHGVAR &V1 VALUE (&V *TCAT X'00') where &V1 is one byte bigger than &V. The limit of n is 9999.				
char	*LGL	1	Holds '1' or '0'.				
_Packed struct {short i; char[n]}	Not supported.	n+2	A variable length field where i is the intended length and n is the maximum length.				
integer types	Not supported.	1, 2, 4	A 1-, 2- or 4- byte signed or unsigned integer.				
float constants	CL constants only.	4	A 4- or 8- byte floating point.				
decimal(n,p)	*DEC	n/2+1	A packed decimal. The limit of n is 15 and p is 9.				

Table 26. ILE C Data Type Compatibility with CL (continued)

ILE C declaration in prototype	CL	Length	Comments
union.element	Not supported.	element length	An element of a union.
struct	Not supported.	n	A structure. Use the _Packed qualifier on the struct.
pointer to function	Not supported.	16	A 16-byte pointer.

The following table shows how arguments are passed from a command line CL call to an ILE C program.

Table 27. Arguments Passed From a Command Line CL Call to an ILE C Program

Command Line Argument	Argv Array	ILE C Arguments			
	argv[0]	"LIB/PGMNAME"			
	argv[1255]	normal parameters			
'123.4'	argv[1]	"123.4"			
123.4	argv[2]	0000000123.40000D			
'Hi'	argv[3]	"Hi"			
Lo	argv[4]	"LO"			

A CL character array (string) will not be NULL-ended when passed to an ILE C program. A C program that will receive such arguments from a CL program should not expect the strings to be NULL-ended. You can use the QCMDEXC to ensure that all the arguments will be NULL-ended.

The following table shows how CL constants are passed from a compiled CL program to an ILE C program.

Table 28. CL Constants Passed from a Compiled CL Program to an ILE C Program

Compile CL Program Argument	Argv Array	ILE C Arguments				
	argv[0]	"LIB/PGMNAME"				
	argv[1255]	normal parameters				
'123.4'	argv[1]	"123.4"				
123.4	argv[2]	0000000123.40000D				
'Hi'	argv[3]	"Hi"				
Lo	argv[4]	"LO"				

A command processing program (CPP) passes CL constants as defined in Table 28. You define an ILE C program as a command processing program when you create your own CL command with the Create Command (CRTCMD) command to call the ILE C program.

The following table shows how CL variables are passed from a compiled CL program to an ILE C program. All arguments are passed by reference from CL to C.

Table 29. CL Variables Passed from a Compiled CL Program to an ILE C Program

CL Variables	ILE C Arguments
DCL VAR(&v) TYPE(*CHAR) LEN(10) VALUE('123.4')	123.4
DCL VAR(&d) TYPE(*DEC) LEN(10) VALUE(123.4)	0000000123.40000D

Table 29. CL Variables Passed from a Compiled CL Program to an ILE C Program (continued)

CL Variables	ILE C Arguments
DCL VAR(&h) TYPE(*CHAR) LEN(10) VALUE('Hi')	Hi
DCL VAR(&i) TYPE(*CHAR) LEN(10) VALUE(Lo)	LO
DCL VAR(&j) TYPE(*LGL) LEN(1) VALUE('1')	1

CL variables and numeric constants are not passed to an ILE C program with null-ended strings. Character constants and logical literals are passed as null-ended strings, but are not padded with blanks. Numeric constraints such as packed decimals are passed as 15,5 (8 bytes).

Runtime Character Set

Each EBCDIC CCSID consists of two character types: invariant characters and variant characters.

The following table identifies the hexadecimal representation of the invariant characters in the C character set.

Table 30. Invariant Characters

0x4b	< 0x4c	(0x4d	+ 0x4e	& 0x50	* 0x5c) 0x5d	; 0x5e
0.40	0.00			0x30		2	uxse
0x60	0x6a	0x6b	% 0x6c		> 0x6e	9x6f	: 0x7a
@ 0x7c	0x7d	= 0x7e	" 0x7f	a-i 0x81 - 0x89	j-r 0x91 - 0x99	s-z 0xa2 - 0xa9	A-I 0xc1 - 0xc9
J-R 0xd1 - 0xd9	S-Z 0xe2 - 0xe9	0-9 0xf0 - 0xf9	'\a' 0x2f	'\b' 0x16	'\t' 0x05	'\v' 0x0b	'\f' 0x0c
'\r' 0x0d	'\n' 0x15	0x40					

Note: Not all EBCDIC character sets have all invariant characters at the invariant code points. Here are the exceptions:

- Code page 290, used in Japanese CCSIDs 290, 930, and 5026, has the lowercase Latin characters a-z in a nonstandard position.
- Code page 420, used in some Arabic CCSIDs, does not have the back quotation mark (`) whose hexadecimal value is 0x7a.
- Code page 423, used in some older Greek CCSIDs, does not have the ampersand (&) whose hexadecimal value is 0x50.
- Code pages 905 and 1026, both used in some Turkish CCSIDs, have a hexadecimal value of 0xfc for the double quotation mark instead of the invariant hexadecimal value of 0x7f.

The following table identifies the hexadecimal representation of the variant characters in the C character set for the most commonly used CCSIDs.

Table 31. Variant Characters in Different CCSIDs

CC- SID	ı	!	-	\		#	~	[]	^	{	}	/	¢	\$
037	0x4f	0x5a	0x5f	0xe0	0x79	0x7b	0xa1	0xba	0xbb	0xb0	0xc0	0xd0	0x61	0x4a	0x5b
256	0xbb	0x4f	0xba	0xe0	0x79	0x7b	0xa1	0x4a	0x5a	0x5f	0xc0	0xd0	0x61	0xb0	0x5b

Table 31. Variant Characters in Different CCSIDs (continued)

CC- SID	I	!	-	\		#	~	[]	^	{	}	1	¢	\$
273	0xbb	0x4f	0xba	0xec	0x79	0x7b	0x59	0x63	0xfc	0x5f	0x43	0xdc	0x61	0xb0	0x5b
277	0xbb	0x4f	0xba	0xe0	0x79	0x4a	0xdc	0x9e	0x9f	0x5f	0x9c	0x47	0x61	0xb0	0x67
278	0xbb	0x4f	0xba	0x71	0x51	0x63	0xdc	0xb5	0x9f	0x5f	0x43	0x47	0x61	0xb2	0x67
280	0xbb	0x4f	0xba	0x48	0xdd	0xb1	0x58	0x90	0x51	0x5f	0x44	0x45	0x61	0xb0	0x5b
284	0x4f	0xbb	0x5f	0xe0	0x79	0x69	0xbd	0x4a	0x5a	0xba	0xc0	0xd0	0x61	0xb0	0x5b
285	0x4f	0x5a	0x5f	0xe0	0x79	0x7b	0xbc	0xb1	0xbb	0xba	0xc0	0xd0	0x61	0xb0	0x4a
297	0xbb	0x4f	0xba	0x48	0xa0	0xb1	0xbd	0x90	0x65	0x5f	0x51	0x54	0x61	0xb0	0x5b
500	0xbb	0x4f	0xba	0xe0	0x79	0x7b	0xa1	0x4a	0x5a	0x5f	0xc0	0xd0	0x61	0xb0	0x5b

See the i5/OS globalization topic for more information about coding variant characters in the other IBM CCSIDs.

Understanding CCSIDs and Locales

CCSIDs of Characters and Character Strings

Every character or character string has a CCSID associated with it. The CCSID of the character or character string depends on the origin of the data. You need to pay attention to the CCSID of a character or character string. It is also important that values are converted to the appropriate CCSID when required.

If LOCALETYPE(*LOCALEUTF) is not specified on the compilation command, the following assumptions

- The CCSID of the job is the same as the CCSID of the LC_CTYPE category of the current locale.
- The CCSID of character literal values matches the CCSID of the LC_CTYPE category of the current
- The CCSID of the LC_CTYPE category of the current locale is an EBCDIC CCSID.
- The CCSID that is used has all of the invariant characters in the proper positions, and some functions assume that certain variant characters have the same hexadecimal value as they would in CCSID 37.

When LOCALETYPE(*LOCALEUTF) is specified, most functions (unless otherwise specified) expect character data input in the CCSID of the LC_CTYPE category of the current locale, regardless of the source of the character data. See "Unicode Support" on page 530 for more information.

For more information about variant and invariant characters, see "Runtime Character Set" on page 523. For more information about CCSIDs, code pages, and other globalization concepts, see the i5/OS globalization topic.

Character Literal CCSID

Character literal CCSID is the CCSID of the character and character string literals in compiled source code. If a programmer does not take special action, the CCSID of these literals is set to the CCSID of the source file. The CCSID of all the literals in a compilation unit can be changed by using the TGTCCSID option on the compilation command. The #pragma convert directive can be used to change the CCSID of character and character string literals within C or C++ source code. See IBM Rational Development Studio *for i: ILE C/C++ Compiler Reference* for more information.

If LOCALETYPE(*CLD) or LOCALETYPE(*LOCALE) is specified on the compilation command, all wide character literals will be wide EBCDIC literals in the CCSID of the source file. If

LOCALETYPE(*LOCALEUCS2) is specified on the compilation command, all wide character literals will be UCS-2 literals. If LOCALETYPE(*LOCALEUTF) is specified on the compilation command, all wide characters will be UTF-32 literals.

The programmer must be aware of the CCSID of character literal values. The character literal CCSID cannot be retrieved at run time.

Job CCSID

The CCSID of the job is always an EBCDIC CCSID. ASCII and Unicode job CCSIDs are not supported. Data read from files is sometimes in the job CCSID. Some functions (for example, getenv()) produce job CCSID output; some functions (for example, putenv()) expect job CCSID input. The CCSID used most often by the C runtime is the CCSID of the LC_CTYPE category of the current locale. If the job CCSID does not match the locale CCSID, conversion might be necessary.

Using the JOBI0400 receiver variable format, the job CCSID value can be retrieved at run time using the QUSRJOBI API. The Default Coded Character Set ID field contains the job CCSID value.

File CCSID

When a file is opened, a CCSID is associated with it. Read operations of character and string values return data in the CCSID of the file. Write operations to the file expect the data in the CCSID of the file. The CCSID associated with a file when it is opened is dependent on the function that is used to open the file:

catopen function

The CCSID associated with a catalog file that is opened using catopen depends on the content of the oflag parameter. Two of the flags that can be specified for the oflag parameter are NL_CAT_JOB_MODE and NL_CAT_CTYPE_MODE. These flags are mutually exclusive.

- If NL CAT JOB MODE is specified, the job CCSID is associated with the file.
- If NL_CAT_CTYPE_MODE is specified, the CCSID of the LC_CTYPE category of the current locale is associated with the file.
- If neither flag is specified, no conversion takes place and the CCSID of the returned messages is the same CCSID as that of the message file.
- fdopen() function
 - If LOCALETYPE(*LOCALEUTF) is not specified, then the default CCSID for a file is the job CCSID.
 The keyword ccsid=value, o_ccsid=value, or codepage=value can be used in the mode string on the file open command to change the CCSID associated with the file. o_ccsid=value is the recommended keyword. The standard files are always associated with the default file CCSID, so they are associated with the job CCSID.
 - If LOCALETYPE(*LOCALEUTF) is specified, then the default CCSID for a file is the CCSID of the LC_CTYPE category of the current locale when the fopen() function is called. The keywords described in the previous paragraph can still be used to override the CCSID associated with the file. The standard files are always associated with the default file CCSID, so they are associated with the CCSID of the LC_CTYPE category of the current locale when they are opened.
- fopen() and freopen() functions
 - If LOCALETYPE(*LOCALEUTF) is not specified, the default CCSID for a file is the job CCSID.
 - If SYSIFCOPT(*NOIFSIO) is specified on the compilation command, the keyword ccsid=value can be used in the mode string on the file open command to change the CCSID of data read from or written to the file.
 - If SYSIFCOPT(*NOIFSIO) is not specified on the compilation command, the keyword ccsid=value, o_ccsid=value, or codepage=value can be used in the mode string on the file open command to change the CCSID associated with the file. o_ccsid=value is the recommended keyword.

The standard files are always associated with the default file CCSID, so they are associated with the job CCSID.

- If LOCALETYPE(*LOCALEUTF) is specified, then the default CCSID for a file is the CCSID of the LC CTYPE category of the current locale when the fopen() or freopen() function is called. The keyword ccsid=value, o_ccsid=value, or codepage=value can still be used to override the CCSID associated with the file. The standard files are always associated with the default file CCSID, so they are associated with the CCSID of the LC_CTYPE category of the current locale when they are opened.

• Ropen() function

The default CCSID associated with a file opened with the _Ropen() function is the job CCSID. The ccsid=value keyword can be used in the mode parameter on the Ropen() function to change the CCSID associated with the file.

- wfopen() function
 - If LOCALETYPE(*LOCALEUCS2) is specified, the default CCSID for a file is UCS-2. The keyword ccsid=value, o_ccsid=value, or codepage=value can be used in the mode string on the file open command to change the CCSID associated with the file. o_ccsid=value is the recommended keyword.
 - If LOCALETYPE(*LOCALEUTF) is specified, then the default CCSID for a file is UTF-32. The keywords described in the previous paragraph can still be used to override the CCSID associated with the file.

Locale CCSID

A CCSID is associated with each category of the locale (see "setlocale() — Set Locale" on page 338 for a list of locale categories). The most commonly used CCSID from the locale is the CCSID associated with the LC_CTYPE category of the locale. Confusion might arise if different locale categories have different CCSID values, so it is recommended that all locale categories have the same CCSID value. You can retrieve the CCSID of the LC_CTYPE category of the current locale by using the nl langinfo() function and specifying CODESET as the nl_item. Here are some additional locale CCSID details, broken down by LOCALETYPE option specified on the compilation command:

LOCALETYPE(*CLD)

LOCALETYPE(*CLD) is only supported by the ILE C compiler. Many POSIX functions are not supported when LOCALETYPE(*CLD) is specified. One benefit of the LOCALETYPE(*CLD) option is that all *CLD locales are CCSID 37. A limited number of locale objects are shipped with the system that can be used with LOCALETYPE(*CLD). These objects all have the object type *CLD. To get a list of *CLD locale objects, use the following command:

WRKOBJ OBJ(QSYS/*ALL) OBJTYPE(*CLD)

For more information about *CLD locales, see IBM Rational Development Studio for i: ILE C/C++ Compiler Reference.

• LOCALETYPE(*LOCALE)

This is the default LOCALETYPE setting for the ILE C compiler and ILE C++ compiler. The default locale value usually has a CCSID that is equal to the job CCSID. A wide variety of locale objects exists for this setting. These locale objects have the *LOCALE object type. The LOCALETYPE(*LOCALE) option supports a larger number of CCSIDs and a larger number of functions than the LOCALETYPE(*CLD) option.

LOCALETYPE(*LOCALEUCS2)

This setting introduces a new set of locale categories for UCS-2 characters. These locale category names begin with the LC_UNI_ substring. The original locale categories are still present, and all the preceding notes for LOCALETYPE(*LOCALE) apply to LOCALETYPE(*LOCALEUCS2). This setting causes wide characters to be interpreted as UCS-2 characters instead of wide EBCDIC characters. For more information, see "Unicode Support" on page 530.

LOCALETYPE(*LOCALEUTF)

The CCSID of the non-wide locale categories is UTF-8 (CCSID 1208) by default, but it can be changed to have any single-byte or multibyte CCSID. The CCSID of the wide character (LC_UNI_*) locale

categories is UTF-32. This setting includes limited CCSID neutrality. LOCALETYPE(*LOCALEUTF) uses locale objects of type *LOCALE. For more information, see "Unicode Support" on page 530.

Wide Characters

The ILE C/C++ compilers support the following:

- If LOCALETYPE(*CLD) or LOCALETYPE(*LOCALE) is specified on the compilation command, wide characters are treated as 2-byte wide EBCDIC characters.
- · If LOCALETYPE(*LOCALEUCS2) is specified on the compilation command, wide characters are treated as 2-byte UCS-2 characters.
- · If LOCALETYPE(*LOCALEUTF) is specified on the compilation command, wide characters are treated as 4-byte UTF-32 characters.

When EBCDIC wide characters are used, the CCSID of the EBCDIC characters depends on the CCSID of the LC_CTYPE category of the current locale. See "Unicode Support" on page 530 for more information about Unicode characters.

Wide Character Conversions to and from Single-Byte or Multibyte Characters

The character conversion routines examine the CCSID setting for the LC_CTYPE category of the current locale to determine whether single-byte or multibyte characters are expected for the conversion from or to wide characters.

The handling of wide character conversions (to and from single-byte or multibyte character strings) is dependent on the LOCALETYPE parameter value specified on the compilation command. The handling depends on the shift state of the single-byte or multibyte character string. The mbtowc, mbstowcs, wctomb, and wcstombs functions maintain an internal shift state variable. The mbrtowc, mbsrtowcs, wcrtomb, and wcsrtombs functions allow the shift state variable to be passed as a parameter. The second set of functions is recommended because they are more versatile and are also threadsafe.

LOCALETYPE(*CLD) and LOCALETYPE(*LOCALE) behavior: When converting from a single-byte CCSID to wide EBCDIC, the wide EBCDIC character is constructed by adding a zero byte to the single-byte character. For example, the single-byte CCSID 37 character A (hexadecimal value 0xC1) would have the hexadecimal value 0x00C1 when it is converted to a wide EBCDIC character.

When converting from a multibyte CCSID to wide EBCDIC, the conversion method depends on the shift state of the input string. In the initial shift state, characters are read exactly as if they were single-byte characters until a shift-out character (hexadecimal value 0x0E) is read. This character indicates a shift to double-byte shift state. In the double-byte shift state, 2 bytes are read at a time: the first byte makes up the first byte of the EBCDIC wide character and the second byte will be the second byte of the EBCDIC wide character. If the shift-in character (hexadecimal value 0x0F) is encountered, the function returns to the initial shift state parsing. For example, the multibyte string represented by the hexadecimal value C10E43DA0FC2 is translated to the EBCDIC wide character string with the hexadecimal value 00C143DA00C2.

When converting from wide EBCDIC to a single-byte CCSID, if the character has a hexadecimal value greater than 0x00FF, EOF is returned; otherwise, the top byte is truncated and the lower byte is returned. For example, the wide EBCDIC character with the hexadecimal value 0x00C1 is converted to the single-byte character whose hexadecimal value is 0xC1.

When converting from wide EBCDIC to a multibyte CCSID, the conversion method is determined by the shift state of the output string:

• If the output string is in the initial shift state, any EBCDIC wide character with a hexadecimal value that is less than or equal to 0x00FF is truncated to 1 byte and placed in the output string.

- If the output string is in the initial shift state, any EBCDIC wide character with a value that is greater than 0x00FF causes a shift-out character (hexadecimal value 0x0E) to be generated in the output string. The shift state of the output string is updated to double-byte, and both bytes of the EBCDIC wide character are copied to the output string.
- · If the output string is in the double-byte shift state and an EBCDIC wide character whose hexadecimal value is less than or equal to 0x00FF is encountered, a shift-in character (hexadecimal value 0x0F) is placed in the output string. The shift-in character is followed by the value of the EBCDIC wide character that is truncated to 1 byte. The shift state of the output string is changed to single-byte.
- If the output string is in the double-byte shift state and an EBCDIC wide character whose value is greater than 0x00FF is encountered, the 2 bytes of the EBCDIC wide character are copied to the output string.

For example, the EBCDIC wide character string with the hexadecimal value 00C143DA00C2 is translated to a multibyte string with the hexadecimal value C10E43DA0FC2.

LOCALETYPE(*LOCALEUCS2) and LOCALETYPE(*LOCALEUTF) behavior: If

LOCALETYPE(*LOCALEUCS2) is specified on the compilation command, wide character values are 2-byte UCS-2 values. All conversions between UCS-2 strings and single-byte or multibyte strings are conducted as if the iconv() function were used. CCSID 13488 is used for the UCS-2 string, and the CCSID of the LC_CTYPE category of the current locale is used for the single-byte or multibyte string.

If LOCALETYPE(*LOCALEUTF) is specified on the compilation command, wide character values are 4-byte UTF-32 values. All conversions between UTF-32 strings and single-byte or multibyte strings are conducted as if the iconv() function were used. UTF-32 is not supported by the iconv() function. Therefore, in conversions between a UTF-32 string and a single-byte or multibyte string, UTF-16 (CCSID 1200) is used as an intermediary data type. Transformations between UTF-32 and UTF-16 are accomplished using the QlgTransformUCSData() API. The iconv() API is used for the conversion between UTF-16 and the CCSID of the LC_CTYPE category of the current locale.

Wide Characters and File I/O

Wide character write routines: Several routines, including fwprintf, vwprintf, vfwprintf, wprintf, fputwo, fputwo, putwo, putwohar, and ungetwo can be used to write wide characters to a file. These routines are not available when either LOCALETYPE(*CLD) or SYSIFCOPT(*NOIFSIO) is specified on the compilation command.

If LOCALETYPE(*LOCALE) is specified on the compilation command, the wide characters that are written are assumed to be wide character equivalents of the code points in the file CCSID. The CCSID of the file is assumed to be a single or multibyte EBCDIC CCSID.

If LOCALETYPE(*LOCALEUCS2) or LOCALETYPE(*LOCALEUTF) is specified on the compilation command, the wide characters that are being written are assumed to be Unicode characters. For LOCALETYPE(*LOCALEUCS2), they are assumed to be 2-byte UCS-2 characters. For LOCALETYPE(*LOCALEUTF), they are assumed to be 4-byte UTF-32 characters. If the file that is being written to is not one of the standard files, the Unicode characters are then written directly to the file as if the file had been opened for writing in binary mode. The CCSID of the file is assumed to be a Unicode CCSID that matches the locale setting. If the file that is being written to is a standard file, the Unicode input is converted to the CCSID of the job before being written to the file.

Non-wide character write routines: The non-wide character write routines (fprintf, vfprintf, vprintf, and printfcan) can take a wide character as input.

In all cases, the wide characters are converted to multibyte character strings in the CCSID of the LC_CTYPE category of the current locale as if the wctomb function or the wcstombs function were used. The file CCSID is assumed to match the CCSID of the LC CTYPE category of the current locale.

If LOCALETYPE(*LOCALEUTF) is specified on the compilation command and the file that is being written to is a standard file, the output will automatically be converted from the CCSID of the LC_CTYPE category of the current locale to the CCSID of the file (which usually matches the job CCSID).

Wide character read routines: The routines that can read wide characters from a file include fgetwc, fgetws, fwscanf, getwc, getwchar, vfwscanf, vwscanf, and wscanf. These routines are not available when either LOCALETYPE(*CLD) or SYSIFCOPT(*NOIFSIO) is specified on the compilation command.

If LOCALETYPE(*LOCALE) is specified on the compilation command, the wide characters read from the file are assumed to be EBCDIC wide character equivalents of the code points in the file CCSID.

If LOCALETYPE(*LOCALEUCS2) or LOCALETYPE(*LOCALEUTF) is specified on the compilation command, the input wide characters and the characters in the file are assumed to be Unicode characters. For LOCALETYPE(*LOCALEUCS2), they are assumed to be 2-byte UCS-2 characters. For LOCALETYPE(*LOCALEUTF), they are assumed to be 4-byte UTF-32 characters. If the file that is being read is not one of the standard files, the Unicode characters are read directly from the file as if the file had been opened in binary mode. The CCSID of the file is assumed to be a Unicode CCSID that matches the locale setting. If the file that is being read is a standard file, then the job CCSID input that is read from the file is converted to the appropriate Unicode CCSID.

Non-wide character read routines: The non-wide character read routines (fscanf, scanf, vfscanf, and vscanf) can produce a wide character as output.

In all cases, the wide characters are converted from multibyte character strings in the CCSID of the LC_CTYPE category of the current locale to the appropriate wide character type for the locale setting as if the mbtowc function or the mbstowcs function were used.

Asynchronous Signal Model

The Asynchronous Signal Model (ASM) is used when the SYSIFCOPT(*ASYNCSIGNAL) option is specified on the Create C Module (CRTCMOD) or Create Bound C Program (CRTBNDC) compilation command. The ASM is also used when the RTBND(*LLP64) option is specified on the Create C++ Module (CRTCPPMOD) or Create Bound C++ Program (CRTBNDCPP) compilation command. It is intended for compatibility with applications ported from the UNIX operating system. For modules that use the ASM, the signal() and raise() functions are implemented using the i5/OS Signal APIs described in the Application programming interfaces topic under the Programming heading in the i5/OS Information Center.

i5/OS exceptions sent to an ASM module or program are converted to asynchronous signals. The exceptions are processed by an asynchronous signal handler.

Modules compiled to use the ASM can be intermixed with modules using the Original Signal Model (OSM) in the same processes, programs, and service programs. There are several differences between the two signal models:

- The OSM is based on exceptions, while the ASM is based on asynchronous signals.
- Under the OSM, the signal vector and signal mask are scoped to the activation group. Under the ASM, there is one signal vector per process and one signal mask per thread. Both types of signal vectors and signal masks are maintained at run time.
- The same asynchronous signal vector and signal masks are operated on by all ASM modules in a thread, regardless of the activation group the signal vector and signal masks belong to. You must save and restore the state of the signal vector and signal masks to ensure that they are not changed by any ASM modules. The OSM does not use the asynchronous signal vector and signal masks.
- Signals that are raised by OSM modules are sent as exceptions. Under the OSM, the exceptions are received and handled by the _C_exception_router function, which directly calls the OSM signal handler of the user.

Asynchronous signals are not mapped to exceptions, and are not handled by signal handlers that are registered under the OSM. Under the ASM, the exceptions are received and handled by the _C_async_exception_router function, which maps the exception to an asynchronous signal. An ASM signal handler receives control from the i5/OS asynchronous signal component.

When an OSM module raises a signal, the generated exception percolates up the call stack until it finds an exception monitor. If the previous call is an OSM function, the _C_exception_router catches the exception and performs the OSM signal action. The ASM signal handler does not receive the signal.

If the previous call is an ASM function, the _C_async_exception_router handles the exception and maps it to an asynchronous signal. The handling of the asynchronous signal then depends on the asynchronous signal vector and mask state of the thread, as defined in the i5/OS Signal management topic.

If the previous call is an ASM function within a different program or service program, one of two actions occurs. If the OSM program that raises the signal is running in the same activation group with the ASM program, the exception is mapped to an asynchronous signal using the mapping described previously. The signal ID is preserved when the exception is mapped to a signal. So, signal handlers that are registered with the asynchronous signal model are able to receive signals generated under the original signal model. This approach can be used to integrate two programs with different signal models.

If the OSM program that raises the signal is running in a different activation group than the ASM program, any signal that is unmonitored in that activation group causes the termination of that program and activation group. The unmonitored signal is then percolated to the calling program as a CEE9901 exception. The CEE9901 exception is mapped to a SIGSEGV asynchronous signal.

- Under the ASM, the C functions raise() and signal() are integrated with the system signal functions, such as kill() and sigaction(). These two sets of APIs can be used interchangeably. This cannot be done under the OSM.
- A user-specified exception monitor established with #pragma exception handler has precedence over the compiler-generated monitor, which calls C async exception router. In some situations, this precedence enables you to bypass the compiler-generated monitor, which invokes _C_async_exception_router.
- The GetExcData() function is not available under the ASM to retrieve the exception ID associated with the signal. However, if an extended signal handler is established using the sigaction() function, it can access the exception information from the signal-specific data structure. For more information, see "_GetExcData() — Get Exception Data" on page 153.

Unicode Support

The Unicode Standard is a standardized character code designed to encode international texts for display and storage. It uses a unique 16- or 32-bit value to represent each individual character, regardless of platform, language, or program. Using Unicode, you can develop a software product that will work with various platforms, languages, and countries or regions. Unicode also allows data to be transported through many different systems.

There are two different forms of Unicode support available from the compiler and run time. This section describes the two forms of Unicode support as well as some of the features of and considerations for using that support. To obtain additional information about Unicode, visit the Unicode Home Page at www.unicode.org.

The first type of Unicode support is UCS-2 support. When the LOCALETYPE(*LOCALEUCS2) option is specified on the compilation command, the compiler and run time use wide characters (that is, characters of the wchar_t type) and wide character strings (that is, strings of the wchar_t * type) that represent 2-byte Unicode characters. Narrow (non-wide) characters and narrow character strings represent EBCDIC characters, just as they do when the UCS-2 support is not enabled. The Unicode characters represent codepoints in CCSID 13488.

The second type of Unicode support is UTF-8 or UTF-32 support (also known as UTF support). When the LOCALETYPE(*LOCALEUTF) option is specified on the compilation command, the compiler and run time use wide characters and wide character strings that represent 4-byte Unicode characters. Each 4-byte character represents a single UTF-32 character. Narrow characters and narrow character strings represent UTF-8 characters. Each UTF-8 character is from 1 to 4 bytes in size. Most normal characters are a single byte in size, and, in fact, all 7-bit ASCII characters map directly to UTF-8 and are 1 byte in size. The UTF-8 characters represent codepoints in CCSID 1208.

When the UTF support is enabled, not only do the wide characters become UTF-32 Unicode, but the narrow characters become UTF-8 Unicode as well. As an example, consider the following HelloWorld program.

```
#include <stdio.h>
int main() {
   printf("Hello World\n");
   return 0;
}
```

When this program is compiled with UTF support, the character string is stored within the program as UTF-8 characters and not EBCDIC characters. The printf() function knows this and is able to parse the UTF-8 characters and generate the output as expected. However, if this program called some other user-supplied routine that did not know how to handle UTF-8 characters, the other routine might yield incorrect results or behavior.

Reasons to Use Unicode Support

You might want to use Unicode support for your application in two situations. The first situation is if your application is an international application and requires support for several different languages. The Unicode character set provides an easy way to allow a single application to handle any language or character set. The application can perform all input, processing, and output using Unicode characters. Another situation for using Unicode support is for porting a 7-bit ASCII application. Because the UTF-8 character set is a superset of 7-bit ASCII, an ASCII application can be ported more easily to a UTF-8 environment than to an EBCDIC environment.

Pseudo-CCSID Neutrality

When a program is compiled with UTF support, the run time allows more than just UTF-8 characters, and it essentially becomes CCSID neutral. The run time handles whatever CCSID is contained within the current locale. By default, when a program is compiled with UTF support, the locale that is loaded is a UTF-8 (CCSID 1208) locale. This allows the run time to handle CCSID 1208. If the setlocale() routine is called to set the locale to an EBCDIC locale (for example, a CCSID 37 locale), the run time handles CCSID 37. This, along with the #pragma convert support within the compiler, can be used to provide international application support. Here is an example:

```
#include <stdio.h>
#include <locale.h>

int main() {
    /* This string is in CCSID 1208 */
    printf("Hello World\n");

    /* Change locale to a CCSID 37 locale */
    setlocale(LC_ALL, "/QSYS.LIB/EN_US.LOCALE");
    #pragma convert(37)

    /* This string is in CCSID 37 */
    printf("Hello World\n");

    return 0;
}
```

Unicode from Other ILE Languages

The Unicode routines are easily accessible in the C and C++ languages if you include the appropriate header files and use the appropriate LOCALETYPE option on the C or C++ compilation command. The Unicode routines are accessible from other ILE languages, such as RPG, COBOL, and CL, although no header files are provided for these languages.

The following table shows the routines added for UCS-2 support. The support routines have a prefix of _UCS2_ or _C_UCS2_ added to the standard routine name. The Unicode routine has the same parameters as the standard (non-Unicode) routine.

_C_UCS2_btowc	_C_UCS2_iswspace	_C_UCS2_vfprintf	_C_UCS2_wcstod128
_C_UCS2_fgetwc	_C_UCS2_iswupper	_C_UCS2_vfscanf	_C_UCS2_wctob
_C_UCS2_fgetws	_C_UCS2_iswxdigit	_C_UCS2_vfwprintf	_C_UCS2_wprintf
_C_UCS2_fprintf	_C_UCS2_mblen	_C_UCS2_vfwscanf	_C_UCS2_wscanf
_C_UCS2_fputwc	_C_UCS2_mbrlen	_C_UCS2_vprintf	_UCS2_mbstowcs
_C_UCS2_fputws	_C_UCS2_mbrtowc	_C_UCS2_vscanf	_UCS2_mbtowc
_C_UCS2_fscanf	_C_UCS2_mbsinit	_C_UCS2_vsnprintf	_UCS2_setlocale
_C_UCS2_fwprintf	_C_UCS2_mbsrtowcs	_C_UCS2_vsprintf	_UCS2_wcrtomb
_C_UCS2_fwscanf	_C_UCS2_printf	_C_UCS2_vsscanf	_UCS2_wcstod
_C_UCS2_getwc	_C_UCS2_putwc	_C_UCS2_vswprintf	_UCS2_wcstol
_C_UCS2_getwchar	_C_UCS2_putwchar	_C_UCS2_vswscanf	_UCS2_wcstoll
_C_UCS2_iswalnum	_C_UCS2_scanf	_C_UCS2_vwprintf	_UCS2_wcstombs
_C_UCS2_iswalpha	_C_UCS2_snprintf	_C_UCS2_vwscanf	_UCS2_wcstoul
_C_UCS2_iswcntrl	_C_UCS2_sprintf	_C_UCS2_wcsftime	_UCS2_wcstoull
_C_UCS2_iswctype	_C_UCS2_sscanf	_C_UCS2_wcsicmp	_UCS2_wcswidth
_C_UCS2_iswdigit	_C_UCS2_swprintf	_C_UCS2_wcslocaleconv	_UCS2_wctomb
_C_UCS2_iswgraph	_C_UCS2_swscanf	_C_UCS2_wcsnicmp	_UCS2_wcwidth
_C_UCS2_iswlower	_C_UCS2_towlower	_C_UCS2_wcsrtombs	
_C_UCS2_iswprint	_C_UCS2_towupper	_C_UCS2_wcstod32	
_C_UCS2_iswpunct	_C_UCS2_ungetwc	_C_UCS2_wcstod64	

When you use the LOCALETYPE(*LOCALEUCS2) option with either the C or C++ compiler, the default UCS-2 locale is loaded when the program starts. When you use any of the Unicode routines in the preceding table from a different language, a call to _UCS2_setlocale(LC_ALL, "") should be added when the application starts to ensure that the default UCS2 locale is loaded.

The following table shows the routines added for CCSID neutral and UTF-8 support. The routines have a prefix of _C_NEU_DM_ (for data management I/O functions), _C_NEU_IFS_ or _C_UTF_IFS (for IFS I/O functions), or _C_NEU_ or _C_UTF_ added to the standard routine name. The Unicode routine has the same parameters as the standard (non-Unicode) routine.

Routines that operate on wide characters have UTF in the prefix. Routines that do not operate on wide characters have NEU in the prefix.

_C_NEU_asctime	_C_NEU_IFS_fgetpos	_C_NEU_localtime_r
_C_NEU_asctime_r	_C_NEU_IFS_fgetpos64	_C_NEU_localtime64
_C_NEU_atof	_C_NEU_IFS_fgets	_C_NEU_localtime64_r
_C_NEU_atoi	_C_NEU_IFS_fopen	_C_NEU_1toa
C NEU catopen	C NEU IFS fopen64	_C_NEU_memicmp
_C_NEU_ctime	 _C_NEU_IFS_fprintf	 _C_NEU_mktime
_C_NEU_ctime_r	_C_NEU_IFS_fputc	_C_NEU_mktime64
_C_NEU_ctime64	_C_NEU_IFS_fputs	_C_NEU_nl_langinfo
_C_NEU_ctime64_r	C NEU IFS fread	_C_NEU_snprintf
C NEU DM clearerr	_C_NEU_IFS_freopen	
		_C_NEU_sprintf
_C_NEU_DM_feof	_C_NEU_IFS_freopen64	_C_NEU_sscanf
_C_NEU_DM_ferror	_C_NEU_IFS_fscanf	_C_NEU_strcasecmp
_C_NEU_DM_fflush	_C_NEU_IFS_fseek	_C_NEU_strchr
_C_NEU_DM_fgetc	_C_NEU_IFS_fseeko	_C_NEU_strcspn
_C_NEU_DM_fgetpos	_C_NEU_IFS_fseeko64	_C_NEU_strerror
_C_NEU_DM_fgets	_C_NEU_IFS_fsetpos	_C_NEU_strfmon
_C_NEU_DM_fopen	_C_NEU_IFS_fsetpos64	C NEU strftime
 _C_NEU_DM_fprintf	 _C_NEU_IFS_ftell	_C_NEU_strncasecmp
_C_NEU_DM_fputc	_C_NEU_IFS_ftello	 _C_NEU_strpbrk
_C_NEU_DM_fputs	_C_NEU_IFS_ftello64	C NEU strptime
C NEU DM fread	C NEU IFS fwrite	C NEU strrchr
_C_NEU_DM_freopen	_C_NEU_IFS_getc	_C_NEU_strspn
C NEU DM fscanf		
	_C_NEU_IFS_getchar	_C_NEU_strtod
_C_NEU_DM_fseek	_C_NEU_IFS_gets	_C_NEU_strtod32
_C_NEU_DM_fsetpos	_C_NEU_IFS_perror	_C_NEU_strtod64
_C_NEU_DM_ftell	_C_NEU_IFS_printf	_C_NEU_strtod128
_C_NEU_DM_fwrite	_C_NEU_IFS_putc	_C_NEU_strtof
_C_NEU_DM_getc	_C_NEU_IFS_putchar	_C_NEU_strtok
_C_NEU_DM_getchar	_C_NEU_IFS_puts	_C_NEU_strtok_r
_C_NEU_DM_gets	_C_NEU_IFS_remove	_C_NEU_strtol
_C_NEU_DM_perror	_C_NEU_IFS_rename_keep	_C_NEU_strtold
	_C_NEU_IFS_rename_unlink	_C_NEU_strtoll
 _C_NEU_DM_putc	 _C_NEU_IFS_rewind	_C_NEU_strtoul
 _C_NEU_DM_putchar	_C_NEU_IFS_scanf	 _C_NEU_strtoull
 _C_NEU_DM_puts		 _C_NEU_system
_C_NEU_DM_remove	_C_NEU_IFS_setvbuf	_C_NEU_toascii
C NEU DM rename	_C_NEU_IFS_tmpfile	_C_NEU_tolower
_C_NEU_DM_rewind	_C_NEU_IFS_tmpfile64	_C_NEU_toupper
_C_NEU_DM_ropen	_C_NEU_IFS_tmpnam	_C_NEU_ultoa
_C_NEU_DM_scanf	_C_NEU_IFS_ungetc	_C_NEU_vsnprintf
_C_NEU_DM_setbuf	_C_NEU_IFS_vfprintf	_C_NEU_vsprintf
_C_NEU_DM_setvbuf	_C_NEU_IFS_vfscanf	_C_NEU_vsscanf
_C_NEU_DM_tmpfile	_C_NEU_IFS_vprintf	_C_NEU_wctrans
_C_NEU_DM_tmpnam	_C_NEU_IFS_vscanf	_C_NEU_wctype
_C_NEU_DM_ungetc	_C_NEU_isalnum	_C_UTF_btowc
_C_NEU_DM_vfprintf	_C_NEU_isalpha	_C_UTF_IFS_fgetwc
_C_NEU_DM_vfscanf	_C_NEU_iscntrl	_C_UTF_IFS_fgetws
_C_NEU_DM_vprintf	_C_NEU_isdigit	_C_UTF_IFS_fputwc
C NEU DM vscanf	C NEU isgraph	C UTF IFS fputws
 _C_NEU_gcvt	C NEU islower	C UTF IFS fwprintf
C NEU gmtime	C NEU isprint	C UTF IFS fwscanf
C NEU gmtime r	C NEU ispunct	C UTF IFS getwo
_C_NEU_IFS_clearerr	_C_NEU_isspace	C UTF IFS getwchar
_C_NEU_IFS_fdopen	_C_NEU_isspace _C_NEU_isupper	
		_C_UTF_IFS_putwc
_C_NEU_IFS_feof	_C_NEU_isxdigit	_C_UTF_IFS_putwchar
_C_NEU_IFS_ferror	_C_NEU_itoa	_C_UTF_IFS_ungetwc
_C_NEU_IFS_fflush	_C_NEU_localeconv	_C_UTF_IFS_vfwprintf
_C_NEU_IFS_fgetc	_C_NEU_localtime	_C_UTF_IFS_vfwscanf

C UTC ICC www.intf	C UTF whoisit	C HTC
_C_UTF_IFS_vwprintf	_C_UTF_mbsinit	_C_UTF_wcsncmp
_C_UTF_IFS_vwscanf	_C_UTF_mbsrtowcs	_C_UTF_wcsncpy
_C_UTF_IFS_wfopen	_C_UTF_mbstowcs	_C_UTF_wcsnicmp
_C_UTF_IFS_wfopen64	_C_UTF_mbtowc	_C_UTF_WCS_nl_langinfo
_C_UTF_IFS_wprintf	_C_UTF_regcomp	_C_UTF_wcspbrk
_C_UTF_IFS_wscanf	_C_UTF_regerror	_C_UTF_wcsptime
_C_UTF_isalnum	_C_UTF_regexec	_C_UTF_wcsrchr
_C_UTF_isalpha	_C_UTF_setlocale	_C_UTF_wcsrtombs
_C_UTF_isascii	_C_UTF_strcoll	_C_UTF_wcsspn
_C_UTF_iscntrl	_C_UTF_strxfrm	_C_UTF_wcsstr
_C_UTF_isdigit	_C_UTF_swprintf	_C_UTF_wcstod
_C_UTF_isgraph	_C_UTF_swscanf	_C_UTF_wcstod32
_C_UTF_islower	_C_UTF_toascii	_C_UTF_wcstod64
_C_UTF_isprint	_C_UTF_tolower	_C_UTF_wcstod128
_C_UTF_ispunct	_C_UTF_toupper	_C_UTF_wcstok
_C_UTF_isspace	_C_UTF_towctrans	_C_UTF_wcstol
C UTF isupper	C UTF towlower	C UTF wcstoll
_C_UTF_iswalnum	C UTF towupper	_C_UTF_wcstombs
 _C_UTF_iswalpha	_C_UTF_vswprintf	 _C_UTF_wcstoul
C UTF iswcntrl	C UTF vswscanf	C UTF wcstoull
C UTF iswctype	C UTF wcrtomb	C UTF wcswcs
 _C_UTF_iswdigit	C UTF wcscat	C UTF wcswidth
 _C_UTF_iswgraph	_C_UTF_wcschr	 _C_UTF_wcsxfrm
C UTF iswlower		C UTF wctob
C UTF iswprint	C UTF wcscoll	C UTF wctomb
C UTF iswpunct	C UTF wcscpy	C UTF wcwidth
C UTF iswspace	C UTF wcscspn	C UTF wmemchr
_C_UTF_iswupper	C UTF wcsfmon	_C_UTF_wmemcmp
C UTF iswxdigit	C UTF wcsftime	C UTF wmemcpy
C UTF isxdigit	C UTF wcsicmp	_C_UTF_wmemmove
_C_UTF_mblen	C UTF wcslen	C UTF wmemset
_c_UTF_mbrlen	C UTF wcslocaleconv	
_C_UTF_mbrtowc	C UTF wcsncat	
_c_orr_mbr cowc	_6_011_#6311646	

When you use the LOCALETYPE(*LOCALEUTF) option with either the C or C++ compiler, the default UTF locale is loaded at program startup time. If you use any of the Unicode routines in the preceding table from a different language, a call to C UTF setlocale(LC_ALL, "") should be added when the application starts to ensure that the default UTF locale is loaded.

Standard Files

When using the UTF support, the default standard input and output files stdin, stdout, and stderr have some special processing done for them by the run time. Since a program using UTF support contains data in UTF-8 and the standard files interact with the screen and spool files, there is a potential mismatch in data. The screen and spool file routines are provided by the operating system and thus expect EBCDIC. For stdout and stderr, the run time will automatically convert UTF-8 data to EBCDIC. For stdin, the run time will automatically convert the incoming EBCDIC to UTF-8 data.

Considerations

Because the default environment for i5/OS is primarily an EBCDIC environment, you must be aware of the situations described in this topic when you use UTF support in an application.

If a program or service program has some modules compiled with the UTF support and some modules compiled without the UTF support, care must be taken to ensure that unexpected mismatches do not occur. The wide characters and wide character strings are two bytes in size for a non-UTF module and four bytes in size for a UTF module, so sharing wide characters between the modules may not work

correctly. The narrow (non-wide) characters and character strings are in job CCSID for a non-UTF module and in CCSID 1208 for a UTF module, so sharing narrow characters between the modules may not work correctly either.

Whenever a setlocale() is performed to set the locale to a different CCSID, the standard output files should be flushed to avoid buffering problems with character data containing multiple CCSIDs. Since stdout is line buffered by default, if each output line ends in a newline character, the problem will not occur. However, if this is not done, the output may not be shown as intended. The following example illustrates the problem.

```
#include <stdio>
#include <locale.h>

int main() {
    /* This string is in CCSID 1208 */
    printf("Hello World");

   /* Change locale to a CCSID 37 locale */
    setlocale(LC_ALL, "/QSYS.LIB/EN_US.LOCALE");
    #pragma convert(37)

   /* This string is in CCSID 37 */
    printf("Hello World\n");

   return 0;
}
```

In this case, the first printf() causes the CCSID 1208 string "Hello World" to be copied to the stdout buffer. Before the setlocale() is done, stdout should be flushed to copy that string to the screen. The second printf() causes the CCSID 37 string "Hello World\n" to be copied to the stdout buffer. Because of the trailing newline character, the buffer is flushed at that point and the whole buffer is copied to the screen. Because the CCSID of the current locale is 37 and the screen can handle CCSID 37 without problems, the whole buffer is copied without conversion. The CCSID 1208 characters are displayed as unreadable characters. If a flush had been done, the CCSID 1208 characters would have been converted to CCSID 37 and would have been displayed correctly.

Nearly all of the runtime routines have been modified to support UTF, but there are a handful of them that have not. Routines and structures that deal with exception handling, such as the _GetExcData() function, the _EXCP_MSGID variable, and the exception handler structure _INTRPT_Hndlr_Parms_T are provided by the operating system, not the run time. They are strictly EBCDIC. The getenv() and putenv() functions handle only EBCDIC. The QXXCHGDA() and QXXRTVDA() functions handle only EBCDIC. The argv and envp parameters are also EBCDIC only.

Some of the record I/O routines (that is, functions beginning with _R) do not completely support UTF. The routines that do not support UTF are _Rformat(), _Rcommit(), _Racquire(), _Rrelease(), _Rpgmdev(), _Rindara(), and _Rdevatr(). They are available when compiling with the UTF option, but they accept and generate only EBCDIC. In addition, any character data within the structures returned by the _R functions will be in EBCDIC rather than UTF.

Other operating system routines have not been modified to support UTF. For example, the integrated file system routines, such as open(), still accept the job CCSID. Other operating system APIs still accept the job CCSID. For UTF applications, the characters and character strings provided to these routines need to be converted to the job CCSID using QTQCVRT, iconv(), #pragma convert, or some other method.

Default File CCSID

When the fopen() function is used to open files , the default CCSID of the file is different depending on whether or not UTF support is used. If UTF support is not used (that is, if LOCALETYPE(*CLD), LOCALETYPE(*LOCALEUCS2) are specified on the compilation

command), the file CCSID defaults to the current job CCSID. Usually this works well because the job CCSID is set correctly and the current locale is set to match the job CCSID.

With UTF support, the job CCSID cannot be set to UTF-8 because of system limitations. When LOCALETYPE(*LOCALEUTF) is specified, the file CCSID defaults to the CCSID of the current locale. If the default locale is being used, the CCSID defaults to UTF-8 (CCSID 1208). If this default is not desired, the *ccsid* or *o_ccsid* keyword can be specified in the second parameter of the fopen() call. However, database files are an exception, because DB2[®] for i5/OS does not completely support UTF-8. When SYSIFCOPT(*NOIFSIO) is specified, and the CCSID of the current locale is 1208, the CCSID of the file defaults to CCSID 65535 (no conversion) rather than CCSID 1208. This allows CCSID 1208 to be used with database files. For more information about file CCSIDs, see "fopen() — Open Files" on page 109.

Newline Character

When the UTF support is not used, the hexadecimal value generated by the compiler for the character \n and used by the run time has two different values. The hexadecimal value 0x15 is used if SYSIFCOPT(*NOIFSIO) is specified on the compilation command. The hexadecimal value 0x25 is used if SYSIFCOPT(*IFSIO) or SYSIFCOPT(*IFS64IO) is specified on the compilation command. When the UTF support is used, the newline character in UTF-8 will be hexadecimal 0x0a regardless of what SYSIFCOPT value is used.

Conversion Errors

Some runtime routines perform a CCSID conversion from UTF-8 to an EBCDIC CCSID when required to interface with an operating system function that does not support UTF-8. When a conversion error occurs in these cases, a C2M1217 message is generated to the job log with the conversion information.

Heap Memory

Heap Memory Overview

Heap memory is a common pool of free memory used for dynamic memory allocations within an

| application.

Heap Memory Manager

- A heap memory manager is responsible for the management of heap memory. The heap memory manager performs the following fundamental memory operations:
- Allocation performed by malloc and calloc
- Deallocation performed by free
- Reallocation performed by realloc
- I The ILE runtime provides three different heap memory managers:
- Default memory manager a general-purpose memory manager
 - Quick Pool memory manager a pool memory manager
- Debug memory manager a memory manager for debugging application heap problems
- In addition, each of the memory managers has two different versions a single-level store version and a teraspace version. In most cases, the two versions behave similarly except that the single-level store
- version returns pointers into single-level store storage and the teraspace version returns pointers into
- I teraspace storage. The single-level store versions are limited to slightly less than 16 MB for a single
- l allocation. The single-level store versions are also limited to slightly less than 4 GB for the maximum
- I amount of allocated heap storage. The teraspace versions are not subject to these limitations. For
- l additional information about single-level store and teraspace storage, please refer to the *ILE Concepts* manual.
- The default memory manager is the preferred choice for most applications and is the memory manager enabled by default. The other memory managers have unique characteristics that can be beneficial in specific circumstances. Environment variables can be used to indicate which heap manager to use as well as to provide heap manager options. In some cases, functions are also available to indicate which heap manager to use.
- Note: The heap manager environment variables are checked only once per activation group, at the first heap function which is called within the activation group. To ensure that the environment variables are used, set up the environment variables before the creation of the activation group.

Default Memory Manager

- I The default memory manager is a general-purpose memory manager which attempts to balance
- I performance and memory requirements. It provides adequate performance for most applications while
- l attempting to minimize the amount of additional memory needed.
- I The memory manager maintains the free space in the heap as nodes in a Cartesian binary search tree.
- I This data structure imposes no limitation on the number of block sizes supported by the tree, allowing a
- I wide range of potential block sizes.

| Allocation

- A small amount of additional memory is required for each allocation request. This additional memory is
- I due to the need for a header on each allocation and the need for alignment of each block of memory. The
- I size of the header on each allocation is 16 bytes. Each block must be aligned on a 16 byte boundary, thus
- I the total amount of memory required for an allocation of size n is:
- I size = ROUND (n+16, 16)
- For example, an allocation of size 37 would require a size of ROUND(37+16, 16), which is equal to 64
- 1 bytes.
- A node of the tree that is greater than or equal to the size required is removed from the tree. If the block
- I found is larger than the needed size, the block is divided into two blocks: one of the needed size, and the
- I second a remainder. The second block is returned to the free tree for future allocation. The first block is
- I returned to the caller.
- If a block of sufficient size is not found in the free tree, the following processing occurs:
- The heap is expanded.
- A block the size of the acquired extension is added to the free tree.
- Allocation continues as previously described.

Deallocation

- I Memory blocks deallocated with the free operation are returned to the tree, at the root. Each node along
- I the path to the insertion point for the new node is examined to see if it adjoins the node being inserted. If
- I it does, the two nodes are merged and the newly merged node is relocated in the tree. If no adjoining
- I block is found, the node is inserted at the appropriate place in the tree. Merging adjacent blocks is done
- I to reduce heap fragmentation.

Reallocation

- I If the size of the reallocated block is larger than the original block, and the original block already has
- I enough space to accommodate the new size (e. g. due to alignment requirements), the original block is
- I returned without any data movement. If the size of the reallocated block is larger than the original block,
- I the following processing occurs:
- A new block of the requested size is allocated.
- The data is moved from the original block to the new block.
- The original block is returned to the free tree with the free operation.
- The new block is returned to the caller.
- If the size of the reallocated block is smaller than the original block, and the difference in size is small,
- I the original block is returned. Otherwise, if the size of the reallocated block is smaller than the original
- I block, the block is split and the remaining portion is returned to the free tree.

| Enabling the default memory manager

- The default memory manager is enabled by default and can be configured by setting the following
- I environment variables:
- I QIBM MALLOC TYPE=DEFAULT
- | QIBM MALLOC DEFAULT OPTIONS=options
- I To specify user-specified configuration options for the default memory manager, set
- QIBM_MALLOC_DEFAULT_OPTIONS=options, where options is a blank delimited list of one or more
- l configuration options.
- If the QIBM_MALLOC_TYPE=DEFAULT environment variable is specified and the C Quickpool Init()
- I function is called, the environment variable settings take precedence over the _C_Quickpool_Init()
- I function and the _C_Quickpool_Init() function returns a -1 value indicating that an alternate heap
- I manager has already been enabled.

| Configuration Options

- The following configuration options are available:
- I MALLOC_INIT:N
- This option can be used to specify that each byte of allocated memory is initialized to the given value.
- The value N represents an integer in the range of 0 to 255.
- I This option is not enabled by default.
- FREE INIT:N
- I This option can be used to specify that each byte of freed memory is initialized to the given value. The
- I value *N* represents an integer in the range of 0 to 255.
- I This option is not enabled by default.
- Any number of options can be specified and they can be specified in any order. Blanks are the only valid
- I delimiter for separating configuration options. Each configuration option can only be specified once. If a
- l configuration option is specified more than once, only the final instance applies. If a configuration option
- I is specified with an invalid value, the configuration option is ignored.

| Examples

- ADDENVVAR ENVVAR(QIBM_MALLOC_DEFAULT_OPTIONS) LEVEL(*JOB) REPLACE(*YES) VALUE('')
- ADDENVVAR ENVVAR(QIBM_MALLOC_DEFAULT_OPTIONS) LEVEL(*JOB) REPLACE(*YES)
- VALUE('MALLOC INIT:255 FREE INIT:0')
- The first example represents the default configuration values. The second example illustrates all options
- l being specified.

| Related functions

- There are no functions available to enable or specify configuration options for the default memory
- manager. The environment variable support must be used.

| Related Information

- "calloc() Reserve and Initialize Storage" on page 55
- "free() Release Storage Blocks" on page 128
- "malloc() Reserve Storage Block" on page 194

- "realloc() Change Reserved Storage Block Size" on page 263
- "_C_TS_malloc_debug() Determine amount of teraspace memory used (with optional dumps and verification)" on page 77
- "_C_TS_malloc_info() Determine amount of teraspace memory used" on page 79
 - "_C_Quickpool_Init() Initialize Quick Pool Memory Manager" on page 68

Quick Pool Memory Manager

- I The Quick Pool memory manager breaks memory up into a series of pools. It is intended to improve
- I heap performance for applications that issue large numbers of small allocation requests. When the Quick
- I Pool memory manager is enabled, allocation requests that fall within a given range of block sizes are
- I assigned a cell within a pool. These requests can be handled more quickly than requests outside of this
- range. Allocation requests outside this range are handled in the same manner as the default memory
- l manager.
- A pool consists of a block of memory (called an extent) that is subdivided into a predetermined number
- I of smaller blocks (called cells) of uniform size. Each cell can be allocated as a block of memory. Each pool
- I is identified using a pool number. The first pool is pool 1, the second pool is pool 2, the third pool is pool
- 3, and so on. The first pool is the smallest and each succeeding pool is equal to or larger in size than the
- I preceding pool.
- The number of pools and cell sizes for each of the pools is determined at the time the Quick Pool
- I memory manager is initialized.

| Allocation

- A cell is allocated from one of the pools when an allocation request falls within the range of cell sizes
- I defined by the pools. Each allocation request is serviced from the smallest possible pool to conserve
- I space.
- When the first request comes in for a pool, an extent is allocated for the pool and the request is satisfied
- I from that extent. Later requests for that pool are also satisfied by the extent until the extent is exhausted.
- When an extent is exhausted, a new extent is allocated for the pool.

Deallocation

- I Memory blocks (cells) deallocated with the free operation are added to a free queue associated with the
- I pool that contains the cell. Each pool has a free queue that contains cells that have been freed and have
- I not yet been reallocated. Additional allocation requests from that pool use cells from the free queue.

| Reallocation

- If the size of the reallocated block falls within the same pool as the original block, the original block is
- I returned without any data movement. Otherwise, a new block of the requested size is allocated, the data
- I is moved from the original block to the new block, the original block is returned to the free queue with
- I the free operation, and the new block is returned to the caller.

| Enabling the Quick Pool Memory Manager

- I The Quick Pool memory manager is not enabled by default. It is enabled and configured either by calling
- I the C Quickpool Init() and C Quickpool Debug() functions or by setting the following environment
- variables:
- I QIBM MALLOC TYPE=QUICKPOOL
- | QIBM MALLOC QUICKPOOL OPTIONS=options
- To enable the Quick Pool memory manager with the default settings, the
- I QIBM MALLOC QUICKPOOL OPTIONS environment variable does not need to be specified, only
- UIBM_MALLOC_TYPE=QUICKPOOL needs to be specified. To enable the Quick Pool memory manager
- with user-specified configuration options, set QIBM_MALLOC_QUICKPOOL_OPTIONS=options, where
- I options is a blank delimited list of one or more configuration options.

- If the QIBM_MALLOC_TYPE=QUICKPOOL environment variable is specified and
- the C Quickpool Init() function is called, the environment variable settings take precedence over the
- _C_Quickpool_Init() function and the _C_Quickpool_Init() function returns a -1 value indicating that an
- alternate heap manager has already been enabled.
- If the QIBM_MALLOC_TYPE=QUICKPOOL environment variable is specified and the
- _C_Quickpool_Debug() function is called to change the Quick Pool memory manager characteristics, the
- settings specified on the parameter to the _C_Quickpool_Debug() function override the environment
- variable settings.

Configuration Options

- The following configuration options are available:
- $\mid POOLS:(C_1 E_1)(C_2 E_2)...(C_n E_n)$
- This option can be used to specify the number of pools to be used, along with the cell size and extent cell
- I count for each pool. The subscript value n indicates the number of pools. The minimum valid value of n
- \mid is 1. The maximum valid value of n is 64.
- The value C_1 indicates the cell size for pool 1, C_2 indicates the cell size for pool 2, C_n indicates the cell
- I size for pool n, and so on. This value must be a multiple of 16 bytes. If a value is specified that is not a
- multiple of 16 bytes, the cell size is rounded up to the next larger multiple of 16 bytes. The minimum
- valid value is 16 and the maximum valid value is 4096.
- The value E₁ indicates the extent cell count for pool 1, E₂ indicates the extent cell count for pool 2, E_n
- I indicates the extent cell count for pool n_t and so on. The value specifies the number of cells in a single
- extent. The value can be any non-negative number, but the total size of the extent might be limited due
- to architecture constraints. A value of zero indicates that the implementation can choose a large value.
- The default value for this option is "POOLS:(16 4096) (32 4096) (64 1024) (128 1024) (256 512) (512 512)
- 1 (1024 256) (2048 256) (4096 256)". The defaults represent 9 pools with cells of sizes 16, 32, 64, 128, 256,
- 1 512, 1024, 2048, and 4096 bytes. The number of cells in each extent is 4096, 4096, 1024, 1024, 512, 512, 256,
- 256, and 256.

MALLOC_INIT:N

- This option can be used to specify that each byte of allocated memory is initialized to the given value.
- The value *N* represents an integer in the range of 0 to 255.
- This option is not enabled by default.
- FREE_INIT:N
- This option can be used to specify that each byte of freed memory is initialized to the given value. The
- value N represents an integer in the range of 0 to 255.
- This option is not enabled by default.
- I COLLECT STATS
- This option can be used to specify that the Quick Pool memory manager collect statistics and report those
- statistics upon termination of the application. The Quick Pool memory manager collects statistics by
- calling atexit (C Quickpool Report) when this option is specified. Details about the information
- contained within that report are documented in the description for C Quickpool Report().

- This option is not enabled by default.
- Any number of options can be specified and they can be specified in any order. Blanks are the only valid
- delimiters for separating configuration options. Each configuration option should only be specified once.
- If a configuration option is specified more than once, only the final instance applies. If a configuration
- option is specified with an invalid value, the configuration option is ignored.

| Examples

```
| ADDENVVAR ENVVAR(QIBM_MALLOC_QUICKPOOL_OPTIONS) LEVEL(*JOB) REPLACE(*YES)
| VALUE('POOLS:(16 4096) (32 4096) (64 1024) (128 1024) (256 512) (512 512) (1024 256)
| (2048 256) (4096 256)')
| ADDENVVAR ENVVAR(QIBM_MALLOC_QUICKPOOL_OPTIONS) LEVEL(*JOB) REPLACE(*YES)
| VALUE('POOLS:(16 1000) MALLOC INIT:255 FREE INIT:0 COLLECT STATS')
```

- The first example represents the default configuration values. The second example illustrates all options
- I being specified.

Related Functions

- The _C_Quickpool_Init() function allows enablement of the Quick Pool memory manager. The _C_Quickpool_Init() function also specifies the number of pools to be used, the cell size, and the extent
- I cell count for each pool.
- The _C_Quickpool_Debug() function allows enablement of the other configuration options.
- The _C_Quickpool_Report() function is used to report memory statistics.

| Notes:

- The default configuration for the Quick Pool memory manager provides a performance improvement for many applications that issue large numbers of small allocation requests. However, it might be possible to achieve additional gains by modifying the default configuration. Before modifying the default configuration, become familiar with the memory requirements and usage of the application.
 The Quick Pool memory manager can be enabled with the COLLECT_STATS option to fine-tune the Quick Pool memory manager configuration.
- 2. Because of variations in memory requirements and usage, some applications might not benefit from the memory allocation scheme used by the Quick Pool memory manager. Therefore, it is not advisable to enable the Quick Pool memory manager for system-wide use. For optimal performance, enable and configure the Quick Pool memory manager on a per-application basis.
- 3. It is allowable to create more than one pool with the same size cells. This can be useful for multi-threaded applications which perform many similar sized allocations. When there is no contention, the first pool of the requested size is used. When contention occurs on the first pool, the Quick Pool memory manager allocates cells from any other equal sized pools to minimize contention.

Related Information

- "_C_Quickpool_Init() Initialize Quick Pool Memory Manager" on page 68
- "_C_Quickpool_Debug() Modify Quick Pool Memory Manager Characteristics" on page 66
- "_C_Quickpool_Report() Generate Quick Pool Memory Manager Report" on page 70

543

Debug Memory Manager

- The debug memory manager is used primarily to find incorrect heap usage by an application. It is not
- I optimized for performance and might negatively affect the performance of the application. However, it is
- I valuable in determination of incorrect heap usage.
- I Memory management errors are sometimes caused by writing past the end of an allocated buffer.
- Symptoms do not arise until much later when the memory that was overwritten (typically belonging to
- I another allocation) is referenced and no longer contains the expected data.
- I The debug memory manager allows detection of memory overwrites, memory over reads, duplicate frees,
- I and reuse of freed memory. Memory problems detected by the debug memory manager result in one of
- I two behaviors:
- If the problem is detected at the point that the incorrect usage occurs, an MCH exception message
- (typically an MCH0601, MCH3402, or MCH6801) is generated. In this case, the error message typically
- l stops the application.
- If the problem is not detected until later, after the incorrect usage has already occurred, a C2M1212
- message is generated. In this case, the message does not typically stop the application.
- I The debug memory manager detects memory overwrites and memory over reads in two ways:
- First, it uses restricted access memory pages. A memory page with restricted access is placed before
- and after each allocation. Each memory block is aligned on a 16 byte boundary and placed as close to the end of a page as possible. Since memory protection is only allowed on a page boundary, this
- alignment allows the best detection of memory overwrites and memory over reads. Any read or write
- from one of the restricted access memory pages immediately results in an MCH exception.
- Second, it uses padding bytes before and after each allocation. A few bytes immediately before each
- allocation are initialized at allocation time to a preset byte pattern. Any padding bytes following the
- allocation required to round the allocation size to a multiple of 16 bytes are initialized at allocation
- time to a preset byte pattern. When the allocation is freed, all the padding bytes are verified to ensure
- that they still contain the expected preset byte pattern. If any of the padding bytes have been modified,
- the debug memory manager generates a C2M1212 message with reason code X'80000000', indicating
- I this fact.

| Allocation

- A large amount of extra memory is required for each allocation request. The extra memory is due to the following:
- A memory page before the allocation (single-level store version only)
- A memory page after the allocation
- A header on each allocation
- Alignment of each block of memory on a 16 byte boundary
- I The size of the header on each allocation is 16 bytes. Each block must be aligned on a 16 byte boundary.
- The total amount of memory required for an allocation of size n in the single-level store version is:
- | size = ROUND((PAGESIZE * 2) + n + 16, PAGESIZE)
- For example, an allocation of size 37 with a page size of 4096 bytes requires a size of ROUND(8192 + 37
- + 16, 4096), which is equal to 12,288 bytes.
- I The total amount of memory required for an allocation of size n in the teraspace version is:
- | size = ROUND(PAGESIZE + n + 16, PAGESIZE)
- For example, an allocation of size 37 with a page size of 4096 bytes requires a size of ROUND(4096 + 37
- + 16, 4096), which is equal to 8,192 bytes.

□ Deallocation

- I Memory blocks deallocated with the free operation are returned to the system. The page protection
- attributes are set so that any further read or write access to that memory block generates an MCH
- | exception.

| Reallocation

- In all cases, the following processing occurs:
- A new block of the requested size is allocated.
- The data is moved from the original block to the new block.
- The original block is returned with the free operation.
- The new block is returned to the caller.

| Enabling the debug memory manager

- I The debug memory manager is not enabled by default, but is enabled and configured by setting the
- I following environment variables:
- I OIBM MALLOC TYPE=DEBUG
- | QIBM MALLOC DEBUG OPTIONS=options
- I To enable the debug memory manager with the default settings, QIBM_MALLOC_TYPE=DEBUG needs
- to be specified. To enable the debug memory manager with user-specified configuration options, set
- I QIBM_MALLOC_DEBUG_OPTIONS=options where options is a blank delimited list of one or more
- I configuration options.
- If the QIBM_MALLOC_TYPE=DEBUG environment variable is specified and the _C_Quickpool_Init()
- I function is called, the environment variable settings take precedence over the C Quickpool Init()
- I function and the _C_Quickpool_Init() function returns a -1 value indicating that an alternate heap
- I manager has been enabled.

| Configuration Options

The following configuration options are available:

I MALLOC_INIT:N

- I This option can be used to specify that each byte of allocated memory is initialized to the given value.
- The value *N* represents an integer in the range of 0 to 255.
- I This option is not enabled by default.
- | FREE_INIT:N
- I This option can be used to specify that each byte of freed memory is initialized to the given value. The
- I value *N* represents an integer in the range of 0 to 255.
- I This option is not enabled by default.
- Any number of options can be specified and they can be specified in any order. Blanks are the only valid
- I delimiters for separating configuration options. Each configuration option should only be specified once.
- If a configuration option is specified more than once, only the final instance applies. If a configuration
- option is specified with an invalid value, the configuration option is ignored.

| Examples

```
I ADDENVVAR ENVVAR(QIBM_MALLOC_DEBUG_OPTIONS) LEVEL(*JOB) REPLACE(*YES) VALUE('')
I ADDENVVAR ENVVAR(QIBM_MALLOC_DEBUG_OPTIONS) LEVEL(*JOB) REPLACE(*YES)
I VALUE('MALLOC_INIT:255 FREE_INIT:0')
```

The first example represents the default configuration values. The second example illustrates all options being specified.

Related Functions

There are no functions available to enable or specify configuration options for the debug memory manager. Use the environment variable support to enable or specify configuration options.

Notes:

- 1. Use the debug memory manager to debug single applications or small groups of applications at the same time.
- The debug memory manager is not appropriate for full-time, constant, or system-wide use. Although it is designed for minimal performance impact upon the application being debugged, significant negative impact on overall system throughput can result if it is used on a system-wide basis. It might cause significant system problems, such as excessive use of the system auxiliary storage pool (ASP).
- 2. The debug memory manager consumes significantly more memory than the default memory manager. As a result, the debug memory manager might not be appropriate for use in some debugging situations.
- Because the allocations require two memory pages or more of extra memory per allocation, applications that issue many small allocation requests see their memory usage increase dramatically. These programs might encounter new failures as memory allocation requests are denied due to a lack of memory. These failures are not necessarily errors in the application being debugged and they are not errors in the debug memory manager.
- Single-level store versions are limited to slightly less than 4 GB for the maximum amount of allocated heap storage. The debug memory manager allocates a minimum of three pages per allocation, which allows for less than 350,000 outstanding heap allocations (with a page size of 4096 bytes).
- 3. The single-level store version of the debug memory manager does each allocation in a separate 16 MB segment which can cause the system to use temporary addresses more rapidly.

Related Information

- "calloc() Reserve and Initialize Storage" on page 55
- "free() Release Storage Blocks" on page 128
- "malloc() Reserve Storage Block" on page 194
- "realloc() Change Reserved Storage Block Size" on page 263
- "_C_Quickpool_Init() Initialize Quick Pool Memory Manager" on page 68

Environment Variables

- I The following tables describe the environment variables which can be used to enable and configure heap memory managers.
- The following environment variable can be used to indicate which memory manager should be used:
- Table 32. Environment Variable to Indicate which Memory Manager to Use

I	Environment Variable	Value	Description
 	QIBM_MALLOC_TYPE	DEFAULT	Indicates that the default memory manager is to be used.
 		QUICKPOOL	Indicates that the Quick Pool memory manager is to be used.
 		DEBUG	Indicates that the debug memory manager is to be used.

- If the QIBM_MALLOC_TYPE environment variable is not set, or if it has a value different than one of the above values, the default memory manager is used and all of the following environment variables are ignored.
- If QIBM_MALLOC_TYPE is set to DEFAULT, the following environment variable can be used to indicate default memory manager options. Otherwise, the environment variable is ignored.

Table 33. Default Memory Manager Options

Environment Variable	Value	Description
QIBM_MALLOC_DEFAULT_OPTIONS		Each byte of allocated memory is initialized to this value.
	FREE_INIT:N	Each byte of freed memory is initialized to this value.

- By default, neither allocated memory nor freed memory is initialized.
- If QIBM_MALLOC_TYPE is set to QUICKPOOL, the following environment variable can be used to indicate Quick Pool memory manager options. Otherwise, the environment variable is ignored.

Table 34. Quick Pool Memory Manager Options

I	Environment Variable	Value	Description
 	QIBM_MALLOC_QUICKPOOL_OPTIONS	POOLS:(C ₁ E ₁) (C ₂ E ₂) (C _n E _n)	Defines the cell sizes and extent cell counts for each pool. The number of $(C_n E_n)$ pairs indicate the number of the pools.
 		MALLOC_INIT:N	Each byte of allocated memory is initialized to this value.
 		FREE_INIT:N	Each byte of freed memory is initialized to this value.
 		COLLECT_STATS	Indicates to collect statistics and generate a report when the application ends.

By default, neither allocated memory nor freed memory is initialized. The default behavior is not to collect statistics. If the cell sizes and extent cell counts are not specified or are specified incorrectly, the default configuration values are used, as described earlier in this section.

If QIBM_MALLOC_TYPE is set to DEBUG, the following environment variable can be used to indicate debug memory manager options. Otherwise, the environment variable is ignored.

Table 35. Debug Memory Manager Options

I	Environment Variable	Value	Description
 	QIBM_MALLOC_DEBUG_OPTIONS		Each byte of allocated memory is initialized to this value.
 			Each byte of freed memory is initialized to this value.

By default, neither allocated memory nor freed memory is initialized.

Diagnosing C2M1211/C2M1212 Message Problems

- I This section provides information that might help to diagnose problems which are indicated with a
- C2M1211 message or C2M1212 message in the job log.

- A C2M1211 message indicates that a teraspace version of the heap memory manager has detected that the
- I heap control structure has been corrupted.
- I The C2M1211 message can be caused by many things. The most common causes include:
- Freeing a space twice.
- Writing outside the bounds of allocated storage.
- Writing to storage that has been freed.
- The CM1211 message often indicates an application heap problem. Unfortunately, these problems are
- I often difficult to track down. The best approach to debug this type of problem is to enable the debug
- I memory manager.

- A C2M1212 message indicates some type of memory problem which can lead to memory corruption and
- other issues. The memory corruption could occur within application code or operating system code. The
- message is only a diagnostic message, but can be an indicator of a real problem. The C2M1212 message
- I might or might not be the source of other problems. Clean up the memory problem if possible.
- When a C2M1212 message is generated, the hexadecimal value of the pointer passed to the free()
- I function is included as part of the message description. This hexadecimal value can provide clues as to
- the origin of the problem. The malloc() function returns only pointers that end in hexadecimal 0. Any
- I pointer that does not end in hexadecimal 0 was either never set to point to storage reserved by the
- I malloc() function or was modified since it was set to point to storage reserved by the malloc() function.
- If the pointer ends in hexadecimal 0, then the cause of the C2M1212 message is uncertain, and the
- program code that calls free() should be examined.
- In most cases, a C2M1212 message from a single-level store heap memory manager is preceded by an
- MCH6902 message. The MCH6902 message has an error code indicating what the problem is. The most
- I common error code is 2, which indicates that memory is being freed which is not currently allocated. This
- I error code could mean one of the following:
- Memory is being freed which has not been allocated.
- Memory is being freed for a second time.
- In some cases, a memory leak can cause the single-level store heap to become fragmented to the point
- I that the heap control segment is full and deallocates fail. This problem is indicated by an MCH6906
- I message. In this case, the only solution is to debug the application and fix the memory leak.
- Stack tracebacks (See "Stack Tracebacks" on page 550) can be used to find the code which is causing the problem. Once the code has been found, the difficult part is to determine what the problem is with the
- pointer to the heap storage. There are several potential causes:
- 1. The pointer was never initialized and contains an unexpected value. The C2M1212 message dumps the hex value of the pointer.
- 2. The pointer was not obtained from malloc(). Perhaps the pointer is a pointer to an automatic (local) variable or a static (global) variable and not a pointer to heap storage from malloc().
- 1 3. The pointer was modified after it was returned from malloc(). For example, if the pointer returned from malloc() was incremented by some amount and then passed to free(), it would be invalid and a C2M1212 message is issued.

- 4. The pointer is being passed a second time to free(). Once free() has been called with the pointer,
 the space pointed to by that pointer is deallocated and if free() is called again, a C2M1212 message is issued.
- 5. The heap structure maintained by the heap manager to track heap allocations has been corrupted. In this case, the pointer is a valid pointer but the heap manager cannot determine that and a C2M1212 message results. When the heap structure is corrupted, there is typically at least one C2M1211 message in the job log to indicate that heap corruption has occurred.
- 6. If the debug memory manager is in use and the reason code on the C2M1212 message is X'800000000', padding bytes were overwritten for the given allocation. Refer to "Debug Memory Manager" on page 544 for more information.

Stack Tracebacks

Enablement for single-level store heap memory managers

- When a C2M1211 or C2M1212 message is generated from a single-level store heap routine, the code
- l checks for a *DTAARA named QGPL/QC2M1211 or QGPL/QC2M1212. If the data area exists, the
- I program stack is dumped. If the data area does not exist, no dump is performed.

| Enablement for teraspace heap memory managers

- When a C2M1211 message or C2M1212 message is generated from a teraspace heap routine, the code
- l checks for a *DTAARA named QGPL/QC2M1211 or QGPL/QC2M1212. If the data area exists and
- I contains at least 50 characters of data, a 50 character string is retrieved from the data area. If the string
- I within the data area matches one of the following strings, special behavior is triggered.

```
_C_TS_dump_stack
_C_TS_dump_stack_vfy_heap
_C_TS_dump_stack_vfy_heap_wabort
_C_TS_dump_stack_vry_heap_wsleep
```

If the data area does not exist, no dump or heap verification is performed.

The behavior defaults to the _C_TS_dump_stack behavior in the following cases:

- The data area exists but does not contain character data.
- The data area is less than 50 characters in length.
- The data area does not contain any of the listed strings.

The strings in the data area have the following meaning:

| _C_TS_dump_stack

The default behavior of dumping the stack is to be performed. No heap verification is done.

_C_TS_dump_stack_vfy_heap

After the stack is dumped, the _C_TS_malloc_debug() function is called to verify the heap control structures. If any corruption is detected within the heap control structures, the heap errors and all heap control information are dumped. Any heap information which is dumped is contained within the same file as the stack dump. If no heap corruption is detected, no heap information is dumped.

After the verification is performed, control returns to the original program generating the C2M1211 or C2M1212 message and execution continues.

_C_TS_dump_stack_vfy_heap_wabort

```
_C_TS_dump_stack_vfy_heap_wabort has the same verification behavior as_C_TS_dump_stack_vfy_heap.
```

Instead of returning control to the original program if heap corruption is detected, the abort() function is called to halt execution.

| _C_TS_dump_stack_vfy_heap_wsleep

```
_C_TS_dump_stack_vfy_heap_wsleep has the same verification behavior as _C_TS_dump_stack_vfy_heap.
```

Instead of returning control to the original program if heap corruption is detected, the sleep() function is called to sleep indefinitely, and pause execution to allow debug of the application. The application needs to be ended manually.

Here is an example of how to create a data area to indicate to call <code>_C_TS_malloc_debug</code> to verify the heap whenever a C2M1212 message is generated:

```
| CRTDTAARA DTAARA(QGPL/QC2M1212) TYPE(*CHAR) LEN(50)
| VALUE('_C_TS_dump_stack_vfy_heap')
```

Analysis

- I Once the data area is in place, a spool file named QPRINT is created with dump information for every
- C2M1211 message or C2M1212 message. The spool file is created for the user running the job which gets
- the message. For example, if the job getting the C2M1211 message or C2M1212 message is a server job or
- I batch job running under userid ABC123 then the spool file is created in the output queue for userid
- ABC123. Once the spool files containing stack tracebacks are obtained, the data area can be removed, and the tracebacks analyzed.
- The stack tracebacks can be used to find the code which is causing the problem. Here is an example stack traceback:

PROGRAM NAME	PROGRAM LIB	MODULE NAME	MODULE LIB	INST#	PROCEDURE	STATEMENT#
QC2UTIL1	QSYS	QC2ALLOC	QBUILDSS1	000000	dump stack Fv	0000001019
QC2UTIL1	QSYS	QC2ALLOC	QBUILDSS1	000000	free	0000001128
QYPPRT370	QSYS	DLSCTODF37	QBUILDSS1	000000	dl FPv	0000000007
FS0SA	ABCSYS	OSAACTS	FSTESTOSA	000000	FS_FinalizeDoc	0000000110
ABCKRNL	ABCSYS	A2PDFUTILS	ABMOD 8	000000	PRT EndDoc Adb	0000000625
ABCKRNL	ABCSYS	A2PDFUTILS	ABMOD ⁸	000000	PRT EndDoc	000000003
ABCKRNL	ABCSYS	A2ENGINE	ABMOD 8	000000	ABCReport Start	0000000087
ABCKRNL	ABCSYS	A2ENTRYPNT	ABMOD ⁸	000000	ABCReport Run	0000000056
ABCKRNL	ABCSYS	A2ENTRYPNT	ABMOD ⁸	000000	ABCReport Entry	0000000155
PRINTABC	ABCSYS	RUNBATCH	ABMOD 6	000000	main	0000000040
PRINTABC	ABCSYS	RUNBATCH	ABMOD 6	000000	C pep	
QCMD	QSYS		_	000422		

- The first line is the header line, which shows the program name, program library, module name, module library, instruction number, procedure name, and statement number.
- I The first line under the header is always a dump stack procedure this procedure is generating the
- C2M1211 message or C2M1212 message. The next line is the procedure which is calling the dump_stack
- I procedure that is almost always the free procedure, but it could be realloc or something else. The next
- I line is the dl FPv procedure, which is the procedure which handles the C++ delete operator. For C++
- I code, this procedure is often in the stack for C code, it is not.
- The free and delete functions are library routines which are freeing memory on behalf of the caller. They are not important in determining the source of the memory problem.
- The line after the __dl__FPv procedure is the one where things get interesting. In this example, the
- I procedure is called FS_FinalizeDoc and this code contains the incorrect call to delete (it is deleting an
- object which has been previously deleted/freed). The owner of that application needs to look at the
- I source code for that procedure at the given statement number to determine what is being deleted/freed.
- In some cases, this object is a local object of some type and it is easy to determine the problem. In other

- I cases, the object can be passed to the procedure as a parameter and the caller of that procedure needs to
- be examined. In this case, the PRT_EndDoc_Adb procedure is the caller of FS_FinalizeDoc.
- For this example, the problem is in code within the ABCSYS library.

Appendix A. Library Functions and Extensions

This chapter summarizes all the standard C library functions and the ILE C library extensions.

Standard C Library Functions Table, By Name

This table briefly describes the C library functions, listed in alphabetical order. This table provides the include file name and the function prototype for each function.

Table 36. Standard C Library Functions

Function	System Include File	Function Prototype	Description
abort	stdlib.h	void abort(void);	Stops a program abnormally.
abs	stdlib.h	int abs(int n);	Calculates the absolute value of an integer argument n .
acos	math.h	double acos(double <i>x</i>);	Calculates the arc cosine of x .
asctime	time.h	char *asctime(const struct tm *time);	Converts the <i>time</i> that is stored as a structure to a character string.
asctime_r	time.h	char *asctime_r (const struct tm *tm, char *buf);	Converts <i>tm</i> that is stored as a structure to a character string. (Restartable version of asctime.)
asin	math.h	double asin(double <i>x</i>);	Calculates the arc sine of <i>x</i> .
assert	assert.h	void assert(int expression);	Prints a diagnostic message and ends the program if the expression is false.
atan	math.h	double atan(double x);	Calculates the arc tangent of <i>x</i> .
atan2	math.h	double atan2(double <i>y</i> , double <i>x</i>);	Calculates the arc tangent of y/x .
atexit	stdlib.h	int atexit(void (*func)(void));	Registers a function to be called at normal termination.
atof	stdlib.h	double atof(const char *string);	Converts <i>string</i> to a double-precision floating-point value.
atoi	stdlib.h	int atoi(const char *string);	Converts string to an integer.
atol	stdlib.h	long int atol(const char *string);	Converts string to a long integer.
bsearch	stdlib.h	void *bsearch(const void *key, const void *base, size_t num, size_t size, int (*compare) (const void *element1, const void *element2));	Performs a binary search on an array of <i>num</i> elements, each of <i>size</i> bytes. The array must be sorted in ascending order by the function pointed to by <i>compare</i> .
btowc	stdio.h wchar.h	wint_t btowc(int c);	Determines whether <i>c</i> constitues a valid multibyte character in the initial shift state.
calloc	stdlib.h	void *calloc(size_t num, size_t size);	Reserves storage space for an array of <i>num</i> elements, each of size <i>size</i> , and initializes the values of all elements to 0.
catclose ⁶	nl_types.h	int catclose (nl_catd catd);	Closes a previously opened message catalog.

Table 36. Standard C Library Functions (continued)

Function	System Include File	Function Prototype	Description
catgets ⁶	nl_types.h	char *catgets(nl_catd catd, int set_id, int msg_id, const char *s);	Retrieves a message from an open message catalog.
catopen ⁶	nl_types.h	nl_catd catopen (const char *name, int oflag);	Opens a message catalog, which must be done before a message can be retrieved.
ceil	math.h	double ceil(double <i>x</i>);	Calculates the double value representing the smallest integer that is greater than or equal to <i>x</i> .
clearerr	stdio.h	void clearerr(FILE *stream);	Resets the error indicators and the end-of-file indicator for <i>stream</i> .
clock	time.h	clock_t clock(void);	Returns the processor time that has elapsed since the job was started.
cos	math.h	double cos(double <i>x</i>);	Calculates the cosine of <i>x</i> .
cosh	math.h	double cosh(double <i>x</i>);	Calculates the hyperbolic cosine of <i>x</i> .
ctime	time.h	char *ctime(const time_t *time);	Converts time to a character string.
ctime64	time.h	char *ctime64(const time64_t *time);	Converts time to a character string.
ctime_r	time.h	char *ctime_r(const time_t *time, char *buf);	Converts <i>time</i> to a character string. (Restartable version of ctime.)
ctime64_r	time.h	char *ctime64_r(const time64_t *time, char *buf);	Converts <i>time</i> to a character string. (Restartable version of ctime64.)
difftime	time.h	double difftime(time_t time2, time_t time1);	Computes the difference between <i>time2</i> and <i>time1</i> .
difftime64	time.h	double difftime64(time64_t time2, time64_t time1);	Computes the difference between <i>time2</i> and <i>time1</i> .
div	stdlib.h	div_t div(int numerator, int denominator);	Calculates the quotient and remainder of the division of <i>numerator</i> by <i>denominator</i> .
erf	math.h	double erf(double <i>x</i>);	Calculates the error function of <i>x</i> .
erfc	math.h	double erfc(double <i>x</i>);	Calculates the error function for large values of <i>x</i> .
exit	stdlib.h	void exit(int status);	Ends a program normally.
exp	math.h	double exp(double <i>x</i>);	Calculates the exponential function of a floating-point argument <i>x</i> .
fabs	math.h	double fabs(double <i>x</i>);	Calculates the absolute value of a floating-point argument <i>x</i> .
fclose	stdio.h	int fclose(FILE *stream);	Closes the specified stream.
fdopen ⁵	stdio.h	FILE *fdopen(int <i>handle</i> , const char * <i>type</i>);	Associates an input or output stream with the file identified by handle.
feof	stdio.h	int feof(FILE *stream);	Tests whether the end-of-file flag is set for a given <i>stream</i> .
ferror	stdio.h	int ferror(FILE *stream);	Tests for an error indicator in reading from or writing to <i>stream</i> .
fflush ¹	stdio.h	int fflush(FILE *stream);	Writes the contents of the buffer associated with the output <i>stream</i> .

Table 36. Standard C Library Functions (continued)

Function	System Include File	Function Prototype	Description
fgetc ¹	stdio.h	int fgetc(FILE *stream);	Reads a single unsigned character from the input <i>stream</i> .
fgetpos ¹	stdio.h	<pre>int fgetpos(FILE *stream, fpos_t *pos);</pre>	Stores the current position of the file pointer associated with <i>stream</i> into the object pointed to by <i>pos</i> .
fgets ¹	stdio.h	char *fgets(char *string, int n, FILE *stream);	Reads a string from the input stream.
fgetwc ⁶	stdio.h wchar.h	wint_t fgetwc(FILE *stream);	Reads the next multibyte character from the input stream pointed to by <i>stream</i> .
fgetws ⁶	stdio.h wchar.h	wchar_t *fgetws(wchar_t *wcs, int n, FILE *stream);	Reads wide characters from the stream into the array pointed to by <i>wcs</i> .
fileno ⁵	stdio.h	int fileno(FILE *stream);	Determines the file handle currently associated with <i>stream</i> .
floor	math.h	double floor(double <i>x</i>);	Calculates the floating-point value representing the largest integer less than or equal to <i>x</i> .
fmod	math.h	double fmod(double <i>x</i> , double <i>y</i>);	Calculates the floating-point remainder of x/y .
fopen	stdio.h	FILE *fopen(const char *filename, const char *mode);	Opens the specified file.
fprintf	stdio.h	int fprintf(FILE *stream, const char *format-string, arg-list);	Formats and prints characters and values to the output <i>stream</i> .
fputc ¹	stdio.h	int fputc(int c, FILE *stream);	Prints a character to the output stream.
fputs ¹	stdio.h	int fputs(const char *string, FILE *stream);	Copies a string to the output stream.
fputwc ⁶	stdio.h wchar.h	wint_t fputwc(wchar_t wc, FILE *stream);	Converts the wide character <i>wc</i> to a multibyte character and writes it to the output stream pointed to by <i>stream</i> at the current position.
fputws ⁶	stdio.h wchar.h	<pre>int fputws(const wchar_t *wcs, FILE *stream);</pre>	Converts the wide-character string <i>wcs</i> to a multibyte-character string and writes it to <i>stream</i> as a multibyte character string.
fread	stdio.h	<pre>size_t fread(void *buffer, size_t size, size_t count, FILE *stream);</pre>	Reads up to <i>count</i> items of <i>size</i> length from the input <i>stream</i> , and stores them in <i>buffer</i> .
free	stdlib.h	void free(void *ptr);	Frees a block of storage.
freopen	stdio.h	FILE *freopen(const char *filename, const char *mode, FILE *stream);	Closes <i>stream</i> , and reassigns it to the file specified.
frexp	math.h	double frexp(double <i>x</i> , int * <i>expptr</i>);	Separates a floating-point number into its mantissa and exponent.
fscanf	stdio.h	int fscanf(FILE *stream, const char *format-string, arg-list);	Reads data from <i>stream</i> into locations given by <i>arg-list</i> .
fseek ¹	stdio.h	<pre>int fseek(FILE *stream, long int offset, int origin);</pre>	Changes the current file position associated with <i>stream</i> to a new location.

Table 36. Standard C Library Functions (continued)

Function	System Include File	Function Prototype	Description
fsetpos ¹	stdio.h	<pre>int fsetpos(FILE *stream, const fpos_t *pos);</pre>	Moves the current file position to a new location determined by <i>pos</i> .
ftell ¹	stdio.h	long int ftell(FILE *stream);	Gets the current position of the file pointer.
fwide ⁶	stdio.h wchar.h	int fwide(FILE *stream, int mode);	Determines the orientation of the stream pointed to by <i>stream</i> .
fwprintf ⁶	stdio.h wchar.h	<pre>int fwprintf(FILE *stream, const wchar_t *format, arg-list);</pre>	Writes output to the stream pointed to by <i>stream</i> .
fwrite	stdio.h	size_t fwrite(const void *buffer, size_t size,size_t count, FILE *stream);	Writes up to <i>count</i> items of <i>size</i> length from <i>buffer</i> to <i>stream</i> .
fwscanf ⁶	stdio.h wchar.h	int fwscanf(FILE *stream, const wchar_t *format, arg-list)	Reads input from the stream pointed to by <i>stream</i> .
gamma	math.h	double gamma(double x);	Computes the Gamma Function
getc ¹	stdio.h	int getc(FILE *stream);	Reads a single character from the input <i>stream</i> .
getchar ¹	stdio.h	int getchar(void);	Reads a single character from stdin.
getenv	stdlib.h	char *getenv(const char *varname);	Searches environment variables for varname.
gets	stdio.h	char *gets(char *buffer);	Reads a string from <i>stdin</i> , and stores it in <i>buffer</i> .
getwc ⁶	stdio.h wchar.h	wint_t getwc(FILE *stream);	Reads the next multibyte character from <i>stream</i> , converts it to a wide character and advances the associated file position indicator for <i>stream</i> .
getwchar ⁶	wchar.h	wint_t getwchar(void);	Reads the next multibyte character from stdin, converts it to a wide character, and advances the associated file position indicator for stdin.
gmtime	time.h	struct tm *gmtime(const time_t *time);	Converts a <i>time</i> value to a structure of type tm.
gmtime64	time.h	struct tm *gmtime64(const time64_t *time);	Converts a <i>time</i> value to a structure of type tm.
gmtime_r	time.h	struct tm *gmtime_r (const time_t *time, struct tm *result);	Converts a <i>time</i> value to a structure of type tm. (Restartable version of gmtime.)
gmtime64_r	time.h	struct tm *gmtime64_r (const time64_t *time, struct tm *result);	Converts a <i>time</i> value to a structure of type tm. (Restartable version of gmtime64.)
hypot	math.h	double hypot(double side1, double side2);	Calculates the hypotenuse of a right-angled triangle with sides of length <i>side1</i> and <i>side2</i> .
isalnum	ctype.h	int isalnum(int c);	Tests if c is alphanumeric.
isalpha	ctype.h	int isalpha(int c);	Tests if c is alphabetic.
isascii	ctype.h	int isascii(int c);	Tests if <i>c</i> is within the 7-bit US-ASCII range.
iscntrl	ctype.h	int iscntrl(int c);	Tests if c is a control character.

Table 36. Standard C Library Functions (continued)

Function	System Include File	Function Prototype	Description
isdigit	ctype.h	int isdigit(int c);	Tests if c is a decimal digit.
isgraph	ctype.h	int isgraph(int c);	Tests if <i>c</i> is a printable character excluding the space.
islower	ctype.h	int islower(int <i>c</i>);	Tests if <i>c</i> is a lowercase letter.
isprint	ctype.h	int isprint(int c);	Tests if <i>c</i> is a printable character including the space.
ispunct	ctype.h	int ispunct(int <i>c</i>);	Tests if <i>c</i> is a punctuation character.
isspace	ctype.h	int isspace(int c);	Tests if <i>c</i> is a whitespace character.
isupper	ctype.h	int isupper(int c);	Tests if c is an uppercase letter.
iswalnum ⁴	wctype.h	int iswalnum (wint_t wc);	Checks for any alphanumeric wide character.
iswalpha ⁴	wctype.h	int iswalpha (wint_t wc);	Checks for any alphabetic wide character.
iswcntrl ⁴	wctype.h	int iswcntrl (wint_t wc);	Tests for any control wide character.
iswctype ⁴	wctype.h	int iswctype(wint_t wc, wctype_t wc_prop);	Determines whether or not the wide character wc has the property wc_prop.
iswdigit ⁴	wctype.h	int iswdigit (wint_t wc);	Checks for any decimal-digit wide character.
iswgraph ⁴	wctype.h	int iswgraph (wint_t wc);	Checks for any printing wide character except for the wide-character space.
iswlower ⁴	wctype.h	int iswlower (wint_t wc);	Checks for any lowercase wide character.
iswprint ⁴	wctype.h	int iswprint (wint_t wc);	Checks for any printing wide character.
iswpunct ⁴	wctype.h	int iswpunct (wint_t wc);	Test for a wide non-alphanumeric, non-space character.
iswspace ⁴	wctype.h	int iswspace (wint_t wc);	Checks for any wide character that corresponds to an implementation-defined set of wide characters for which iswalnum is false.
iswupper ⁴	wctype.h	int iswupper (wint_t wc);	Checks for any uppercase wide character.
iswxdigit ⁴	wctype.h	int iswxdigit (wint_t wc);	Checks for any hexadecimal digit character.
isxdigit ⁴	wctype.h	int isxdigit(int c);	Tests if <i>c</i> is a hexadecimal digit.
j0	math.h	double j0(double <i>x</i>);	Calculates the Bessel function value of the first kind of order 0.
j1	math.h	double j1(double <i>x</i>);	Calculates the Bessel function value of the first kind of order 1.
jn	math.h	double jn(int <i>n</i> , double <i>x</i>);	Calculates the Bessel function value of the first kind of order <i>n</i> .
labs	stdlib.h	long int labs(long int n);	Calculates the absolute value of n .
ldexp	math.h	double ldexp(double <i>x</i> , int <i>exp</i>);	Returns the value of x multiplied by (2 to the power of exp).

Table 36. Standard C Library Functions (continued)

Function	System Include File	Function Prototype	Description
ldiv	stdlib.h	ldiv_t ldiv(long int numerator, long int denominator);	Calculates the quotient and remainder of <i>numerator/denominator</i> .
localeconv	locale.h	struct lconv *localeconv(void);	Formats numeric quantities in struct lconv according to the current locale.
localtime	time.h	struct tm *localtime(const time_t *timeval);	Converts <i>timeval</i> to a structure of type tm.
localtime64	time.h	struct tm *localtime64(const time64_t *timeval);	Converts <i>timeval</i> to a structure of type tm.
localtime_r	time.h	struct tm *localtime_r (const time_t *timeval, struct tm *result);	Converts a <i>time</i> value to a structure of type <i>tm</i> . (Restartable version of localtime.)
localtime64_r	time.h	struct tm *localtime64_r (const time64_t *timeval, struct tm *result);	Converts a <i>time</i> value to a structure of type <i>tm</i> . (Restartable version of localtime64.)
log	math.h	double log(double x);	Calculates the natural logarithm of <i>x</i> .
log10	math.h	double log10(double <i>x</i>);	Calculates the base 10 logarithm of <i>x</i> .
longjmp	setjmp.h	void longjmp(jmp_buf env, int value);	Restores a stack environment previously set in <i>env</i> by the setjmp function.
malloc	stdlib.h	void *malloc(size_t size);	Reserves a block of storage.
mblen	stdlib.h	<pre>int mblen(const char *string, size_t n);</pre>	Determines the length of a multibyte character <i>string</i> .
mbrlen ⁴	wchar.h	int mbrlen (const char *s, size_t n, mbstate_t *ps);	Determines the length of a multibyte character. (Restartable version of mblen.)
mbrtowc ⁴	wchar.h	int mbrtowc (wchar_t *pwc, const char *s, size_t n, mbstate_t *ps);	Convert a multibyte character to a wide character (Restartable version of mbtowc.)
mbsinit ⁴	wchar.h	int mbsinit (const mbstate_t *ps);	Test state object *ps for initial state.
mbsrtowcs ⁴	wchar.h	size_t mbsrtowc (wchar_t *dst, const char **src, size_t len, mbstate_t *ps);	Convert multibyte string to a wide character string. (Restartable version of mbstowcs.)
mbstowcs	stdlib.h	size_t mbstowcs(wchar_t *pwc, const char *string, size_t n);	Converts the multibyte characters in <i>string</i> to their corresponding wchar_t codes, and stores not more than <i>n</i> codes in <i>pwc</i> .
mbtowc	stdlib.h	<pre>int mbtowc(wchar_t *pwc, const char *string, size_t n);</pre>	Stores the wchar_t code corresponding to the first <i>n</i> bytes of multibyte character <i>string</i> into the wchar_t character <i>pwc</i> .
memchr	string.h	<pre>void *memchr(const void *buf, int c, size_t count);</pre>	Searches the first <i>count</i> bytes of <i>buf</i> for the first occurrence of <i>c</i> converted to an unsigned character.
memcmp	string.h	<pre>int memcmp(const void *buf1, const void *buf2, size_t count);</pre>	Compares up to <i>count</i> bytes of <i>buf1</i> and <i>buf2</i> .
memcpy	string.h	<pre>void *memcpy(void *dest, const void *src, size_t count);</pre>	Copies count bytes of src to dest.

Table 36. Standard C Library Functions (continued)

Function	System Include File	Function Prototype	Description
memmove	string.h	<pre>void *memmove(void *dest, const void *src, size_t count);</pre>	Copies <i>count</i> bytes of <i>src</i> to <i>dest</i> . Allows copying between objects that overlap.
memset	string.h	<pre>void *memset(void *dest, int c, size_t count);</pre>	Sets <i>count</i> bytes of <i>dest</i> to a value <i>c</i> .
mktime	time.h	time_t mktime(struct tm *time);	Converts local <i>time</i> into calendar time.
mktime64	time.h	time64_t mktime64(struct tm *time);	Converts local <i>time</i> into calendar time.
modf	math.h	double modf(double <i>x</i> , double *intptr);	Breaks down the floating-point value <i>x</i> into fractional and integral parts.
nextafter	math.h	double nextafter(double <i>x</i> , double <i>y</i>);	Calculates the next representable value after <i>x</i> in the direction of <i>y</i> .
nextafterl	math.h	long double nextafterl(long double <i>x</i> , long double <i>y</i>);	Calculates the next representable value after <i>x</i> in the direction of <i>y</i> .
nexttoward	math.h	double nexttoward(double <i>x</i> , long double <i>y</i>);	Calculates the next representable value after <i>x</i> in the direction of <i>y</i> .
nexttowardl	math.h	long double nexttowardl(long double <i>x</i> , long double <i>y</i>);	Calculates the next representable value after <i>x</i> in the direction of <i>y</i> .
nl_langinfo ⁴	langinfo.h	char *nl_langinfo(nl_item item);	Retrieve from the current locale the string that describes the requested information specified by <i>item</i> .
perror	stdio.h	void perror(const char *string);	Prints an error message to stderr.
pow	math.h	double pow(double <i>x</i> , double <i>y</i>);	Calculates the value <i>x</i> to the power <i>y</i> .
printf	stdio.h	<pre>int printf(const char *format-string, arg-list);</pre>	Formats and prints characters and values to stdout.
putc ¹	stdio.h	int putc(int c, FILE *stream);	Prints <i>c</i> to the output <i>stream</i> .
putchar ¹	stdio.h	int putchar(int c);	Prints <i>c</i> to stdout.
putenv	stdlib.h	int *putenv(const char *varname);	Sets the value of an environment variable by altering an existing variable or creating a new one.
puts	stdio.h	int puts(const char *string);	Prints a string to stdout.
putwc ⁶	stdio.h wchar.h	wint_t putwchar(wchar_t wc, FILE *stream);	Converts the wide character <i>wc</i> to a multibyte character, and writes it to the stream at the current position.
putwchar ⁶	wchar.h	wint_t putwchar(wchar_t wc);	Converts the wide character <i>wc</i> to a multibyte character and writes it to stdout.
qsort	stdlib.h	<pre>void qsort(void *base, size_t num, size_t width, int(*compare)(const void *element1, const void *element2));</pre>	Performs a quick sort of an array of <i>num</i> elements, each of <i>width</i> bytes in size.
raise	signal.h	int raise(int sig);	Sends the signal <i>sig</i> to the running program.
rand	stdlib.h	int rand(void);	Returns a pseudo-random integer.

Table 36. Standard C Library Functions (continued)

Function	System Include File	Function Prototype	Description
rand_r	stdlib.h	int rand_r(void);	Returns a pseudo-random integer. (Restartable version)
realloc	stdlib.h	<pre>void *realloc(void *ptr, size_t size);</pre>	Changes the <i>size</i> of a previously reserved storage block.
regcomp	regex.h	int regcomp(regex_t *preg, const char *pattern, int cflags);	Compiles the source regular expression pointed to by <i>pattern</i> into an executable version and stores it in the location pointed to by <i>preg</i> .
regerror	regex.h	size_t regerror(int errcode, const regex_t *preg, char *errbuf, size_t errbuf_size);	Finds the description for the error code <i>errcode</i> for the regular expression <i>preg</i> .
regexec	regex.h	int regexec(const regex_t *preg, const char *string, size_t nmatch, regmatch_t *pmatch, int eflags);	Compares the null-ended string string against the compiled regular expression <i>preg</i> to find a match between the two.
regfree	regex.h	void regfree(regex_t *preg);	Frees any memory that was allocated by regcomp to implement the regular expression <i>preg</i> .
remove	stdio.h	<pre>int remove(const char *filename);</pre>	Deletes the file specified by <i>filename</i> .
rename	stdio.h	int rename(const char *oldname, const char *newname);	Renames the specified file.
rewind ¹	stdio.h	void rewind(FILE *stream);	Repositions the file pointer associated with <i>stream</i> to the beginning of the file.
scanf	stdio.h	<pre>int scanf(const char *format-string, arg-list);</pre>	Reads data from stdin into locations given by <i>arg-list</i> .
setbuf	stdio.h	<pre>void setbuf(FILE *stream, char *buffer);</pre>	Controls buffering for stream.
setjmp	setjmp.h	int setjmp(jmp_buf env);	Saves a stack environment that can be subsequently restored by longjmp.
setlocale	locale.h	char *setlocale(int category, const char *locale);	Changes or queries variables defined in the <i>locale</i> .
setvbuf	stdio.h	int setvbuf(FILE *stream, char *buf, int type, size_t size);	Controls buffering and buffer size for stream.
signal	signal.h	void(*signal (int sig, void(*func)(int))) (int);	Registers func as a signal handler for the signal sig.
sin	math.h	double sin(double <i>x</i>);	Calculates the sine of <i>x</i> .
sinh	math.h	double sinh(double <i>x</i>);	Calculates the hyperbolic sine of x .
snprintf	stdio.h	int snprintf(char *outbuf, size_t n, const char*,)	Same as sprintf except that the function will stop after n characters have been written to outbuf.
sprintf	stdio.h	int sprintf(char *buffer, const char *format-string, arg-list);	Formats and stores characters and values in <i>buffer</i> .
sqrt	math.h	double sqrt(double x);	Calculates the square root of <i>x</i> .
srand	stdlib.h	void srand(unsigned int seed);	Sets the <i>seed</i> for the pseudo-random number generator.

Table 36. Standard C Library Functions (continued)

Function	System Include File	Function Prototype	Description
sscanf	stdio.h	int sscanf(const char *buffer, const char *format, arg-list);	Reads data from <i>buffer</i> into the locations given by <i>arg-list</i> .
strcasecmp	strings.h	<pre>int srtcasecmp(const char *string1, const char *string2);</pre>	Compares strings without case sensitivity.
strcat	string.h	<pre>char *strcat(char *string1, const char *string2);</pre>	Concatenates string2 to string1.
strchr	string.h	<pre>char *strchr(const char *string, int c);</pre>	Locates the first occurrence of <i>c</i> in <i>string</i> .
strcmp	string.h	int strcmp(const char *string1, const char *string2);	Compares the value of <i>string1</i> to <i>string2</i> .
strcoll	string.h	int strcoll(const char *string1, const char *string2);	Compares two strings using the collating sequence in the current locale.
strcpy	string.h	char *strcpy(char *string1, const char *string2);	Copies string2 into string1.
strcspn	string.h	size_t strcspn(const char *string1, const char *string2);	Returns the length of the initial substring of <i>string1</i> consisting of characters not contained in <i>string2</i> .
strerror	string.h	char *strerror(int errnum);	Maps the error number in <i>errnum</i> to an error message string.
strfmon ⁴	wchar.h	int strfmon (char *s, size_t maxsize, const char *format,);	Converts monetary value to string.
strftime	time.h	size_t strftime (char *dest, size_t maxsize, const char *format, const struct tm *timeptr);	Stores characters in an array pointed to by <i>dest</i> , according to the string determined by <i>format</i> .
strlen	string.h	size_t strlen(const char *string);	Calculates the length of string.
strncasecmp	strings.h	int strncasecmp(const char *string1, const char *string2, size_t count);	Compares strings without case sensitivity.
strncat	string.h	<pre>char *strncat(char *string1, const char *string2, size_t count);</pre>	Concatenates up to <i>count</i> characters of <i>string</i> 2 to <i>string</i> 1.
strncmp	string.h	<pre>int strncmp(const char *string1, const char *string2, size_t count);</pre>	Compares up to <i>count</i> characters of <i>string1</i> and <i>string2</i> .
strncpy	string.h	char *strncpy(char *string1, const char *string2, size_t count);	Copies up to <i>count</i> characters of <i>string2</i> to <i>string1</i> .
strpbrk	string.h	char *strpbrk(const char *string1, const char *string2);	Locates the first occurrence in <i>string1</i> of any character in <i>string2</i> .
strptime ⁴	time.h	char *strptime (const char *buf, const char *format, struct tm *tm);	Date and time conversion
strrchr	string.h	<pre>char *strrchr(const char *string, int c);</pre>	Locates the last occurrence of <i>c</i> in <i>string</i> .
strspn	string.h	size_t strspn(const char *string1, const char *string2);	Returns the length of the initial substring of <i>string1</i> consisting of characters contained in <i>string2</i> .

Table 36. Standard C Library Functions (continued)

Function	System Include File	Function Prototype	Description
strstr	string.h	char *strstr(const char *string1, const char *string2);	Returns a pointer to the first occurrence of <i>string2</i> in <i>string1</i> .
strtod	stdlib.h	double strtod(const char *nptr, char **endptr);	Converts <i>nptr</i> to a double precision value.
strtod32	stdlib.h	_Decimal32 strtod32(const char *nptr, char **endptr);	Converts <i>nptr</i> to a single-precision decimal floating-point value.
strtod64	stdlib.h	_Decimal64 strtod64(const char *nptr, char **endptr);	Converts <i>nptr</i> to a double-precision decimal floating-point value.
strtod128	stdlib.h	_Decimal128 strtod128(const char *nptr, char **endptr);	Converts <i>nptr</i> to a quad-precision decimal floating-point value.
strtof	stdlib.h	float strtof(const char *nptr, char **endptr);	Converts <i>nptr</i> to a float value.
strtok	string.h	char *strtok(char *string1, const char *string2);	Locates the next token in <i>string1</i> delimited by the next character in <i>string2</i> .
strtok_r	string.h	char *strtok_r(char *string, const char *seps, char **lasts);	Locates the next token in <i>string</i> delimited by the next character in <i>seps</i> . (Restartable version of strtok.)
strtol	stdlib.h	long int strtol(const char *nptr, char **endptr, int base);	Converts <i>nptr</i> to a signed long integer.
strtold	stdlib.h	long double strtold(const char *nptr, char **endptr);	Converts <i>nptr</i> to a long double value.
strtoul	stdlib.h	unsigned long int strtoul(const char *string1, char **string2, int base);	Converts <i>string1</i> to an unsigned long integer.
strxfrm	string.h	size_t strxfrm(char *string1, const char *string2, size_t count);	Converts <i>string2</i> and places the result in <i>string1</i> . The conversion is determined by the program's current locale.
swprintf	wchar.h	<pre>int swprintf(wchar_t *wcsbuffer, size_t n, const wchar_t *format, arg-list);</pre>	Formats and stores a series of wide characters and values into the wide-character buffer wcsbuffer.
swscanf	wchar.h	int swscanf (const wchar_t *buffer, const wchar_t *format, arg-list)	Reads data from <i>buffer</i> into the locations given by <i>arg-list</i> .
system	stdlib.h	int system(const char *string);	Passes <i>string</i> to the system command analyzer.
tan	math.h	double tan(double <i>x</i>);	Calculates the tangent of <i>x</i> .
tanh	math.h	double tanh(double x);	Calculates the hyperbolic tangent of <i>x</i> .
time	time.h	time_t time(time_t *timeptr);	Returns the current calendar time.
time64	time.h	time64_t time64(time64_t *timeptr);	Returns the current calendar time.
tmpfile	stdio.h	FILE *tmpfile(void);	Creates a temporary binary file and opens it.
tmpnam	stdio.h	char *tmpnam(char *string);	Generates a temporary file name.
toascii	ctype.h	int toascii(int c);	Converts <i>c</i> to a character in the 7-bit US-ASCII character set.

Table 36. Standard C Library Functions (continued)

Function	System Include File	Function Prototype	Description
tolower	ctype.h	int tolower(int c);	Converts c to lowercase.
toupper	ctype.h	int toupper(int c);	Converts <i>c</i> to uppercase.
towctrans	wctype.h	wint_t towctrans(wint_t wc, wctrans_t desc);	Translates the wide character <i>wc</i> based on the mapping described by <i>desc</i> .
towlower ⁴	wctype.h	wint_t towlower (wint_t wc);	Converts uppercase letter to lowercase letter.
towupper ⁴	wctype.h	wint_t towupper (wint_t wc);	Converts lowercase letter to uppercase letter.
ungetc ¹	stdio.h	int ungetc(int c, FILE *stream);	Pushes <i>c</i> back onto the input <i>stream</i> .
ungetwc ⁶	stdio.h wchar.h	wint_t ungetwc(wint_t wc, FILE *stream);	Pushes the wide character <i>wc</i> back onto the input stream.
va_arg	stdarg.h	<pre>var_type va_arg(va_list arg_ptr, var_type);</pre>	Returns the value of one argument and modifies <i>arg_ptr</i> to point to the next argument.
va_end	stdarg.h	void va_end(va_list arg_ptr);	Facilitates normal return from variable argument list processing.
va_start	stdarg.h	void va_start(va_list arg_ptr, variable_name);	Initializes arg_ptr for subsequent use by va_arg and va_end.
vfprintf	stdio.h stdarg.h	<pre>int vfprintf(FILE *stream, const char *format, va_list arg_ptr);</pre>	Formats and prints characters to the output <i>stream</i> using a variable number of arguments.
vfscanf	stdio.h stdarg.h	<pre>int vfscanf(FILE *stream, const char *format, va_list arg_ptr);</pre>	Reads data from a specified stream into locations given by a variable number of arguments.
vfwprintf ⁶	stdarg.h stdio.h wchar.h	<pre>int vfwprintf(FILE *stream, const wchar_t *format, va_list arg);</pre>	Equivalent to fwprintf, except that the variable argument list is replaced by <i>arg</i> .
vfwscanf	stdio.h stdarg.h	<pre>int vfwscanf(FILE *stream, const wchar_t *format, va_list arg_ptr);</pre>	Reads wide data from a specified stream into locations given by a variable number of arguments.
vprintf	stdio.h stdarg.h	<pre>int vprintf(const char *format, va_list arg_ptr);</pre>	Formats and prints characters to stdout using a variable number of arguments.
vscanf	stdio.h stdarg.h	<pre>int vscanf(const char *format, va_list arg_ptr);</pre>	Reads data from stdin into locations given by a variable number of arguments.
vsprintf	stdio.h stdarg.h	<pre>int vsprintf(char *target-string, const char *format, va_list arg_ptr);</pre>	Formats and stores characters in a buffer using a variable number of arguments.
vsnprintf	stdio.h	<pre>int vsnprintf(char *outbuf, size_t n, const char*, va_list);</pre>	Same as vsprintf except that the function will stop after n characters have been written to outbuf.
vsscanf	stdio.h stdarg.h	<pre>int vsscanf(const char*buffer, const char *format, va_list arg_ptr);</pre>	Reads data from a buffer into locations given by a variable number of arguments.
vswprintf	stdarg.h wchar.h	<pre>int vswprintf(wchar_t *wcsbuffer, size_t n, const wchar_t *format, va_list arg);</pre>	Formats and stores a series of wide characters and values in the buffer wcsbuffer.

Table 36. Standard C Library Functions (continued)

Function	System Include File	Function Prototype	Description
vswscanf	stdio.h wchar.h	<pre>int vswscanf(const wchar_t *buffer, const wchar_t *format, va_list arg_ptr);</pre>	Reads wide data from a buffer into locations given by a variable number of arguments.
vwprintf ⁶	stdarg.h wchar.h	<pre>int vwprintf(const wchar_t *format, va_list arg);</pre>	Equivalent to wprintf, except that the variable argument list is replaced by <i>arg</i> .
vwscanf	stdio.h wchar.h	int vwscanf(const wchar_t *format, va_list arg_ptr);	Reads wide data from stdin into locations given by a variable number of arguments.
wcrtomb ⁴	wchar.h	int wcrtomb (char *s, wchar_t wchar, mbstate_t *pss);	Converts a wide character to a multibyte character. (Restartable version of wctomb.)
wcscat	wchar.h	<pre>wchar_t *wcscat(wchar_t *string1, const wchar_t *string2);</pre>	Appends a copy of the string pointed to by <i>string2</i> to the end of the string pointed to by <i>string1</i> .
wcschr	wchar.h	wchar_t *wcschr(const wchar_t *string, wchar_t character);	Searches the wide-character string pointed to by <i>string</i> for the occurrence of <i>character</i> .
wcscmp	wchar.h	<pre>int wcscmp(const wchar_t *string1, const wchar_t *string2);</pre>	Compares two wide-character strings, *string1 and *string2.
wcscoll ⁴	wchar.h	int wcscoll (const wchar_t *wcs1, const wchar_t *wcs2);	Compares two wide-character strings using the collating sequence in the current locale.
wcscpy	wchar.h	<pre>wchar_t *wcscpy(wchar_t *string1, const wchar_t *string2);</pre>	Copies the contents of *string2 (including the ending wchar_t null character) into *string1.
wcscspn	wchar.h	<pre>size_t wcscspn(const wchar_t *string1, const wchar_t *string2);</pre>	Determines the number of wchar_t characters in the initial segment of the string pointed to by *string1 that do not appear in the string pointed to by *string2.
wcsftime	wchar.h	size_t wcsftime(wchar_t *wdest, size_t maxsize, const wchar_t *format, const struct tm *timeptr);	Converts the time and date specification in the <i>timeptr</i> structure into a wide-character string.
wcslen	wchar.h	<pre>size_t wcslen(const wchar_t *string);</pre>	Computes the number of wide-characters in the string pointed to by <i>string</i> .
wcslocaleconv	locale.h	struct wcslconv *wcslocaleconv(void);	Formats numeric quantities in struct wcslconv according to the current locale.
wcsncat	wchar.h	<pre>wchar_t *wcsncat(wchar_t *string1, const wchar_t *string2, size_t count);</pre>	Appends up to <i>count</i> wide characters from <i>string2</i> to the end of <i>string1</i> , and appends a wchar_t null character to the result.
wcsncmp	wchar.h	<pre>int wcsncmp(const wchar_t *string1, const wchar_t *string2, size_t count);</pre>	Compares up to <i>count</i> wide characters in <i>string1</i> to <i>string2</i> .

Table 36. Standard C Library Functions (continued)

Function	System Include File	Function Prototype	Description
wcsncpy	wchar.h	<pre>wchar_t *wcsncpy(wchar_t *string1, const wchar_t *string2, size_t count);</pre>	Copies up to <i>count</i> wide characters from <i>string2</i> to <i>string1</i> .
wcspbrk	wchar.h	<pre>wchar_t *wcspbrk(const wchar_t *string1, const wchar_t *string2);</pre>	Locates the first occurrence in the string pointed to by <i>string1</i> of any wide characters from the string pointed to by <i>string2</i> .
wcsptime	wchar.h	wchar_t *wcsptime (const wchar_t *buf, const wchar_t *format, struct tm *tm);	Date and time conversion. Equivalent to strptime(), except that it uses wide characters.
wcsrchr	wchar.h	wchar_t *wcsrchr(const wchar_t *string, wchar_t character);	Locates the last occurrence of <i>character</i> in the string pointed to by <i>string</i> .
wcsrtombs ⁴	wchar.h	size_t wcsrtombs (char *dst, const wchar_t **src, size_t len, mbstate_t *ps);	Converts wide character string to multibyte string. (Restartable version of wcstombs.)
wcsspn	wchar.h	<pre>size_t wcsspn(const wchar_t *string1, const wchar_t *string2);</pre>	Computes the number of wide characters in the initial segment of the string pointed to by <i>string1</i> , which consists entirely of wide characters from the string pointed to by <i>string2</i> .
wcsstr	wchar.h	wchar_t *wcsstr(const wchar_t *wcs1, const wchar_t *wcs2);	Locates the first occurrence of wcs2 in wcs1.
wcstod	wchar.h	double wcstod(const wchar_t *nptr, wchar_t **endptr);	Converts the initial portion of the wide-character string pointed to by <i>nptr</i> to a double value.
wcstod32	wchar.h	_Decimal32 wcstod32(const wchar_t *nptr, wchar_t **endptr);	Converts the initial portion of the wide-character string pointed to by <i>nptr</i> to a single-precision decimal floating-point value.
wcstod64	wchar.h	_Decimal64 wcstod64(const wchar_t *nptr, wchar_t **endptr);	Converts the initial portion of the wide-character string pointed to by <i>nptr</i> to a double-precision decimal floating-point value.
wcstod128	wchar.h	_Decimal128 wcstod128(const wchar_t *nptr, wchar_t **endptr);	Converts the initial portion of the wide-character string pointed to by <i>nptr</i> to a quad-precision decimal floating-point value.
wcstok	wchar.h	wchar_t *wcstok(wchar_t *wcs1, const wchar_t *wcs2, wchar_t **ptr)	Breaks <i>wcs1</i> into a sequence of tokens, each of which is delimited by a wide character from the wide string pointed to by <i>wcs2</i> .
wcstol	wchar.h	long int wcstol(const wchar_t *nptr, wchar_t *rendptr, int base);	Converts the initial portion of the wide-character string pointed to by <i>nptr</i> to a long integer value.
wcstombs	stdlib.h	size_t wcstombs(char *dest, const wchar_t *string, size_t count);	Converts the wchar_t <i>string</i> into a multibyte string <i>dest</i> .

Table 36. Standard C Library Functions (continued)

Function	System Include File	Function Prototype	Description
wcstoul	wchar.h	unsigned long int wcstoul(const wchar_t *nptr, wchar_t **endptr, int base);	Converts the initial portion of the wide-character string pointed to by <i>nptr</i> to an unsigned long integer value.
wcsxfrm ⁴	wchar.h	size_t wcsxfrm (wchar_t *wcs1, const wchar_t *wcs2, size_t n);	Transforms a wide-character string to values which represent character collating weights and places the resulting wide-character string into an array.
wctob	stdarg.h wchar.h	int wctob(wint_t wc);	Determines whether <i>wc</i> corresponds to a member of the extended character set whose multibyte character representation is a single byte when in the initial shift state.
wctomb	stdlib.h	<pre>int wctomb(char *string, wchar_t character);</pre>	Converts the wchar_t value of <i>character</i> into a multibyte <i>string</i> .
wctrans	wctype.h	<pre>wctrans_t wctrans(const char *property);</pre>	Constructs a value with type wctrans_t that describes a mapping between wide characters identified by the string argument property.
wctype ⁴	wchar.h	<pre>wctype_t wctype (const char *property);</pre>	Obtains handle for character property classification.
wcwidth	wchar.h	int wcswidth(const wchar_t *pwcs, size_t n);	Determine the display width of a wide character string.
wmemchr	wchar.h	wchar_t *wmemchr(const wchar_t *s, wchar_t c, size_t n);	Locates the first occurrence of c in the initial n wide characters of the object pointed to by s .
wmemcmp	wchar.h	<pre>int wmemcmp(const wchar_t *s1, const wchar_t *s2, size_t n);</pre>	Compares the first <i>n</i> wide characters of the object pointed to by <i>s</i> 1 to the first <i>n</i> characters of the object pointed to by <i>s</i> 2.
wmemcpy	wchar.h	<pre>wchar_t *wmemcpy(wchar_t *s1, const wchar_t *s2, size_t n);</pre>	Copies n wide characters from the object pointed to by $s2$ to the object pointed to by $s1$.
wmemmove	wchar.h	<pre>wchar_t *wmemmove(wchar_t *s1, const wchar_t *s2, size_t n);</pre>	Copies n wide characters from the object pointed to by $s2$ to the object pointed to by $s1$.
wmemset	wchar.h	wchar_t *wmemset(wchar_t *s, wchar_t c, size_t n);	Copies the value of c into each of the first n wide characters of the object pointed to by s .
wprintf ⁶	wchar.h	<pre>int wprintf(const wchar_t *format, arg-list);</pre>	Equivalent to fwprintf with the argument stdout interposed before the arguments to wprintf.
wscanf ⁶	wchar.h	<pre>int wscanf(const wchar_t *format, arg-list);</pre>	Equivalent to fwscanf with the argument stdin interposed before the arguments of wscanf.
y0	math.h	double y0(double x);	Calculates the Bessel function value of the second kind of order 0.
y1	math.h	double <i>y</i> 1(double <i>x</i>);	Calculates the Bessel function value of the second kind of order 1.

Table 36. Standard C Library Functions (continued)

Function	System Include File	Description
yn	math.h	Calculates the Bessel function value of the second kind of order <i>n</i> .

Note: ¹ This function is not supported for files opened with type=record.

Note: ² This function is not supported for files opened with type=record and mode=ab+, rb+, or wb+.

Note: ³ The ILE C compiler only supports fully buffered and line-buffered streams. Since a block and a line are equal to the record length of the opened file, fully buffered and line-buffered streams are supported in the same way. The setbuf() and setvbuf() functions have no effect.

Note: ⁴ This function is not available when LOCALETYPE(*CLD) is specified on the compilation command.

Note: ⁵ This function is available only when SYSIFCOPT(*IFSIO) is specified on the CRTCMOD or CRTBNDC command

Note: ⁶ This function is not available when either LOCALETYPE(*CLD) or SYSIFCOPT(*NOIFSIO) is specified on the compilation command.

ILE C Library Extensions to C Library Functions Table

This table briefly describes all the ILE C library extensions, listed in alphabetical order. This table provides the include file name, and the function prototype for each function.

Table 37. ILE C Library Extensions

Function	System Include file	Function prototype	Description
_C_Get _Ssn_Handle	stdio.h	_SSN_Handle_T _C_Get_Ssn_Handle (void);	Returns a handle to the C session for use with DSM APIs.
_C_Quickpool _Debug	stdio.h	_C_Quickpool_Debug_T _C_Quickpool_Debug(_C_Quickpool_Debug_T *newval);	Modifies Quick Pool memory characteristics.
_C_Quickpool _Init	stdio.h	int _C_Quickpool_Init(unsigned int numpools, unsigned int *cell_sizes, unsigned int *num_cells);	Initializes the use of the Quick Pool memory management algorithm.
_C_Quickpool _Report	stdio.h	void _C_Quickpool_Report(void);	Generates a spooled file that contains a snapshot of the memory used by the Quick Pool memory management algorithm in the current activation group.
_C_TS _malloc64	stdlib.h	void *_C_TS_malloc64(unsigned long long int);	Same as _C_TS_malloc, but takes an unsigned long long int so the user can ask for more than 2 GB of storage on a single request.
_C_TS _malloc_info	mallocinfo.h	<pre>int _C_TS_malloc_info(struct _C_mallinfo_t *output_record, size_t sizeofoutput);</pre>	Returns current memory usage information.
_C_TS _malloc_debug	mallocinfo.h	<pre>int _C_TS_malloc_debug(unsigned int dump_level, unsigned int verify_level, struct _C_mallinfo_t *output_record, size_t sizeofoutput);</pre>	Returns the same information as _C_TS_malloc_info, plus produces a spool file of detailed information about the memory structure used by C_TS_malloc functions.
_GetExcData	signal.h	void _GetExcData (_INTRPT_Hndlr_Parms_T *parms);	Retrieves information about an exception from within a signal handler.
QXXCHGDA	xxdtaa.h	void QXXCHGDA(_DTAA_NAME_T dtaname, short int offset, short int len, char *dtaptr);	Changes the i5/OS data area specified on <i>dtaname</i> using the data pointed to by <i>dtaptr</i> .
QXXDTOP	xxcvt.h	void QXXDTOP(unsigned char *pptr, int digits, int fraction, double value);	Converts a double value to a packed decimal value with <i>digits</i> total digits and <i>fraction</i> fractional digits.

Table 37. ILE C Library Extensions (continued)

Function	System Include file	Function prototype	Description
QXXDTOZ	xxcvt.h	void QXXDTOZ(unsigned char *zptr, int digits, int fraction, double value);	Converts a double value to a zoned decimal value with <i>digits</i> total digits and <i>fraction</i> fractional digits.
QXXITOP	xxcvt.h	void QXXITOP(unsigned char *pptr, int digits, int fraction, int value);	Converts an integer value to a packed decimal value.
QXXITOZ	xxcvt.h	void QXXITOZ(unsigned char *zptr, int digits, int fraction, int value);	Converts an integer value to a zoned decimal value.
QXXPTOD	xxcvt.h	double QXXPTOD(unsigned char *pptr, int digits, int fraction);	Converts a packed decimal number to a double value with <i>digits</i> total digits and <i>fraction</i> fractional digits.
QXXPTOI	xxcvt.h	int QXXPTOI(unsigned char *pptr, int digits, int fraction);	Converts a packed decimal number to an integer value with <i>digits</i> total digits and <i>fraction</i> fractional digits.
QXXRTVDA	xxdtaa.h	void QXXRTVDA(_DTAA_NAME_T dtaname, short int offset, short int len, char *dtaptr);	Retrieves a copy of the i5/OS data area specified on <i>dtaname</i> .
QXXZTOD	xxcvt.h	double QXXZTOD(unsigned char *zptr, int digits, int fraction);	Converts a zoned decimal number to a double value with <i>digits</i> total digits and <i>fraction</i> fractional digits.
QXXZTOI	xxcvt.h	int QXXZTOI(unsigned char *zptr, int digits, int fraction);	Converts a zoned decimal value to an integer value with <i>digits</i> total digits and <i>fraction</i> fractional digits.
_Racquire	recio.h	int _Racquire(_RFILE *fp, char *dev);	Prepares a device for record I/O operations.
_Rclose	recio.h	int _Rclose(_RFILE *fp);	Closes a file that is opened for record I/O operations.
_Rcommit	recio.h	int _Rcommit(char *cmtid);	Completes the current transaction, and establishes a new commitment boundary.
_Rdelete	recio.h	_RIOFB_T *_Rdelete(_RFILE *fp);	Deletes the currently locked record.
_Rdevatr	xxfdbk.h recio.h	_XXDEV_ATR_T *_Rdevatr(_RFILE *fp, char *pgmdev);	Returns a pointer to a copy of the device attributes feedback area for the file referenced by <i>fp</i> and the device <i>pgmdev</i> .
_Rfeod	recio.h	int _Rfeod(_RFILE *fp);	Forces an end-of-file condition for the file referenced by <i>fp</i> .
_Rfeov	recio.h	int _Rfeov(_RFILE *fp);	Forces an end-of-volume condition for the tape file referenced by <i>fp</i> .
_Rformat	recio.h	void Rformat(_RFILE *fp, char *fmt);	Sets the record format to <i>fmt</i> for the file referenced by <i>fp</i> .
_Rindara	recio.h	void _Rindara (_RFILE *fp, char *indic_buf);	Sets up the separate indicator area to be used for subsequent record I/O operations.
_Riofbk	recio.h xxfdbk.h	_XXIOFB_T *_Riofbk(_RFILE *fp);	Returns a pointer to a copy of the I/O feedback area for the file referenced by <i>fp</i> .
_Rlocate	recio.h	_RIOFB_T *_Rlocate(_RFILE *fp, void *key, int klen_rrn, int opts);	Positions to the record in the file associated with <i>fp</i> and specified by the <i>key</i> , <i>klen_rrn</i> and <i>opt parameters</i> .
_Ropen	recio.h	_RFILE *_Ropen(const char *filename, const char *mode);	Opens a file for record I/O operations.
_Ropnfbk	recio.h xxfdbk.h	_XXOPFB_T *_Ropnfbk(_RFILE *fp);	Returns a pointer to a copy of the open feedback area for the file referenced by <i>fp</i> .
_Rpgmdev	recio.h	int _Rpgmdev(_RFILE *fp, char *dev);	Sets the default program device.

Table 37. ILE C Library Extensions (continued)

Function	System Include file	Function prototype	Description
_Rreadd	recio.h	_RIOFB_T *_Rreadd(_RFILE *fp, void *buf, size_t size, int opts, long rrn);	Reads a record by relative record number.
_Rreadf	recio.h	_RIOFB_T *_Rreadf(_RFILE *fp, void *buf, size_t size, int opts);	Reads the first record.
_Rreadindv	recio.h	_RIOFB_T *_Rreadindv(_RFILE *fp, void *buf, size_t size, int opts);	Reads a record from an invited device
_Rreadk	recio.h	_RIOFB_T *_Rreadk(_RFILE *fp, void *buf, size_t size, int opts, void *key, int klen);	Reads a record by key.
_Rreadl	recio.h	_RIOFB_T *_Rreadl(_RFILE *fp, void *buf, size_t size, int opts);	Reads the last record.
_Rreadn	recio.h	_RIOFB_T *_Rreadn(_RFILE *fp, void *buf, size_t size, int opts);	Reads the next record.
_Rreadnc	recio.h	_RIOFB_T *_Rreadnc(_RFILE *fp, void *buf, size_t size);	Reads the next changed record in the subfile.
_Rreadp	recio.h	_RIOFB_T *_Rreadp(_RFILE *fp, void *buf, size_t size, int opts);	Reads the previous record.
_Rreads	recio.h	_RIOFB_T *_Rreads(_RFILE *fp, void *buf, size_t size, int opts);	Reads the same record.
_Rrelease	recio.h	int _Rrelease(_RFILE *fp, char *dev);	Makes the specified device ineligible for record I/O operations.
_Rrlslck	recio.h	int _Rrlslck(_RFILE *fp);	Releases the currently locked record.
_Rrollbck	recio.h	int _Rrollbck(void);	Reestablishes the last commitment boundary as the current commitment boundary.
_Rupdate	recio.h	_RIOFB_T *_Rupdate(_RFILE *fp, void *buf, size_t size);	Writes to the record that is currently locked for update.
_Rupfb	recio.h	_RIOFB_T *_Rupfb(_RFILE *fp);	Updates the feedback structure with information about the last record I/O operation.
_Rwrite	recio.h	_RIOFB_T *_Rwrite(_RFILE *fp, void *buf, size_t size);	Writes a record to the end of the file.
_Rwrited	recio.h	_RIOFB_T *_Rwrited(_RFILE *fp, void *buf, size_t size, unsigned long rrn);	Writes a record by relative record number. It only writes over deleted records.
_Rwriterd	recio.h	_RIOFB_T *_Rwriterd(_RFILE *fp, void *buf, size_t size);	Reads and writes a record.
_Rwrread	recio.h	_RIOFB_T *_Rwrread(_RFILE *fp, void *inbuf, size_t in_buf_size, void *out_buf, size_t out_buf_size);	Functions as _Rwriterd, except separate buffers may be specified for input and output data.
_wcsicmp	wchar.h	<pre>intwcsicmp(const wchar_t *string1, const wchar_t *string2);</pre>	Compares wide character strings without case sensitivity.
_wcsnicmp	wchar.h	<pre>intwcsnicmp(const wchar_t *string1, const wchar_t *string2, size_t count);</pre>	Compares wide character strings without case sensitivity.

Appendix B. Notices

This information was developed for products and services offered in the U.S.A.

IBM may not offer the products, services, or features discussed in this document in other countries. Consult your local IBM representative for information on the products and services currently available in your area. Any reference to an IBM product, program, or service is not intended to state or imply that only that IBM product, program, or service may be used. Any functionally equivalent product, program, or service that does not infringe any IBM intellectual property right may be used instead. However, it is the user's responsibility to evaluate and verify the operation of any non-IBM product, program, or service.

IBM may have patents or pending patent applications covering subject matter described in this document. The furnishing of this document does not give you any license to these patents. You can send license inquiries, in writing, to:

IBM Director of Licensing IBM Corporation North Castle Drive Armonk, NY 10504-1785 U.S.A.

For license inquiries regarding double-byte (DBCS) information, contact the IBM Intellectual Property Department in your country or send inquiries, in writing, to:

Intellectual Property Licensing Legal and Intellectual Property Law IBM Japan, Ltd. 3-2-12, Roppongi, Minato-ku, Tokyo 106-8711

The following paragraph does not apply to the United Kingdom or any other country where such provisions are inconsistent with local law: INTERNATIONAL BUSINESS MACHINES CORPORATION PROVIDES THIS PUBLICATION "AS IS" WITHOUT WARRANTY OF ANY KIND, EITHER EXPRESS OR IMPLIED, INCLUDING, BUT NOT LIMITED TO, THE IMPLIED WARRANTIES OF NON-INFRINGEMENT, MERCHANTABILITY OR FITNESS FOR A PARTICULAR PURPOSE. Some states do not allow disclaimer of express or implied warranties in certain transactions, therefore, this statement may not apply to you.

This information could include technical inaccuracies or typographical errors. Changes are periodically made to the information herein; these changes will be incorporated in new editions of the publication. IBM may make improvements and/or changes in the product(s) and/or the program(s) described in this publication at any time without notice.

Any references in this information to non-IBM Web sites are provided for convenience only and do not in any manner serve as an endorsement of those Web sites. The materials at those Web sites are not part of the materials for this IBM product and use of those Web sites is at your own risk.

IBM may use or distribute any of the information you supply in any way it believes appropriate without incurring any obligation to you.

Licensees of this program who wish to have information about it for the purpose of enabling: (i) the exchange of information between independently created programs and other programs (including this one) and (ii) the mutual use of the information which has been exchanged, should contact:

IBM Corporation

Software Interoperability Coordinator, Department YBWA 3605 Highway 52 N Rochester, MN 55901 U.S.A.

Such information may be available, subject to appropriate terms and conditions, including in some cases, payment of a fee.

The licensed program described in this document and all licensed material available for it are provided by IBM under terms of the IBM Customer Agreement, IBM International Program License Agreement, IBM License Agreement for Machine Code, or any equivalent agreement between us.

Any performance data contained herein was determined in a controlled environment. Therefore, the results obtained in other operating environments may vary significantly. Some measurements may have been made on development-level systems and there is no guarantee that these measurements will be the same on generally available systems. Furthermore, some measurements may have been estimated through extrapolation. Actual results may vary. Users of this document should verify the applicable data for their specific environment.

Information concerning non-IBM products was obtained from the suppliers of those products, their published announcements or other publicly available sources. IBM has not tested those products and cannot confirm the accuracy of performance, compatibility or any other claims related to non-IBM products. Questions on the capabilities of non-IBM products should be addressed to the suppliers of those products.

All statements regarding IBM's future direction or intent are subject to change or withdrawal without notice, and represent goals and objectives only.

This information contains examples of data and reports used in daily business operations. To illustrate them as completely as possible, the examples include the names of individuals, companies, brands, and products. All of these names are fictitious and any similarity to the names and addresses used by an actual business enterprise is entirely coincidental.

COPYRIGHT LICENSE:

This information contains sample application programs in source language, which illustrate programming techniques on various operating platforms. You may copy, modify, and distribute these sample programs in any form without payment to IBM, for the purposes of developing, using, marketing or distributing application programs conforming to the application programming interface for the operating platform for which the sample programs are written. These examples have not been thoroughly tested under all conditions. IBM, therefore, cannot guarantee or imply reliability, serviceability, or function of these programs. The sample programs are provided "AS IS", without warranty of any kind. IBM shall not be liable for any damages arising out of your use of the sample programs.

Each copy or any portion of these sample programs or any derivative work, must include a copyright notice as follows:

© (your company name) (year). Portions of this code are derived from IBM Corp. Sample Programs. © Copyright IBM Corp. _enter the year or years_. .

If you are viewing this information softcopy, the photographs and color illustrations may not appear.

Programming interface information

This ILE C/C++ Runtime Library Functions publication documents intended Programming Interfaces that allow the customer to write programs to obtain the services of IBM i.

Trademarks

IBM, the IBM logo, and ibm.com are trademarks or registered trademarks of International Business Machines Corp., registered in many jurisdictions worldwide. Other product and service names might be trademarks of IBM or other companies. A current list of IBM trademarks is available on the Web at Copyright and trademark information at www.ibm.com/legal/copytrade.shtml.

Linux is a registered trademark of Linus Torvalds in the United States, other countries, or both.

Java and all Java-based trademarks are trademarks of Sun Microsystems, Inc. in the United States, other countries, or both.

UNIX is a registered trademark of The Open Group in the United States and other countries.

Other company, product, or service names may be trademarks or service marks of others.

Bibliography

For additional information about topics related to ILE C/C++ programming on the IBM i platform, refer to the following IBM i publications and IBM i Information Center topics:

(http://www.ibm.com/systems/i/infocenter/)

- The Application programming interfaces topic in the Programming category of the IBM i Information Center provides information for experienced application and system programmers who want to use the application programming interfaces (APIs).
- Application Display Programming, SC41-5715-02
 provides information about using DDS to create
 and maintain displays, creating and working
 with display files, creating online help
 information, using UIM to define displays, and
 using panel groups, records, and documents.
- The Backup and recovery topic in the Systems management category of the IBM i Information Center includes information about how to plan a backup and recovery strategy, how to back up your system, how to manage tape libraries, and how to set up disk protection for your data. It also includes information about the Backup, Recovery and Media Services plug-in to IBM i Navigator, information about recovering your system, and answers to some frequently asked questions about backup and recovery.
- Recovering your system, SC41-5304-10 provides general information about recovery and availability options for the IBM i platform. It describes the options available on the system, compares and contrasts them, and tells where to find more information about them.
- Programming category of the IBM i Information Center provides a description of the control language commands. It also provides a wide-ranging discussion of programming topics including a general discussion on objects and libraries, CL programming, controlling flow and communicating between programs, working with objects in CL programs, and creating CL programs. Other topics include predefined and impromptu messages and message handling, defining and creating user-defined commands

- and menus, application testing, including debug mode, breakpoints, traces, and display functions.
- Communications Management, SC41-5406-02 provides information about work management in a communications environment, communications status, tracing and diagnosing communications problems, error handling and recovery, performance, and specific line speed and subsystem storage information.
- The Files and file systems category in the IBM i Information Center provides information about using files in application programs.
- The globalization topic in the Programming category of the IBM i Information Center provides information for planning, installing, configuring, and using globalization and multilingual support of the IBM i product. It also provides an explanation of the database management of multilingual data and application considerations for a multilingual system.
- The ICF Programming, SC41-5442-00 manual provides information needed to write application programs that use communications and the intersystem communications function (IBM i -ICF). It also contains information about data description specifications (DDS) keywords, system-supplied formats, return codes, file transfer support, and program examples.
- ILE Concepts, SC41-5606-09 explains concepts and terminology pertaining to the Integrated Language Environment architecture of the IBM i licensed program. Topics covered include creating modules, binding, running programs, debugging programs, and handling exceptions.
- The Printing category of information in the IBM i Information Center provides information about how to plan for and configure printing functions, as well as basic printing information.
- The Basic printing topic provides specific information about printing elements and concepts of the IBM i product, printer file and print spooling support, and printer connectivity.
- The Security category in the IBM i Information Center provides information about how to set up and plan for your system security, how to secure network and communications

- applications, and how to add highly secure cryptographic processing capability to your product. It also includes information about object signing and signature validation, identity mapping, and solutions to Internet security risks.
- Security reference, SC41-5302-11 tells how system security support can be used to protect the system and data from being used by people who do not have the proper authorization, protect data from intentional or unintentional damage or destruction, keep security information up-to-date, and set up security on the system.
- The Systems management category in the IBM i Information Center provides information about the system unit control panel, starting and stopping the system, using tapes and diskettes, working with program temporary fixes, as well as handling problems.
- ILE C/C++ Language Reference contains reference information for the C/C++ languages.
- ILE C/C++ Compiler Reference contains reference information about using preprocessor statements, macros defined by and pragmas recognized by the ILE C/C++ compiler, command line options for both IBM i and QShell working environments, and I/O considerations for the IBM i environment.
- IBM Rational Development Studio for i: ILE C/C++ Programmer's Guide, SC09-2712-07, provides information about how to develop applications using the ILE C language. It includes information about creating, running and debugging programs. It also includes programming considerations for interlanguage program and procedure calls, locales, handling exceptions, database, externally described and device files. Some performance tips are also described. An appendix includes information about migrating source code from EPM C or System C to ILE C.

For more information about programming utilities, see the following books at the IBM Publications Center:

- ADTS/400: Programming Development Manager, SC09-1771-00
- ADTS for AS/400: Screen Design Aid, SC09-2604-00
- ADTS for AS/400: Source Entry Utility, SC09-2605-00

Index

Special characters	_wcsnicmp() function 466	С
_EXBDY built-in 6		calculating
VBDY built-in 6	٨	absolute value 37
_C_Get_Ssn_Handle() function 55	A	absolute value of long integer 176
_C_Quickpool_Debug() function 66	abnormal program end 36	arccosine 38
Quick Pool Memory Manager	abort() function 36	arctangent 44
Debug 66	abs() function 37	base 10 logarithm 190
_C_Quickpool_Init() function 68	absolute value	calculate the next representable
Initialize Quick Pool Memory	abs() function 37	floating-point value 222
Manager 68	fabs 90	cosine 64
_C_Quickpool_Report() function 70	labs 176	error functions 87
Generate Quick Pool Memory	access mode 92, 109	exponential function 89
Manager Report 70	acos() function 38	floating-point absolute value 90
_C_TS_malloc 195, 567	acquire a program device 256	floating-point remainder 108
_C_TS_malloc_debug 567	adding data to streams 92	hyperbolic cosine 65
_C_TS_malloc_debug() function 77	append mode	hyperbolic sine 348
_C_TS_malloc_info 567	using fopen() function 109	hypotenuse 167
_C_TS_malloc_info() function 79	appending data to files 92	logarithm 190
_C_TS_malloc64 195, 567	arccosine 38	natural logarithm 190
_EXBDY macro 6	arcsine 42	quotient and remainder 86
_fputchar() function 120	arctangent 44	sine 347
_gcvt() function 150	argument list functions 30	time difference 82, 84
_GetExcData() function 153	asctime_r() function 41	calloc() function 55
_INTRPT_Hndlr_Parms_T 4	asctime() function 39	cancel handler reason codes 514
_itoa() function 175	asin() function 42	case mapping functions 34
_ltoa() function 191	assert.h include file 3	catclose() function 57
_Racquire() function 256	assert() function 43	catgets() function 58
_Rclose() function 257	atan() function 44	catopen() function 59
_Rcommit() function 258	atan2() function 44	ceil() function 61
_Rdelete() function 260	atexit() function 45	ceiling function 61
_Rdevatr() function 262	atof() function 46	changing
_Rfeod() function 277	atoi() function 48	data area 246
_Rfeov() function 278	atol() function 49	environment variables 239
_Rformat() function 279	atoll() function	file position 133
_Rindara() function 281	strings to long long values 49	reserved storage block size 263
_Riofbk() function 283		character
_Rlocate() function 285	_	converting
_Ropen() function 288	В	to floating-point 49
_Ropnfbk() function 292	bessel functions 23, 50	to integer 48
_Rpgmdev() function 293	binary files 111	to long integer 49
_Rreadd() function 294	binary search 51	reading 98, 151
_Rreadf() function 296	blksize 111	setting 217
_Rreadindv() function 298	block size 111	ungetting 419
_Rreadk() function 301	bsearch() function 51	writing 118, 238
_Rreadl() function 304	btowc() function 53	character case mapping
_Rreadn() function 305	buffers	tolower 415
_Rreadnc() function 307	assigning 335	toupper 415
_Rreadp() function 309	comparing 212	towlower 417
_Rreads() function 311	copying 213, 216	towupper 417
_Rrelease() function 313	flushing 96	character testing
_Rrlslck() function 315	searching 211	ASCII value 170
_Rrollbck() function 316	setting characters 217	character property 171, 174
_Rupdate() function 318	bufsiz constant 16	isalnum 168
_Rupfb() function 319	builtins	isalpha 168
_Rwrite() function 321	_EXBDY 6	iscntrl 168
_Rwrited() function 323	_VBDY 6	isdigit 168
_Rwriterd() function 326		isgraph 168
_Rwrread() function 327		islower 168
_ultoa() function 418		isprint 168
_VBDY macro 6		ispunct 168
_wcsicmp() function 459		isspace 168

character testing (continued)	converting (continued)	determining (continued)
isupper 168	string segment to unsigned	display width of a wide-character
isxdigit 168	integer 401	string 489
wide alphabetic character 172	string to formatted date and	length of a multibyte character 198
wide alphanumeric character 172	time 457	differential equations 23
		-
wide control character 172	strings to floating-point values 46	difftime() function 82
wide decimal-digit character 172	strings to integer values 48	difftime64() function 84
wide hexadecimal digit 172	strings to long values 49	divf() function 86
wide lowercase character 172	time 160, 162, 164, 166, 184, 186, 187,	
wide non-alphanumeric	188, 384, 468	
character 172	time to character string 71, 73, 74, 76	E
wide non-space character 172	wide character case 417	
wide printing character 172	wide character string to multibyte	end-of-file indicator 62, 95
wide uppercase character 172		ending a program 36, 88
11	string 472	environment
wide whitespace character 172	wide character to a multibyte	functions 32
character testing functions 33	character 445	interaction 32
clear error indicators 62	wide character to byte 490	retrieving information 180
clearerr 62	wide character to long integer 480	table 153
clock() function 63	wide character to multibyte	
CLOCKS_PER_SEC 63	character 491	variables 153, 239
closing	wide-character string to decimal	environment variables
file 257	floating-point 477	adding 239
	wide-character string to double 475	changing 239
message catalog 57	O .	searching 153
stream 91	wide-characterc string to unsigned	eofile
comparing	long 485	clearing 275
buffers 212	zoned decimal to double 253	macro 16
strings 359, 362, 364, 378	zoned decimal to integer 254	resetting error indicator 62
comparing strings 356, 375	copying	0
compile regular expression 266	bytes 213, 216	erf() function 87
concatenating strings 357, 376	strings 363, 379	erfc() function 87
conversion functions	cos() function 64	errno 4
QXXDTOP 247	cosh() function 65	errno macros 507
		errno values for Integrated File
QXXDTOZ 248	creating	System 508
QXXITOP() 249	a temporary file 413	errno variable 226
QXXITOZ 249	ctime_r() function 74	errno.h include file 4
QXXPTOD 250	ctime() function 71	error handling
QXXPTOI 251	ctime64_r() function 76	<u> </u>
QXXZTOD 253	ctime64() function 73	assert 43
QXXZTOI 254	ctype functions 168	clearerr 62
converting	ctype.h include file 3	ferror 95
character case 415	currency functions 24	functions 21
	currency functions 24	perror 226
character string to decimal		stream I/O 95
floating-point 394	D	strerror 366
character string to double 391	D	error indicator 95
character string to long integer 399	data conversion	error macros, mapping stream I/O
date 384, 468	atof() function 46	exceptions 510
double to zoned decimal 248	· ·	=
floating-point numbers to integers and	atoi() function 48	error messages
fractions 221	atol() function 49	printing 226
floating-point to packed decimal 247	data items 126	except.h include file 4
	data type compatibility	exception class
from structure to string 39	CL 519, 521, 522	listing 515
from structure to string (restartable	COBOL 520	mapping 513
version) 41	ILE COBOL 517	EXIT_FAILURE 17, 88
integer to a character in the ASCII	RPG 516, 519	EXIT_SUCCESS 17, 88
charactger set 414	data type limits 7	exit() function 88
integer to packed decimal 249	* *	V
integer to zoned decimal 249	date and time conversion 384, 468	exp() function 89
local time 217, 219	decimal.h include file 3	exponential functions
monetary value to string 367	default memory manager 538	exp 89
•	deleting	frexp 131
multibyte character to a wide	file 273	ldexp 177
character 200	record 260, 273	log 190
multibyte character to wchar_t 210	determine the display width of a wide	log10 190
multibyte string to a wide character	character 496	pow 227
string 205		
packed decimal to double 250	determining	sqrt 352
packed decimal to integer 251	display width of a wide character	
single byte to wide character 53	string 488	
0-1 - 1 - 1 - 1 - 1 - 1 - 1 - 1 - 1 - 1		

Finally function 90 felosopy function 90 felosopy function 91 felosopy function 92 feed function 95 flushly function 96 flushly function 96 flushly function 96 flushly function 96 flushly function 97 flushly function 98 fgetpsop function 99 fgetpsop function 101 flushly function 102 fgetwork function 102 flushly function 102 flushly function 103 flushly function 104 flushly function 105 flushly function 106 flushly function 106 flushly function 107 flushly function 106 flushly function 107 flushly funct			
shelp function 90 felose() function 91 flopen() function 92 flore() function 95 ferror) function 95 ferror) function 95 ferror) function 96 ferror) function 97 felose() function 98 ferror) function 98 ferror) function 98 ferror) function 98 feptos() function 101 figle function 101 file appending to 92 handle 106 include 3 maximum opened 16 nome length 16 positioning 275 renaming 274 tumpan 413 file name length 16 positioning 99, 133, 136, 137 FILE type 16 file annee, temporary 16 file la name, temporary 16 file positioning 99, 133, 136, 137 FILE type 16 file name length 10 flopen() function 108 flopen() function 108 flopen, maximum simultaneous files 16 flopen() function 108 flopen, maximum simultaneous files 16 flopen() function 112 flopen() function 113 ferror) function 122 figurated 100 function 128 frowpron() function 120 frowpof function 120 frowpof function 121 fread() function 122 frowpof function 123 freed() function 124 freed() function 125 freed() function 126 freed() function 127 freed() function 128 freed() function 137 freed() function 133 facatify function 149 freed() function 137 freed() function 137 freed() function 133 facetof() function 149 freed() function 149 forward() function 149 forward() function 159 freed() function 149 freed() function 151 getchar) function 151 getchar) function 151 getchar) function 151 getchar) function 152 include files 7 limitsh 7 limitsh 7 limitsh 7 limitsh 7 lore from 4d at as wide characters 142 lore function 168 isadjust function 188 isa	F	getting	
classification 494 classification 494 classification 494 classification 494 classification 494 classification 494 classification 495 classification 494 classification 495 classification 168 classification 168 classification 168 classification 168 classification 168 classification 168 classification 169 classification 160 classification 161 classification 162 classif	- -	handle for character mapping 492	isascii() function 170
side period function 92 feet of function 95 ferrorly function 95 ferrorly function 95 ferrorly function 95 feet of function 196 fget of function 198 fget of function 198 fget of function 198 fget of function 198 fget of function 101 fget of function 101 fget of function 101 fget of function 101 file appending to 92 handle 106 include 3 maximum opened 16 name length 16 positioning 275 renaming 274 updating 92 file errors 62 file handling remove 273 rename 274 tmpnam 413 file name length 16 file name length 16 file names, temporary 16 file names, temporary 16 file names, temporary 16 file names, temporary 16 file positioning 99, 133, 136, 137 FILE type 16 floorth include file 7 filororly function 108 floorth include file 7 filororly function 108 floorth include file 7 filororly function 109 florent data as wide characters 142 formated 1/0 116 floorth function 108 floorth function 108 floorth function 108 floorth function 109 format data as wide characters 142 formated 1/0 function 123 feedpol function 124 frough function 125 frout formation 126 floorth function 126 floorth function 127 floored function 126 floorth function 127 floored function 128 floorth function 129 floorth function 126 floorth function 127 floorth function 128 floorth function 129 floorth function 120 floorth function 121 floorth function 122 floorth function 123 floorth function 124 floorth function 125 floorth function 126 floorth function 127 floorth function 128 floorth function 129 floorth function 129 floorth function 130 floorth function 145 floorth function 146 floorth function 146 floorth function 146 floorth function 147 floorth function 148 floorth function 149 floorth function 140 floorth function 140 floorth function 140 floorth function 140	V	handle for character property	isblank() function 171
gewof) function 156 growth function 95 fflush() function 96 fflush() function 98 fgetpos) function 199 fgetpos) function 101 fgetwof) function 101 fgetwof) function 102 fgetwof) function 102 fgetwof) function 103 fgetwof) function 104 file appending to 92 handle 106 include 3 maximum opened 16 name length 16 positioning 274 updating 92 file errors 62 file handling, renove 274 impain 413 file name length 16 file positioning 99, 133, 136, 137 FILL type 16 file positioning 99, 133, 136, 137 FILL type 16 file positioning 99, 133, 136, 137 FILL type 16 flooth include file 7 flootof function 106 flooth include file 7 flootof function 107 flushing buffers 96 fromod) function 108 fopen, maximum simultaneous files 16 fopen) function 116 fiputs) function 117 functions 118 fiputs) function 116 fiputs) function 117 functions 118 fiputs) function 116 fiputs) function 117 functions 118 fiputs) function 118 fiputs) function 118 fiputs) function 117 functions 118 functi	· ·	classification 494	iscntrl() function 168
Service Ferror Function 95 Select Function 96 Select Function 96 Select Function 98 Select		wide character from stdin 158	isdigit() function 168
ffluship function 96 [sgetOps) function 98 [sgetOps) function 199 [sgetOps) function 101 [sgetWof) function 102 [sgetWof) function 102 [sgetWof) function 104 [sgetWof) function 105 [sgetWof) function 105 [sgetWof) function 106 [sgmime-6] (function 165 [supperd) function 168 [supperd) function 169 [spetWof] function 107 [spetWof] function 108 [supperd) function 169 [spetWof] function 109 [spetWof] function 109 [spetWof] function 109 [spetWof] function 109 [spetWof] function 107 [spetWof] function 107 [spetWof] function 107 [spetWof] function 107 [spetWof] function 108 [supperd) function 109 [spetWof] function 169 [spetWof] function 109 [spetWof] function 169 [spetWof] function 109 [spetWof] function 124 [spetWof] function 124 [spetWof] function 125 [spetWof] function 126 [spetWof] function 126 [spetWof] function 127 [spetWof] function 128 [spetWof] function 129 [spetWof] function 129 [spetWof] function 130 [spetWof] function 130 [spetWof] function 130 [spetWof] function 130 [spetWof] function 149 [spetWof] function 159 [spetWof] function 149 [spetWof] function 159 [spetWof] function 159 [spetWof] function 159 [spetWof] function 150	V	getwc() function 156	isgraph() function 168
Signification 98		getwchar() function 158	islower() function 168
fgetpos) function 99 fgets() function 102 fgetwc) function 102 fgetwc) function 102 fgetwc) function 104 file appending to 92 handle 106 include 3 maximum opened 16 name length 16 positioning 275 renaming 274 updating 92 file errors 62 file handling remove 273 rename 274 tupnam 413 file name length 16 file positioning 99, 133, 136, 137 FILE type 16 file names, temporary 16 file file names, temporary 16 file names permorary 16 file names lemptorary 16 file positioning 99, 133, 136, 137 FILE type 16 file names temporary 16 file positioning 197 foorh function 107 flushing buffers 96 fmodd) function 107 floorh function 108 floopen, maximum simultaneous files 16 fopen, function 109 fromt data as wide characters 142 formated 1/O 116 fopen, maximum simultaneous files 16 fopen, function 124 fread function 122 fputwo) function 124 fread function 123 freedy function 123 freedy function 124 fread function 125 freed function 128 freedy function 128 freedy function 136 fleely function 136 fleely function 137 fwide() function 136 fleely function 137 fwide() function 139 fwyintry function 139 fwyintry function 136 fleel function 139 fwyintry function 139 fwyintry function 136 fleel function 137 fwide() function 136 fleel function 137 fwide() function 149 getect () function 145 fwscanff) function 149 getect () function 145 fwscanff) function 149 getect () function 145 fwscanff) function 149 getect () function 151 getcharly function 151 getcharly function 151 getcharly function 151 getcharly function 152 sweptor function 172 isweptor functi		gmtime_r() function 164	isprint() function 168
Section 101 102 103 104 105 104 105	9 -	gmtime() function 160	ispunct() function 168
figetwe() function 102 figetwe() function 104 file appending to 92 handle 106 include 3 maximum opened 16 name length 16 positioning 275 renaming 274 updating 92 file errors 62 file handling renove 273 rename 274 tmpnam 413 file name length 16 file name, temporary 16 file names, temporary 16 file positioning 99, 133, 136, 137 FILE type 16 file names, temporary 16 file positioning 99, 133, 136, 137 FILE type 16 file name length 16 file positioning 99, 133, 136, 137 FILE type 16 file positioning 99, 133, 136, 137 FILE type 16 file positioning 107 file positioning 107 file positioning 107 file and length 16 file positioning 107 file p		gmtime64_r() function 166	isspace()function 168
figetwes) function 104 file appending to 92 handle 106 include 3 maximum opened 16 name length 16 positioning 275 renaming 274 updating 92 file errors 62 file handling remove 273 rename 274 timpnam 413 file name length 16 file annee hemptory 16 file names hemporary 16 file positioning 99, 133, 136, 137 FILE type 16 file names hemporary 16 file names hemporary 16 file positionin 107 file type 16 file of file names hemporary 16 file positionin 107 file positionin 107 file names hemporary 16 file positionin 108 flopen function 108 fopen, maximum simultaneous files 16 fopen, function 109 format data as wide characters 142 formatted 10 116 fiputc) function 116 fiputc) function 126 free free) function 126 free free) function 127 fiputwes of function 128 freepon function 128 freepon function 128 freepon function 130 freepol function 128 freepon function 131 fscanfi function 132 fseekol function 133 fseekol function 135 fseekol function 136 fseekol function 137 fwided) function 146 G gammaol function 149 getc) function 151 getcharol function 151 getcharol function 152 getcharol function 151 getcharol function 151 getcharol function 151 getcharol function 152 getcharol function 152 getcharol function 153 getcherol function 149 getc) function 151 getcharol function 152 getcharol function 152 getcharol function 152 getcharol function 152 getcharol function 153 getcharol function 154 getcharol function 155 getcharol function 155 getcharol function 156 getcharol function 157 giswapht 172 iswontitol function 172 iswontity fun	0 0	gmtime64() function 162	isupper() function 168
H appending to 92 handle 106 include 3 maximum opened 16 name length 16 positioning 275 remarning 274 updating 92 file learnes 27 file handling interrupt signals 345 heap memory 536, 544 heap memory sampler 537 heap memory 536, 544 heap memory 536, 544 heap memory sampler 537 heap memory 536, 544 heap memory sampler 537 heap memory 536, 544 heap memory sampler 537 hypothuse 167 hypothuse 1	9 "		iswalnu() function 172
Appending to 92 handle 106 include 3 maximum opened 16 mame length 16 positioning 275 renaming 274 updating 92 file errors 62 file handling remove 273 rename 274 tupnam 413 file name length 16 file positioning 99 133, 136, 137 FILE type 16 file names, temporary 16 file positioning 99, 133, 136, 137 FILE type 16 file names, temporary 16 file positioning 99, 133, 136, 137 FILE type 16 asserth 3 decimal 4 dexp0 function 177 filmitsh 7 intryes. 17 forpen, function 169 format data as wide characters 142 formatted 1/0 116 fipotty function 112 fiputwo(function 122 fiputwo(function 122 fiputwo(function 123 fiscalfo function 124 freed) function 126 free function 128 freepen) function 130 freepof function 131 fiscanfo function 132 fiscalfo function 132 fiscalfo function 133 fiscalfo function 134 five function 135 fiscalfo function 136 fiscalfo function 137 fivide function 145 five conditions 145 fiv	9 "		iswcntrl() function 172
sapending to 92 handle 106 include 3 maximum opened 16 name length 16 positioning 275 renaming 274 updating 92 file errors 62 file handling remove 273 rename 274 tumpnam 413 file name length 16 file positioning 93, 133, 136, 137 FILE type 16 file annes temporary 16 file positioning 93, 133, 136, 137 FILE type 16 file off, function 107 file off, function 107 floorly function 107 floorly function 108 floorly function 109 format data as wide characters 142 formatled 1/O 116 fipuse) function 118 fpusts function 122 fputts function 123 fputts function 124 freadfy function 125 frequent function 126 frequent function 127 fprintfo function 128 frequent function 128 frequent function 130 frespol function 132 fscanfo function 132 fscanfo function 133 fscanfo function 137 fscanfo function 137 fwide of function 142 fwirted function 145 fwide of function 145 fwide of function 149 getco function 151 getchard function 151 getchard function 151 getchard function 153 getchard function 151 getchard function 153 getchard function 153 getchard function 154 getchard function 157 getchard function 157 getchard function 158 internationalization 8 internationalization 8 internationalization 8 internationalization 152 interpret signals 345 heap memory 536, 544 hour function 167 labapic function 172 iswepnett) function 172 iswepnett) function 172 iswepn		Н	iswctype() function 174
include 3 maximum opened 16 mame length 16 positioning 275 renaming 274 updating 92 file errors 62 file handling remove 273 rename 274 tuppam 413 file name length 16 file name length 16 file name length 16 file names, temporary 16 file positioning 99, 133, 136, 137 FILE type 16 file names, temporary 16 file positioning 99, 133, 136, 137 FILE type 16 file names thin include file 7 filoor) function 106 float h include file 7 floorly function 107 flushing buffers 96 flood function 108 fopen, maximum simultaneous files 16 fopen of function 109 format data as wide characters 142 formated 1/O 116 fippost 17 fly frintfo function 116 fippost 17 fly frintfo function 112 fputwof function 124 freed of function 124 freed of function 128 freedpoin function 130 freexp() function 130 freexp() function 131 fscanfo function 133 fsceke() function 133 fsceke() function 136 ftell) function 137 fwide of function 136 ftell of function 137 fwide of function 146 G gamma() function 149 getch of function 153 getchav() fu		- -	iswdigit() function 172
maximum opened 16 name length 16 positioning 275 renaming 274 updating 92 file errors 62 file handling remove 273 rename 274 timpnam 413 file name length 16 file names, temporary 16 file positioning 99, 133, 136, 137 FILE type 16 file positioning 99, 133, 136, 137 FILE type 16 file names, temporary 16 file positioning 99, 133, 136, 137 FILE type 16 file positioning 99, 132, 136, 137 FILE type 16 file positioning 172 iswapiper() function 172 iswapiper() function 172 iswapiper() function 172 iswapier() func		0 1 0	iswgraph() function 172
name length 16 positioning 275 renaming 274 updating 92 file errors 62 file handling remove 273 rename 274 tuppam 413 file name length 16 file positioning 99, 133, 136, 137 FILE type 16 file positioning 99, 133, 136, 137 FILE type 16 file positioning 16 file names, temporary 16 file positioning 99, 133, 136, 137 FILE type 16 file positioning 106 floath include file 7 floath include file 7 floorly function 107 flushing buffers 96 fromod function 107 flushing buffers 96 fromod function 108 fopen, maximum simultaneous files 16 fopen function 108 fopen, maximum simultaneous files 16 fopen function 116 fipos_t 17 fprintf() function 116 fpos_t 17 fprintf() function 118 fputs() function 122 fputtvey) function 124 fread) function 124 fread) function 125 freepon function 126 free() function 128 freedof function 126 free() function 128 freedof function 128 freedof function 128 freedof function 130 froxp() function 131 fscanf() function 132 fsceke() function 133 fsceke() function 133 fsceke() function 136 fwide() function 137 fwide function 136 fwide() function 142 fwrite() function 137 fwide function 138 fsceke() function 142 fwrite() function 142 fwrite() function 142 fwrite() function 142 fwrite() function 143 fwide() function 142 fired) function 145 fwide() function 145 fired) function 146 G gamma() function 149 gett) function 151 gethan() function 149 gett) function 151 gethan() function 151 gethan() function 153 isaburol function 523 isaburol function 5		± *	iswlower() function 172
positioning 274 updating 92 file errors 62 file handling remove 273 rename length 16 file names, temporary 16 file le names, temporary 16 file positioning 99, 133, 136, 137 FILE type 16 file hold) function 106 floath include file 7 floor) function 107 flushing buffers 96 fmod() function 108 fopen, maximum simultaneous files 16 fopen() function 109 format data as wide characters 142 fopen() function 116 fpost, 17 fputs() function 116 fputs() function 122 fputs() function 124 freed() function 122 fputs() function 124 freed() function 126 free() function 128 freed() function 126 free() function 130 freep() function 130 freep() function 131 fseeko() function 136 freep() function 137 fwide() function 137 fwide() function 137 fwide() function 142 fwite() function 137 fwide() function 142 fwite() function 137 fwide() function 142 fwite() function 142 fwite() function 143 fwide() function 142 fwite() function 143 fwide() function 143 fwide() function 142 fwite() function 143 fwide() function 144 fwide() function 145 fwide() function 149 get() function 149 get() function 151 geten() function 151 geten() function 153 intypes.h include file 7 intypes.h include fil	<u>*</u>		iswprint() function 172
renaming 274 plading 92 file errors 62 file handling remove 273 rename 274 tuppam 413 file name length 16 file name length 16 file name length 16 file positioning 99, 133, 136, 137 FILE type 16 flooth include file 7 flootof function 106 flooth include file 7 flooth function 107 flushing buffers 96 fmod 0 function 108 floopen, maximum simultaneous files 16 fopen, function 109 format data as wide characters 142 formatd 41/2 of 116 fpost 1 7 fprintf() function 116 fputc) function 116 fputc) function 116 fputc) function 116 fputc) function 121 fputwof) function 122 freed function 123 free() function 124 freed of function 125 free() function 126 free() function 130 free() function 131 fseekol function 136 fleel() function 137 fwide() function 146 G gamma() function 149 get() function 151 getenvy function 153 getenvy function 153 getenvy function 153 jownper function 172 iswudgit() function 174 lable, 188 functions 24 include files asserth 3 cludel files asserth 3 cludel files asserth 3 clude files asserth 3 cludevi file 7 language collation string comparison 454 labex) function 176 language collation string comparison 454 laexp() function 177 lidiv() function 178 length of variables 516 library function 374 length of variables 516 library function 374 length of variables 516 library function 374 length of variables 516 library function 184 stodeth 14 st	9	_	iswpunct() function 172
ingle and long permove 273 rename 274 trupnam 413 file name length 16 file names, temporary 16 file nength 16 file names, temporary 16 file notion 199, 133, 136, 137 FILE type 16 file notion 106 file notion 107 function 106 file notion 107 function 107 function 107 function 108 fopen, maximum simultaneous files 16 fopen() function 108 fopen, maximum simultaneous files 16 fopen() function 108 fopen, maximum simultaneous files 16 fopen() function 108 fopen maximum simultaneous files 16 fopen() function 116 fopen() function 112 finity permoved 118 formatted I/O 116 fopen() function 122 finity function 122 finity function 124 freed() function 125 free() function 126 free() function 126 free() function 126 free() function 127 finity function 128 freepen() function 130 freepen() function 130 freepen() function 131 focan() function 132 focal() function 133 fockeo() function 134 full() function 135 fockeo() function 136 full() function 137 fwide() function 139 fixed() function 139 fixed() function 142 fixed() function 145 fixed() function 146 function 149 get(c) function 149 get(c) function 151 geten() function 151 geten() function 153 sizelum() function 153 sizelum() function 153 sizelum() function 153 sizelum() function 523 sizelum() functio	•		iswspace() function 172
file errors 62 file handling remove 273 rename 274 tmpnam 413 file name length 16 file names, temporary 16 file positioning 99, 133, 136, 137 FILE type 16 filoath include file 7 floorf function 106 floath include file 7 floorf function 107 flushing buffers 96 fmod/ function 108 fopen, maximum simultaneous files 16 fopen/ function 109 format data as wide characters 142 formatded 1/O 116 floyen/ format data as wide characters 142 formated 1/O 116 floyen/ format data as wide characters 142 formated 1/O 116 floyen/ format data as wide characters 142 formated 1/O 116 fopen/ function 118 fputs() function 118 fputs() function 116 fputc) function 118 fputs() function 121 fputve() function 121 fputve() function 124 freadof function 128 freepen() function 126 freep) function 130 freep() function 130 freep() function 130 fseekof function 133 fseekof function 133 fseekof function 136 fseekof function 137 fwide() function 145 fwscanff) function 146 G gamma() function 149 gste() function 151 gstenv() function 151 gstenv() function 151 gstenv() function 153 gstenv() function 151 gstenv() function 153 gstenv() function 151 gstenv() function 153 gstenv() function 153 gstenv() function 153 gstenv() function 151 gstenv() function 153 gstenv() function 154 gstenv() function	. 6	hypotenuse 167	iswupper() function 172
file handling remove 273 rename 274 thupnam 413 file name length 16 file names, temporary 16 file positioning 99, 133, 136, 137 FILE type 16 fileno() function 106 floath include file 7 floorly function 107 flushing buffers 96 fmod() function 108 fopen, maximum simultaneous files 16 fopen() function 108 fopen, maximum simultaneous files 16 fopen() function 109 format data as wide characters 142 formatted 1/O 116 fpost, 17 fprintf() function 116 fpost, 17 fprintf() function 118 fputs() function 118 fputs() function 121 fputvo() function 124 fread() function 124 freed() function 126 free() function 126 free() function 128 freepen() function 130 fseek() function 131 fscanf() function 133 fseeko() function 134 fwyprintf() function 135 fseek() function 137 fwyied() function 145 fwyprintf() function 145 finterprintfy signal 345 intrypes h include file 7 include files assert.h 3 decimal h 38 finterprint signal 345 intrypes h include files assert.h 3 decimal h 38 tore type h 3 decimal h 3 tore type h 3 decimal h 38 tore type h 3 decimal h 3 tore type h 3 decimal h 3 tore type h 4 length of variables 516 library function 374 length of variables 516 library function 375 town of variables 516 library function 374 length of variables	1 0		iswxdigit() function 172
remove 273 rename 274 tmpnam 413 file name length 16 file name length 16 file name length 16 file positioning 99, 133, 136, 137 FILE type 16 fileonof function 107 floath include file 7 floorf function 107 floorf function 108 fopen, maximum simultaneous files 16 fopen() function 108 fopen, maximum simultaneous files 16 fopen() function 109 formated 1/O 116 fputc() function 118 fputs() function 118 fputs() function 121 fputvo() function 122 fputvos() function 124 freeQen() function 128 freeQen() function 128 freeQen() function 128 freeQen() function 128 freeQen() function 133 fseeko() function 133 fseeko() function 133 fseeko() function 136 fseek() function 137 fwide() function 145 fwyrint() function 145 fwyrint() function 145 fwyrint() function 146 G gamma() function 149 get(x) function 151 gethan() function 153 gethan() fu	file errors 62	1	isxdigit() function 168
tmpnam 413 file name length 16 file name length 16 file names, temporary 16 file positioning 99, 133, 136, 137 FILE type 16 filenoif function 106 floor function 107 floath include file 7 floor function 107 floath include file 7 floor function 108 fopen, maximum simultaneous files 16 fopen() function 108 fopen, maximum simultaneous files 16 fopen() function 109 format data as wide characters 142 formatded 1/O 116 fputc() function 116 fputc() function 118 fputs() function 118 fputs() function 121 fputs() function 122 fputws() function 123 freed) function 124 freed) function 128 freepen() function 130 fseek() function 131 fscanfo function 133 fseeko() function 133 fseeko() function 136 fseek() function 142 fwrite() function 145 fwysinf() function 145 fwysinf() function 145 fwysinf() function 145 fwysinf() function 149 gamma() function 149 getc() function 151 getawn() function 153 getawn() function 153 getawn() function 153 getawn() function 151 getawn() function 153 getawn() function 153 getawn() function 153 getawn() function 153 getawn() function 151 getawn() function 153 getawn() function 153 getawn() function 154 getawn() function 155 getawn() function 156 getawn() function 157 getawn() function 158 getawn() function 159 getawn() function 151 getawn() function 158 getawn() fun	9	l	
file name length 16 file names, temporary 16 file positioning 99, 133, 136, 137 FILE type 16 file of file names, temporary 16 file names, temporary 16 file positioning 99, 133, 136, 137 FILE type 16 file names, temporary 16 file positioning 99, 133, 136, 137 FILE type 16 file names, temporary 16 file positioning 99, 133, 136, 137 FILE type 16 file names, temporary 16 file positioning 99, 133, 136, 137 FILE type 16 file names, temporary 16 file positioning 99, 133, 136, 137 FILE type 16 file positioning 99, 133, 136, 137 FILE type 16 file positioning 99, 133, 136, 137 File type 16 file positioning 99, 133, 136, 137 File type 16 file positioning 99, 133, 136, 137 File type 16 file positioning 99, 133, 136, 137 File type 16 file positioning 99, 133, 136, 137 File type 16 file positioning 99, 133, 136, 137 File type 16 file positioning 99, 133, 136, 137 File type 16 file positioning 99, 133, 136, 137 File type 16 file positioning 99, 133, 136, 137 File type 16 file positionin 106 file positioning 99, 133, 136, 137 File type 16 file positionin 106 file positionin 106 file positionin 106 file positionin 106 file positionin 176 flanginfoh include file 7 language collation string comparison 454 ldexp) function 178 length of variables 516 library function 374 length of variables 516 library function 37 fabs 90 labs 176 character ase mapping tolower 415 toupper 417 toupper 417 toupper 417 toupper 417 toupper 417 toupper 417 toupper 418 formatch 12 setjmph 13 stolach files function 120 feexely function 120 setjmph 13 stolach files function 124 stolach 8 math. 8 pointer.h 9 recol.h 178 length of variables 516 library function 18 recol.h 9 recol.h 8 recol.h 9 recol.h 9 recol.h 17 recol.h 17 recol.h 9 recol.h 17 recol.h 9 recol.h 17 recol.h 18 function 124 recol.h 17 recol.h 18 function 125 recol.h 9 recol.h 17 recol.h 9 recol.h 18 func		I/O errors 62	
file name length 16 file names, temporary 16 file names, temporary 16 file positioning 99, 133, 136, 137 FILE type 16 filenoi) function 106 filenoi) function 107 filoath include file 7 filoath include file		idate	
file name length 16 file names, temporary 16 file names, temporary 16 file positioning 99, 133, 136, 137 FILE type 16 floath include file 7 floath 13 decimalh 3 deph function 177 llashing buffers 96 from did at as wide characters 142 formatted I/O 116 fopes, 17 format data as wide characters 142 formatted I/O 116 fpos. 17 fputs of function 116 fputs of function 116 fputs of function 116 fputs of function 121 fputwor) function 121 fputwor) function 122 fputwor) function 124 freed of function 125 freed function 126 free function 128 freepen() function 130 frexp() function 131 fscanf() function 133 fscek() function 133 fscekof) function 136 fsell() function 145 fwyrint() function 145 fwyrint() function 145 fwyrint() function 145 fwyrint() function 145 fwrite() function 145 fwrite() function 145 fwrite() function 149 getcof function 149 getcof function 151 gethan() function 153 issipal function 154 introbation 16 introbation 177 introbation 177 introbation 178 introbation 178 introbation		correcting for local time 184, 186,	11.06.0
file names, temporary 16 file positioning 99, 133, 136, 137 include files assert.h 3 dexp() function 177 ldiv() function 178 ldexp() function 180 ldexp() fu	file name length 16	9	V
FILE type 16 fileno() function 106 fileno() function 107 filushing buffers 96 fromot) function 108 fopen, maximum simultaneous files 16 fopen() function 109 fromat data as wide characters 142 formatted I/O 116 fileno() function 116 fopest 17 format data as wide characters 142 formatted I/O 116 fileno() function 118 fileno() function 118 fileno() function 121 fileno() function 122 fileno() function 124 fileno() function 125 fileno() function 128 fileno() function 128 fileno() function 128 fileno() function 128 fileno() function 130 fileno() function 131 fileno() function 131 fileno() function 132 fileno() function 132 fileno() function 133 fileno() function 134 fileno() function 135 fileno() function 136 fileno() function 137 fileno() function 146 fileno() function 145 fileno() function 146 fileno() function 146 fileno() function 151 fileno() function 151 getarn() function 151 getarn() function 153 fileno()		functions 24	9
filenol function 106 ctype.h 3 decimal.h 3 ldexp() function 178 lloath include file 7 decimal.h 3 decimal.h 3 ldexp() function 178 length function 374 length function 375 locale.h 8 library functions absolute value 385 37 locale.h 8 labs 176 labs 177 l	file positioning 99, 133, 136, 137	include files	0 0
filenco) function 106 floath include file 7 floor() function 107 flushing buffers 96 fmod() function 108 fopen, maximum simultaneous files 16 fopen() function 109 format data as wide characters 142 formated 1/O 116 fpos.t 17 fputs() function 116 fputc() function 116 fputc() function 118 fputs() function 121 fputws() function 122 fputws() function 124 fread() function 126 free() function 128 free() function 130 free() function 131 fscanf() function 132 fsceko() function 133 fsceko() function 136 fsceko() function 137 fwide() function 145 fwide() function 145 fwide() function 145 fwide() function 145 fwiscanf() function 146 G gamma() function 149 getCo() function 151 getenv() function 153 float, and decimal.h 3 length (of variables 516 library function 178 length (or variables 516 library function 178 length (or variables 516 library function 178 length (or variables 516 library function 374 length of variables 516 library function 37 fabs 90 labs 176 character case mapping tolower 415 towpoper 415 towpoper 415 towpoper 415 towlower 417 towupper 417 character testing isalnum 168 isapha 172 iswcnth 172 iswcnth 172 iswcnth 172 iswclober 172 iswclober 175 iswpint 172 isw		assert.h 3	-
floath include file 7 floath formatted floath 7 flushing buffers 96 fmod() function 108 fopen, maximum simultaneous files 16 fopen() function 109 format data as wide characters 142 formatted I/O 116 fpos_t 17 fprintf() function 116 fput() function 118 fput() function 121 fputw() function 121 fputw() function 124 fread() function 124 fread() function 126 free() function 128 freepen() function 130 fseek() function 131 fscanff) function 131 fscanff) function 133 fseek(of function 133 fseek(of function 134 fseek() function 135 fseek() function 136 fwide() function 137 fwide() function 145 fwide() function 145 fwide() function 145 fwire() function 146 G gamma() function 149 getc() function 151 getanr) function 153 fixed() function 151 getanr) function 153 substance 168 internationalization 8 internationalization 8 internationalization 8 internation 152 integer journal A	fileno() function 106	ctype.h 3	2
flushing buffers 96 fmod() function 108 fopen, maximum simultaneous files 16 fopen() function 109 format data as wide characters 142 formatted 1/O 116 fpos_t 17 fprintf() function 118 fputs() function 121 fputw() function 122 fread() function 124 freed() function 125 freepen() function 130 freepen() function 130 freepen() function 130 freepen() function 131 fscanft) function 131 fscanft) function 133 fscaek() function 133 fsceek() function 133 fseek(o) function 136 fseek(o) function 137 fwide() function 137 fwide() function 145 fwrite() function 149 gamma() function 149 getc() function 151 getenv() function 155 gamma() function 155 gamma() function 151 getenv() function 155 gamma() function 155 gamma() function 155 gamma() function 151 getenv() function 155 gamma() function 151 getenv() function 155 gamma() function 155 gamma() function 151 gamm	float.h include file 7		
fmod() function 108 fopen, maximum simultaneous files 16 fopen() function 109 format data as wide characters 142 formatted I/O 116 fputs() function 116 fputs() function 118 fputs() function 121 fputws() function 122 fputws() function 124 fread() function 125 freepen() function 130 freep() function 130 fseek() function 131 fseek() function 133 fseek() function 133 fseek() function 134 freel() function 135 fwice() function 137 fwide() function 136 ftell() function 137 fwide() function 145 fwiscanff() function 142 fputws() function 145 fwirite() function 146 G G abs 37 fabs 90 locale.h 8 math.h 8 pointerh 9 recto.h 9 regx.h 12 setjmph 13 towner 415 toupper 415 toupper 417 towner 418 isalnum 168 free() function 128 stdinch 14 isalpha 168 isascii 170 iscartif 168 isspand 168 isgraph 168 ispure 168 freel() function 137 fwide() function 136 ftell() function 137 fwide() function 142 fwrite() function 145 finitial strings 379 integer pseudo-random 255 Integrated File System errno values iswalpha 172 iswalpha 172 iswalpha 172 iswalpha 172 iswyloper 174 iswdigit 172 iswyloper 174 iswyloper 172 iswyl	floor() function 107	errno.h 4	9
fload function 108 fopen, maximum simultaneous files 16 fopen() function 109 format data as wide characters 142 formated I/O 116 fpos_t 17 fprintf() function 116 fputc() function 118 fputs() function 121 fputws() function 122 fputws() function 124 fread() function 126 free() function 128 free() function 130 free() function 131 fscanf() function 131 fscanf() function 132 fseeko() function 133 fseeko() function 136 ftell() function 137 fwride() function 136 ftell() function 142 fwrite() function 145 fwrite() function 145 fwrite() function 149 gamma() function 149 gamma() function 151 getenv() function 153 float.h 7 inttypes.h 7 intsypes.h 7 intsypes.h 7 intsypes.h 7 intsypes.h 16abs 37 inttypes.h 12 townower 415 townower 417 towupper 415 towlower 415 towlower 415 towlower 415 townower 417 isounum 168 isalnum 168 isalnum 168 isalnum 168 issacii 170 iffication 132 issipan 16 issacii 170 interationalization 8 issipan 17 isswciation 142 issipan 17 isswciation 142 i	O .	except.h 4	
fopen() function 109 format data as wide characters 142 formatted I/O 116 fpos.t 17 fpos.t 17 fputt() function 116 fput() function 118 fputs() function 121 fputw() function 122 fread() function 124 fread() function 128 freopen() function 130 freopen() function 130 freopen() function 131 fscanf() function 131 fscanf() function 133 fseeko() function 133 fseeko() function 133 fseeko() function 136 fwide() function 139 fwide() function 142 fwrite() function 142 fwrite() function 145 fwscanf() function 146 G gamma() function 149 gamma() function 151 getchar() function 151 getchar() function 151 geten() function 155 math.h 8 charcter case mapping tolower 415 toulower 417 i	fmod() function 108		
format data as wide characters 142 locale.h 8 math.h 8 labs 176 fabs 90 formatted 1/O 116 math.h 8 labs 176 fabs 90 labs 176 fixed) function 118 recio.h 9 tolower 415 fuputs() function 121 setimp.h 13 townower 417 fuputws() function 124 stdarg.h 14 stdarg.h 14 stdarg.h 14 stdarg.h 14 stdarg.h 14 stdarg.h 14 stdish.h 16 freepon() function 130 stdio.h 16 stdlib.h 17 seek() function 131 stdio.h 16 stormation 131 stdio.h 16 seek() function 133 time.h 18 seetos() function 133 stormation 133 stormation 134 stdarg.h 17 signal 168 feet) function 136 fixed() function 137 xxxvvt.h 19 xxxvvt.h 19 xxxvvt.h 19 signal 168 fwprintf() function 145 fine function 145 fine function 145 fine function 145 fine function 146 fine function 151 geten() function 155 geten() function 151 geten() function 155 geten() function 151 geten() function 151 geten() function 155 geten() function 155 geten() function 157 geten() function 158 geten() function 159 geten() function 151 geten() function 151 geten() function 152 geten() function 153 geten() function 155 geten() function 155 geten() function 156 geten() function 157 geten() function 158 geten() function 159 geten() function 151 geten() function 151 geten() function 152 geten() function 153 geten() function 155 geten() function 156 geten() function 157 geten() function 158 geten() function 158 geten() function 159 geten() function 151 geten() function 151 geten() function 152 geten() function 153 geten() function 158 geten() function 158 geten() function 159 geten() function 150 geten() function 150 geten() functi			
formatted I/O 116 math.h 8 math.h 8 pointer.h 9 recio.h 9 fputs() function 118 fputs() function 121 fputwo() function 122 fputws() function 124 fputws() function 124 fread() function 126 free() function 128 free() function 130 frexp() function 131 fseek() function 131 fseek() function 132 fseek() function 133 fseek() function 133 fseeko() function 136 fseel() function 137 fwide() function 139 fwide() function 149 fwrite() function 146 G gamma() function 149 get() function 151 getenar() function 155 math.h 8 pointer.h 9 thath.h 8 charcter case mapping tolower 417 tolower 415 tolower 417 towupper 418 towupper 417 towuppe		**	
fpos_t 17 fprintf() function 116 fputc() function 118 fputc() function 121 fputwc() function 121 fputwc() function 122 fputws() function 124 fread() function 126 free() function 128 free() function 128 free() function 130 free() function 131 fscanf() function 131 fscanf() function 132 fscek() function 133 fsceko() function 133 fsceko() function 133 fsceko() function 136 fxel() function 137 fxwlde() function 138 fxel() function 139 fxwlde() function 139 fxwlde() function 139 fxwlde() function 142 fxwlde() function 145 fxylde() function 145 fxylde() function 146 G G G gamma() function 151 getchar() function 155 minimal. 8 pointer. 4 percio.h 9 pointer.h 9 tolower 415 towwew 417 towuper 415 towlower 417 isable follower 415 towlower 417 towuper 415 towlower 417 isable follower 417 towuper 415 towlower 417 isable follower 415 towlower 4	format data as wide characters 142	locale.h 8	
fprintf() function 116 fputc() function 118 fputs() function 121 fputs() function 121 fputwc() function 122 fputwc() function 122 fputws() function 124 freed() function 126 freed() function 126 freed() function 128 freepen() function 128 freepen() function 130 freepen() function 131 fscanf() function 131 fscanf() function 132 fseek() function 133 fseek() function 133 fseek() function 133 fseek() function 133 fseek() function 136 fxeepen() function 137 fxide() function 137 fxide() function 139 fxyrintf() function 142 fwrite() function 145 finitial strings 379 gamma() function 146 G gamma() function 151 getchar() function 151 getech() function 153 hexadecimal representation 523 iswupace 172 iswupa	formatted I/O 116	math.h 8	
fprintf() function 116 recio.h 9 tolower 415 fput() function 118 regex.h 12 toupper 415 fput() function 121 setjmp.h 13 towlower 417 fputws() function 122 signal.h 13 character testing fputws() function 124 stdarg.h 14 isalnum 168 free() function 128 stddef.h 14 isalpha 168 freopen() function 130 stdio.h 16 isascii 170 frexp() function 131 stdlib.h 17 isdigit 168 fseek() function 132 string.h 17 isdigit 168 fseek() function 133 time.h 18 islower 168 fseek() function 136 xxcvt.h 19 isprint 168 ftell() function 136 xxdtaa.h 19 isprint 168 ftell() function 137 xxenv.h 19 ispunct 168 fwrintf() function 142 indicators, error 62 indicators, error 62 iswalnum 172 fwscanf() function 146 integer iswalnum 172 iswdigit 172 gamma() function 149 interrupt signal 345 iswdigit 172 getch() function 151 intrapted File System errno values 508 <t< td=""><td>fpos_t 17</td><td>pointer.h 9</td><td></td></t<>	fpos_t 17	pointer.h 9	
fputc() function 118 regex.h 12 toupper 415 fputs() function 121 setimp.h 13 towlower 417 fputws() function 122 signal.h 13 towlower 417 fputws() function 124 stdin.h 14 character testing fread() function 126 stddef.h 14 isalnum 168 freopen() function 128 stdid.h 14 isalpha 168 freopen() function 130 stdid.h 14 isalpha 168 freopen() function 131 stdil.h 17 isalpha 168 freep() function 132 stdlib.h 17 isalpha 168 fseak() function 132 string.h 17 isalpha 168 fseek() function 133 time.h 18 isprint 168 fseek() function 137 xxev.h 19 isprint 168 ftell() function 145 <td>fprintf() function 116</td> <td>· .</td> <td></td>	fprintf() function 116	· .	
figusts) function 121 fputwc() function 122 fputws() function 124 fread() function 126 free() function 128 free() function 128 free() function 130 frexp() function 131 frexp() function 131 fscanf() function 132 fseeko() function 133 fseeko() function 133 fseeko() function 134 ftell() function 137 ftwide() function 139 fwide() function 145 fwiscanf() function 145 fwiscanf() function 146	fputc() function 118		
fputwc() function 122 fputws() function 124 fread() function 126 free() function 128 free() function 128 free() function 128 free() function 130 frexp() function 131 fscanf() function 132 fseek() function 133 fseek() function 133 fseek() function 133 fseek() function 134 fseek() function 135 free() function 137 fwide() function 139 fwprintf() function 142 fwrite() function 145 fwscanf() function 146 G gamma() function 149 get() function 151 getchar() function 153 stdag,h 14 stdag,h 14 stdag,h 14 stdag,h 14 stdag,h 14 stadg,h 14 sisalnum 168 stalnum		9	
fread() function 124 fread() function 126 free() function 128 free() function 128 free() function 128 free() function 130 frexp() function 131 fscanf() function 132 fseek() function 133 fseek() function 133 fseek() function 133 fseek() function 134 fseek() function 135 fseek() function 136 fseepos() function 137 free() function 138 fseepos() function 137 fwide() function 137 fwide() function 142 fwrite() function 145 fwrite() function 146 G gamma() function 149 getc() function 151 getchar() function 151 getechar() function 153 fixed a stdight 14 fixed index is		, 1	
freed() function 126 free() function 128 freopen() function 130 frexp() function 131 fscanff) function 131 fscanff) function 132 fseek() function 133 fseeko() function 133 fseeko() function 133 fseeko() function 136 ftell() function 137 fwide() function 139 fwprintf() function 142 fwrite() function 145 fwiscanf() function 146	fputws() function 124		· ·
free() function 128 freopen() function 130 frexp() function 131 frexp() function 131 fscanf() function 132 fseek() function 133 fseek() function 133 fseek() function 134 fseek() function 135 fseek() function 136 fseek() function 136 fseek() function 137 fviide() function 139 fwprintf() function 142 fwrite() function 145 fwscanf() function 146 G gamma() function 149 getc() function 151 getchar() function 153 stdint.h 14 isapina 168 isascii 170 iscntrl 168 isdigit 168 isdigit 168 isgraph 168 isgraph 168 isgraph 168 isprint 172 iswalpha 188 isalpha 188 isalpha 188 isalpha 188 isalpha 188 islant 168 islant 170 islant 168 islant 168	· ·	_	
freopen() function 130 frexp() function 131 fscanf() function 132 fseek() function 132 fseek() function 133 fseeko() function 133 fseeko() function 133 fseeko() function 133 fseeko() function 136 fseepo() function 136 fseepo() function 137 fwide() function 137 fwide() function 139 fwprintf() function 142 fwrite() function 145 fwscanf() function 146 G gamma() function 149 getc() function 151 getchar() function 153 stdio.h 16 stdlib.h 17 stdlib.h 17 isdlib.h 17 isdlib.h 18 isdigit 168 isdigit 168 isdigit 168 isdigit 168 isdigit 168 isgraph 168 isgraph 168 isprint 168 iswalnum 172 iswalpha 172 iswalpha 172 iswctype 174 iswdigit 172 iswgraph			*
frexp() function 131 fscanf() function 132 fseek() function 133 fseek() function 133 fseek() function 133 fseek() function 133 fseek() function 134 fseek() function 135 fseek() function 136 fseek() function 136 fseek() function 137 fseek() function 137 fwide() function 139 fwprintf() function 142 fwrite() function 145 fwscanf() function 146 G gamma() function 149 getc() function 151 getchar() function 153 stdlib.h 17 isdigit 168 isgraph 168 isprint 168 iswalpha 172 iswalpha 1			
fseek() function 133 fseeko() function 133 fseeko() function 136 fseepos() function 136 fseepos() function 136 fseepos() function 136 fseepos() function 137 fwide() function 137 fwide() function 139 fwprintf() function 142 fwrite() function 145 fwscanf() function 146 G G G G G G G G G G G G			
fseek() function 133 fseeko() function 133 fseepos() function 136 fseepos() function 136 fseepos() function 137 fwide() function 137 fwide() function 139 fwprintf() function 142 fwrite() function 145 fwscanf() function 145 fwscanf() function 146 G gamma() function 149 getc() function 151 getchar() function 153 fseeko() function 153 fwxcvt.h 19 ispunct 168 ispun	· ·	string.h 17	
fsetpos() function 136 fsetpos() function 136 fsetpos() function 137 fwide() function 139 fwprintf() function 142 fwrite() function 145 fwscanf() function 146 G G gamma() function 149 getc() function 151 getchar() function 153 each () function 153 exercial function 158 exercial fu			0 1
ftell() function 137 fwide() function 139 fwprintf() function 142 fwrite() function 145 fwscanf() function 146 G gamma() function 149 getc() function 151 getchar() function 153 extrolog function 158 extrolog function 159 extrolog function 159 extrolog function 150 extrolog function 151 gispunct 168 ispunct 172 iswalnum 172 iswaln	V		
fwide() function 139 fwprintf() function 142 fwrite() function 145 fwscanf() function 146 G gamma() function 149 getc() function 151 getchar() function 153 each of function 153 extro for such a first size of the such as a second function 153 extro for such as a second function 153 extro for such as a second function 153 extro for such as a second function 153 extro for such as a second function 153 extro for such as a second function 153 extro for such as a second function 153 extro for such as a second function 153 extro for such as a second function 168 extro for such as a second function 1	fsetpos() function 136	xxdtaa.h 19	1
fwrintf() function 142 fwrite() function 145 fwscanf() function 146 G gamma() function 149 getc() function 151 getchar() function 153 getenv() function 153 swintch 172 indicators, error 62 iswalnum 172 iswalpha 172 iswalpha 172 iswctype 174 iswdigit 172 iswgraph 172 iswgraph 172 iswlower 172 iswprint 172 iswpri	0		1
fwrite() function 145 fwscanf() function 146 G gamma() function 149 getc() function 151 getchar() function 153 getchar() function 153 hexadecimal representation 523 iswalnum 172 iswal	fwide() function 139	xxfdbk.h 19	*
fwrite() function 145 fwscanf() function 146 fwscanf() function 146 fwscanf() function 146 fwscanf() function 146 initial strings 379 integer pseudo-random 255 Integrated File System errno values 508 internationalization 8 internationalization 8 gamma() function 149 getc() function 151 getchar() function 151 getenv() function 153 hexadecimal representation 523 initial strings 379 iswalpha 172 iswctype 174 iswdigit 172 iswgraph 172 iswlower 172 iswprint 172 iswprint 172 iswpunct 172 iswpace 172		indicators, error 62	
fwscanf() function 146 integer pseudo-random 255 Integrated File System errno values 508 internationalization 8 gamma() function 149 getc() function 151 getchar() function 151 getenv() function 153 extro() function 153 integer pseudo-random 255 iswctype 174 iswdigit 172 iswgraph 172 iswgraph 172 iswprint 172	fwrite() function 145		
pseudo-random 255 Integrated File System errno values 508 internationalization 8 gamma() function 149 getc() function 151 getchar() function 151 getenv() function 153 hexadecimal representation 523 iswctype 174 iswdigit 172 iswgraph 172 iswgraph 172 iswprint 1	fwscanf() function 146		*
Integrated File System errno values 508 iswctype 174 iswdigit 172 iswgraph 172 getc() function 151 getchar() function 153 hexadecimal representation 523 iswspace 172 iswspace 173 iswspace 174 iswspace 175 iswspace			
gamma() function 149 getc() function 151 getchar() function 153 hexadecimal representation 523 internationalization 8 iswuright 172 iswgraph 172 iswgraph 172 iswower 172 iswprint 172 iswprint 172 iswprint 172 iswprint 172 iswprint 172 iswprint 172 iswspace 172		±	, i
gamma() function 149 interrupt signal 345 iswgraph 172 getc() function 151 inttypes.h include file 7 iswprint 172 getchar() function 151 invariant character getenv() function 153 hexadecimal representation 523 iswspace 172 iswspace 172	G	•	
getc() function 151 inttypes.h include file 7 iswprint 172 getchar() function 151 invariant character getenv() function 153 hexadecimal representation 523 iswspace 172 iswspace 172	_		0 1
getchar() function 151 invariant character getenv() function 153 hexadecimal representation 523 iswspace 172	O v	* º	
getenv() function 153 hexadecimal representation 523 iswpunct 172 iswspace 172		**	1
isalnum() function 168			
iswupper 172			
	0	·	iswupper 172

library functions (continued)	library functions (continued)	library functions (continued)
character testing (continued)	math (continued)	multibyte (continued)
iswxdigit 172	tan 408	wcsxfrm 489
isxdigit 168 conversion	tanh 409	wctob 490 wctomb 491
QXXDTOP 247	memory management _C_TS_malloc_debug 77	wetonib 491 wetrans 492
QXXDTOZ 248	_C_TS_malloc_info 79	wettans 492 wetype 494
QXXITOP 249	calloc 55	wewidth 496
QXXITOZ 249	free 128	program
QXXPTOD 250	malloc 194	abort 36
QXXPTOI 251	realloc 263	atexit 45
QXXZTOD 253	memory operations	exit 88
QXXZTOI 254	memchr 211	signal 345
strfmon 367	memcmp 212	regular expression
strptime 384	memcpy 213	regcomp 266
wcsftime 457	memmove 216	regerror 268
wcsptime 468	memset 217	regexec 270
data areas	wmemchr 497	regfree 272
QXXCHGDA 246	wmemcmp 498	searching
QXXRTVDA 251	wmemcpy 499	bsearch 51
error handling _GetExcData 153	wmemmove 500 wmemset 501	qsort 244 stream input/output
clearerr 62	message catalog	fclose 91
raise 254	catclose 57	feof 95
strerror 366	catgets 58	ferror 95
exponential	catopen 59	fflush 96
exp 89	miscellaneous	fgetc 98
frexp 131	assert 43	fgetpos 99
ldexp 177	getenv 153	fgets 101
log 190	longjmp 192	fgetwc 102
log10 190	perror 226	fgetws 104
pow 227	putenv 239	fprintf 116
file handling	rand 255	fputc 118
fileno 106	rand_r 255	fputs 121
remove 273	setjmp 337	fputwc 122
rename 274	srand 353	fputws 124
tmpfile 413	multibyte	fread 126
tmpnam 413 locale	_wcsicmp 459 _wcsnicmp 466	freopen 130 fscanf 132
localecony 180	btowc 53	fseek 133
nl_langinfo 223	mblen 196	fsetpos 136
setlocale 338	mbrlen 198	ftell 137
strxfrm 403	mbrtowc 200	fwide 139
math	mbsinit 204	fwprintf 142
acos 38	mbsrtowcs 205	fwrite 145
asin 42	mbstowcs 206	fwscanf 146
atan 44	mbtowc 210	getc 151
atan2 44	towctrans 416	getchar 151
bessel 50	wcrtomb 445	gets 155
ceil 61	wcscat 450	getwc 156
cos 64	wcschr 451	getwchar 158
cosh 65 div 86	wcscmp 452 wcscoll 454	printf 228
erf 87	wescon 454 wescpy 455	putc 238 putchar 238
erfc 87	wescspn 456	puts 240
floor 107	westen 460	putwc 241
fmod 108	wcslocalecony 461	putwchar 243
frexp 131	wcsncat 462	scanf 329
gamma 149	wcsncmp 463	setbuf 335
hypot 167	wcsncpy 465	setvbuf 343
ldiv 178	wcspbrk 467	sprintf 351
log 190	wesrchr 470	sscanf 354
log10 190	wcsrtombs 472	swprintf 404
modf 221	wcsspn 473	swscanf 406
sin 347	wcstombs 482	ungetc 419
sinh 348	wcswcs 487	ungetwc 421
sqrt 352	wcswidth 488	vfprintf 424

library functions (continued)	library functions (continued)	M
stream input/output (continued)	trigonometric (continued)	
vfscanf 426	sin 347	malloc() function 194 math functions
vfwprintf 427	sinh 348	abs 37
vfwscanf 429	tan 408	acos 38
vprintf 431 vscanf 432	tanh 409	asin 42
vscarii 432 vsnprintf 434	type conversion atof 46	atan 44
vsprintf 435	atoi 48	atan2 44
vsscanf 436	atol 49	bessel 50
vswprintf 438	strol 399	div 86
vswscanf 440	strtod 391	erf 87
vwprintf 442	strtoul 401	erfc 87
vwscanf 444	toascii 414	exp 89
wprintf 502	wcstod 475	fabs 90
wscanf 503	wcstol 480	floor 107
string manipulation	wcstoul 485	fmod 108
strcat 357	variable argument handling	frexp 131
strchr 358	va_arg 422	gamma 149
strcmp 359	va_end 422	hypot 167
strcoll 362	va_start 422	labs 176
strcpy 363	vfprintf 424	ldexp 177 ldiv 178
strcspn 364	vfscanf 426	log 190
strlen 374	vfwscanf 429	log10 190
strncmp 378	vprintf 431	modf 221
strncpy 379 strpbrk 383	vscanf 432 vsnprintf 434	pow 227
strrchr 388	vsprintf 435	sin 347
strspn 389	vsscanf 436	sinh 348
strstr 390	vswscanf 440	sqrt 352
strtod 391	vwscanf 444	tan 408
strtok 397	library introduction 21	tanh 409
strtok_r 398	limits.h include file 7	math.h include file 8
strtol 399	llabs() subroutine	mathematical functions 22
strtoul 401	absolute value of long long	maximum
strxfrm 403	integer 176	file name 16
wcsstr 474	lldiv() subroutine	opened files 16
wcstok 479	perform long long division 178	temporary file name 16 MB_CUR_MAX 17
time	local time corrections 184, 186	mblen() function 196
asctime 39	local time corrections (restartable	mbrlen() function 198
asctime_r 41	version) 187, 188 locale functions	mbrtowc() function 200
clock 63 ctime 71	localecony 180	mbsinit() function 204
ctime r 74	setlocale 338	mbsrtowcs() function 205
ctime64 73	strxfrm 403	mbstowcs() function 206
ctime64_r 76	locale.h include file 8	mbtowc() function 210
difftime 82	localeconv() function 180	memchr() function 211
difftime64 84	locales	memcmp() function 212
gmtime 160	retrieve information 223	memcpy() function 213
gmtime_r 164	setting 338	memicmp() function 214
gmtime64 162	localtime_r() function 187	memmove() function 216
gmtime64_r 166	localtime() function 184	memory allocation
localtime 184	localtime64_r() function 188	_C_TS_malloc_debug 77 _C_TS_malloc_info 79
localtime_r 187	localtime64() function 186	_C_15_manoc_mio 79 calloc 55
localtime64 186	locating storage 128	free 128
localtime64_r 188	log() function 190	malloc 194
mktime 217	log10() function 190	realloc 263
mktime64 219 strftime 369	logarithmic functions log 190	memory management
wcsftime 457	log10 190	_C_TS_malloc_debug 77
trigonometric	logic errors 43	_C_TS_malloc_info 79
acos 38	logical record length 111	calloc 55
asin 42	longimp() function 192	free 128
atan 44	lrecl 111	malloc 194
atan2 44		realloc 263
cos 64		memory object functions 31
cosh 65		memory operations
		memchr 211

memory operations (continued)	N	Q
memcmp 212		_,
memcpy 213	NDEBUG 3, 43	qsort() function 244
memmove 216	nextafter() function 222	quick sort 244
memset 217	nextafterl() function 222	QXXCHGDA() function 246
wmemchr 497	nexttoward() function 222	QXXDTOP() function 247
wmemcmp 498	nexttowardl() function 222	QXXDTOZ() function 248
wmemcpy 499	nl_langinfo() function 223	QXXITOP() function 249
wmemmove 500	nltypes.h include file 9	QXXITOZ() function 249
wmemset 501	nonlocal goto 192, 337	QXXPTOD() function 250
memset() function 217	NULL pointer 14, 16, 17	QXXPTOI() function 251
message problems 549		QXXRTVDA() function 251
miscellaneous functions		QXXZTOD() function 253
assert 43	0	QXXZTOI() function 254
getenv 153	offsetof macro 14	
longimp 192	opening	_
perror 226		R
putenv 239	message catalog 59	· · ·
rand 255		raise() function 254
rand_r 255	n	RAND_MAX 17
setjmp 337	Р	rand_r() function 255
srand 353	passing	rand() function 255
mktime() function 217	constants 522	random access 133, 137
	variables 522	random number generator 255, 353
mktime64() function 219	perror() function 226	read operations
modf() function 221	pointer.h include file 9	character from stdin 151
monetary functions 24	pow() function 227	character from stream 151
monetary.h include file 9	pragma preprocessor directives	data items from stream 126
multibyte functions	default memory manager 538	formatted 132, 329, 354
_wcsicmp 459	environment variables 547	line from stdin 155
_wcsnicmp 466	heap memory 536, 544	line from stream 101
btowc 53	heap memory manager 537	reading a character 98
mblen 196	message problems 549	scanning 132
mbrlen 198	quick pool memory manager 541	reading
mbrtowc 200	preprocessor directives	character 151
mbsinit 204	± ±	data 329
mbsrtowcs 205	default memory manager 538 environment variables 547	data from stream using wide
mbstowcs 206		character 146
mbtowc 210	heap memory 536, 544	data using wide-character format
towetrans 416	heap memory manager 537	string 503
wcrtomb 445	message problems 549	formatted data 132
wcscat 450	quick pool memory manager 541	items 126
weschr 451	printf() function 228	line 155
wcscmp 452	printing	messages 58
wcscoll 454	error messages 226	stream 101
wcscpy 455	process control	wide character from stream 102, 15
wcscspn 456	signal 345	wide-character string from
wcsicmp 459	program termination	stream 104
wcslen 460	abort 36	realloc() function 263
wcslocaleconv 461	atexit 45	reallocation 263
wcsncat 462	exit 88	recfm 111
wcsncmp 463	pseudo-random integers 255	recio.h include file 9
wcsncpy 465	pseudorandom number functions	record format 111
wcsnicmp 466	rand 255	record input/ouput
wcspbrk 467	rand_r 255	_Racquire 256
wcsrchr 470	srand 353	_Rclose 257
wcsrtombs 472	ptrdiff_t 14	_Rcommit 258
wcsspn 473	pushing characters 419	Rdelete 260
wcstombs 482	putc() function 238	_Rdevatr 262
wcswcs 487	putchar() function 238	_Rfeod 277
wcswidth 488	putenv() function 239	_Rfeov 278
wcsxfrm 489	puts() function 240	_Rformat 279
wctob 490	putwc() function 241	_Riormat 279 _Rindara 281
wctomb 491	putwchar() function 243	_Rindara 281 _Riofbk 283
wetonib 451 wetrans 492		_
wettens 492 wetype 494		_Rlocate 285
wetype 494 wewidth 496		_Ropen 288
Hewidin 170		_Ropnfbk 292
		_Rpgmdev 293

record input/ouput (continued)	sprintf() function 351	stream input/output (continued)
_Rreadd 294	sqrt() function 352	vfwprintf 427
_Rreadf 296	srand() function 353	vfwscanf 429
_Rreadindv 298	sscanf() function 354	vprintf 431
_Rreadk 301	standard types	vscanf 432
_Rreadl 304	FILE 16	vsnprintf 434
_Rreadn 305	stdarg.h include file 14	vsprintf 435
_Rreadnc 307	stddef.h include file 14	vsscanf 436
_Rreadp 309	stdint.h include file 14	vswprintf 438
_Rreads 311	stdio.h include file 16	vswscanf 440
_Rrelease 313	stdlib.h include file 17	vwprintf 442
_Rrlslck 315	stopping	vwscanf 444
_Rrollbck 316	program 36	wprintf 502
_Rupdate 318	storage allocation 55	wscanf 503
_Rupfb 319	strcasecmp() function 356	stream orientation 139
_Rwrite 321	strcat() function 357	streams
_Rwrited 323	strchr() function 358	access mode 130
_Rwriterd 326	strcmp() function 359	appending 109, 130
_Rwrread 327	strcmpi() function 361	binary mode 130
record program ending 45	strcoll() function 362	buffering 335
redirection 130	strcpy() function 363	changing current file position 133,
regcomp() function 266	strcspn() function 364	137
regerror() function 268	strdup() function 365	changing file position 275
regex.h include file 12	stream I/O functions 27	formatted I/O 132, 228, 329, 351, 354
regexec() function 270	stream input/output	opening 109
regfree() function 272	fclose 91	reading characters 98, 151
remove() function 272	feof 95	reading data items 126
	ferror 95	9
rename() function 274		reading lines 101, 155
reopening streams 130	fflush 96	reopening 130
reserving storage	fgetc 98	rewinding 275
_C_TS_malloc_debug 77	fgets 101	text mode 130
_C_TS_malloc_info 79	fopen 109	translation mode 130
malloc 194	fprintf 116	ungetting characters 419
realloc 263	fputc 118	updating 109, 130
retrieve data area 251	fputs 121	writing characters 118, 238
retrieve locale information 223	fputwc 122	writing data items 145
rewind() function 275	fputws 124	writing lines 240
	fread 126	writing strings 121
	freopen 130	strerror() function 366
S	fscanf 132	strfmon() function 367
	fseek 133	strftime() function 369
scanf() function 329	ftell 137	stricmp() function 373
searching	fwrite 145	string manipulation
bsearch function 51	getc 151	strcasecmp 356
environment variables 153	O	<u> </u>
strings 358, 383, 389	getchar 151	strcat 357
strings for tokens 397, 398	gets 155	strchr 358
searching and sorting functions 22	printf 228	strcmp 359
seed 353	putc 238	strcoll 362
send signal 254	putchar 238	strcpy 363
separate floating-point value 131	puts 240	strcspn 364
setbuf() function 335	rewind 275	strlen 374
setjmp.h include file 13	scanf 329	strncasecmp 375
setjmp() function 337	setbuf 335	strncat 376
7	setvbuf 343	strncmp 378
setlocale() function 338	snprintf 349	strncpy 379
setting	sprintf 351	strpbrk 383
bytes to value 217	sscanf 354	strrchr 388
setvbuf() function 343	swprintf 404	strspn 389
signal handling 511	swscanf 406	strstr 390
signal.h include file 13	tmpfile 413	strtod 391
signal() function 345	ungetc 419	strtok 397
sin() function 347		
sine 347	ungetwc 421	strtok_r 398
sinh() function 348	va_arg 422	strtol 399
size_t 14	va_end 422	strxfrm 403
snprintf() function 349	va_start 422	wcsstr 474
sorting	vfprintf 424	wcstok 479
quick sort 244	vfscanf 426	string.h include file 17
1		

strings	testing (continued)	trigonometric functions
comparing 364, 378	state object for initial state 204	acos 38
concatenating 357	wide alphabetic character 172	asin 42
converting	wide alphanumeric character 172	atan 44
to floating-point 49	wide control character 172	atan2 44
to integer 48	wide decimal-digit character 172	cos 64
to long integer 49	wide hexadecimal digit 172	cosh 65
copying 363	wide lowercase character 172	sin 347
ignoring case 359, 362, 364	wide non-alphanumeric	sinh 348
initializing 379	character 172	tan 408
length of 374	wide non-space character 172	tanh 409
reading 101	wide printing character 172	type conversion
searching 358, 383, 389	wide uppercase character 172	atof 46
searching for tokens 397, 398	wide whitespace character 172	atoi 48
strstr 390	testing state object for initial state 204	atol 49
writing 121	time asctime 39	strtod 391 strtol 399
strlen() function 374		strtoil 399 strtoul 401
strncasecmp() function 375	asctime_r 41	toascii 414
strncat() function 376 strncmp() function 378	converting from structure to string 39	westod 475
strncpy() function 379	converting from structure to string	westod 473 westol 480
strnicmp() function 381	(restartable version) 41	westor 400 westoul 485
strnset() function 382	correcting for local time 184, 186,	westour 400
strpbrk() function 383	187, 188	
strptime() function 384	ctime 71	U
strrchr() function 388	ctime r 74	U
strset() function 382	ctime64 73	ungetc() function 419
strspn() function 389	ctime64 r 76	ungetwc() function 421
strstr() function 390	difftime 82	updating files 92
strtod() function 391	difftime64 84	
strtod128() function 394	function 184, 186, 187, 188	
strtod32() function 394	functions 24	V
strtod64() function 394	gmtime 160	va_arg() function 422
strtok_r() function 398	gmtime_r 164	va_end() function 422
strtok() function 397	gmtime64 162	va_start() function 422
strtol() function 399	gmtime64_r 166	variable argument functions 30
strtoll() subroutine	localtime 184	verify condition 43
character string to long long	localtime_r 187	vfprintf() function 424
integer 399	localtime64 186	vfscanf() function 426
strtoul() function 401	localtime64_r 188	vfwprintf() function 427
strtoull() subroutine	mktime 217	vfwscanf() function 429
character string to unsigned long long	mktime64 219	vprintf() function 431
integer 401	strftime 369	vscanf() function 432
strxfrm() function 403	time 410	vsnprintf() function 434
swprintf() function 404	time64 411	vsprintf() function 435
swscanf() function 406	time.h include file 18	vsscanf() function 436
system() function 407	time() function 410	vswprintf() function 438
	time64() function 411	vswscanf() function 440
_	tm structure 160, 162, 164, 166	vwprintf() function 442
	TMP_MAX 413	vwscanf() function 444
tan() function 408	tmpfile() function	
tangent 408	names 16	347
tanh() function 409	number of 16	W
testing	tmpnam() function	wchar.h include file 18
ASCII value 170	file names 16	wcrtomb() function 445
character property 171, 174	tmpnam() 413	wcscat() function 450
isalnum 168	toascii() function 414	wcschr() function 451
isalpha 168	tokens	wcscmp() function 452
iscntrl 168	strtok 397	wcscoll() function 454
isdigit 168	strtok_r 398	wcscpy() function 455
isgraph 168	tokenize string 397	wcscspn() function 456
islower 168	tolower() function 415 toupper() function 415	wcsftime() function 457
isprint 168	toupper() function 415 towctrans() function 416	wcslen() function 460
ispunct 168	towctrans() function 416 towlower() function 417	wcslocaleconv() function 461
isspace 168	townower() function 417	wcsncat() function 462
isupper 168	o. apper() ranction 117	wcsncmp() function 463
isxdigit 168		wcsncpy() function 465

```
wcspbrk() function 467
wcsptime() function 468
wcsrchr() function 470
wcsrtombs() function 472
wcsspn() function 473
wcsstr() function 474
wcstod() function 475
wcstod128() function 477
wcstod32() function 477
wcstod64() function 477
wcstok() function 479
wcstol() function 480
wcstoll() subroutine
   wide character to long long
    integer 480
wcstombs() function 482
wcstoul() function 485
wcstoull() subroutine
   wide-character string to unsigned long
    long 485
wcswcs() function 487
wcswidth() function 488
wcsxfrm() function 489
wctob() function 490
wctomb() function 491
wctrans() function 492
wctype.h include file 19
wctype() function 494
wcwidth() function 496
wide character string functions 34
wmemchr() function 497
wmemcmp() function 498
wmemcpy() function 499
wmemmove() function 500
wmemset() function 501
wprintf() function 502
write operations
   character to stdout 118, 238
   character to stream 118, 238, 419
   data items from stream 145
   formatted 116, 228, 351
   line to stream 240
   printing 145
   string to stream 121
writing
   character 118, 238
   data items from stream 145
   formatted data to a stream 116
   string 121, 240
   wide character 122, 241, 243
   wide characters to a stream 142
   wide-character string 124
wscanf() function 503
X
xxcvt.h include file 19
xxdtaa.h include file 19
```

xxenv.h include file 19 xxfdbk.h include file 19

Readers' Comments — We'd Like to Hear from You

IBM i ILE C/C++ Runtime Library Functions 7.1

Publication No. SC41-5607-04

We appreciate your comments about this publication. Please comment on specific errors or omissions, accuracy, organization, subject matter, or completeness of this book. The comments you send should pertain to only the information in this manual or product and the way in which the information is presented.

For technical questions and information about products and prices, please contact your IBM branch office, your IBM business partner, or your authorized remarketer.

When you send comments to IBM, you grant IBM a nonexclusive right to use or distribute your comments in any way it believes appropriate without incurring any obligation to you. IBM or any other organizations will only use the personal information that you supply to contact you about the issues that you state on this form.

Comments:

Thank you for your support.

Submit your comments using one of these channels:

- Send your comments to the address on the reverse side of this form.
- Send a fax to the following number: United States and Canada: 1-800-937-3430 Other countries or regions: 1-507-253-5192
- Send your comments via email to: RCHCLERK@us.ibm.com

If you would like a response from IBM, please fill in the following information:

Name	Address		
Company or Organization			
Phone No			

Readers' Comments — We'd Like to Hear from You SC41-5607-04



Cut or Fold Along Line

Fold and Tape

Please do not staple

Fold and Tape



NO POSTAGE NECESSARY IF MAILED IN THE UNITED STATES

BUSINESS REPLY MAIL

FIRST-CLASS MAIL PERMIT NO. 40 ARMONK, NEW YORK

POSTAGE WILL BE PAID BY ADDRESSEE

IBM CORPORATION Attn Bldg 004-2 IDCLERK 3605 HWY 52 N Rochester, MN 55901-7829



Fold and Tape

Please do not staple

Fold and Tape

IBM.

Printed in USA

SC41-5607-04

